KPI GREEN ENERGY LIMITED

G R O U P

www.kpgroup.co

Since 1994

Date: February 14, 2024

(Formerly known as K.P.I. Global Infrastructure Limited)

CIN: L40102GJ2008PLC083302

KPI/INV/PPT/Q3FY24/474

BSE Limited

Phiroze Jeejeebhoy Towers, Dalal Street, Mumbai - 400001

Scrip Code: 542323

National Stock Exchange of India Limited

Exchange Plaza, Bandra Kurla Complex, Bandra (E), Mumbai - 400051

Symbol: KPIGREEN

Sub.: Investor Presentation - Key highlights of Q3FY24 performance

Dear Sir,

Apropos the captioned subject, please find attached herewith the Investor Presentation stating key highlights of Q3FY24 performance of the Company.

This is for your information and records.

Thanking You,

Yours faithfully,

For KPI Green Energy Limited (Formerly known as K.P.I. Global Infrastructure Limited)

Rajvi Upadhyay
Company Secretary & Compliance Officer


Encl.: a/a



KPI GREEN ENERGY LIMITED

Earning Presentation

Q 3 F Y 2 4



COMPANY SNAPSHOT



We are a power generating company in Gujarat, backed by decades of invaluable experience in the renewable energy sector. Our extensive land bank empowers us to operate as both an Independent Power Producer (IPP) and a service provider to Captive Power Producer (CPP) under our renowned brand, 'Solarism.' With a dedicated team of experts and scientists at the helm, we constantly optimize our power plants to deliver uninterrupted and reliable renewable energy to our esteemed clients. Our commitment to sustainability, cutting-edge technology, and a customer-centric approach sets us apart in the industry, driving us to create a greener and more sustainable future for all. As a responsible steward of the environment, we take immense pride in harnessing the power of nature to bring clean energy solutions that benefit communities and businesses alike.



OUR ETHOS




Vision

'Powering India by the power of nature'

Mission

Our goal is to accelerate the adoption of renewable technology across India to conserve our environment and provide an environment friendly and sustainable source of energy through economical and sustainable solar renewable energy generating models for our customers and thereby transit them from fossil fuel energy to renewable energy.



GEOGRAPHICAL PRESENCE



Bhavnagar,

- 4. Talaja
- **Bhungar**
- 3. Vatalia

Kutch (Bhuj),

- 5. Khavda
- 6. Nakhatrana

Surendranagar,

7. Dhrangadhra

8. Sudi 21. Samoj Shahpura 9. Bhimpura 23. Chaklad 10. Tanchha Ora 11. Ranada Simartha

Bharuch,

- 12. Vedchha 13. Ochhan
- **Bhersam**
- 14. Vagra
- **27.** Kora 28. Jarsad
- 15. Muler 16. Kurchan
- 29. Vilayat
- 17. Samiyala
- 30. Bhalod 31. Kanva
- 18. Bhensali 19. Jhanor
- 32. Namalpur
- 20. Sarod



<u>#</u> **VAGRA** BHARUCH ANKLESHVAR

JAMBUSAR

JHAGADIA

NETRANG

VALIA

Total No. of Sites: 32

State: Gujarat

PERFORMANCE HIGHLIGHTS



Cumulative Capacity (IPP, CPP & Hybrid)

Capacity Energised till FY23



313+ MW

(Including IPP 137+ MW, CPP 176+ MW)

Business in Pipeline

Order received in Q3FY24



88+ MW

(Incl. 75+MW in CPP Solar & 13+MW in Hybrid CPP)



(Capacity Already Energized)

Capacity Energised in 9M FY24



67+ MW

(Including IPP 4+ MW & CPP 63+ MW)

Other Orders in Hand till 9M FY24



524+ MW

(Including IPP 279+ MW, CPP 60+ MW & Hybrid CPP 185+MW)



(Business in Pipeline)

Capacity Energized till 9M FY24



(Including IPP 141+ MW & CPP 239+ MW)

Total Business in Pipeline till 9M FY24



612+ MW

(Capacity of Business in Pipeline)



(Capacity secured out of **ambitious** target of 1000MW by 2025)

INCOME STATEMENT SUMMARY (CONSOLIDATED)



(Rs. in Crores)

					·
Q3FY24	Q3FY23	9M-FY24	9M-FY23	FY23	YOY % Change
330.12	179.21	734.54	461.39	643.79	59%
331.33	179.67	737.85	462.62	647.03	59%
236.50	125.40	519.65	323.83	457.91	60%
104.78	60.07	247.28	155.49	211.25	59%
23.05	11.72	61.24	33.67	46.76	82%
9.95	5.80	29.09	16.69	22.62	74%
71.77	42.55	156.96	105.12	141.87	49%
21.17	8.09	38.35	_	32.24	
50.61	34.46	118.61	77.85	109.63	52%
13.73	9.54	32.61	21.54	30.33	51%
	330.12 331.33 236.50 104.78 23.05 9.95 71.77 21.17 50.61	330.12 179.21 331.33 179.67 236.50 125.40 104.78 60.07 23.05 11.72 9.95 5.80 71.77 42.55 21.17 8.09 50.61 34.46	330.12 179.21 734.54 331.33 179.67 737.85 236.50 125.40 519.65 104.78 60.07 247.28 23.05 11.72 61.24 9.95 5.80 29.09 71.77 42.55 156.96 21.17 8.09 38.35 50.61 34.46 118.61	330.12 179.21 734.54 461.39 331.33 179.67 737.85 462.62 236.50 125.40 519.65 323.83 104.78 60.07 247.28 155.49 23.05 11.72 61.24 33.67 9.95 5.80 29.09 16.69 71.77 42.55 156.96 105.12 21.17 8.09 38.35 - 50.61 34.46 118.61 77.85	330.12 179.21 734.54 461.39 643.79 331.33 179.67 737.85 462.62 647.03 236.50 125.40 519.65 323.83 457.91 104.78 60.07 247.28 155.49 211.25 23.05 11.72 61.24 33.67 46.76 9.95 5.80 29.09 16.69 22.62 71.77 42.55 156.96 105.12 141.87 21.17 8.09 38.35 - 32.24 50.61 34.46 118.61 77.85 109.63

59%



Nine Months-FY24 Total income at Rs.737.85 Cr as compared to Rs.462.62 Cr in Nine Months FY23

59%



9Months-FY24 EBITDA at Rs.247.28 Cr as compared to Rs.155.49 Cr in 9Months-FY23



9Months-FY24 Profit after tax at Rs.118.61 Cr as compared to Rs.77.85 Cr in 9Months-FY23





Growth Strategy Continues:

The consolidated CPP Sales of Nine months for FY23-24, grew by 53% to INR 609.20 Crs from INR 397.09 Crs of corresponding period last year. Whereas the Independent Power Producer (IPP) revenue grew by 95% to 123.76 Crs from INR 63.42 Crs during the same comparison period.

Increasing Net Profit:

The consolidated net profit for the Nine months FY 2023-24, is reported at INR 118.61 Crs as against INR 77.85 Crs of earlier corresponding similar period. This demonstrates a growth of 52% over previous comparable period.

Rising EPS:

The Company has recorded a Nine months EPS of INR 32.61 for FY 2023-24 as compared to corresponding Nine months of INR 21.54 for FY 2022-23.

FUNDRAISING THROUGH QUALIFIED INSTITUTIONAL PLACEMENT (QIP) OF RS. 300 CR IN Q3 FY24





- The company biggest achievement of the quarter was raising of **Rs 300 Cr** through a Qualified Institutional Placement (QIP) by issuing shares to Qualified Institutional Buyers (QIBs), marking a major milestone in its journey.
- The QIP was oversubscribed by three times within hours of opening, reflecting the overall trust of large institutional investors in KP
 Group and its growth prospects. SBI Capital Markets was the book running lead manager (BRLM).
- In total, 29 institutional investors were allocated shares in the QIP, comprising a mix of distinguished international and domestic participants, including leading investment banks, private equity firms, mutual funds, banks, hedge funds and family offices. The list includes the likes of Goldman Sachs (Singapore), Quant Mutual Fund, Morgan Stanley Asia (Singapore), Bengal Finance and Investment, Bank of America Securities Europe SA, JM Financial Mutual Fund, Citigroup Global Markets Mauritius, SBI General Insurance Company Limited, Société Générale, Copthall Mauritius Investment Limited, Eastbridge Capital Master Fund, ITI Mutual Fund, Vikasa India, Alpha Alternatives Financial Services, Subhkam Ventures, Leading Light Fund, Cognizant Capital, Yes Bank, Navi Finserv, Rajasthan Global Securities, Meru Investment, Minerva Emerging Opportunities Fund, Brescon Special Situations Fund, Astorne Capital, and Coeus Global.


FINANCIAL HIGHLIGHTS

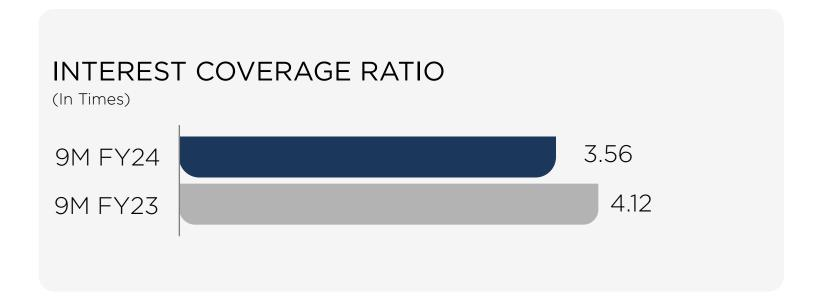



NINE MONTHS














INDEPENDENT POWER PRODUCER (IPP)



As a leading Independent Power Producer (IPP), we are a reliable supplier of renewable power to esteemed business houses through Power Purchase Agreements (PPAs). Our plants, strategically located across 32 locations in the Bharuch, Bhavnagar, Surendranagar & Kutch district of Gujarat, are instrumental in generating clean and sustainable energy. As part of our commitment to advancing renewable energy, we have also proactively energized hybrid renewable energy projects, effectively integrating them into our existing power generation asset portfolio.

CAPTIVE POWER PRODUCER (CPP)

We are a trusted player in the renewable energy sector, specializing in developing, transferring, operating, and maintaining grid-connected solar power projects for our valued Captive Power Producer (CPP) customers. Through the CPP model, we offer our customers the opportunity to own solar and hybrid power projects tailored to meet their specific requirements. This empowers companies to significantly reduce their electricity expenses, as the cost per unit from captive solar and hybrid plants is notably lower compared to power obtained from DISCOM. In addition to providing the solar and hybrid power projects, we also offer Operation and Maintenance Services (O&M) through separate agreements, ensuring the continued efficiency and guaranteed performance of the installations.



of IPP in 9M FY24



Revenue share Revenue share of CPP in 9M FY24



380+ MW

111+ MW IPP, 215+ MW CPP & 54+ MW in Hybrid Projects Energized till 9M FY24



612+ MW

279+ MW IPP, 135+ MW CPP & 198+ MW in Hybrid CPP Projects Orders in Hand as on 9M FY24



23.20%

Portfolio Solar CUF (on AC basis) in Q3FY24





44.34%

Portfolio Hybrid CUF (on AC basis) in Q3FY24

Unit generation growth under IPP

(Units = kWh)





TECHNOLOGICAL ADVANCEMENT

Use Bifacial glass-to-glass solar panels (Mono PERC halfcut solar panel) for increased efficiency and space optimization

Use of single Axis Sun-tracker in order to increase generation by ~20% using mechatronics system

Investing on in-house development of Robotics for waterless Robotic cleaning through Research and Development

Use centralized monitoring system (CMS) for monitoring, analysis and performance enhancement

SAP for all crticial activities including project management is live in Q3FY24



HYBRID MODEL



We have ventured into a hybrid model of solar and wind energy, which helps with grid stability. The hybrid model brings both solar and wind energy together to provide a more reliable, efficient and sustainable approach to renewable energy generation. This model also enables the commercial optimisation of transmission charges and the effective utilisation of grid capacity.

Our aim is to enhance this hybrid model in the future, as it is very beneficial when it comes to cost efficiency and effective energy generation.

Cumulative Capacity Energized till 9M FY24

54+ MW A

(Including IPP 30+MW & CPP 24+MW)

Business in Pipeline till 9M FY24

198+ MW

Hybrid CPP Orders as on 9M FY24

GROWTH STRATEGY



Ample Demand

• We leverage on the strong and growing demand for renewable energy solutions, especially in the context of global efforts to combat climate change and shift towards sustainable practices. The increasing demand for clean energy sources presents an opportunity for us to expand our market presence and boost revenue.

Strategic Acquisition of Land with Evacuation

• By securing land within the vicinity of efficient power evacuation infrastructure, we streamline project development and minimize transmission losses. Having suitable land at advantageous locations can enhance the efficiency and profitability of the power plants.

Authenticity and Transparency

• Ensuring authenticity and transparency in all business dealings fosters trust with customers, investors, and stakeholders. By maintaining high ethical standards and clear communication, we can attract more clients and gain a competitive advantage in the market.

Timely Project Execution

• Meeting project timelines and delivering on commitments enhances our reputation and strengthens relationships with clients. Timely completion of projects can lead to repeat business and positive word-of-mouth referrals, contributing to sustained growth.

Venturing into Hybrid Segment

• Recognizing that hybrid renewable energy projects are the future, we invest in integrating various renewable sources like wind, solar, and storage technologies. Such diversification not only enhances energy reliability but also opens up new revenue streams and improves margin prospects.

Conducive Renewable Power Policy of State and Centre

- There are sufficient thrust and focus at national level on renewables with plans of 500 MW and 50% of capacity of renewable resource. Centre has an ambitious plan to become net zero by 2070.
- Gujarat Government has also announced its renewable policy in October, 2023 for next five years giving enough push to renewables. Removal of capacity restriction and monthly banking of energy are great enables for adoption of green energy.

MARKET STATISTICS





8084+ Cr

Market Capitalisation (As on Feb. 14, 2024)

542323

BSE scrip code



4.02 Cr

Total Equity shares



2426.85

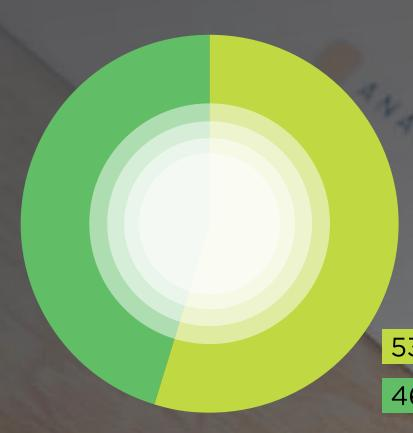
52 week high price (As on Feb. 14, 2024)



KPIGREEN

NSE symbol

Shareholding



53.08%

46.92%

Promoter shareholding
Public shareholding

CONTACT DETAILS



KPI Green Energy Limited

'KP House', Opp Ishwar Farm Junction BRTS, Near Bliss IVF Circle, Canal Road, Bhatar, Surat - 395 017, Gujarat, India

- **+91 261 2244757**
- info@kpgroup.co
- www.kpigreenenergy.com
- Ms. Rajvi Upadhyay
 Company Secretary and Compliance Officer
- cs@kpgroup.co

DISCLAIMER



No representation or warranty, express or implied, is made as to, and no reliance should be placed on, the fairness, accuracy, completeness or correctness of the information or opinions contained in this presentation. Such information and opinions are in all events not current after the date of this presentation. Certain statements made in this presentation may not be based on historical information or facts and may be 'forward-looking statements' based on the currently held beliefs and assumptions of the management of 'KPI Green Energy Limited (formerly known as K.P.I. Global Infrastructure Limited) ('the company') which are expressed in good faith and in their opinion reasonable, including those relating to the Company's general business plans and strategy, its future financial condition and growth prospects and future developments in its industry and its competitive and regulatory environment. Forward-looking statements involve known and unknown risks, uncertainties and other factors, which may cause the actual results, financial condition, performance or achievements of the Company or industry results to differ materially from the results, financial condition, performance or achievements expressed or implied by such forward-looking statements, including future changes or developments in the Company's business, its competitive environment and political, economic, legal and social conditions. Further, past performance is not necessarily indicative of future results. Given these risks, uncertainties and other factors, viewers of this presentation are cautioned not to place undue reliance on these forward looking statements. The Company disclaims any obligation to update these forward-looking statements to reflect future events or developments. This presentation is for general information purposes only, without regard to any specific objectives, financial situations or informational needs of any particular person. This presentation does not constitute an offer or invitation to purchase or subscribe for any securities in any jurisdiction. No part of it should form the basis of or be relied upon in connection with any investment decision or any contract or commitment to purchase or subscribe to any securities. This presentation may not be copied or disseminated, in whole or in part, and in any manner.