

28-01-2022

BSE Limited	The Secretary,
Phiroze Jeejeebhoy Towers,	National Stock Exchange of India Ltd.,
Dalal Street,	Exchange Plazza, C-1, Block 'G',
Mumbai – 400 001	Bandra-Kurla Complex, Bandra (E),
	Mumbai – 400 051.
Scrip Code :541403	Symbol - DOLLAR

Dear Sir(s),

Reg: Presentation to be made at Analyst / Institutional Investor meet (Earning Call)

Further to our intimation dated 24.01.2022 regarding Schedule of Analyst/ Institutional Investor Meet (Earning Call) and pursuant to Regulation 30(6) of the Securities and Exchange Board of India (Listing Obligations and Disclosure Requirements) Regulations, 2015, we are enclosing a copy of presentation to be made on the financials and other matters of the Company at the aforesaid Meet on 28.01.2022.

This may please be informed to all the concerned.

Thanking You,

. .

Yours faithfully,

For Dollar Industries Limited

Ahhis hek Mishra **Company Secretary**

Encl: As above



DOLLAR INDUSTRIES LTD.

(AN ISO 9001:2015 CERTIFIED ORGANISATION)

©Om Tower 15th Floor 32 J. L. Nehru Road Kolkata 700071 India \$+ 91 33 2288 4064-66 @+91 33 2288 4063 care@dollarglobal.in CIN NO.: L17299WB1993PLC058969





DOLLAR INDUSTRIES LTD

Q3FY22 INVESTOR PRESENTATION



CORE TOPICS



- Vision & Mission
- Background; Our Journey
- Our Network / Our Strengths
- Value Chain & Manufacturing Facilities

ANNUAL FINANCIAL HIGHLIGHTS

- Profit & Loss; Ratios
- Balance Sheet
- Working Capital Ratios
- Other Key Ratios

BRAND PORTFOLIO

- Brand Evolution
- Brand Summary
- Our Brands



ANNUAL OPERATIONAL HIGHLIGHTS

- Domestic vs Exports
- Zone wise contribution
- Brand wise contribution



QUARTER PERFORMANCE

- Key highlights for the quarter
- Brand Growth (Volume & Value)
- Financial highlights for the quarter

GROWTH PILLARS; LAKSHYA

- Transformation Changes
- Our 3 Growth Pillars
- Project Lakshya Updates
- Joint Venture with Pepe Jeans, London



- Our Founder
- Management Team
- Our Professional Team



- Environment efforts
- Social efforts
- Governance aspects



VISION & MISSON

Vision

Dollar in everyone's life

MEDIUM TERM VISION

We aspire to metamorphize the company into an aspirational brand by offering premium and super premium products.

LONG TERM VISION

It is to emerge as a complete brand and distribution company present across multiple categories of fashion wear – from innerwear to garments.

GOAL

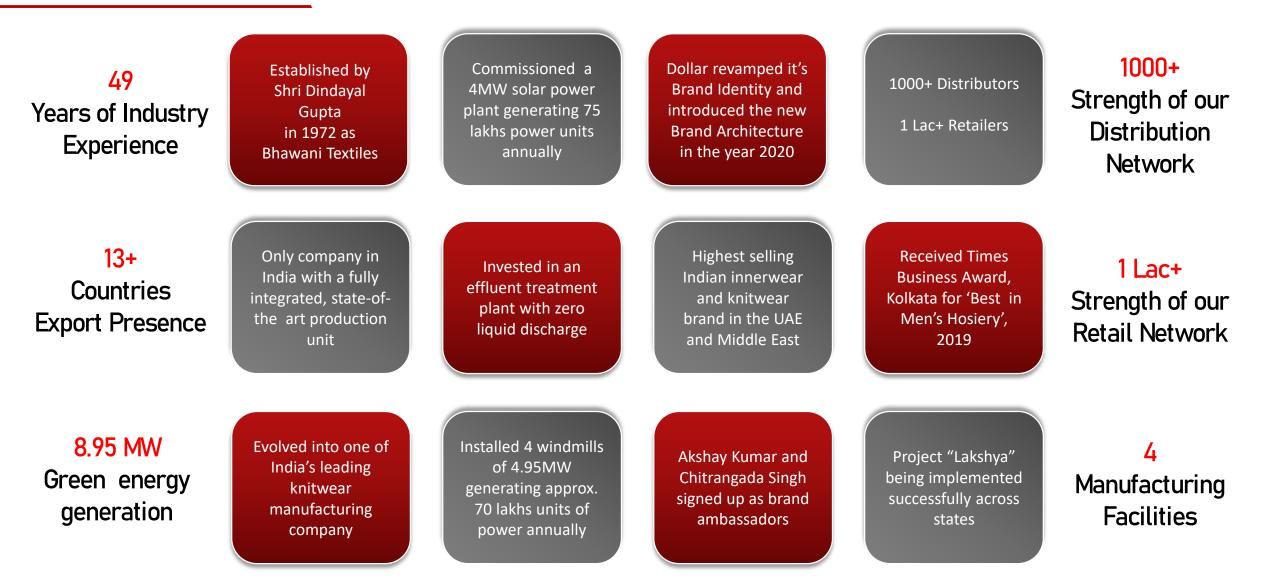
To be a ₹ 2,000-crore revenue company by FY2024-25.

Mission

- To emerge as India's leading and most-loved innerwear brand.
- To make fashionable yet affordable outerwear and innerwear.
- To provide our customers with a high quality product.
- To reach out to customers conveniently (modern trade and e-commerce).
- To invest in highly productive and energy efficient manufacturing facilities.
- To outperform industry standards in terms of profitability.
- To enhance the lives of people centred around Dollar.
- To achieve high governance standards.



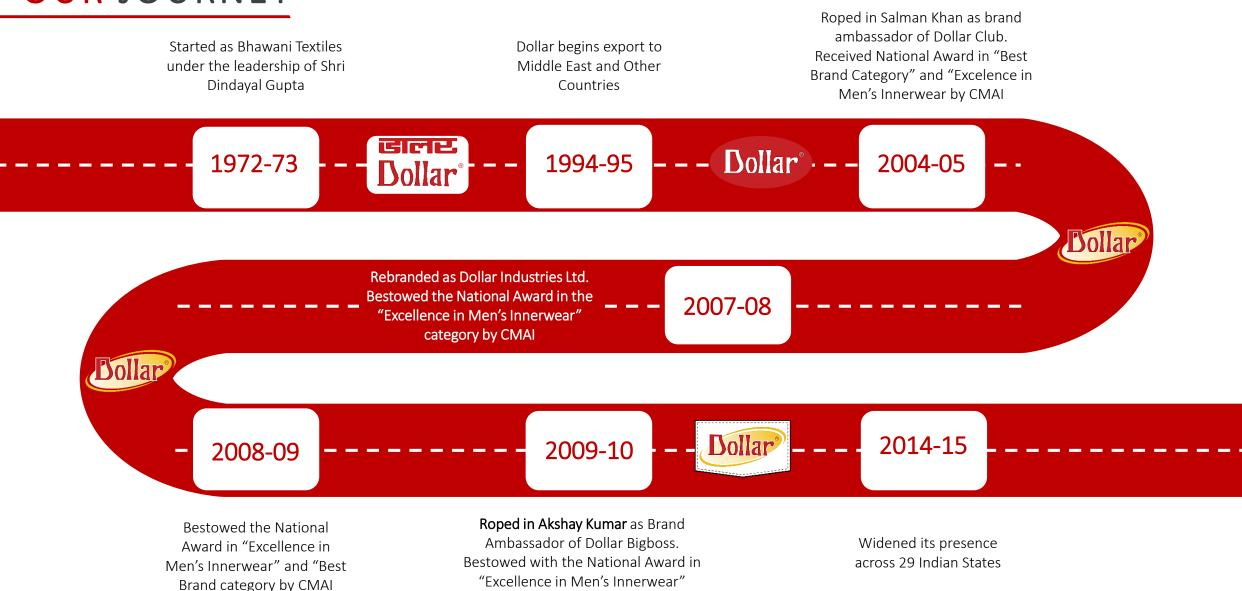
BACKGROUND



Q3FY22 Investor Presentation

OUR JOURNEY






category by CMAI for 3rd time in a row.

5

- Started an election campaign #UngliUthanaFitHaiBoss
- Started Project Lakshya to increase reach and range in the market
- Received Times Business Award, Kolata for "Best in Men's Hosiery" 2019
- Graced with ET's Most Promising Brand Award
- Shri Dindayal Gupta, Chairman Emeritus conferred with WBHA "Hall of Fame" Award, 2020

- Revamped Brand Identity by introducing a new Brand Logo and Architecture
- Launched new TVCs for Men & Women section
- Launched a new range of Anti Viral products featuring masks for men and women and Innerwear for Men
- Commissioned a 4 MW Solar Power Plant as part of "Green Mission"
- FIRST EBO LAUNCHED in OCTOBER 2021
- G.O.A.T Brands Pte enters as new partner in Pepe Jeans Innerfashion J.V.



Established >80,000 MBOs across India. Emerged as the highest-selling Indian innerwear brand in Middle East. Carved out 15% share of the branded innerwear market Brands Force NXT and Missy introduced.

- Entered the MRT & E-Commerce segments
- Secured 2% of overall revenues from Force NXT within a year of its launch.
- Widened its Missy and Bigboss Dollar range.

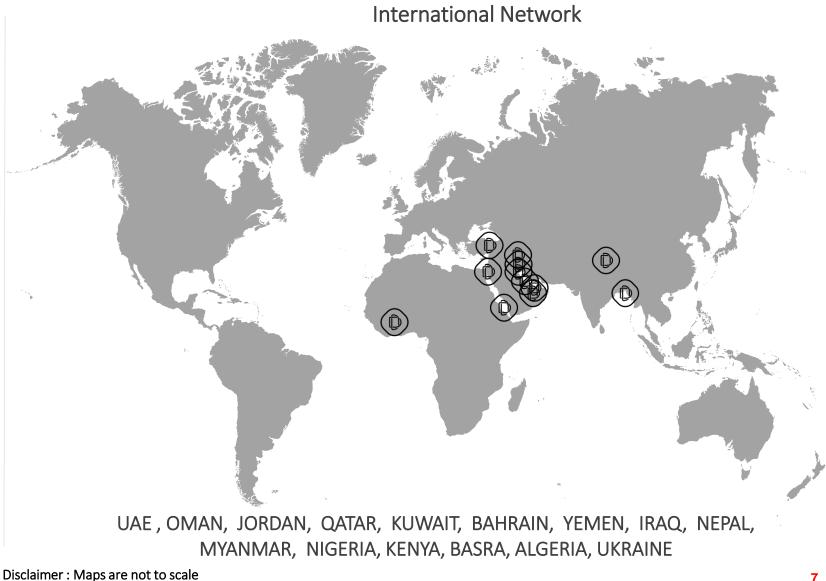
- Shares listed on NSE on 21 April 2017
- PEPE Jeans and Dollar Joint Venture in August 2017 to manufacture premium range of products in India, for both adults and kids.



OUR NETWORK

Domestic Network





Q3FY22 Investor Presentation



OUR STRENGHTS

SENSIBLE INVESTMENTS IN MANUFACTURING ASSETS DISTINGUISH ITS PRODUCTS FROM ITS PEERS

YOUNG ASSET QUALITY HELPING US TO REAP MULTIPLE BENEFITS



* Aggressively working on optimizing off-take

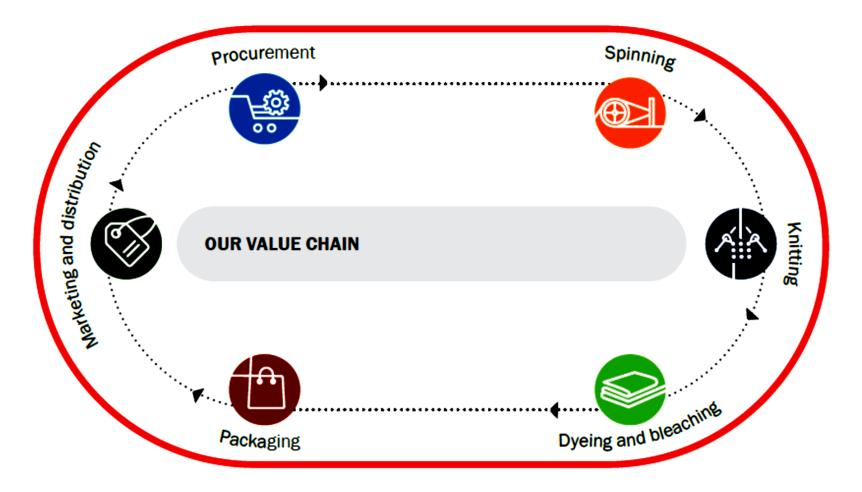
* Management working on training and welfare of manpower for increased labour satisfaction

MANUFACTURING FACILITES





VALUE CHAIN





MANUFACTURING CAPABILITIES

SPINNING

- The Company manufactures 100% cotton combed quality yarn in different count ranges.
- Raw material is sourced from India and abroad.
- The raw material used is fine quality fibre with lowest possible contamination.
- Spinning machines: Blow and carding machine equipped with vital (foreign material detector) attachment from Trutzschler and Trumac.
- Ne 20s to 40s single yarn is produced with average monthly output of 400 tonnes.

DYEING & BLEACHING

- The Company's processing division is complete with latest automation and lab equipment.
- Dyeing and Bleaching using eco-friendly dyes and chemicals is a part of processing.
- Processing machines: Machines from Salvos, MCS, Bianco, Strahm, Corino and Fongs.
- Installed capacity of monthly 400 tonnes.

KNITTING

- Dollar's knitted fabric range includes a wide variety of fabrics such as single jersey, pique and fleece.
- Knitting machines: Machines from Mayer and CIE, Terrort, Smart and Unitex.
- In-built monthly capacity of 300 tonnes and sourcing of 300 tonnes.

PRODUCTION CAPACITY

- Our operations include Cotton Procurement, Research & Development, Stitching and Packing.
- Dollar's Elastic production capacity is 25 Lakh metres per month.
- We also have a cutting capacity of 3 Lakh pieces per day.



MANUFACTURING FACILITIES

SPINNING



DYEING & BLEACHING



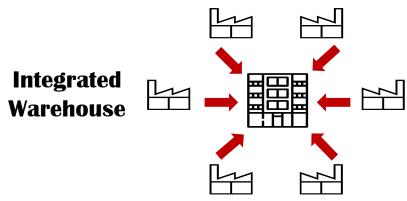
DYEING SALVOS

KNITTING





CAPEX PLANS



Total Planned Investments	FY21	FY22	FY23	
Rs 50 crore	Rs 12 cr	Rs 22 cr	Rs 16 cr	
Targeted Completion: FY2023				

Note: Land for the same is already in our gross block

Benefits to be derived from this effort

- □ Single point warehouse in West Bengal.
- Operational Efficiencies.
- □ Savings in rental and other overheads w.r.t. multiple warehouses.
- □ Sharp reduction in wastages, pilferage & damages.
- □ Strong internal controls over inventory, productivity, quality and efficiency.
- □ Assistance to fast track Project Lakshya distribution and related ERP efforts

Brownfield Expansion of Spinning Capacity



22,000 to 42,000 spindles

Total Planned Investments	FY21	FY22	FY23
Rs 65 crore	-	Rs 20 cr	Rs 45 cr
Targeted Completion: FY2023			

Note: Land for the same is already in our gross block

Benefits to be derived from this effort

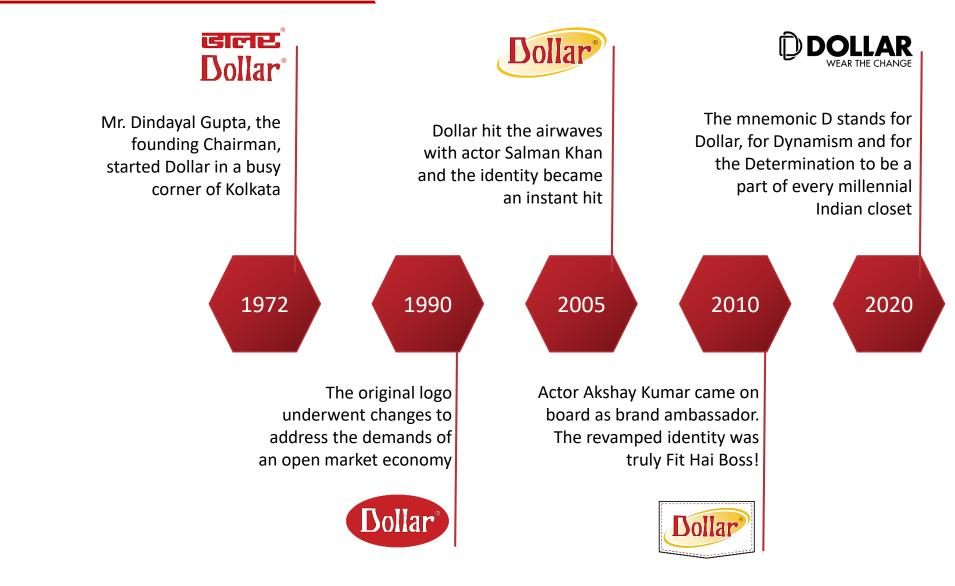
- Irregular supply of yarn impacting production schedules
 Enhancing capacity will ensure regular supply of yarn, thereby ensuring smooth production process
 Maintain quality of yarn desired for our products
 Continuous production thereby ensuring no stock outs within the company or with dealers and distributors.
- Assist in our efforts to provide quality products at reasonable prices.
- □ 400 TPM of in house yarn capacity will increase to 600-700 TPM post this expansion.

BRAND EVOLUTION & BRAND PORTFOLIO






BRAND EVOLUTION





RKG

Club





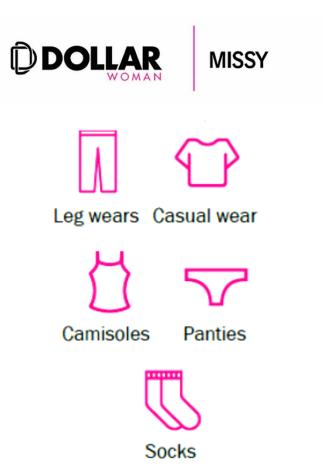
DOLLAR MAN








DOLLAR WOMAN







DOLLAR JUNIOR







DOLLAR ALWAYS





DOLLAR THERMALS

Thermal

WINTERCARE



V-necks

trousers

Long Short

camisoles camisoles







FIRST EBO LAUNCHED

- First EBO inaugurated in October 2021.
- EBO setup at Ayodhya, Uttar Pradesh.
- EBO setup in FOFO model (Franchisee Owned Franchisee Operated).
- Targeting to open 5-6 EBOs in FY22.
- Initial EBOs to be launched in Uttar Pradesh and Rajasthan.

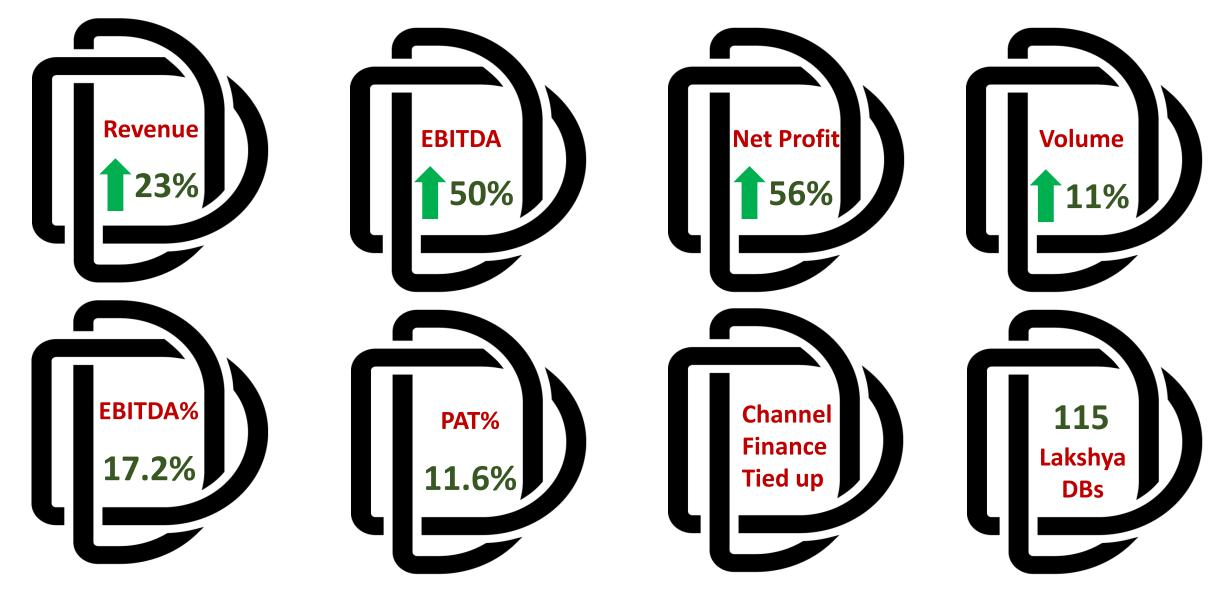


QUARTER PERFORMANCE HIGHLIGHTS





QUARTER HIGHLIGHTS





KEY PERFORMANCE HIGHLIGHTS



Highest ever EBITDA & PAT

The company has achieved highest ever EBITDA & PAT in Q3FY22. EBITDA and PAT stood at Rs 6580.34 lacs & 4,440.67 lacs respectively, growing at 50.2% & 56.5% respectively.

11% volume growth in Q3



Channel Financing Update

Company has entered into an agreement with a large private sector bank for channel financing with an aim to reduce overall receivables.

55 distributors on-boarded.




Project Lakshya Update

21,000 outlets mapped in Q3FY22

 7.4% of domestic sales from Lakshya Distributors for 9MFY22

- 115 distributors enrolled until end of Dec'21 vs 91 in Sep'21
- Started mapping Haryana in Q3



Working Capital improvement

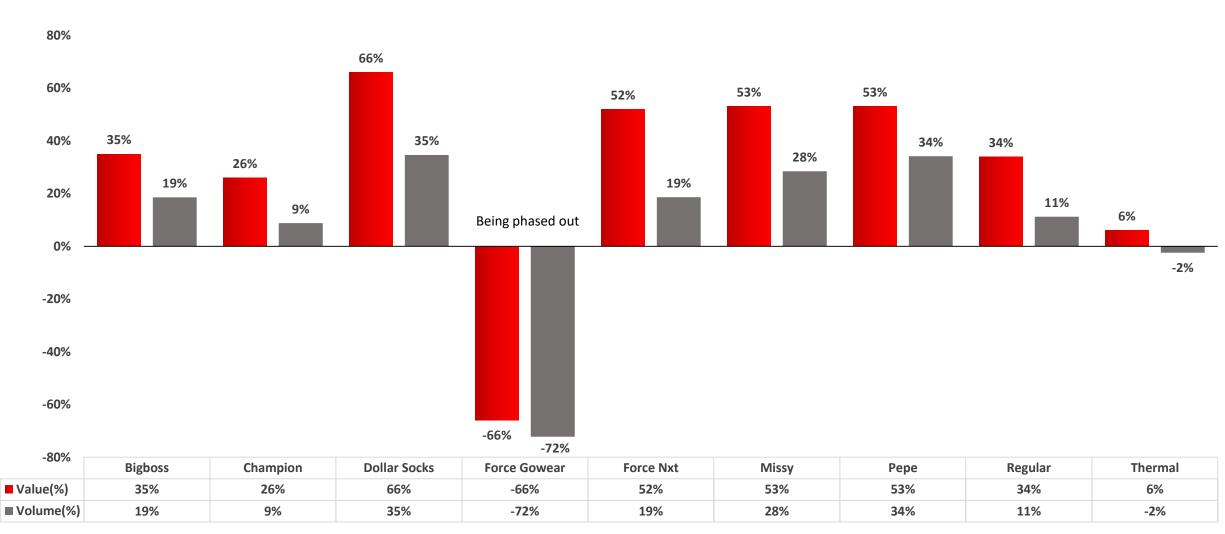
Working Capital improved from 178 days in Mar'21 to 154 days in Dec'21 led by

- Receivables : 103 days vs 122 days
- Inventory: 107 days vs 112 days

Acuite Ratings & Research Limited has awarded credit rating of ACUITE AA' (Outlook: Stable) for long-term facilities and ACUITE A1+' (Outlook: Stable) for short-term facilities



BRAND GROWTH 9MFY22 (VALUE & VOLUME)





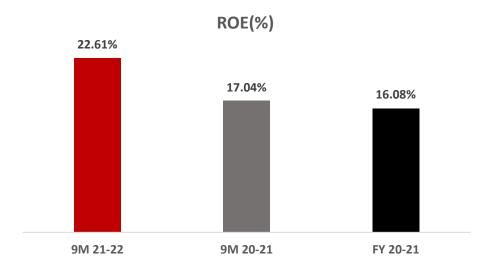
PROFIT & LOSS

						Standa	lone (Rs lacs)	
Particulars	3QFY22	2QFY22	3QFY21	Y-O-Y%	9MFY22	9MFY21	ΥοΥ%	
Revenues	38,205.27	39,067.45	31,179.43	22.53	97,731.06	72,864.11	34.13	
Other Income	149.79	33.19	64.91	130.76	274.38	135.87	101.94	~22.8%
Net Income from operations	38,355.06	39,100.64	31,244.34	22.76	98,005.44	72,999.98	34.25	Growth ir
Materials consumed	18,675.48	17,905.51	13,999.84	33.40	44,329.96	31,340.42	41.45	Net Incom
Subcontracting charges	6,425.66	7,664.28	5,936.16	8.25	18,695.95	14,187.59	31.78	
Employee Cost	1,695.92	1,545.21	1,200.09	41.32	4,523.30	3,091.61	46.31	
Other Expenses	4,977.66	5,783.93	5,726.80	-13.08	14,049.15	13,548.56	3.69	F0 0%
Total Operating Expenses	31,774.72	32,898.93	26,862.89	18.28	81,598.36	62,168.18	31.25	~50.2%
EBITDA	6,580.34	6,201.71	4,381.45	50.19	16,407.08	10,831.80	51.47	Growth ir
EBITDA (%)	17.16%	15.86%	14.02%	+313 bps	16.74%	14.84%	+190 bps	EBITDA
Depreciation	423.81	402.44	377.11	12.38	1,209.48	1,059.03	14.21	
Interest	196.50	165.03	177.78	10.53	498.15	748.91	-33.48	
Profit Before Tax	5,960.03	5,634.24	3,826.56	55.75	14,699.45	9,023.86	62.90	+56.5%
PBT Margin (%)	15.54%	14.41%	12.25%	+329 bps	15.00%	12.36%	+264 bps	
Тах	1519.36	1509.54	988.55	53.70	3823.07	2305.36	65.83	Growthi
Profit After Tax	4,440.67	4,124.70	2,838.01	56.47	10,876.38	6,718.50	61.89	Net Prof
PAT Margin (%)	11.58%	10.55%	9.08%	+249 bps	11.10%	9 .20 %	+189 bps	
Earnings Per Share (Rs)	7.83	7.27	5.00	56.47	19.18	11.85	61.89	

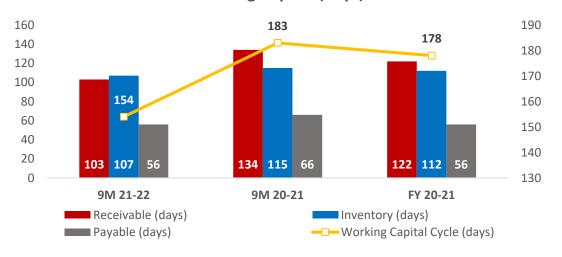
Q3FY22 Investor Presentation

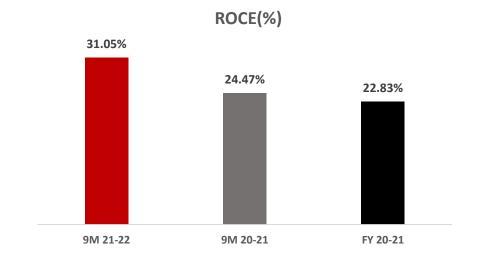


KEY 9M RATIOS

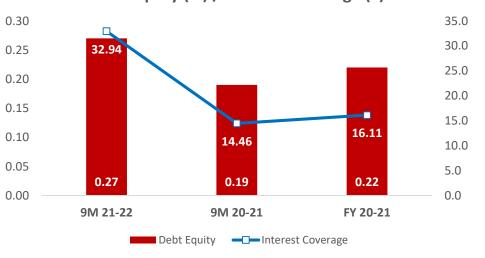


Working Capital (days)





Debt Equity (%) / Interest Coverage (x)



GROWTH PILLARS & PROJECT LAKSHYA UPDATES





TRANSFORMATIONAL CHANGES (1/2)

	WHERE WE "WERE"	WHERE WE "ARE"	WHERE WE "WILL BE"
BRAND ARCHITECTURE	Dollar		ANGE
Integrated Warehousing	6 warehouses in Kolkata.	Kick started the process of consolidating all warehouses into a single warehouse to build operational efficiencies.	Integrated warehouse by FY23.
DIGITIZATION	Push based sales model.	Auto Replenishments System & Distributor Management System being implemented.	All Lakshya Distributors under ARS & DMS. After-Sales-Service app. Move from Oracle ERP to SAP HANA.
Project Lakshya	51 distributors in FY21. 91 distributors until H1FY22.	Totally 115 distributors as of Dec 31, 2021. Added 24 distributors in Q3.	125-150 distributors by end of FY22. 200-250 distributors by end of FY23.
Modern Retail	2% of Revenue in FY21. 3% of Revenue until H1FY22.	3.22% of Revenue in 9MFY22.	4% of Revenue by end FY22 6% of Revenue by FY23




TRANSFORMATIONAL CHANGES (2/2)

	WHERE WE "WERE"	WHERE WE "ARE"	WHERE WE "WILL BE"
RECEIVABLES / CHANNEL FINANCE	High receivables with Dealers & Distributors.	Company finalises discussion with a leading Private Bank for Channel Financing.	All Distributors to be brought under Channel Financing.
Market Penetration	Average 100 outlets per distributor.	Average 100 <u>active</u> outlets per distributor.	150-200 <u>active</u> outlets per distributor. Expand penetration to cover 50% of our distributors under Project Lakshya by FY24.
SUPPLY CHAIN	Previously used to work on Push based model causing significant inventory pile up.	Moving to Replenishment Based model.	Increase in secondary sales which will lead to higher primary sales. Increase number of SKUs per distributor.
Revenue	Rs. 1,040 crore in FY21 Rs. 595 crore in H1FY22	Rs. 980 crore in 9MFY22.	Rs 2,000 crore by FY2024-25.
EBO	None.	First EBO inaugurated in October 2021.	5-6 EBOs in FY22.



GROWTH PILLARS



BRAND ARCHITECTURE

2010 – Akshay Kumar hired as brand ambassador

2020 – Logo redesigned to highlight mnemonic "D" for Dollar,

Dynamism and Determinations

5 categories created - Male, Female, Kids, Value & Winter wear

Sub collections created under categories

MAN: Bigboss, J Class, Athleisure

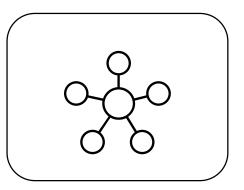
WOMAN: MISSY - leg wears, casual wears, camisoles, Panties, Socks

JUNIOR: CHAMPION – Tshirt, bermudas, trousers, socks

ALWAYS: LEHAR – Vests, briefs, trunks, panties, socks

THERMALS: ULTRA & WINTERCARE - thermal v-necks, thermal

trousers, long camisoles, short camisoles and socks




RESTRUCTURING THE DISTRIBUTION WHAT ARE WE DOING?

- Replacing push model by replenishment model
- Assured & increased ROI of distributors
- Loyalty based programme for retailers
- Transactions order through tele calling services
- Retail servicing by sales officers in the field
- Real time visibility of sales

HOW?

- Mapping retail network in area allocated to distributor
- Enrolling retailer in Project Lakshya
- Supplies to distributors on replenishment model
 EXPECTED OUTCOME
- Increased market penetration, primary sales and secondary sales
- Increase in Number of SKUs at distributor level
- Faster recovery of dues in retail channel



INVESTING IN DIGITIZATION

- Auto Replenishment Systems (ARS) and Distributor Management System (DMS) implemented at Lakshya distributors
- Work in progress for implementation of ARS at Supply Chain Level
- Implementation of after sales service app at retail level & activity tracker for sales team
- Road map planned to switch over from Oracle ERP to SAP
- Automated tele-calling solution through its user interface collects all past data of the retailers, which facilitates our tele-callers in providing a better customer experience, along with enhancing their productivity.

Q3FY22 Investor Presentation

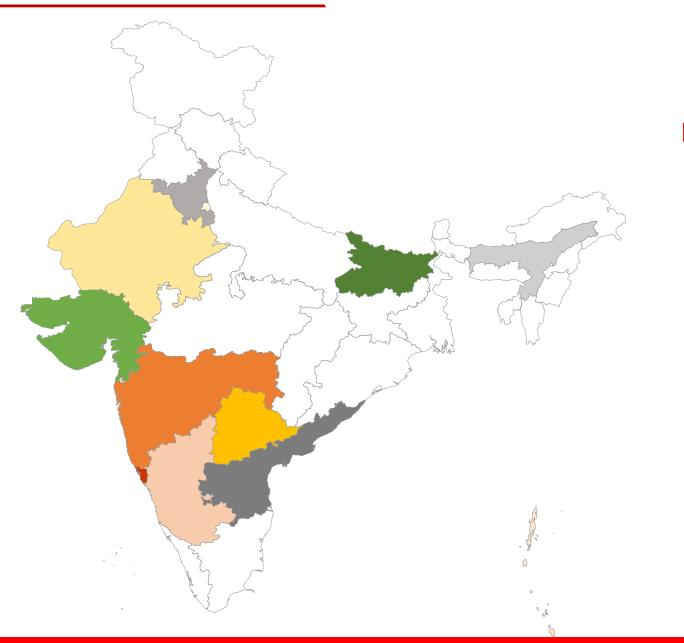
PROJECT LAKSHYA HIGHLIGHTS



53,360 Total Outlets Enrolled till date

7.4% of Domestic sales

Contribution from Lakshya DB's for 9MFY22

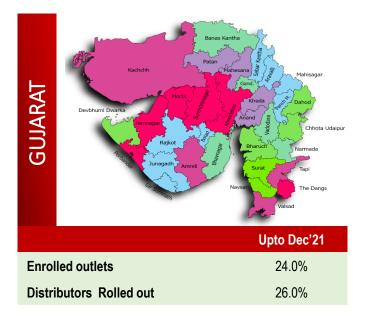


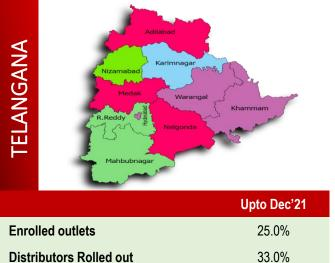
North East, Andhra Pradesh, Goa, Bihar & Haryana Mapping Work in progress

115 distributors On-boarded Under Lakshya Project

STATEWISE LAKSHYA UPDATE

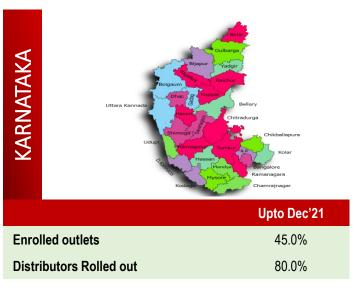




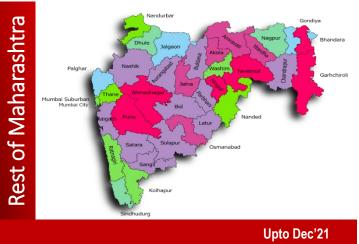


Mumbai Suburban Mumbai City


	Upto Dec'21
Enrolled outlets	36.0%
Distributors Rolled out	85.0%



Enrolled Outlets % of Mapped Outlets



	Upto Dec 21
Enrolled outlets	23.0%
Distributors Rolled out	25.0%



Q3FY22 Investor Presentation

JOINT VENTURE RENEWED VIGOUR





JOINT VENTURE





51-49 joint venture partnership under the name PEPE Jeans Innerfashion Pvt. Ltd. with **G.O.A.T Brand Labs Pte acquiring 50% stake of Pepe** and additional 2% non voting equity

New JV will be **multi brand distributor** dealing with all kinds of men, women and kids undergarments under athleisure, sportwear, lingerie, leisure wear, sleepwear, lounge wear made of natural fibres and MMF.

Shareholder	Voting shares	Non voting shares	% shareholding	
G.O.A.T.	10 mn	0.41 mn	51%	
Dollar Industries	10 mn	-	49%	
Total	20 mn	0.41 mn	100%	

The joint venture would undertake business in the territories of India, Sri Lanka, Bhutan, Nepal and Bangladesh. Any other new country or geography shall be mutually agreed and finalized.

ANNUAL FINANCIAL HIGHLIGHTS





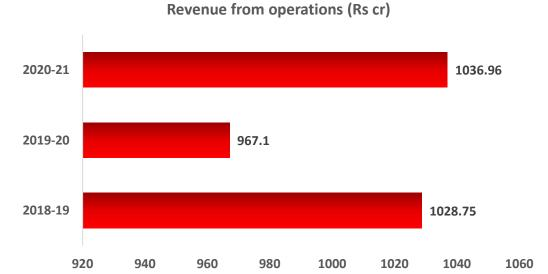
PROFIT & LOSS

Standalone (Rs lacs)

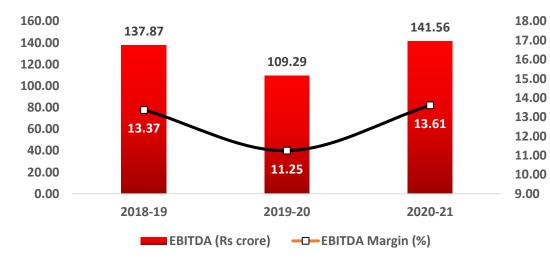
Particulars	FY19	FY20	FY21
Revenues	1,02,875.52	96,710.00	1,03,695.57
Other Income	220.96	471.20	348.13
Income from operations	1,03,096.48	97,181,20	1,04,043.70
Materials Consumed	43.353.72	44,486.70	44,527.79
Employee Cost	3,362.58	4,206.91	4,462.83
Other expenditure	42,593.13	37,198.43	40,896.70
Total Operating Expenses	89,309.43	86,252.04	89,887.32
EBITDA	13,787.05	10,929.16	14,156.38
EBITDA (%)	13.37%	11.25%	13.61%
Depreciation	1,109.57	1,421.24	1,547.08
Interest	1,573.94	1,529.03	878.69
Profit Before Tax	11,103.54	7,978.89	11,730.61
PBT Margin (%)	10.77%	8.21%	11.27%
Тах	3,578.12	2,033.51	3,002.59
Profit After Tax	7,525.42	5,945.38	8,728.02
PAT Margin (%)	7.30%	6.12%	8.39%
Earnings Per Share (Rs)	13.27	10.48	15.39

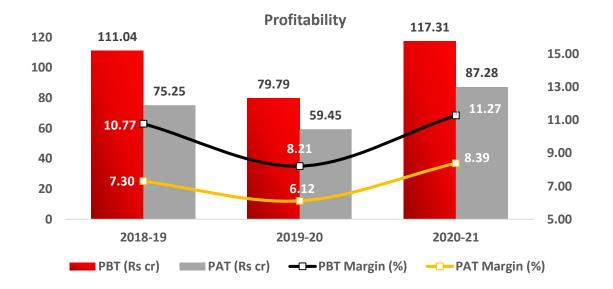


P&L RATIOS

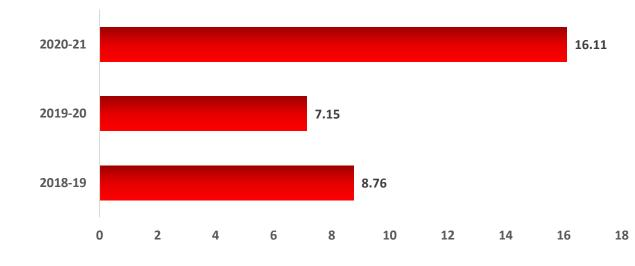


EBITDA





Interest Coverage (x)





Standalone (Rs lacs)

80,997.68

82,382.90

BALANCE SHEET

80,997.68

82,382.90

84,330.95

EQUITY & LIABILITIES	2019	2020	2021	ASSETS	2019	2020	2021
EQUITY				NON-CURRENT ASSETS			
(a) Equity Share Capital	1,134.32	1,134.32	1,134.32	Property, Plant & Equipment	7,009.27	6,888.66	7,882.15
(b) Other Equity	40,634.87	45,360.23	53,147.13	Capital Work-in-progress	202.59	1,405.47	1,466.60
Total Equity	41,769.19	46,494.55	54,281.45	Risght of use assets	-	539.64	638.23
LIABLITIES				Other intangible assets	10.89	4.12	3.68
Non-Current Liabilities				Investments in Joint Venture	700.00	1,000.00	1,000.00
(a) Financial Liabilities				Financial assets	208.35	396.32	355.97
- Borrowings	349.30	331.07	230.76	Non Current tax assets	285.18	461.35	461.63
- Lease Liabilities	-	256.14	205.05	Other assets	15.73	55.83	147.00
(b) Provision	208.90	397.06	518.67	Deferred Tax assets (net)	-	131.41	109.30
Deferred Tax liabilities (net)	7.93	-	-		8,432.01	10,882.80	12,064.56
	566.13	984.27	954.48				
Current Liabilities				CURRENT ASSETS			
(a) Financial Liabilities				Inventories	32,456.71	30,496.54	33,394.70
- Borrowings	20,767.13	20,498.96	11,957.84	Financial assets			
- Lease Liabilities	-	284.96	347.95	- Trade receivables	34,761.76	36,009.26	33,092.28
- Trade Payables	14,748.53	12,034.37	13,951.44	- Cash & Cash equivalents	2,073.47	589.00	696.87
- Other Financial Liabilities	2,636.47	1,788.25	2,484.78	- Bank Balances	79.91	29.99	33.35
(b) Other Liabilities	377.40	290.05	341.46	- Loans	22.25	34.29	37.17
(c) Provisions	1.81	7.49	11.55	- Other Financial Assets	142.74	153.08	292.30
Current Tax liabilities (Net)	131.02	-	-	Other Assets	3,028.83	4,187.94	4,719.72
	38,662.36	34,904.08	29,095.02		72,565.67	71,500.10	72,266.39
TOTAL LIABILITIES	39,228.49	35,888.35	30,049.50				

TOTAL EQUITY & LIABILITIES

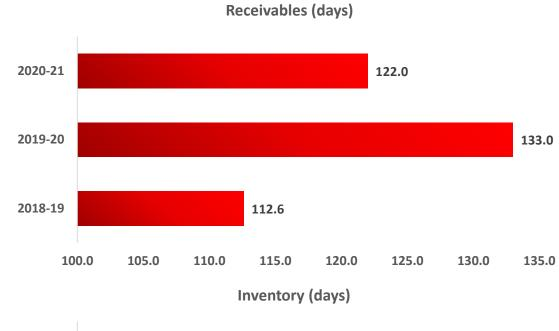
Q3FY22 Investor Presentation

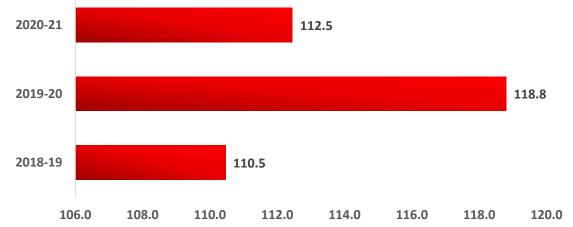
TOTAL EQUITY & LIABILITIES

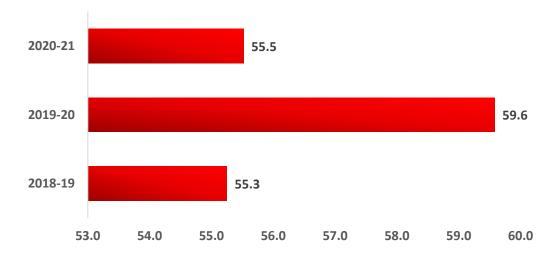
84,330.95



WORKING CAPITAL

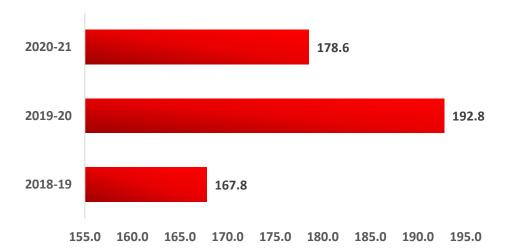






Payables (days)

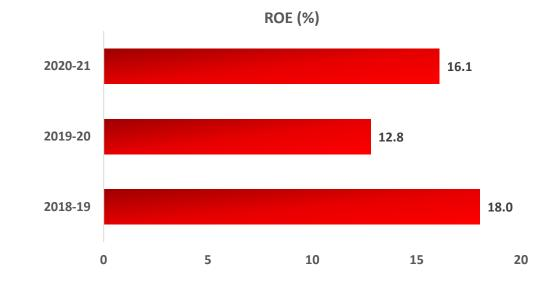




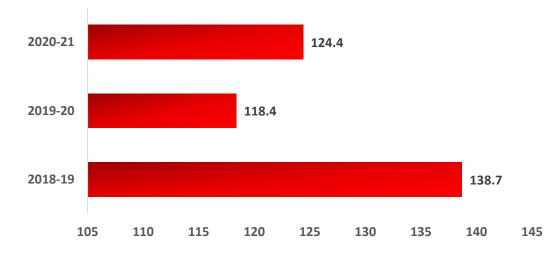
Q3FY22 Investor Presentation

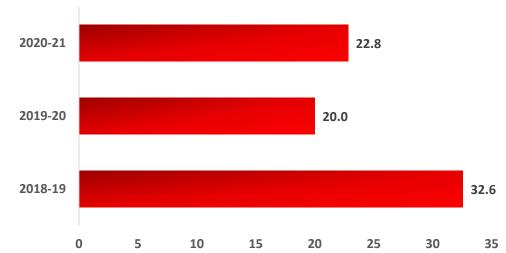


KEY RATIOS

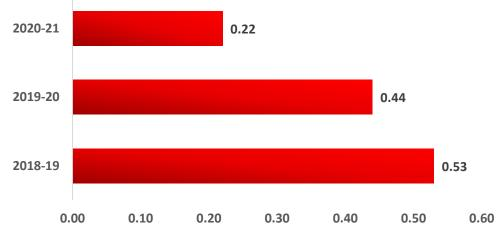


Asset Turnover (%)





Debt / Equity (x)



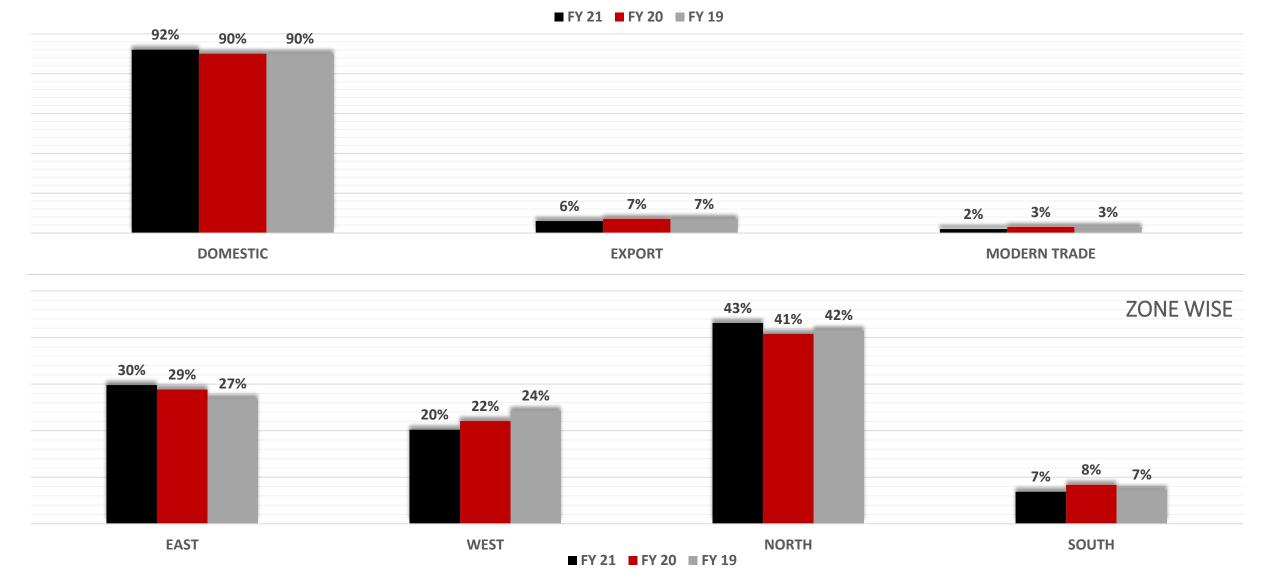
ROCE (%)

ANNUAL OPERATIONAL HIGHLIGHTS





REVENUE CONTRIBUTION



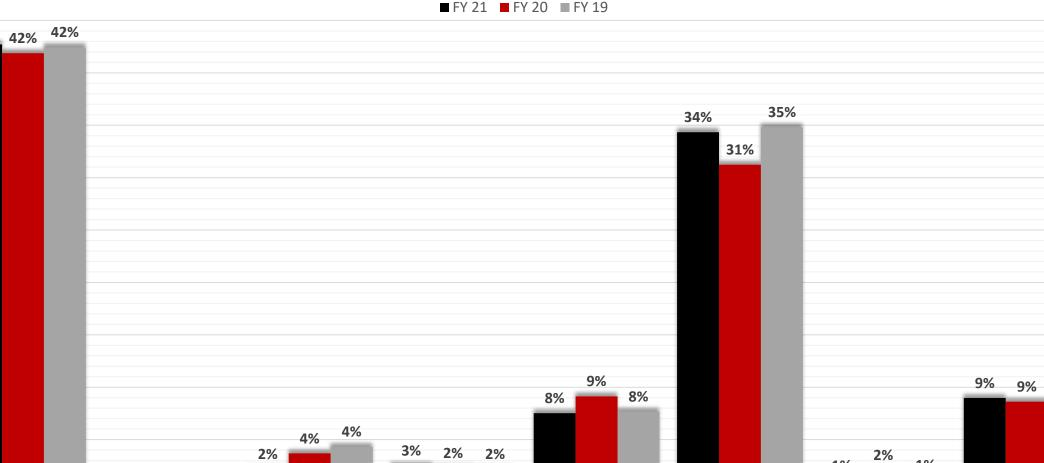


BRAND WISE CONTRIBUTION

1% 1% 1%

CHAMPION

FORCE GO WEAR



FORCE NXT

MISSY

BIG BOSS

43%

7%

THERMALS

1%

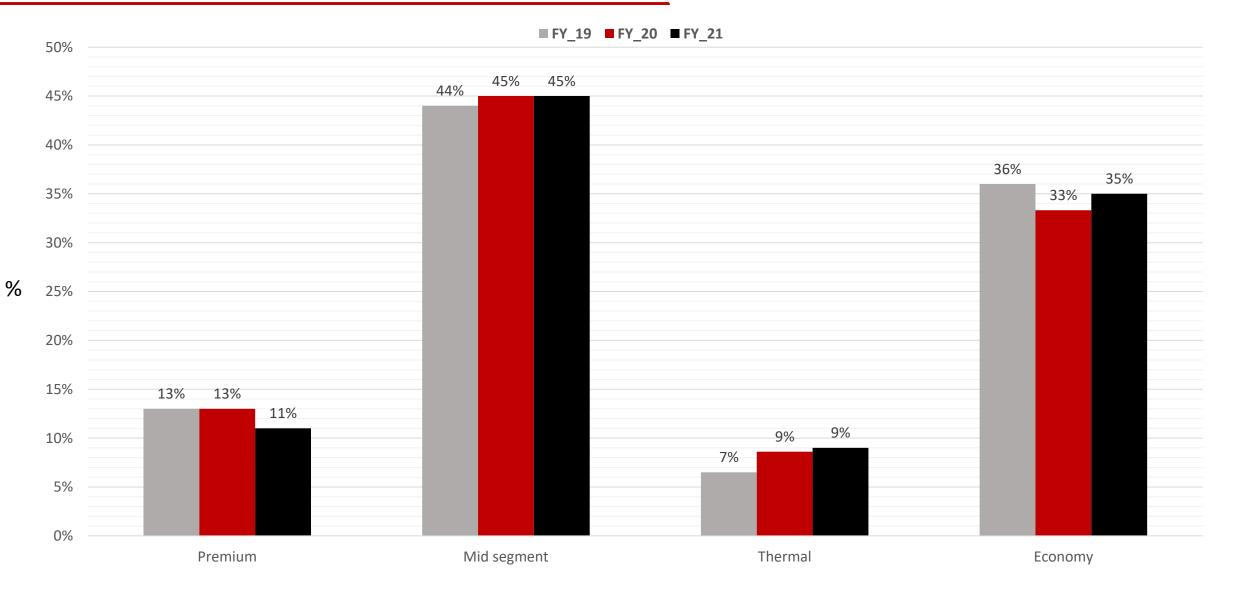
REGULAR

1%

SOCKS



CATEGORY WISE CONTRIBUTION



MANAGEMENT TEAM





OUR FOUNDER



Shri Dindayal Gupta

Chairman Emeritus & Founder

Has more than five decades of experience in the body-wear business. Under his dynamic and inspiring leadership, the company has grown exponentially over the years and earned laurels across national and international markets with its present fame being earned under his valuable leadership and guidance.

He was conferred with the West Bengal Hosiery Association 'Hall Of Fame' Award from Ms Smriti Zubin Irani, Hon'ble Minister of Textiles and Women & Child Development Government of India, for his extraordinary contribution to the textile industry.



LEADERSHIP TEAM



VINOD KUMAR GUPTA Managing Director

Qualification : Member of the Institute of Chartered Accountants of India (ICAI) and the Institute of Company Secretaries of India (ICSI).

He has three decades of experience in the field of finance, marketing and administration. Presently he is looking after overall management of the Company. He has been instrumental in Dollar's growth and has scaled Dollar to new heights



BINAY KUMAR GUPTA Managing Director

Qualification: Bachelor of Commerce

He has over three decades of experience and looks after procurement of raw materials, production aspects, marketing and export of the products of the Company. He has been instrumental in implementing India's first Integrated Unit from Fibre to Fashion for the company



KRISHAN KUMAR GUPTA Whole Time Director

Qualification: Bachelor of Science (B.Sc) He has more than two decades of in the manufacturing experience activities. He is one of the master minds behind the development of new and improved product range. Presently he after advertising and brand looks promotion alongside creative development which is crucial in formatting a company's brand image.



BAJRANG KUMAR GUPTA Whole Time Director

Qualification: Bachelor of Technology (IIT-BHU)

He has over two decades of experience in his field. He is known for his technical skills and exemplary acumen in exports and has been contributing to the sphere of logistics, cost cutting measures and administration.

He is also known for his vast knowledge of the foreign market.



OUR PROFESSIONAL TEAM (1/2)



ANKIT GUPTA President, Marketing

Qualification : Bachelor's Degree from St. Xaviers College, Kolkata and Post Graduate Degree from Institute of Management Technology, Ghaziabad and Dubai Third generation entrepreneur, Ankit plays a pivotal role in defining Dollar's marketing strategies and in enhancing the company's communication initiatives amongst key stakeholders and consumers. He is responsible for planning and designing effective marketing campaigns aligned with the brand's vision and messaging



GAURAV GUPTA Vice President, Strategy

Qualification : PGDM – Marketing, NMIMS Bangalore

Third generation entrepreneur, launched new product categories exclusively for Generation Y. Currently, he heads the premium range of products - Force NXT. Gaurav is the Director for the joint venture of Dollar Industries Limited with Pepe Jeans Europe BV; post its finalisation in 2017.



AJAY KUMAR PATODIA Chief Financial Officer

Qualification : Chartered Accountant, Cost & Management Accountant, Certified FI Consultant of SAP

Two decades of experience in corporate financing, accounting, investor relations, financial planning, Taxation and risk management. Prior to this, he was associated with Lux industries Ltd as CFO from last 18 years where he has been instrumental in the growth path of the organisation.



ABHISHEK MISHRA Company Secretary

Qualification: Company Secretary from The Institute of Company Secretaries of India

He has over 7 years of post-qualification experience in areas of secretarial compliance with statutory and regulatory requirements including implementing governance structures, mechanisms and conduct within the corporate organisation's regulatory environment.



OUR PROFESSIONAL TEAM (2/2)



SHANTANU BANERJEE GM – Marcom & Branding

A Marketing professional with 20 plus years of experience in marketing, media planning, advertising and brand management in various industry verticals. Having a proven record of successfully handling Clients, Corporate, Media & Entertainment, including marketing, brand building, product management and retail operations. Past experience of working with RPG Group, ITC, Turtle, Khadim India Ltd, Advertising agencies and ESPN Star Sports.



SANJAY SRIVASTAVA GM – Sales (All India)

He is the General Manger of Sales (all over India), and he is also the key personnel in our Senior Management. He has immense experience in Sales and undertakes the prime responsibility in our sales all over India.



VEDPAL VERMA GM - Fabric

Qualification: B.Tech (Textile Technology 1994) & MBA (Marketing 2000)

Responsible for production/marketing & sourcing. Total 26 years of experience in Textile Field . Started career from spinning and having marketing and merchandising in fabric for 12 years with an added garment marketing for 8 years. Having a exposure for domestic and export marketing . Contribution at shop floor for new development, innovations, diversification and new customers development.



Krishna Kumar SONI GM – Spinning Division

Qualification: Bechelor of Textile Technology from TITS, Bhiwani 1978 batch. He is responsible for handling the spinning division and possesses an experience of more than 38 years in this area.

Prior to Dollar, he has worked with Vardhman, LNJ Bhilwara Group and Priyasarshini Sahkari Soot Girni, Shirpur Maharastra

ESG FRAMEWORK





ENVIROMENT (E)



SOLAR POWER PLANT

- Dollar commissioned a 4 MW solar power plant at their manufacturing facility in Tirupur.
- The solar plant has a capacity of generating 75 lakhs power units annually.
- The objective for installing the solar plant is to not only reduce costs but also make the spinning unit sustainable and self-reliant.
- The solar plant will help in curbing the CO2
 emissions by 9000kgs/per day with a sustainable environment.



WINDMILL

- Dollar installed four windmills with a power generation capacity of 4.95 MW.
- It can generate approximately 70 lakh units of

power annually.



ZERO LIQUID DISCHARGE

- Dollar invested in an effluent treatment plant with zero liquid discharge
- The unit has a production capacity of about 13.5 tons a day, having 6 HPHT (High Pressure High Temperature) machines installed.
- The factory has a capacity of **1000 KL** Zero Liquid Discharge with multiple evaporators
- Follows the norms of PCB, comply with labour laws and various quality systems.



SOCIAL (S)

Dollar Industries has a dedicated CSR Committee Chaired by the Managing Director Mr Vinod Kumar Gupta



Dollar Foundation joined hands with Kolkata Police and distributed food and medical equipment to the underprivileged across 60 wards during pandemic

Distributed 2000 packets of sanitary napkins amongst women dwelling in slum areas across Kolkata





Donated 2000 pieces of anti –viral masks to the frontline heroes at CRPF and CISF in New Delhi.



Joined hands with Delhi Metro Rail Authority (DMRA) to contribute and install water kiosks across 22 metro stations in order to provide hygienic drinking water for all



We collaborated with Kolkata Police and distributed food and medical equipment to the underprivileged across 60 wards. We also distributed 6,000 kgs of rice, 40,000 packets of biscuits, 40,000 masks and 10,000 soap bars to the people in need amid the first wave of the pandemic. During the nationwide lockdown, we also provided food and shelter to 300 migrant workers at our manufacturing unit at Tirupur.



GOVERNANCE (G)

Board of Directors - Composition

Diverse and experienced Board of Director. Promoters have more than 3 decades of experience in the business / industry. 50% of the Board of Directors comprises of Independent Directors.

Audit Committee - Composition

Three fourths (3 out of 4 members) of the Audit Committee Members are Independent Directors. One member is from the promoter group i.e the Managing Director. Chairman of the Committee is a Non Executive Independent Director.

Nomination & Remuneration Committee - Composition

All the members of the Nomination & Remuneration Committee Members are independent directors. NIL participation of promoter group in the nomination & remuneration committee.

Chairman of the Committee is a Non Executive Independent Director.



Disclaimer

This document has been prepared for information purposes only and is not an offer or invitation or recommendation to buy or sell any securities of Dollar Industries Ltd ("Dollar", "Company"), nor shall part, or all, of this document form the basis of, or be relied on in connection with, any contract or investment decision in relation to any securities of the Company.

This document is strictly confidential and may not be copied, published, distributed or transmitted to any person, in whole or in part, by any medium or in any form for any purpose. The information in this document is being provided by the Company and is subject to change without notice. The Company relies on information obtained from sources believed to be reliable but does not guarantee its accuracy or completeness.

This document contains statements about future events and expectations that are forward-looking statements. These statements typically contain words such as "Est." or "estimated" and "expects/ed" and "anticipates/ed" and words of similar import. Any statement in this document that is not a statement of historical fact is a forward looking statement that involves known and unknown risks, uncertainties and other factors which may cause our actual results, performance or achievements to be materially different from any future results, performance or achievements expressed or implied by such forward-looking statements. None of the future projections, expectations, estimates or prospects in this document should be taken as forecasts or promises nor should they be taken as implying any indication, assurance or guarantee that the assumptions on which such future projections, estimates or prospects have been prepared are correct or exhaustive or, in the case of the assumptions, fully stated in the document. The Company assumes no obligations to update the forward-looking statements contained herein to reflect actual results, changes in assumptions or changes in factors affecting these statements.

You acknowledge that you will be solely responsible for your own assessment of the market and the market position of the Company and that you will conduct your own analysis and be solely responsible for forming your own view of the potential future performance of the business of the Company.



THANK YOU

For more information, Please contact

Dollar Industries Ltd

Ajay Kumar Patodia, Chief Financial officer Tel: +91-33-2288 4064 | Email: cfo@dollarglobal.in www.dollarglobal.in

KAPTIFY® CONSULTING

Strategy & Investor Relations Advisory | Consulting Tel: +91-845 288 6099 | Email: contact@kaptify.in www.kaptify.in

BSE: 541403 | NSE: DOLLAR | BLOOMBERG : DOLLAR IN | ISIN: INE325C01035 CIN: L17299WB1993PLC058969 WWW.DOLLARGLOBAL.IN