

January 21, 2019

To

BSE Limited	National Stock	Metropolitan Stock Exchange
Department of Corporate	Exchange of India	of India Limited
Services	Limited	4 <sup>th</sup> Floor, Vibgyor Towers, Plot
Listing Department	Listing Department	No. C 62,
P J Towers	Exchange Plaza	G Block, Opp. Trident Hotel,
Dalal Street	Plot no. C/1, G Block	Bandra Kurla Complex, Bandra
Mumbai – 400001	Bandra-Kurla Complex,	(East),
Scrip Code: 535648	Bandra (E)	Mumbai – 400098
	Mumbai – 400051	Scrip Symbol: JUSTDIAL
	Scrip Symbol: JUSTDIAL	

Dear Sir/Madam,

#### Sub: Investor Presentation.

In accordance with Regulation 30 of the Securities and Exchange Board of India (Listing Obligations and Disclosure Requirements) Regulations, 2015, please find enclosed herewith a presentation to analysts / investors on the financial performance of the Company for Unaudited Financial Results of the Company for the 3<sup>rd</sup> quarter ended December 31, 2018

We request you to take the same on record.

Thanking You,

Yours faithfully,

For Just Dial Limited

Sachin Jain **Company Secretary** 

Encl: as above

Just Dial Limited

CIN NO: L74140MH1993PLC150054

## CORPORATE PRESENTATION

January 2019



#### DISCLAIMER

This Presentation has been prepared by Just Dial Limited ("Just Dial") for investors, shareholders, analysts and other relevant stakeholders, solely for informational purposes. The information set out in this Presentation, including business overview, traffic related numbers, products related information, historical financial performance and any forecasts should not be considered as advice or a recommendation to investors or potential investors in relation to holding, purchasing or selling securities or other financial products. Before acting on any information, you should consider the appropriateness of the information having regard to these matters, any relevant offer document and in particular, you should seek independent financial advice.

This presentation may contain forecasts/ forward looking statements based on facts, expectations, and/or past figures relating to the business, financial performance and results of the Company. As with all forward-looking statements, forecasts are connected with known and unknown risks, uncertainties and other factors that may cause the actual results to deviate significantly from the forecast. Readers are cautioned not to place undue reliance on these forward looking statements. Forecasts prepared by the third parties, or data or evaluations used by third parties and mentioned in this communication, may be inappropriate, incomplete, or falsified. Neither the Company or any of its subsidiaries or any of its Directors, officers or employees thereof, provide any assurance that the assumptions underlying such forward-looking statements are fully free from errors nor do any of them accept any responsibility for the future accuracy of the opinions expressed in the Presentation or the actual occurrence of the forecasted developments. Neither the Company nor its directors or officers assumes any obligation to update any forward-looking statements or to confirm these forward-looking statements to the Company's actual results.

The contents of this presentation are confidential, and they must not be copied, distributed, disseminated, published or reproduced, in whole or in part, or disclosed by recipients directly or indirectly to any other person. Just Dial makes no representation or warranty as to the accuracy or completeness of this information and shall not have any liability for any representations (expressed or implied) regarding information contained in, or for any omissions from, this information or any other written or oral communications transmitted to the recipient in the course of its evaluation of the Company.

Any information provided in this presentation is subject to change without notice.

Q3 FY19 means the period Oct 1, 2018 to Dec 31, 2018 FY19 or FY 18-19 or FY 2019 means the Financial Year starting Apr 1, 2018 and ending Mar 31, 2019





## KEY STRENGTHS

- ☐ First Mover Advantage in Indian Local Search Market
- ☐ Strong Brand Recognition with 134.2 million unique quarterly visitors<sup>^</sup> in Q3 FY19
- ☐ Comprehensive database of 24.8 million listings
- ☐ Attractive Value Proposition For Local SMEs
- ☐ Experience and Expertise in Local Indian Market
- ☐ Advanced and Scalable Technology Platform
- ☐ Efficient & Profitable Business Model
- ☐ Strong & Experienced Management Team
- Strong Financial Profile

<sup>^</sup> Unique visitors are aggregated across various mediums – Voice, Desktop/ PC, Mobile; these may not necessarily be mutually exclusive

## NATION WIDE PRESENCE



Nationwide coverage, branches in 11 cities across India



Corporate Headquarters in Mumbai, Technology operations and R&D division in Bengaluru

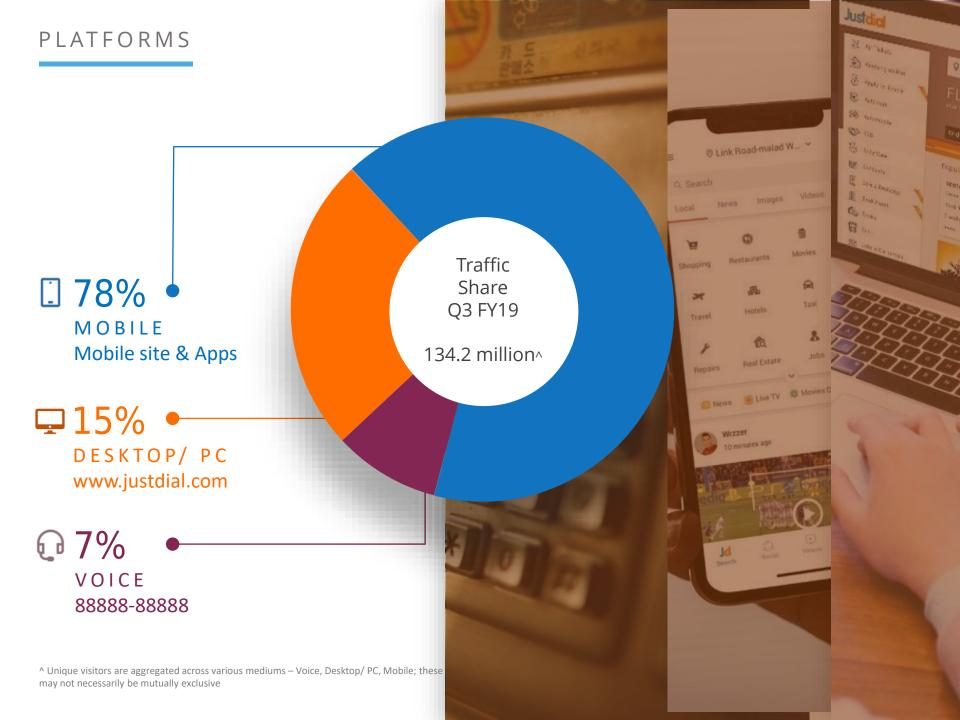


4,143 employees in tele-sales, 5,098 feet-on-street sales force



On-the-ground presence in 250+ cities pan India, covering 11,000+ pin codes





## MOBILE







Android, iOS & Windows Apps

Predictive Auto-Suggest

Company, Category, Product Search

Map View of Category Search

**Location Detection** 

Voice Search

**App Notifications** 

JD Pay

JD Social

Maps & directions


Location-based search service

Ratings & Reviews

Friends' Ratings

Favorites

Search Plus



## WEBSITE

Predictive Auto-Suggest

Company, Category, Product Search

**Location Detection** 

Maps & directions

Operating hours

Business logos

Pictures & videos

Ratings & reviews

Friends' Ratings

Favorites

Search Plus

Popular Category Searches



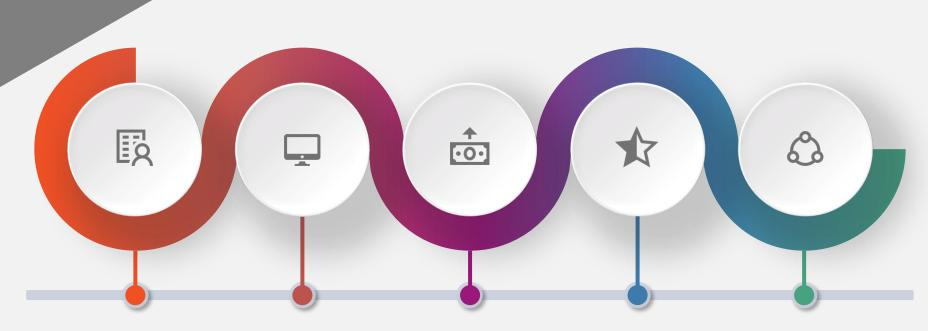
## VOICE



Operator-assisted Hotline Number
One number across India
24 Hours a day x 7 Days a week
Multi-lingual support
Zero-ring Pickup
Personalized Greeting
Multiple queries in one call
Instant Email & SMS



# VALUE PROPOSITION FOR SMEs



#### **LISTING**

Every SME should be listed on Justdial - India's leading local search engine & online marketplace

#### **OWN WEBSITE**

Justdial can create websites for SMEs instantly, which are mobile-ready, dynamic & have transactional capabilities

#### **PAYMENTS**

SMEs can accept digital payments from their customers - via JD Pay, an online payment mechanism

#### **RATINGS**

Ratings are key to users' decisionmaking, JD Ratings tool helps SMEs gather more ratings & reviews

#### **REACH**

JD Social, a social media platform with curated content, provides great visibility to businesses rated by users

#### USER ENGAGEMENT



91.3 million Ratings & Reviews

Mobile-verified, unbiased ratings

Friends' Ratings

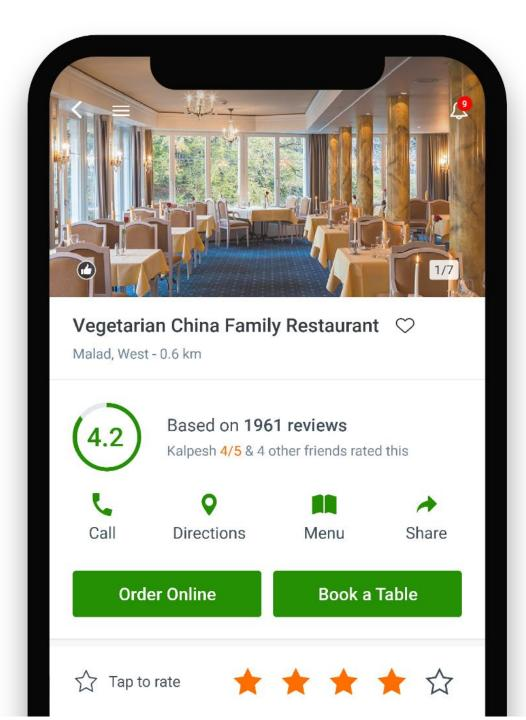
10-Point Rating Scale

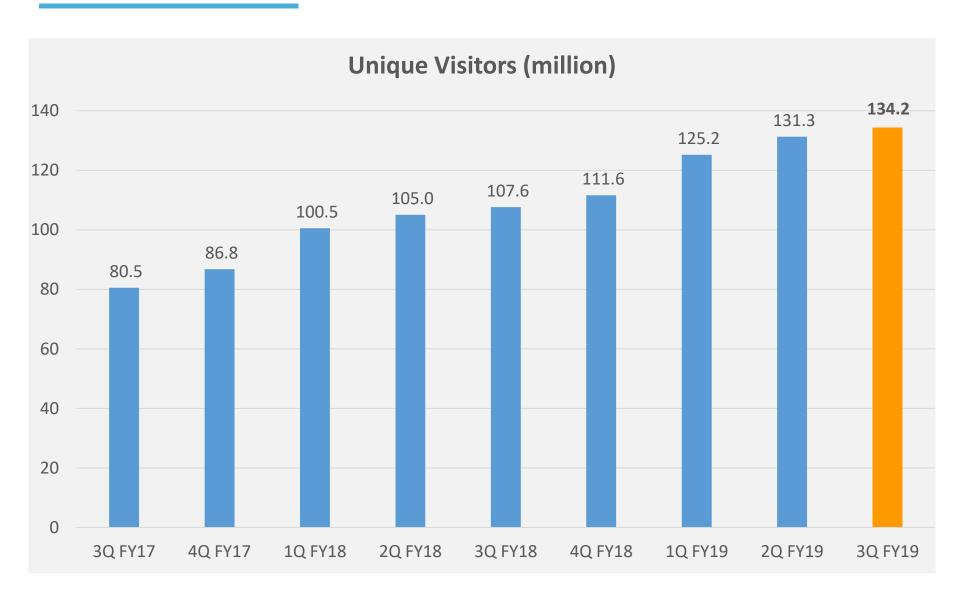
Facebook & Twitter-shareable

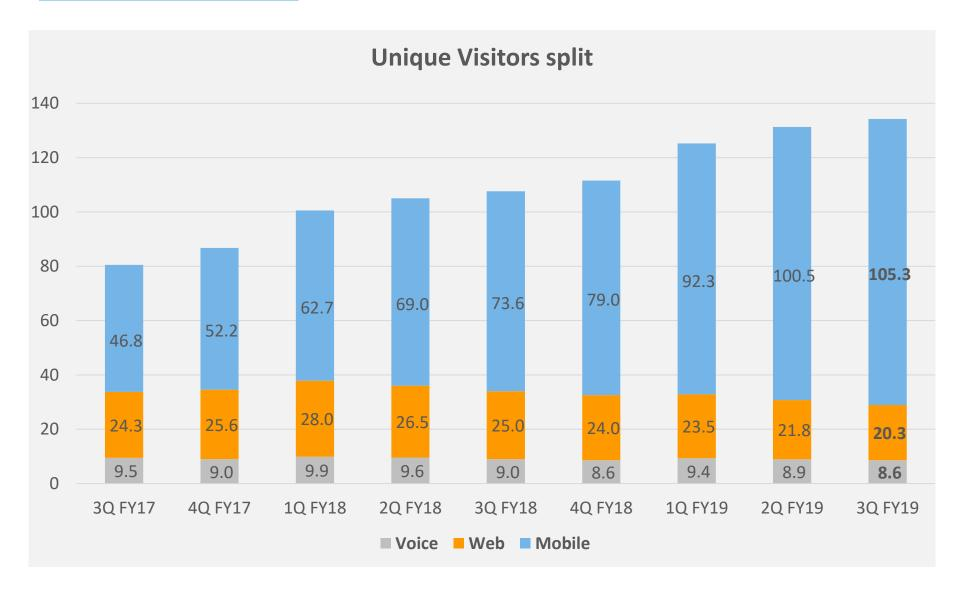
Photos Upload with Review

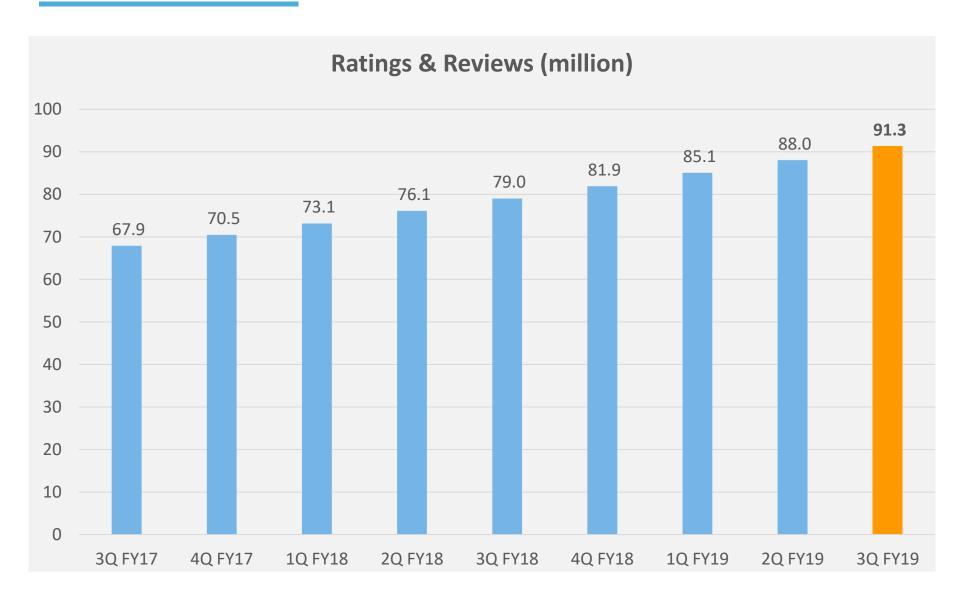
Ratings shared on JD Social

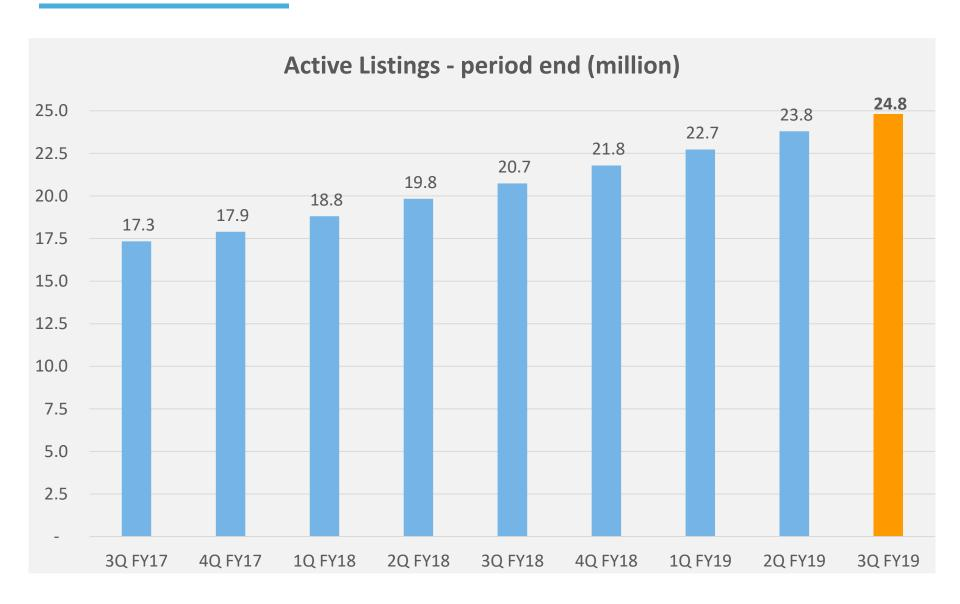
Robust Audit Mechanism

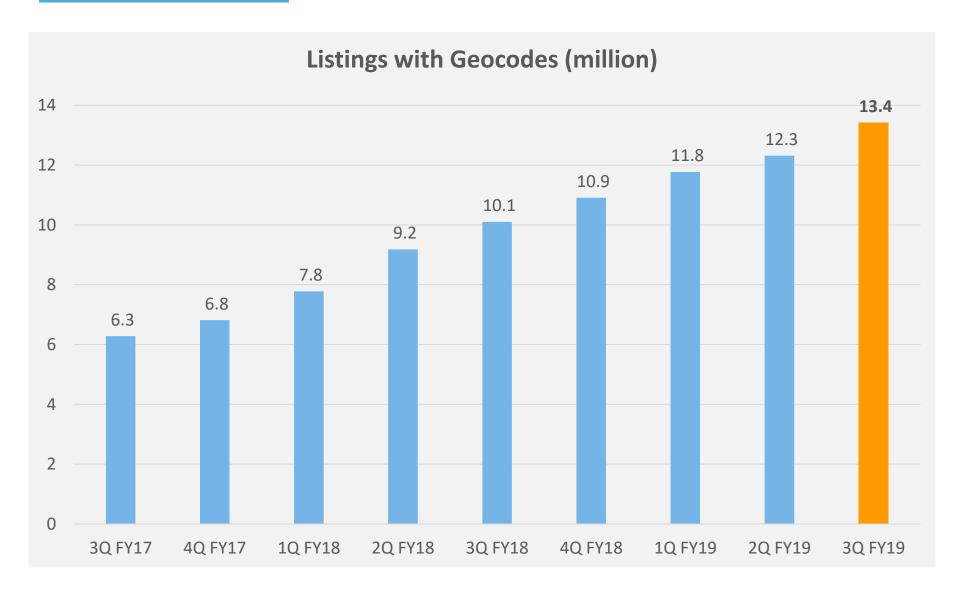


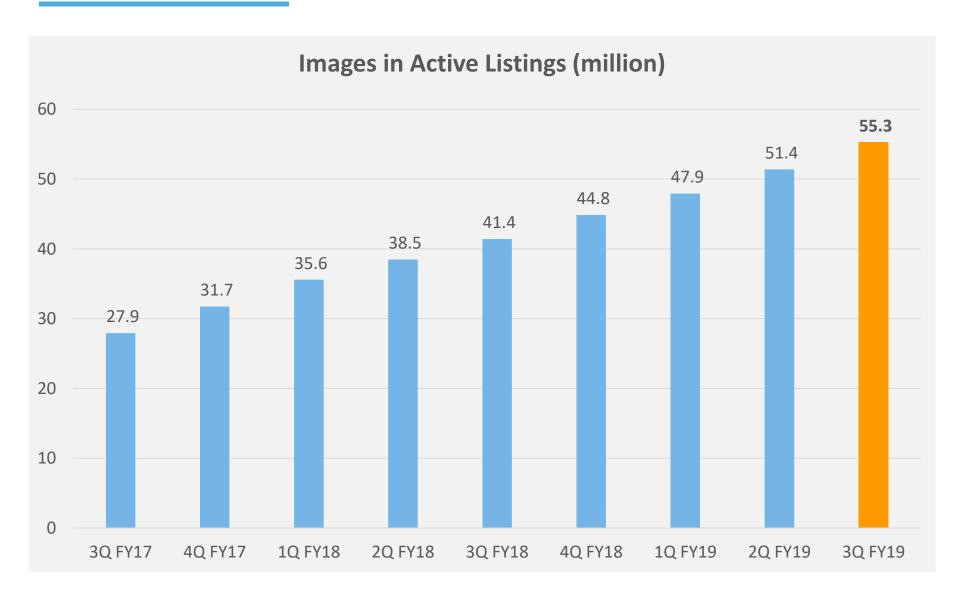


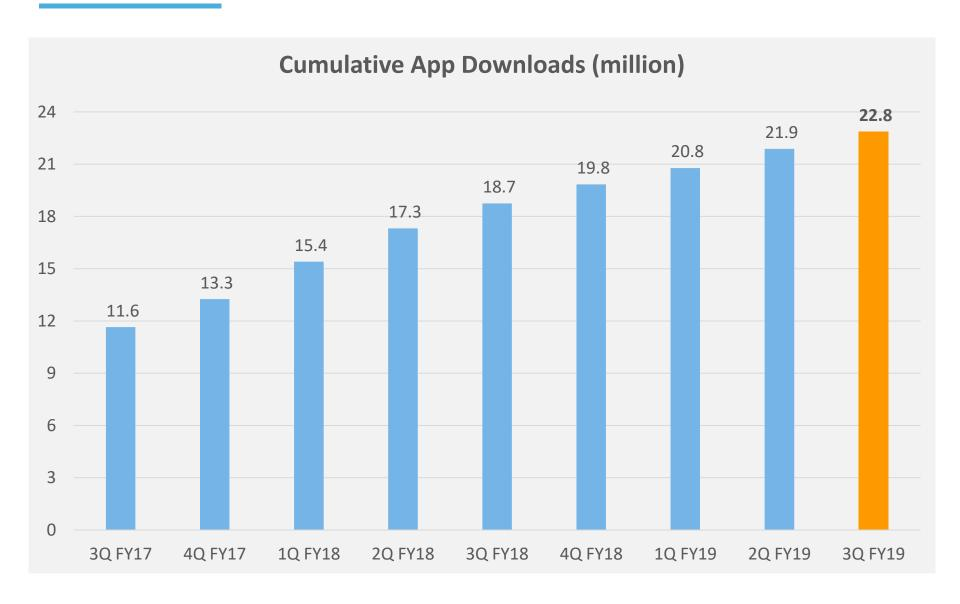




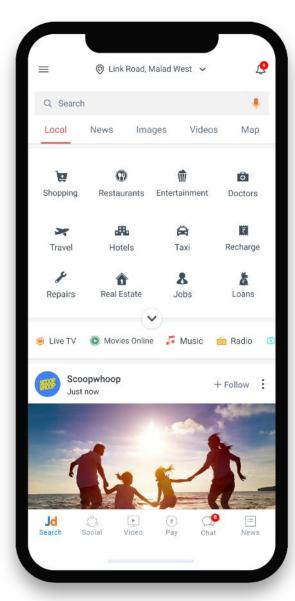


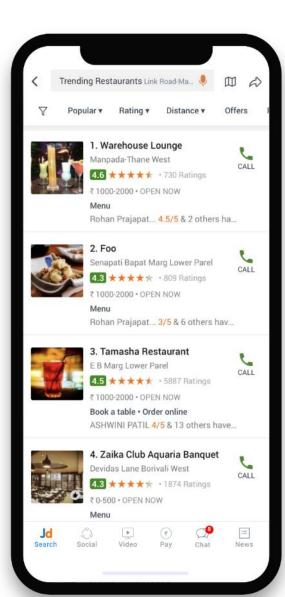


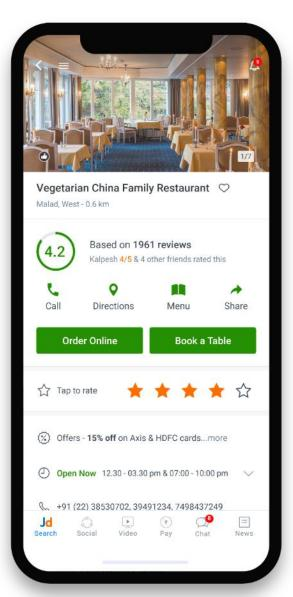


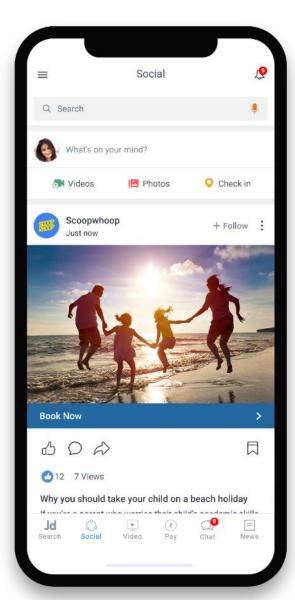


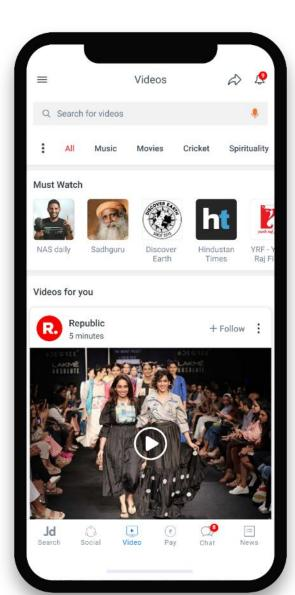




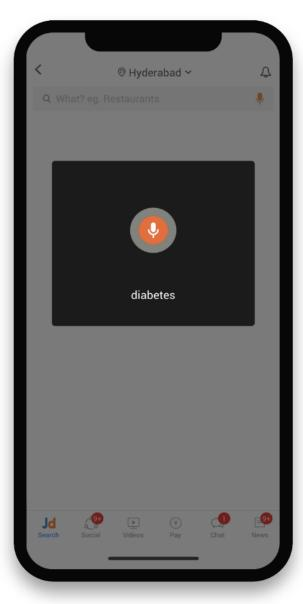


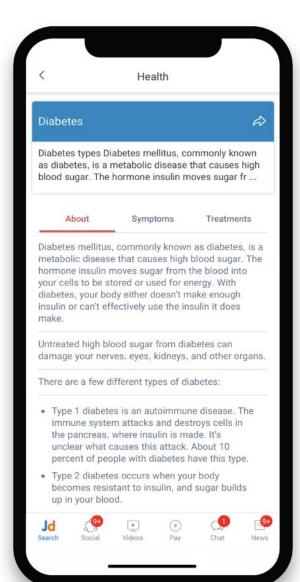


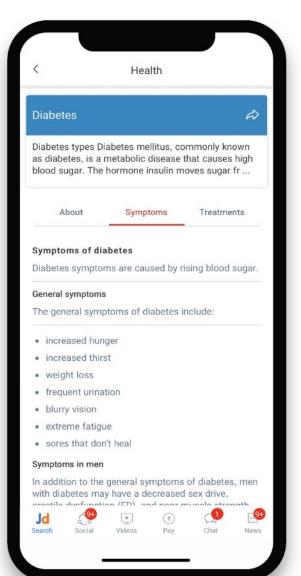


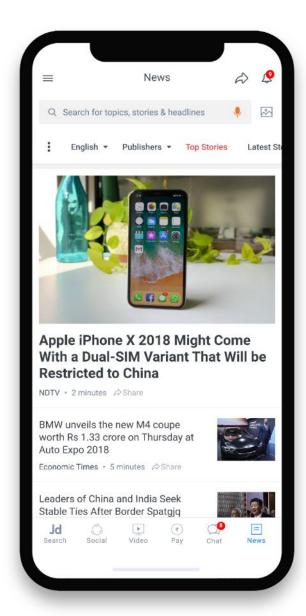


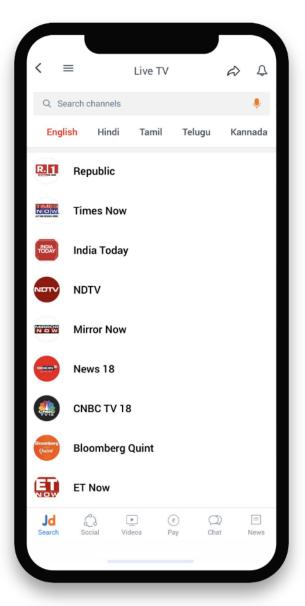




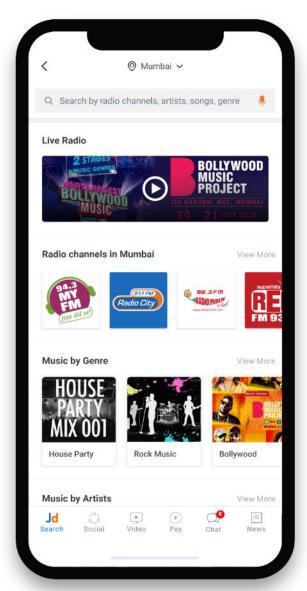


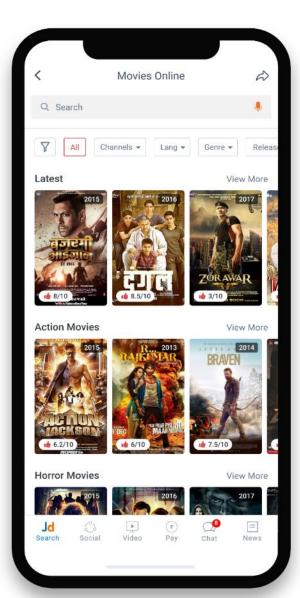


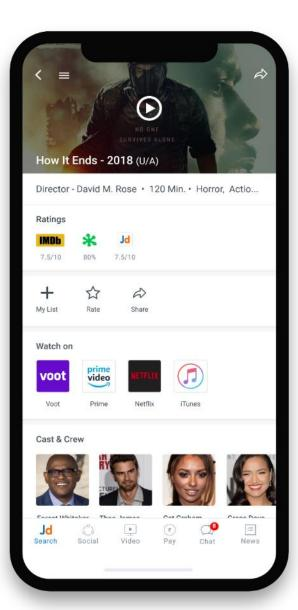




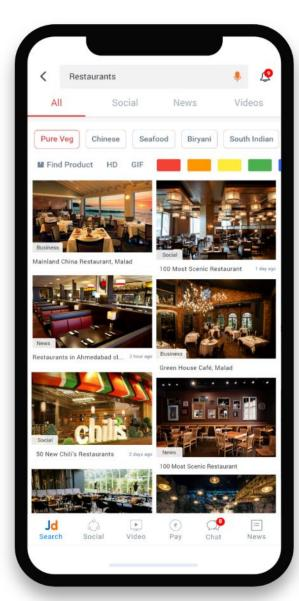
## RADIO / MOVIES ONLINE

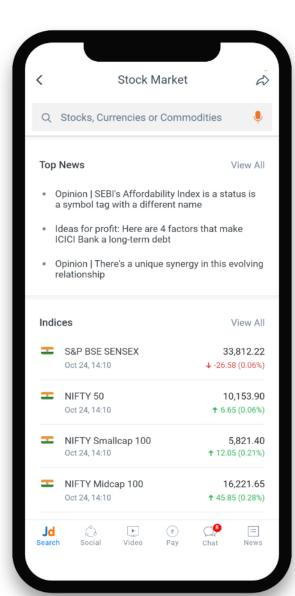


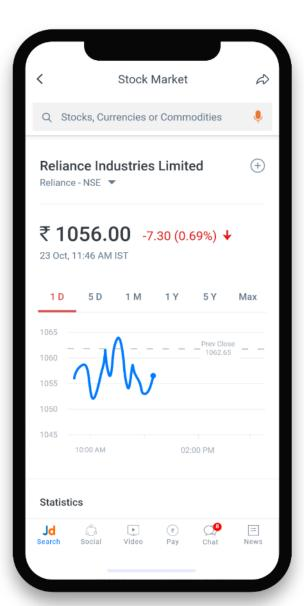


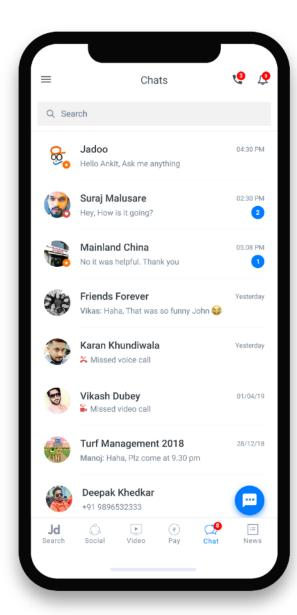


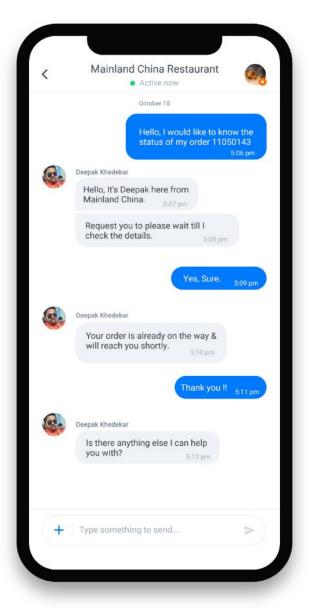
#### IMAGE SEARCH / STOCK PRICE

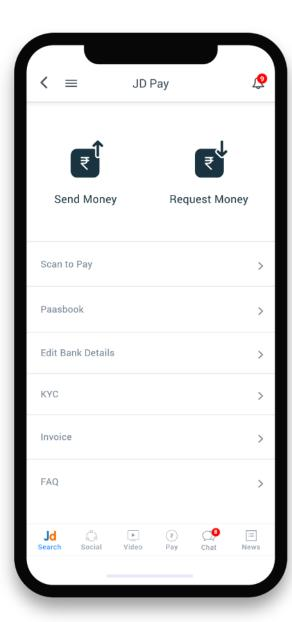


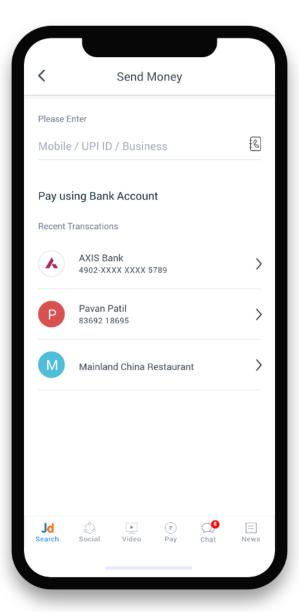














## **Price Comparison**

Hail a Cab

Flight Tickets

Train Tickets

**Bus Tickets** 

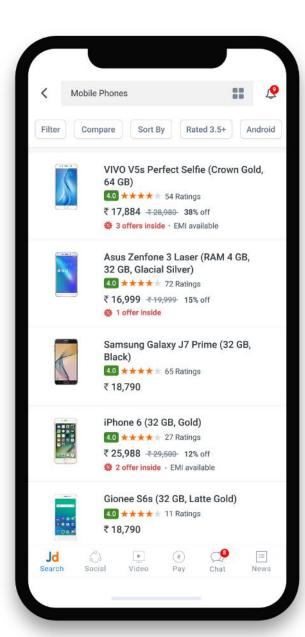
**Hotel Bookings** 

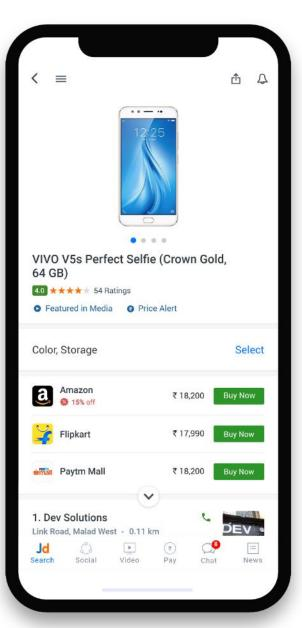
Bills & Recharge

**Movie Tickets** 

Loans

**Wallet Options** 





## **Price Comparison**



#### Hail a Cab

Flight Tickets

Train Tickets

**Bus Tickets** 

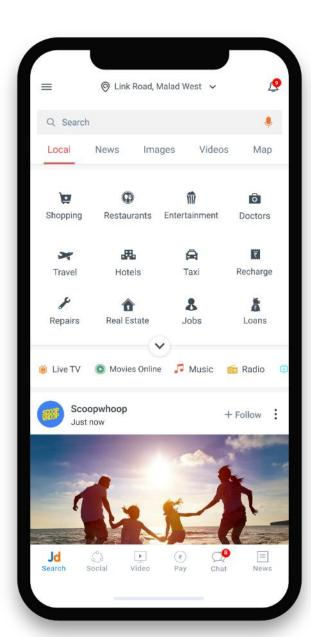
**Hotel Bookings** 

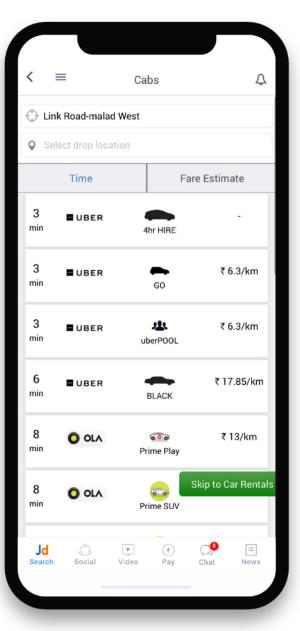
Bills & Recharge

**Movie Tickets** 

Loans

**Wallet Options** 





**Price Comparison** 

Hail a Cab



## **Flight Tickets**

**Train Tickets** 

**Bus Tickets** 

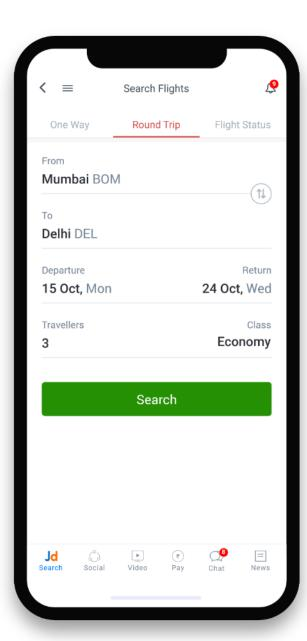
**Hotel Bookings** 

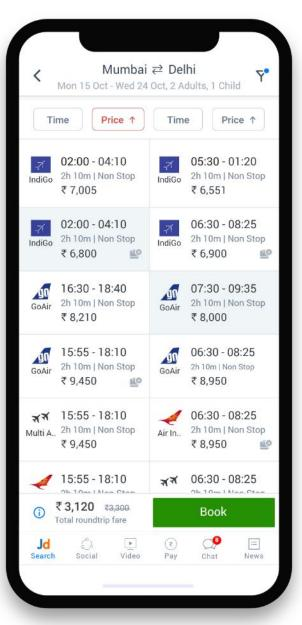
Bills & Recharge

**Movie Tickets** 

Loans

**Wallet Options** 





**Price Comparison** 

Hail a Cab

Flight Tickets



## **Train Tickets**

**Bus Tickets** 

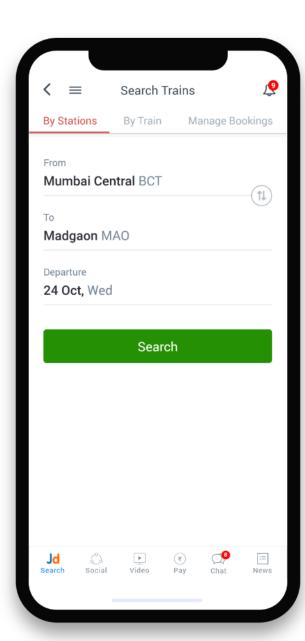
**Hotel Bookings** 

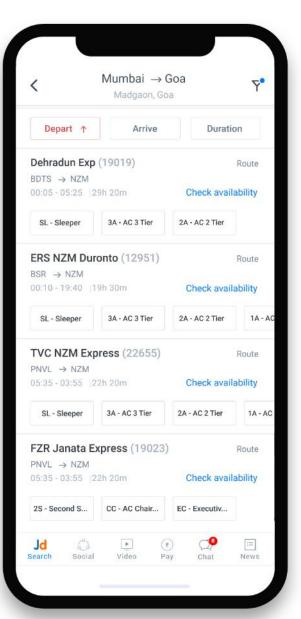
Bills & Recharge

**Movie Tickets** 

Loans

**Wallet Options** 





**Price Comparison** 

Hail a Cab

Flight Tickets

**Train Tickets** 



#### **Bus Tickets**

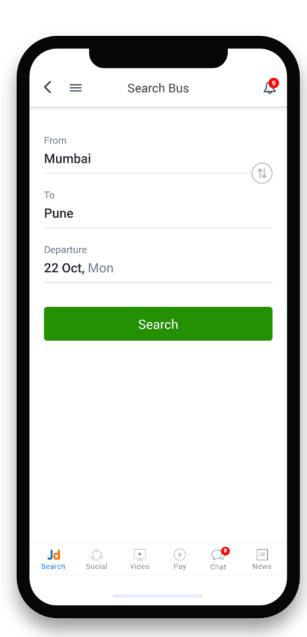
**Hotel Bookings** 

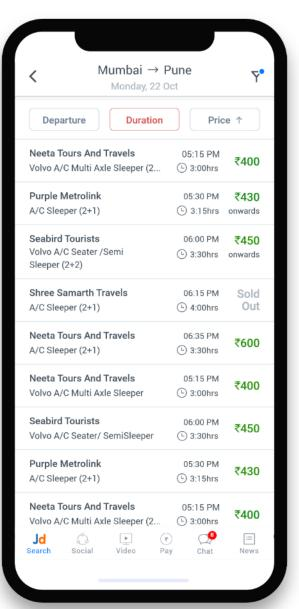
Bills & Recharge

**Movie Tickets** 

Loans

**Wallet Options** 





**Price Comparison** 

Hail a Cab

Flight Tickets

**Train Tickets** 

**Bus Tickets** 



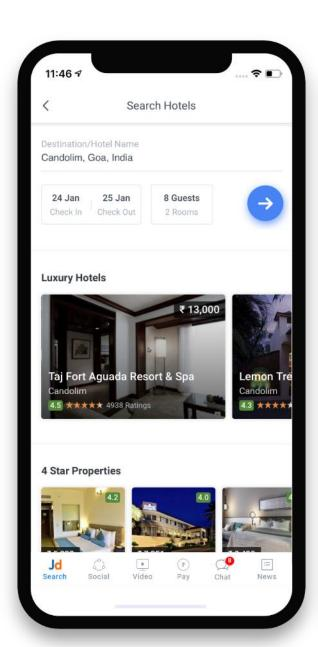
## **Hotel Bookings**

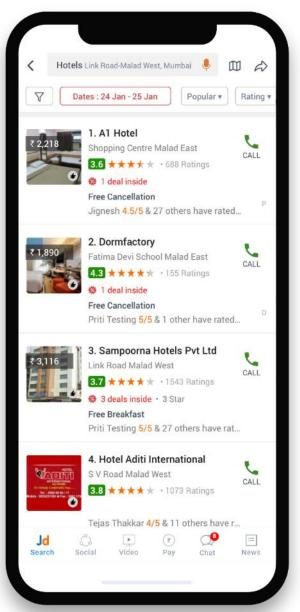
Bills & Recharge

**Movie Tickets** 

Loans

**Wallet Options** 





**Price Comparison** 

Hail a Cab

Flight Tickets

Train Tickets

**Bus Tickets** 

**Hotel Bookings** 

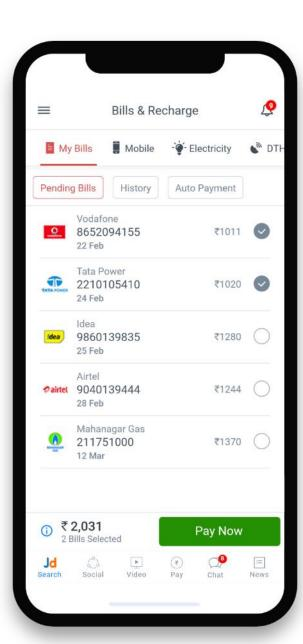


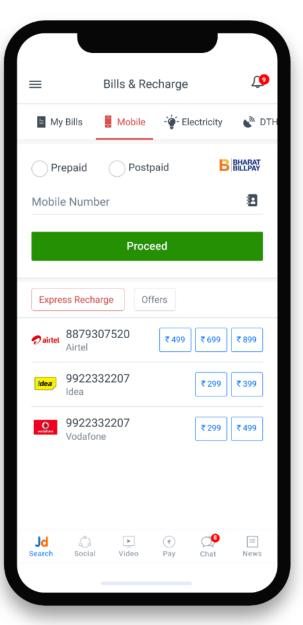
## Bills & Recharge

**Movie Tickets** 

Loans

**Wallet Options** 





#### BEYOND SEARCH

**Price Comparison** 

Hail a Cab

Flight Tickets

**Train Tickets** 

**Bus Tickets** 

**Hotel Bookings** 

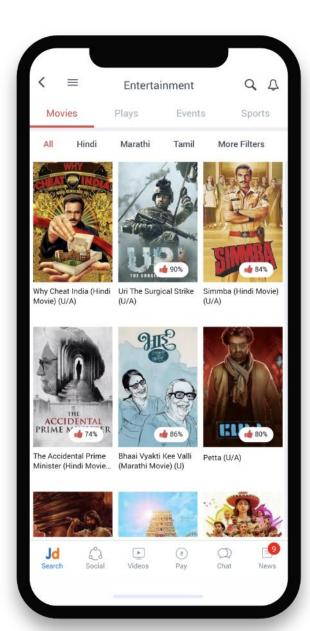
Bills & Recharge

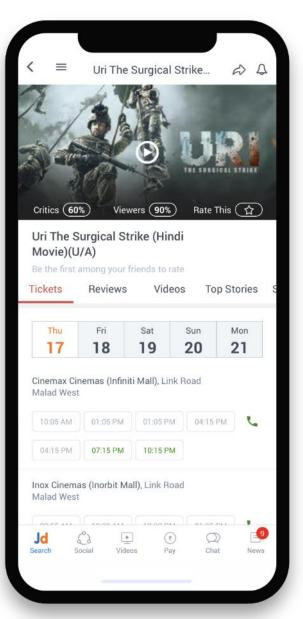


Loans

**Wallet Options** 

... and many more.





#### BEYOND SEARCH

**Price Comparison** 

Hail a Cab

Flight Tickets

**Train Tickets** 

**Bus Tickets** 

**Hotel Bookings** 

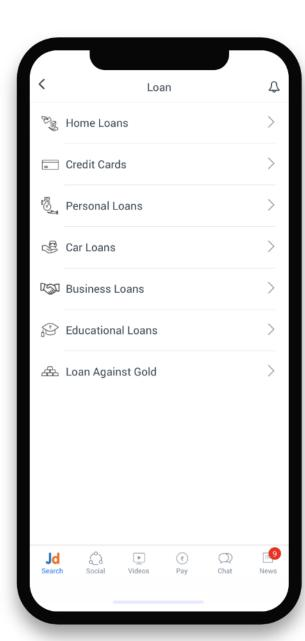
Bills & Recharge

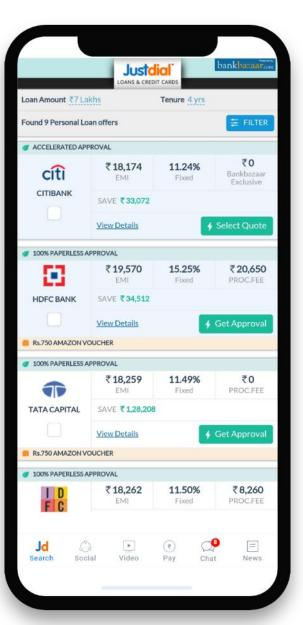
**Movie Tickets** 



**Wallet Options** 

... and many more.





## BEYOND SEARCH

**Price Comparison** 

Hail a Cab

Flight Tickets

**Train Tickets** 

**Bus Tickets** 

**Hotel Bookings** 

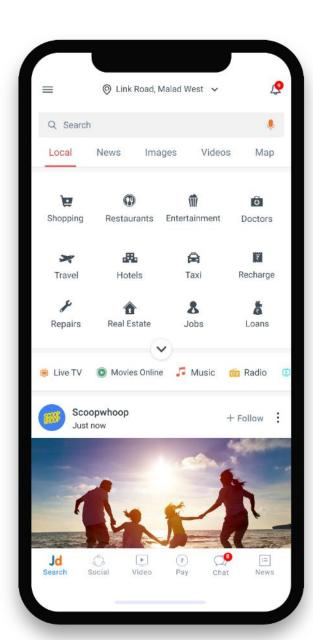
Bills & Recharge

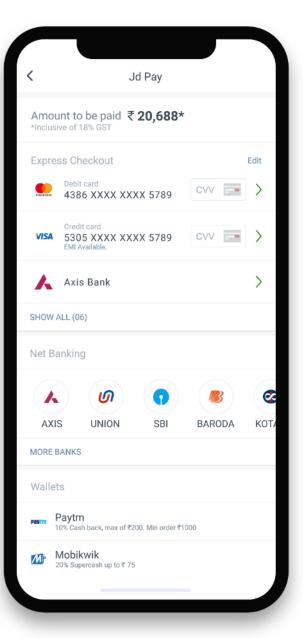
**Movie Tickets** 

Loans



... and many more.

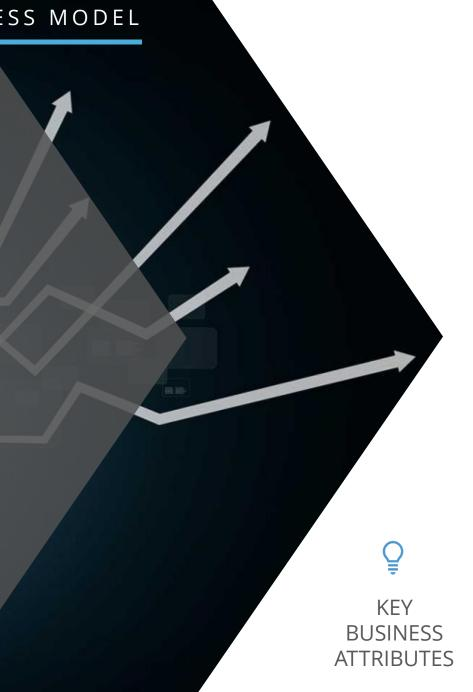


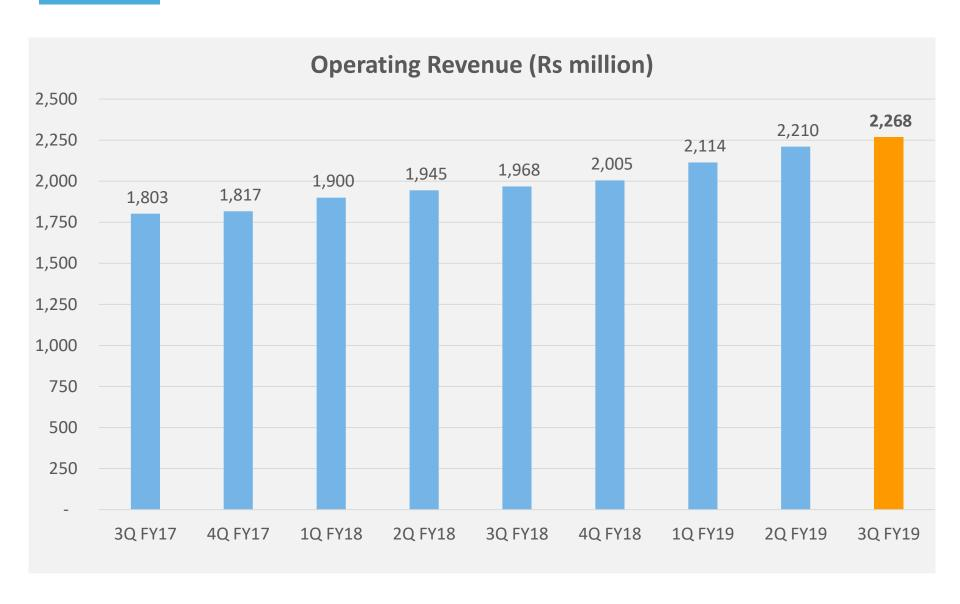


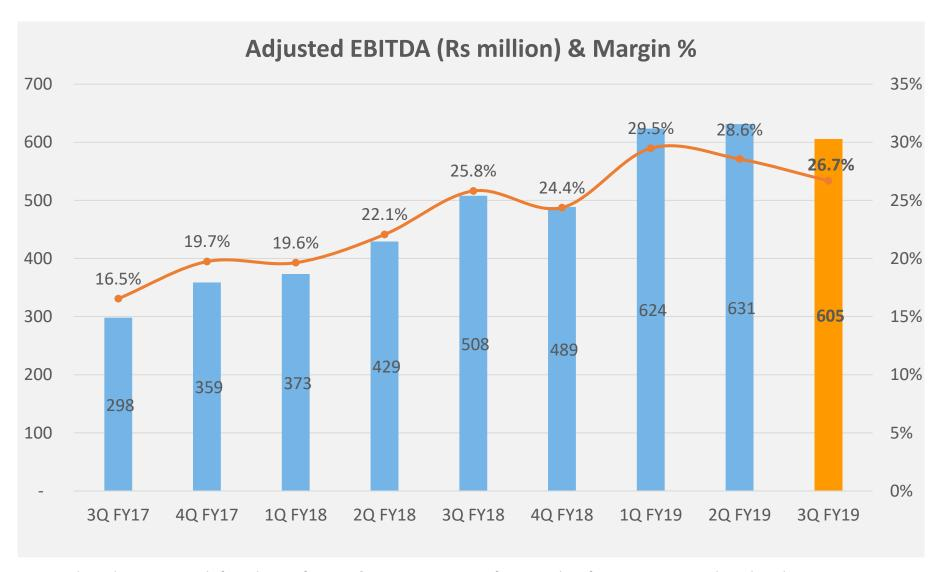


## EFFICIENT & PROFITABLE BUSINESS MODEL

- Paid Advertisers pay fixed monthly or annual fees to run search-led advertising campaigns for their businesses on Justdial's platforms
- Various premium (Platinum, Diamond, Gold) & non-premium packages available which determine placements in search results
- Multiple factors determine pricing, such as business categories of advertiser, geographies targeted, type of package
- Add-on products such as website banner, own website, JD Pay, JD Ratings, etc. available
- Advertisers can pay annual amount upfront or through monthly payment plans, ability to manage campaign online
- Justdial also runs multi-city/ national campaigns for pan-India advertisers
- Sales team comprises of 4,143 employees in tele-sales, 1,448 feet-on-street (marketing), and 3,650 feet-on-street (JDAs - Just Dial Ambassadors) as on Q3 FY19

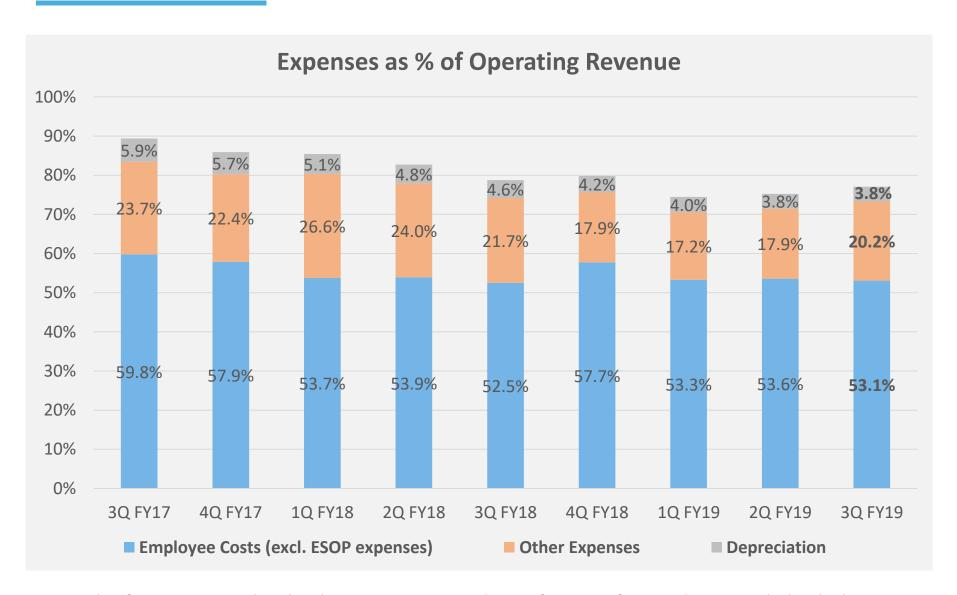




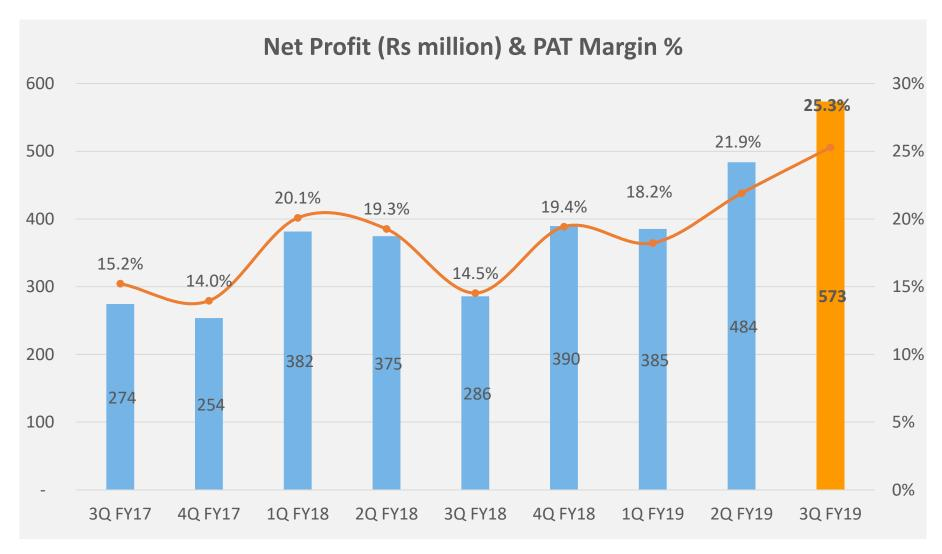


Note: Adjusted EBIDTA arrived after adjusting for ESOP & one-time expenses, if any. Numbers from 1Q FY19 onwards are based on IND AS 115. Due to application of IND AS 115 from 1 April 2018 onwards, there has been an impact on sales incentives expense recognition. Consequently, Employee Benefit Expense for 1Q FY19, 2Q FY19 and 3Q FY19 is lower by Rs26.8 million, Rs15.7 million and Rs3.2 million, respectively, vis-à-vis the amounts if erstwhile standards were applicable.

#### COST STRUCTURE

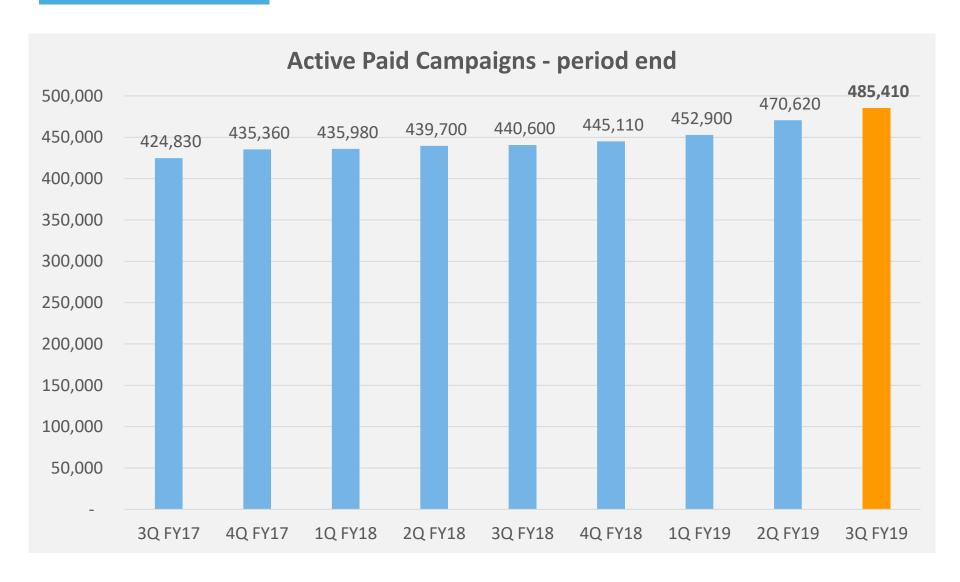


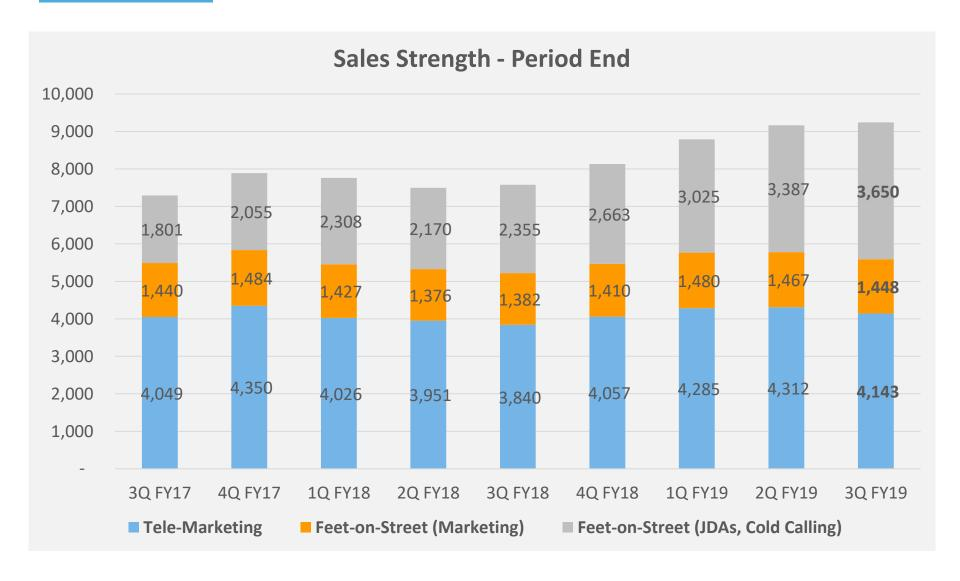
Note: Numbers from 1Q FY19 onwards are based on IND AS 115. Due to application of IND AS 115 from 1 April 2018 onwards, there has been an impact on sales incentives expense recognition. Consequently, Employee Benefit Expense for 1Q FY19, 2Q FY19 and 3Q FY19 is lower by Rs26.8 million, Rs15.7 million and Rs3.2 million, respectively, vis-à-vis the amounts if erstwhile standards were applicable.



Note 1: Numbers from 1Q FY19 onwards are based on IND AS 115. Due to application of IND AS 115 from 1 April 2018 onwards, there has been an impact on sales incentives expense recognition. Consequently, Profit after Taxes for 1Q FY19, 2Q FY19 and 3Q FY19 is higher by Rs17.5 million, Rs10.1 million and Rs2.1 million, respectively, vis-à-vis the amounts if erstwhile standards were applicable.

Note 2: PAT Margin is calculated as Net Profit (Profit After Taxes) as a percentage of Operating Revenue for the quarter





JUST DIAL LTD - 3Q FY19 (Quarter ended December 31, 2018) PERFORMANCE SUMMARY						
Metric	Unit	3Q-FY19	3Q-FY18	YoY change	2Q-FY19	QoQ change
Operating Revenue	(₹ million)	2,268	1,968	15.2%	2,210	2.6%
Operating EBITDA	(₹ million)	551	465	18.5%	575	-4.0%
Operating EBITDA Margin	%	24.3%	23.7%	67 bps	26.0%	-168 bps
Adjusted EBITDA (excl. ESOP exp.)	(₹ million)	605	508	19.2%	631	-4.1%
Adjusted EBITDA Margin (excl. ESOP exp.)	%	26.7%	25.8%	88 bps	28.6%	-187 bps
Other Income, net	(₹ million)	341	26	1222.9%	184	85.1%
Profit Before Taxes	(₹ million)	807	401	101.2%	674	19.6%
Net Profit	(₹ million)	573	286	100.5%	484	18.5%
Net Profit Margin	%	25.3%	14.5%	1075 bps	21.9%	339 bps
Unearned Revenue (period end)	(₹ million)	3,786	2,852	32.7%	3,749	1.0%
Cash & Investments (period end)	(₹ million)	14,416	10,853	32.8%	13,585	6.1%

Pursuant to the approval of Directors and members of the Company for buyback of equity shares of ₹ 220 Crores, the Company has completed buy-back of 27,50,000 equity shares of face value of ₹ 10/- each at a price of ₹ 800/- per share for an amount aggregating up to ₹ 220 Crores from the shareholders on a proportionate basis, through the tender offer, on January 10, 2019.

JUST DIAL LTD - 3Q FY19 (Quarter ended December 31, 2018) PERFORMANCE SUMMARY						
Metric	Unit	3Q-FY19	3Q-FY18	YoY change	2Q-FY19	QoQ change
Unique Visitors	(million)	134.2	107.6	24.8%	131.3	2.3%
- Mobile	(million)	105.3	73.6	43.1%	100.5	4.8%
- Desktop/ PC	(million)	20.3	25.0	-18.8%	21.8	-7.0%
- Voice	(million)	8.6	9.0	-4.2%	8.9	-3.5%
- Mobile	% share	78.5%	68.4%	1006 bps	76.6%	189 bps
- Desktop/ PC	% share	15.1%	23.3%	-812 bps	16.6%	-150 bps
- Voice	% share	6.4%	8.3%	-194 bps	6.8%	-38 bps
Total Listings (period end)	(million)	24.8	20.7	19.7%	23.8	4.3%
Net Listings Addition		1,014,966	908,973	11.7%	1,073,032	-5.4%
Total Images in Listings (period end)	(million)	55.3	41.4	33.5%	51.4	7.6%
Listings with Geocodes (period end)	(million)	13.4	10.1	32.8%	12.3	9.0%
Ratings & Reviews	(million)	91.3	79.0	15.5%	88.0	3.7%
Paid campaigns (period end)		485,410	440,600	10.2%	470,620	3.1%
Total App Downloads (period end)	(million)	22.8	18.7	21.9%	21.9	4.4%
App Downloads per day		14,437	19,103	-24.4%	13,555	6.5%
Number of Employees (period end)		12,476	10,948	14.0%	12,417	0.5%

#### **Executive Directors**

# Independent

# **Non-Executive Directors**

# Non-Independent

### V S S Mani

Founder, Managing Director and Chief Executive Officer of Justdial with over 30 years of experience in the field of media and local search services.



#### **B** Anand

**CEO of Nayara Energy** Limited, previously CFO of Trafigura, with 31 years of experience in corporate finance, strategy & investment banking. He is a Commerce graduate from Nagpur University and an associate member of ICAL



## Pulak Prasad

Pulak is Founder & MD of Nalanda Capital and has over 26 years of experience in management consulting & investing. He holds B. Tech. from IIT Delhi and is an IIM Ahmedabad alumni.



## Ramani Iyer

Non-Independent. Whole-time Director with 25 years of experience, working with Justdial in the field of strategic planning and execution.



# Sanjay Bahadur

Saniav is CEO of Pidilite Industries for its Global Constructions & Chemicals division and has over three decades of experience. He holds a degree from Delhi College of Engineering.



# Anita Mani

Anita has 25 years of experience in the field of general management. She is a history graduate from University of Delhi.

#### V Krishnan

Non-Independent, Whole-time Director with 25 years of experience, working with Justdial in strategic planning and execution.



#### Malcolm Monteiro

Malcolm is CEO India, DHL eCommerce & member of DHL eCommerce Management Board. He holds a degree from IIT Mumbai & IIM Ahmedabad.

# LEADERSHIP TEAM

Name	Designation	Experience	Functional Areas
V S S Mani	Chief Executive Officer	30 Years	Overall growth strategy, planning, execution & management
Abhishek Bansal	Chief Financial Officer	10 Years	Finance, Strategy, Accounting, Treasury, Audit, Legal, Compliance & Traffic
Vishal Parikh	Chief Product Officer	17 Years	Leads Product, Design & Technology teams, Project Management & Voice Operations
Sumeet Vaid	Chief Revenue Officer	22 Years	Revenue growth & Business development
Rajesh Madhavan	Chief People Officer	22 Years	Human Resource Functions
Jaimin Shah	Chief Technology Officer, Omni	18 Years	Leads Omni & related products
Ajay Mohan	Group Vice President, Sales	22 Years	Sales platform management, Strategic alliances, Corporate partnerships & Business expansion
Rakesh Ojha	Group Vice President, Sales	23 Years	Sales & Expansion (West & South Regions)
Prashant Nagar	Vice President, Sales	18 Years	Sales & Expansion (Delhi, Just Dial Ambassadors)
Suhail Siddiqui	Vice President, Sales	21 Years	Sales & Expansion (North & East Regions)
Rajiv Nair	Vice President, Sales	18 Years	Sales & Expansion (South Region)
Shwetank Dixit	AVP & Head, Database & Content	6 Years	Database augmentation, Curation & Content enrichment

# SHAREHOLDING PATTERN

