

Head Office: 812, Tulsiani Chambers, 212, Nariman Point, Mumbai - 400 021. Tel.: 91-22-4920 4089 / 2282 4089 Fax: 91-22-4920 4081 / 2284 1281 Email: info@mangalamorganics.com Web: www.mangalamorganics.com CIN - L24110MH1981PLC024742

Registered Office / Factory: Village Kumbhivali, Savroli-Kharpada Road,Khalapur-410 202, Dist. Raigad (Maharashtra) Tel. 02192 - 276140

Date: August 12, 2023

BSE Limited

Listing & Compliance Department Phiroze Jeejeebhoy Towers, Dalal Street, Fort Mumbai – 400001.

Scrip: 514418

Dear Sir/Madam,

The National Stock Exchange of India Limited

Listing & Compliance Department Exchange Plaza, C-1 Block G, Bandra Kurla Complex, Bandra (E), Mumbai – 400051

Symbol: MANORG

Sub: Investor Presentation for quarter ended June 30, 2023 under Regulation 30 of Securities and Exchange Board of India (Listing Obligations and Disclosure Requirements) Regulations, 2015 ('Listing Regulations')

Pursuant to Regulation 30 of the Listing Regulations, we hereby enclose a copy of Investor Presentation for the quarter ended June 30, 2023.

This Investor Presentation may also be accessed on the website of the Company at www.mangalamorganics.com.

Request you to kindly take the same on record.

Thanking you,

Yours faithfully, For Mangalam Organics Limited

Shachi Sanghavi Company Secretary & Compliance Officer

Encl: As above





Mangalam Organics Limited





CAMPHOR COI



















Safe Harbor



This presentation and the accompanying slides (the "Presentation"), which have been prepared by **Mangalam Organics Limited** (the "Company"), have been prepared solely for information purposes and do not constitute any offer, recommendation or invitation to purchase or subscribe for any securities, and shall not form the basis or be relied on in connection with any contract or binding commitment whatsoever. No offering of securities of the Company will be made except by means of a statutory offering document containing detailed information about the Company.

This Presentation has been prepared by the Company based on information and data which the Company considers reliable, but the Company makes no representation or warranty, express or implied, whatsoever, and no reliance shall be placed on, the truth, accuracy, completeness, fairness and reasonableness of the contents of this Presentation. This Presentation may not be all inclusive and may not contain all of the information that you may consider material. Any liability in respect of the contents of, or any omission from, this Presentation is expressly excluded

Certain matters discussed in this Presentation may contain statements regarding the Company's market opportunity and business prospects that are individually and collectively forward-looking statements. Such forward-looking statements are not guarantees of future performance and are subject to known and unknown risks, uncertainties and assumptions that are difficult to predict. These risks and uncertainties include, but are not limited to, the performance of the Indian economy and of the economies of various international markets, the performance of the industry in India and world-wide, competition, the company's ability to successfully implement its strategy, the Company's future levels of growth and expansion, technological implementation, changes and advancements, changes in revenue, income or cash flows, the Company's market preferences and its exposure to market risks, as well as other risks. The Company's actual results, levels of activity, performance or achievements could differ materially and adversely from results expressed in or implied by this Presentation. The Company assumes no obligation to update any forward-looking information contained in this Presentation. Any forward-looking statements and projections made by third parties included in this Presentation are not adopted by the Company and the Company is not responsible for such third-party statements and projections.

Company Overview



Business Overview



Who We Are

Mangalam Organics Limited is a pioneer in the field of pine chemistry. It is a leading manufacturer of terpene and rosin derivatives.

What We Manufacture

Terpene Chemistry Camphor, Dipentene, Sodium Acetate **Synthetic Resins** Terpene Phenolic, Alkyl Phenolic, Rosin-based Resins

Our Legacy

Our operations are led by an experienced management team, with over five decades of experience in the pine chemicals industry.

Our Mission

To continue to strive and innovate to meet the growing requirements of our valued customers.

Our wide Footprint

Turpentine, our principal raw material to manufacture Camphor, is procured from the globe: Brazil. across Argentina, Chile, USA, Russia, Indonesia, Vietnam, China, Portugal, and Spain, among other countries. Domestic sale of Camphor and Synthetic Resins takes place through our network of 8 offices across India. Our products are also exported to Europe, USA, African, Middle Eastern and Southeast Asian countries.





Our Journey




	_		
Busin	ess-to-	-Busn	1ess

Business-to-Consumer

Trading	Manufacturing	Expansion	Listing	Diversification	Brand Establishment	Product Portfolio	Brand Strengthening	Listing	Expansion
Late Ramgopal Dujodwala (founder of Mangalam Organics Ltd.) commenced Trading in Rosin	Late Ramgopal Dujodwala established a Rosin and Turpentine manufacturing unit at Hoshiarpur, followed by a unit at Una, Faridabad, and one in J&K	1988 Facility built for manufacture of Rosin and Turpentine at Khopoli (Maharashtra)	1994 Facility built for manufacture of Camphor and MOL listed on BSE Limited	Z007 Kamal Dujodwala took over as Chairman. Set up a new division to manufacture Synthetic Resins	2013 Commenced manufacturing and retailing of Mangalam Camphor Tablets	Commenced manufacturing and retailing of homecare products based on Camphor under "CamPure"	Established Mangalam Brands Private Limited tofocus on Brands 'Mangalam' and 'Campure'	Mangalam Organics Ltd. got listed on NSE	Successfully completed the expansion to manufacture 10,000 MT of Camphor

Our Business Segments

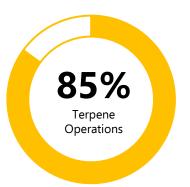




B2B - Terpene

- Camphor: Religious use, healthcare products, hygiene products
- **Dipentene:** Paints, cleaning and degreasing agents
- **Sodium Acetate:** Textile and dyes industry, Leather tanning
- Isobornyl Acetate: Fragrance and flavor
- Isoborneol: Fragrance and flavor

Revenue break-up



B2B - Synthetic Resin

- Terpene Phenolic Resin Adhesives
- Alkyl Phenolic Resin Rubber Products i.e., Tyers
- Rosin Ester Paint and varnish material industry, thermoplastic compounds for road marking, hot melts and glues susceptible to pressure, insulation finishes

7% Synthetic Resin Operations

B2C - Retail Operations


- CamPure Homecare and personal care products based on Camphor
- Mangalam Camphor tablets for pious uses
- Private Labelling Initiatives

Note: The retail percentage has reduced in the standalone revenue because the retail business of Mangalam Organics Limited has been transferred to it's wholly owned subsidiary Mangalam Brands Private Limited in FY 2022-23



Our Business Model





- 1. In our Terpene operations, continuing focus on yields, time cycle, energy conservation and quality of the products has enabled us to maintain our sales volume and profitability.
- 2. Through our Resin operations, we continue to offer closely formulated and niche solutions to our customers, enabling regular business and healthy margins.
- 3. Our retail operations continue to grow, as we expand the distribution of our brands Mangalam and CamPure and as we take on additional private labelling opportunities.





Business-to-Business

Terpene









Camphor| **Dipentene** | **Sodium Acetate**

Synthetic Resin







Terpene Phenolic Resin | Alkyl Phenolic Resin | Rosin Esters



Business-to-Consumer





CamPure - Homecare and personal care products based on Camphor Mangalam - Camphor tablets for pious uses Private Labelling Initiatives

Our Key Clientele



Terpene Operations





























Synthetic Resin Operations























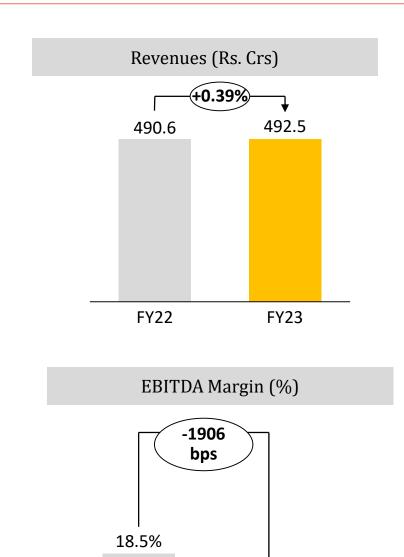


Financials



FY23 Consolidated Financial Performance

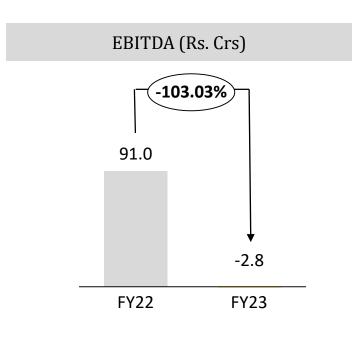


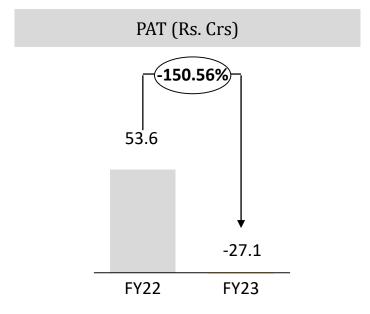


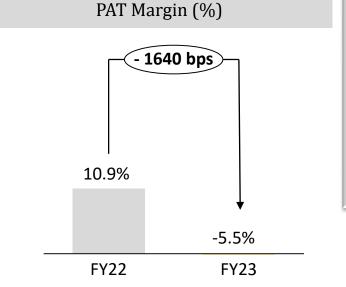
FY22

-0.56%

FY23



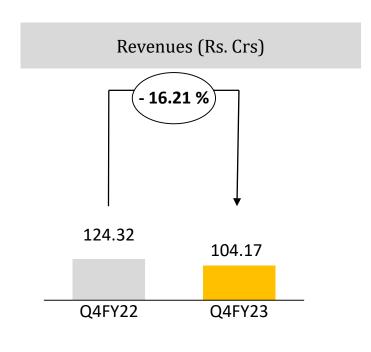


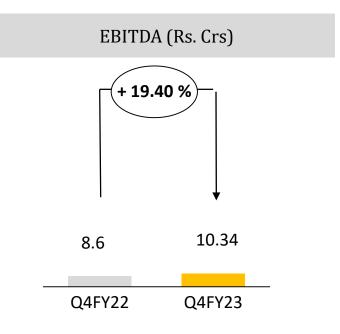


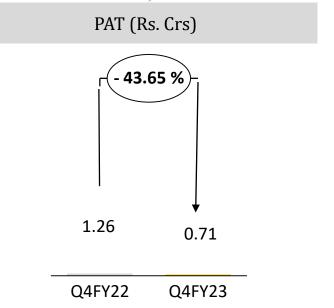
- Revenue growth of 0.39% in FY23 vs FY22.
- Increase in input costs lead to decline in profitability for the year.
- Company continues its efforts on improving efficiencies and margins going forward.

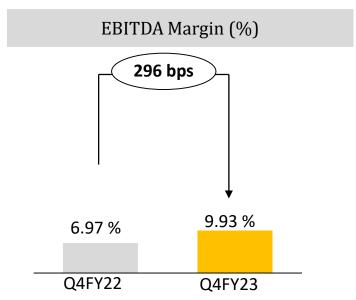
YOY FY23 Consolidated Financial Performance

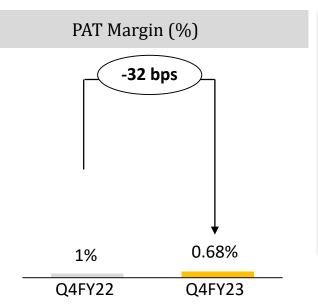












- Revenue growth of -16.21% in Q4 FY23 vs Q4 FY22.
- Increase in input costs lead to decline in profitability for the year.
- Company continues its efforts on improving efficiencies and margins going forward.

Q1 FY24 Consolidated Profit & Loss Statement



Particulars (Rs. Crs)	Q1FY24	Q1FY23	Y-o-Y (%)	Q4FY23	Q-0-Q	FY23	FY22	Y-o-Y (%)
Revenue from Operations	108.91	104.3	4.42	104.1	4.62	492.53	490.6	0.39
Cost of Materials Consumed	69.74	122.1	-42.88	71.6	-2.60	409.41	284.3	
Purchase of stock in trade	0.13	0		5.6		6.46	5.2	
Changes in Inventories of finished goods, work in progress and stock-in trade	-6.85	-57.3		-13.3		-72.65	-12.6	
Gross Profit	45.89	39.5	16.18	40.2	14.15	149.31	213.7	-30.13
GP %	42.14	37.87		38.62		30.31	43.56	
Employee Benefits Expense	8.97	8.7		8.1		34.7	29.7	
Other Expenses	28.07	30.4		21.8		117.37	93	
EBITDA	8.85	0.4	2112.50	10.3	-14.08	-2.76	91	-103.03
EBITDA %	8.13	0.38		9.89		-0.56	18.55	
Other Income	0.42	0.2		0		0.47	1.3	
Depreciation and Amortisation Expense	4.44	3.8		4.7		17.55	15	
EBIT	4.83	-3.2	-250.94	5.6	-13.75	-19.84	77.3	-125.67
Finance Costs	4.29	3.6		3.2		13.79	4.2	
PBT	0.54	-6.8	-107.94	2.4	-77.50	-33.63	73.1	-146.01
Total Tax Expense	0.23	0		1.8		-6.53	19.5	
Profit for the year	0.31	-6.8	-104.56	0.6	-48.33	-27.1	53.6	-150.56
PAT %	0.28	-6.5		0.6		-5.5	10.9	
EPS	0.36	-8.05	-104.47	0.82	-56.10	-31.63	62.68	

Profit & Loss Statement (Audited) as on March 2023



				9
Particulars (Rs. Crs)	FY23	FY22	FY21	FY20
Revenue from Operations	492.5	490.6	338.2	374.5
Cost of Materials Consumed	409.4	284.3	147.1	209.7
Purchase of stock in trade	6.5	5.2	3.9	4.0
Changes in Inventories of finished goods, work in progress and stock-in trade	-72.7	-12.6	-27.6	-4.7
Gross Profit	149.3	213.7	214.9	165.5
GP %	0.3	0.4	0.6	0.4
Employee Benefits Expense	34.7	29.7	26.9	25.5
Other Expenses	117.4	93.0	60.2	53.7
EBITDA	-2.8	91.0	127.8	86.3
EBITDA %	0.0	0.2	0.4	0.2
Other Income	0.5	1.4	1.0	1.0
Depreciation and Amortisation Expense	17.6	15.0	13.5	9.0
EBIT	-19.8	77.4	115.3	78.4
Finance Costs	13.7	4.2	1.0	5.2
PBT before exceptional items	-33.5	73.2	114.3	73.2
Exceptional items	0.0	0.0	0.0	-10.3
РВТ	-33.5	73.2	114.3	62.9
Total Tax Expense	-6.5	19.5	29.7	15.4
Profit for the year	-27.0	53.7	84.6	47.6
PAT %	-0.1	0.1	0.3	0.1
EPS	31.6	62.7	98.8	55.5

Consolidated Balance Sheet (Audited) as on March 2023



Equity & Liabilities (Rs. Crs)	Mar-23	Mar-22
Equity Share Capital	9	9
Other Equity	267	296
Total Equity	276	304
Financial liabilities		
Borrowings	41	52
Provisions	3	3
Deferred tax Liabilities (Net)	0	5
Total Non-Current Liabilities	44	60
Financial Liabilities		
(i) Borrowings	149	160
(ii) Trade Payables	33	33
(iii) Other Financial Liabilities	0	0
Provisions	1	1
Other Current Liabilities	3	3
Current tax Liabilities (net)	0	0
Total Current Liabilities	186	196
Total Liabilities	506	560

Assets (Rs. Crs)	Mar-23	Mar-22
Property, plant and equipment	227	198
Capital Work-in-Progress	1	8
Financial Assets		
(i) Investments	0	0
(II)Deferred tax Assets (Net)	3	0
(iii) Other Financial Assets	10	10
Total Non-Current Assets	243	216
Inventories	188	244
Financial Assets		
(i) Trade Receivable	47	44
(ii) Cash and Cash Equivalents	1	1
(iii) Other Bank Balances	0	1
(iv) Other Financial Assets	6	12
Current Tax Assets (net)	3	5
Other Current Assets	16	37
Total Current Assets	75	344
Total Assets	505	560

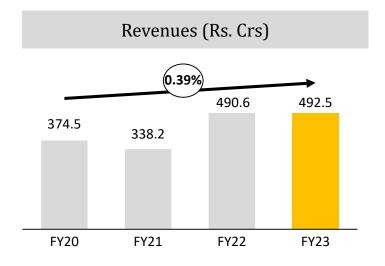
Cash Flow Statement (Audited)

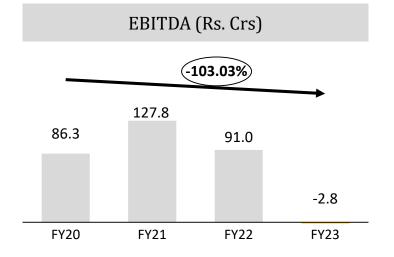


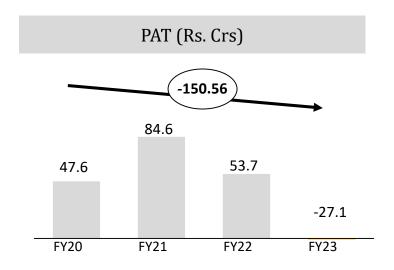
Particulars (Rs. Crs)	FY23	FY22	FY21
Profit before Tax	-34.0	73.1	114.1
Operating Profit before Working Capital Changes	-3.3	91.9	128.0
Changes in Working Capital	79.9	-153.2	-72.1
Cash Generated from Operations	76.6	-61.3	55.8
Direct Taxes paid (net of refund)	0.3	21.8	29.6
Net Cash from Operating Activities	76.9	-83.1	26.3
Net Cash Flow from Investing Activities	-40.8	-99.5	-28.1
Net Cash Flow from Financing Activities	-35.4	182.1	2.3
Net change in cash & cash equivalents	0.6	-0.6	0.4

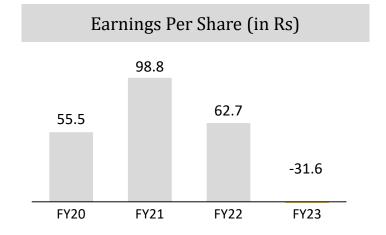
Performance in Charts (Audited)

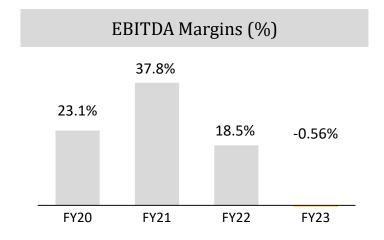


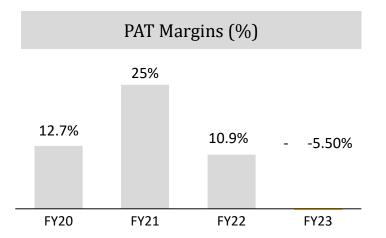












Transformation

from B2B to B2C



Mangalam - Brand to reckon with





Why Camphor?

As written in our Holy books, Pure Camphor symbolises union with God as it burns completely, leaving behind no trace. Pure Camphor dispels negativity, keeps one healthy and attracts prosperity.

Significance of the Camphor Flame

Camphor flame inspires the devotee to spread warmth and fragrance through one's life, burning away energetically to eventually allow the focus solely on the almighty without any trace of existence or ego. At the end of the aarti, one places his hands over the flame and touches his eyes and forehead which signifies "may the light which illumined the Lord light up my vision and may my thoughts be as pure and beautiful as this Camphor flame"

How to check the purity of Camphor?

Pure Camphor burns completely without sparking and does not leave behind any residue or ash.



Mangalam over the last year (Brand strengthening)















CamPure - Homecare and personal care products with the goodness of camphor



CamPure

A creation with a rich history and vibrant future an organic product made from the extract of the pine tree.

While in the Indian domestic market, Camphor is widely used for religious purposes, it has usage far and wide across countries globally.

Camphor also plays a vital role as the active ingredient in several orthopaedic, skin and congestion-related pharmaceuticals and leading pharmaceutical companies are increasingly purchasing Camphor with more R&D being done on Camphorbased formulations.

On the hygiene side, Camphor is replacing naphthalene and PDCB in the West and is gaining increasing share of the homecare market.

Going forward, it is estimated that India will start using camphor for innovative hygiene products as in the pictures above.



The goodness of camphor is something we've known of for centuries, and its usage extends far beyond our prayer rooms. Over the years we have heard from countless people who choose camphor as a safe alternative to regular air fresheners. Inspired by such stories, we have launched the camphor cone











CamPure over the last year (Brand Strengthening)















Reviews For Our Products







Mangalam CamPure Camphor Handwash 250ml (Pack of 2) ★★★☆☆ 140 ₹350.00



Mangalam CamPure Camphor Soap - Soft & Fresh (Pack of 6) *** 743 ₹300.00



Mangalam CamPure Camphor Power Mosquito Liquid Vaporiser (Refill - Pack of

★★★☆☆ 1,781 ₹396.00



CamPure 100% Organic Camphor Essential Oil -15 ML - Pack of 1 **★★★☆☆31** ₹350.00



Purifier Rose & Camphor - Refreshing Fragrance -Repels Mosquitoes -Pack of 2 ★★★★☆ 151

₹300.00



CamPure Camphor Soap, Handwash & Hand Sanitizer Gift Box ★★★☆☆ 15 ₹400.00



Mangalam plastic Camphor Diffuser/Kapur Dani - Bhimseni Camphor Aroma ** * 1 299 ₹330.00



Mangalam CamPure Camphor Cone (Bhimseni) - Room, Car and Air Freshener & Mosquito Repellent (Pack Of 2) ** * * * 386 ₹398.00



Mangalam CamPure Camphor Cone (Original) - Room, Car and Air Freshener & Mosquito Repellent (Pack Of 2) **★★★☆☆** 3,779 ₹398.00



Mangalam CamPure Camphor Sticks Mini -Wonderful Fragrance, Repels Cockroaches and Rats, Preserves Clothes, Prevents Rust - for... ★★★☆☆ 350 ₹300.00



Mangalam Bhimseni Camphor Jar (Bhimseni Camphor, 250 gm Jar) *** 5,460 #1 Best Seller in Pooja Supplies ₹625.00



Mangalam CamPure Mangalam CamPure Camphor Sticks-Camphor Cone Wonderful Fragrance, (Bhimseni) - Room, Car Repels Cockroaches and and Air Freshener & Rats, Preserves Clothes, Mosquito Repellent Prevents Rust (Pack of 8) (Pack Of 4) *** 387 **** 386 ₹375.00 ₹796.00



Mangalam CamPure Camphor Sticks Mini -Wonderful Fragrance, Repels Cockroaches and Rats, Preserves Clothes, Prevents Rust - for... ***** 86 ₹580.00





1. Gkamp Jasmine Campure Camph.

4.1 * 64 Ratings & 3 Reviews

₹199 Diffuser

Jasmine Fragrance Quantity 80 g



5* Great product Smooth... awesome...nice ...light.

Most Helpful Review

Sumanta Patel Certified Buyer 17days ago



Smooth... awesome...nice ...light..

Sumanta Patel O Certified Buyer 17days ago



2. Gkamp Original, Sandalwood,...

4.2 ★ 64 Ratings & 11 Reviews

₹796 Diffuser

> Sandal, Natural, Jasmine, Rose Fragrance Quantity 320 g



Most Helpful Review 5th Great product

Will suggest to by .. excellent quality .. and good fragrance . Manohar Vijapurkar 🕝 Certified Buyer Jul, 2020



Recent Review

5 Great product

Will suggest to by .. excellent quality .. and good fragrance .

Manohar Vijapurkar 🐶 Certified Buyer Jul, 2020



Our Bestsellers Products on Amazon





Social Media Presence

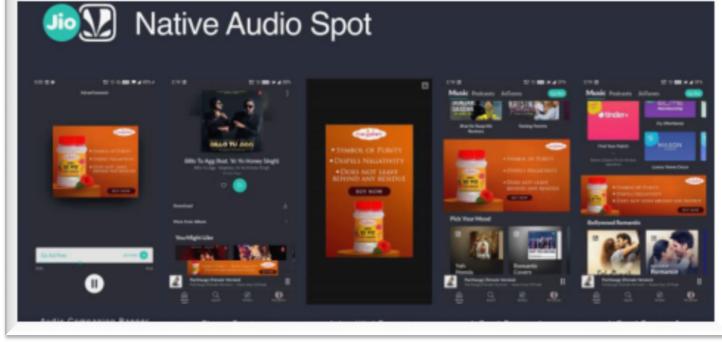
















Television Commercial









Mangalam camphor TV commercial advertisment





CamPure cone #CalmKare - Study area

Click here



CamPure cone #CalmKare - Cupboard

Click here

Click here



#Campure #Organic #Camphor CamPure Cone vs Chemical based Air Fresheners (Phool ya Fool?)

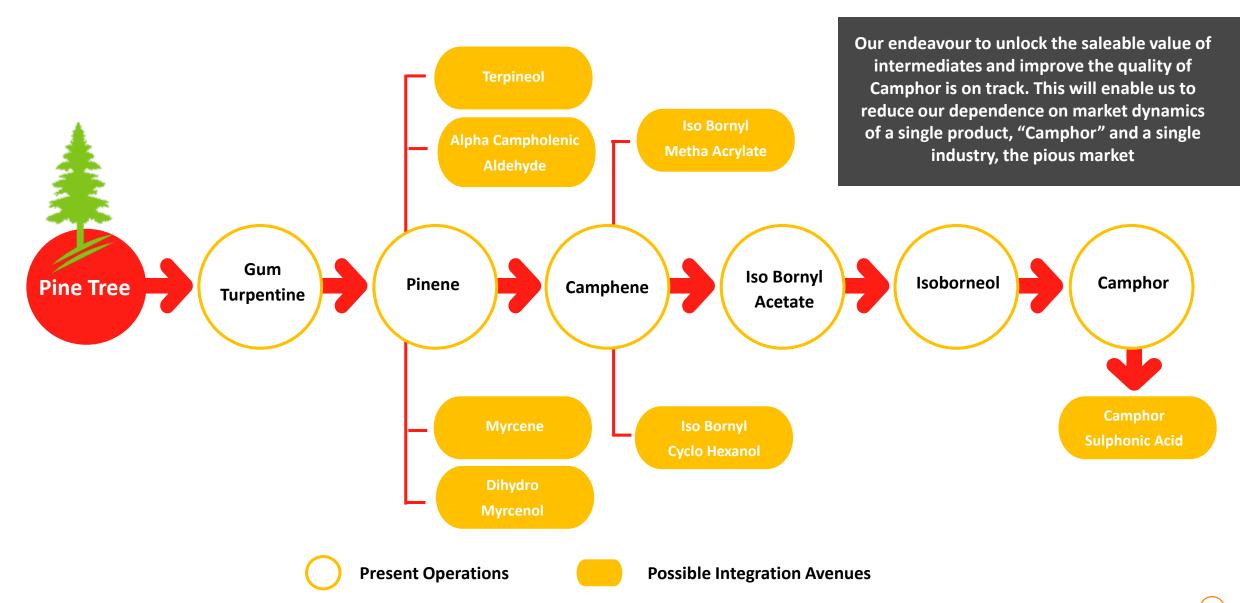


Future Strategy



1. B2B - Unlocking the Value of Intermediates





2. B2B – Synthetic Resins – Niche Approach







Bespoke and Niche Approach

Terpene Phenolic Resin

- Increase range of terpene phenols to cater wide needs of customers in domestic market
- Pursue product approvals with global tyre and adhesive customers in the domestic and export market

Alkyl Phenolic Resin

- Understand customer pain points and provide tailormade products
- Introduce wide range of quality products to enable registration with key distributors

Rosin Modified Resins

- Explore opportunities of import substitution in adhesives and printing ink industry
- Improve quality of products to global standards to unlock export opportunities

3. B2C - Future Growth Strategy



Expansion in Product Portfolio

Introduction of new products for the retail markets to increase our market share









E-Commerce

Strengthening brand and unlocking the power of E-commerce . Our products are available on Amazon, Bigbasket, Jiomart, Flipkart etc.



Expansion in Geographical Reach

Increase the distribution strength from current 60 salesmen to 150 salesmen in one year thereby increase penetration to 14 states

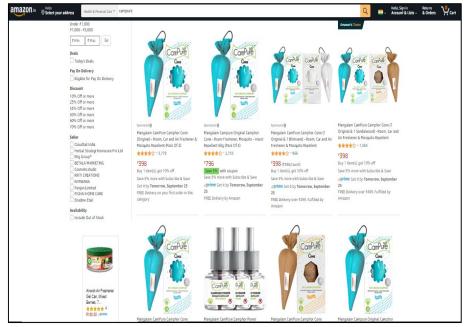
Export Opportunity

3

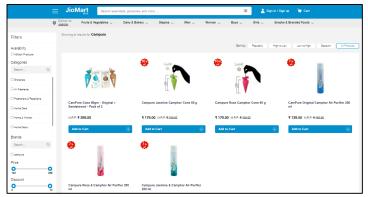
There is huge global market potential for the products we manufacture. In future we may look for expansion in these markets

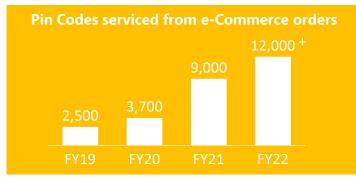
4. B2C - Target retail market with e-Commerce

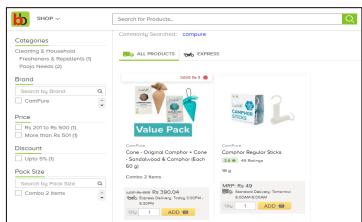


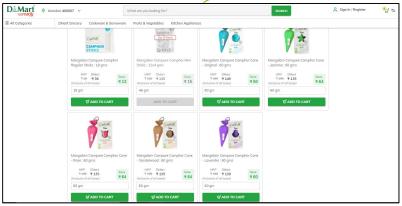


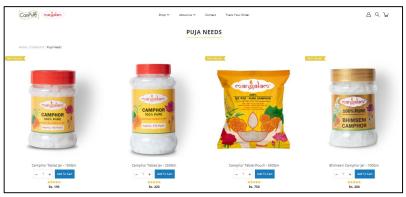














Corporate Social Responsibility











Investor Presentation 33

Manufacturing Facility



Our Manufacturing Facilities











PRODUCTION FACILITY
Our plant is located on the
Mumbai – Pune expressway in Kumbhivali.





Our Manufacturing Facilities





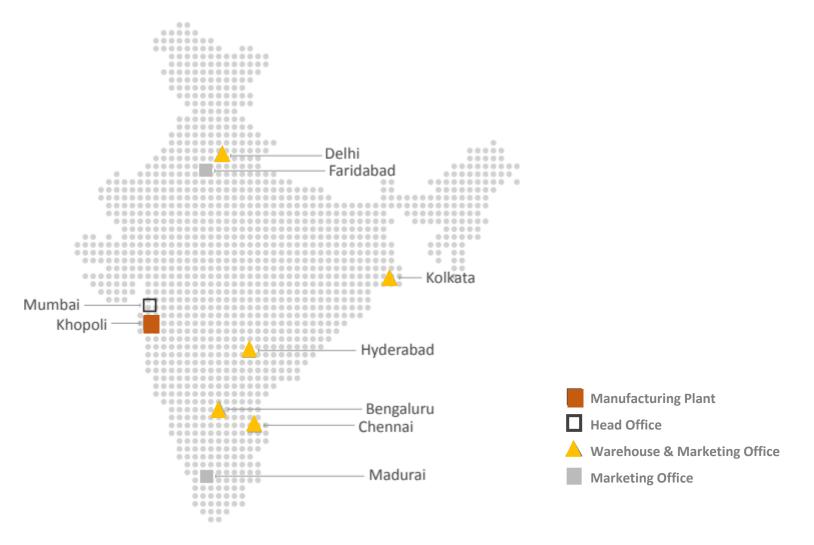




Our Sales Network







Note: Map not to scale. For illustrative purpose only.

Key Management Team



Our Board of Directors



Mr. Kamalkumar Dujodwala (Chairman)

A Graduate in Science along with training at National Chemical Laboratory, Mr. Kamalkumar Dujodwala brings with him over 40 years of experience in the chemical Industry and has spearheaded commissioning and operations at various facilities across India. He has been the president of the All-India Manufacturers Organization and is presently the Vice President of the Indo-China Chamber of Commerce. Mr. Kamalkumar took over as Chairman of the Company in year 2007.

Mr. Pannkaj Dujodwala (Managing Director)

Mr. Pannkaj Dujodwala holds an MBA degree from Landsdown College, New Hampshire University, UK and is a Graduate in Commerce. He has been involved in the Pine Chemicals Industry for over 30 years and brings with him wide experience to oversee day-to-day activities at Mangalam Organics Limited.

Mr. Sharad Kumar Saraf (Independent Director)

Mr. Sharad Kumar Saraf is holding a degree in electronics engineering from the prestigious Indian Institute of Technology, Mumbai and has over 40 years of rich experience in International Trade. He has a year of experience in Industrial training in Germany. Mr. Saraf has founded the Technocraft Industries (India) Ltd. He has also established hi-tech technology park with engineering design services facilities, employing nearly 300 engineers with office in Germany & USA. Mr. Saraf has won the National Trophy for Export Excellence from Prime Minister of India.

Mrs. Manisha Agarwal (Independent Woman Director)

Mrs. Manisha Agarwal is a qualified Chartered Accountant with a vast experience in financial markets, Personal finance and Recruitment for domestic as well as international corporations. Currently Mrs. Agarwal is handling family investments in Mutual Funds, Bonds, Stocks and other financial instruments. She is actively involved in Portfolio Management for her family members, Private Limited Companies and Family Trusts. She also prepares corporate and personal financial statements, tax return preparation and filing for companies, partnership firms and individuals. She is also involved in the Travel and Tour services business namely Voyapal along with her husband

Mr. Sanjay Bhiva Kadam (Independent Director)

Mr. Sanjay Bhiva Kadam is a competent Chartered Accountant and B.com graduate, He is a partner in Chartered Accountants firm since 2014 and his firm has associated with various Chartered Accountants/ Company Secretaries Firms with an objective to provide quality and time bound professional services to their clients.

Mr. Sidharath Singh Sekhon (Independent Director)

Mr. Sekhon obtained degrees of MSc and LLB. He enrolled as an Advocate with Bar Council of Maharashtra and Goa and passed the Civil Services Examination conducted by UPSC for IAS and Allied Services in 1969 and joined the Indian Revenue Service (IRS) Customs and Excise, worked in various field formations including in DGGI. Thereafter, he was appointed as a commissioner in various Custom offices and further as a Member Technical in the CESTAT. He superannuated in 2006 after 37 Years of service in the field of Indirect Taxation and Adjudication Proceeding thereunder. He was awarded the President of India's Certificate for Distinguished Record of Service and he continued his practice as an Advocate/ Consultant in various Courts in the conduct of Customs, Central Excise, Service Tax matters and as a Consultant in this field for last 17 Years.

Our Management Team



Mr. Sanjay Bhardwaj - Chief Executive Officer

Sanjay Bhardwaj is a qualified Chartered Accountant. He has been working with the Company in various capacities and departments since last 27 years i.e. from 1st November, 1994 to present. He has successfully handled various portfolios such as production, marketing, finance, human resources planning, etc. during his tenure with the Company.

Mr. Shrirang V Rajule - Chief Financial Officer

Shirang V Rajule is a Commerce Graduate having 40 years of expertise in Accounts, Finance and Taxation. Mr. Rajule is associated with Mangalam Organics Ltd for over two decades.

Mr. Akshay Dujodwala - Chief Strategy Officer

Mr. Akshay Dujodwala has received his Master's Degree in Business Analytics & Consulting from Warwick Business School, London and a Bachelors' Degree in Banking and Insurance from University of Mumbai. Mr. Dujodwala has also gained an experience by working in firms like Universal Consulting India Pvt Ltd, Enam Securities and ICICI Prudential AMC Ltd. He has been appointed as an Executive of the Company since September 2018 with a responsibility to head Retail Sales and Marketing department. He is instrumental in transforming the company from a B2B to B2C player.

Thank You



Mangalam Organics Limited



Ms. Shachi Sanghavi

+91 22 4920 4089

cs@mangalamorganics.com

www.mangalamorganics.com

CIN: L24110MH1981PLC024742