

Ref. No: HSCL / Stock-Ex/2019-20/48 Date: 14/08/2019

#### E-mail: blsharma@himadri.com

Ref: Listing Code: 500184	Ref: Listing Code: HSCL
BSE Limited	National Stock Exchange of India Ltd
Department of Corporate Services	Exchange Plaza, C-1, Block-G
P. J. Towers, 25 <sup>th</sup> Floor,	Bandra Kurla Complex,
Dalal Street,	Bandra (E)
Mumbai- 400 001	Mumbai- 400 051

#### Sub: Investor Presentation

Dear Sir,

We are enclosing herewith


(i) Investors presentation;(ii) Media/Press Release.

We request you to kindly take on record the same.

Thanking You,



Yours faithfully, For Himadri Speciality Chemical Ltd 0 **Company Secretary** FCS: 8148



# Himadri Speciality Chemical Ltd

## INVESTOR PRESENTATION August - 2019

## Safe Harbor



This presentation and the accompanying slides (the "Presentation"), which have been prepared by Himadri Speciality Chemical Ltd (the "Company"), have been prepared solely for information purposes and do not constitute any offer, recommendation or invitation to purchase or subscribe for any securities, and shall not form the basis or be relied on in connection with any contract or binding commitment what so ever. No offering of securities of the Company will be made except by means of a statutory offering document containing detailed information about the Company.

This Presentation has been prepared by the Company based on information and data which the Company considers reliable, but the Company makes no representation or warranty, express or implied, whatsoever, and no reliance shall be placed on, the truth, accuracy, completeness, fairness and reasonableness of the contents of this Presentation. This Presentation may not be all inclusive and may not contain all of the information that you may consider material. Any liability in respect of the contents of, or any omission from, this Presentation is expressly excluded.

Certain matters discussed in this Presentation may contain statements regarding the Company's market opportunity and business prospects that are individually and collectively forward-looking statements. Such forward-looking statements are not guarantees of future performance and are subject to known and unknown risks, uncertainties and assumptions that are difficult to predict. These risks and uncertainties include, but are not limited to, the performance of the Indian economy and of the economies of various international markets, the performance of the industry in India and world-wide, competition, the company's ability to successfully implement its strategy, the Company's future levels of growth and expansion, technological implementation, changes and advancements, changes in revenue, income or cash flows, the Company's market preferences and its exposure to market risks, as well as other risks. The Company's actual results, levels of activity, performance or achievements could differ materially and adversely from results expressed in or implied by this Presentation. The Company assumes no obligation to update any forward-looking information contained in this Presentation. Any forward-looking statements and projections made by third parties included in this Presentation are not adopted by the Company and the Company is not responsible for such third party statements and projections.

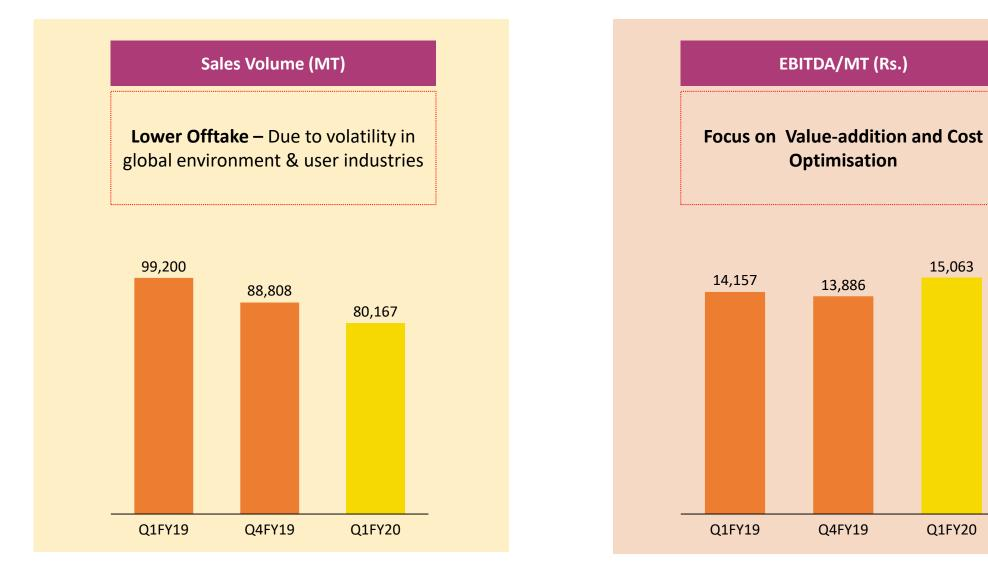
## **Standalone Performance Highlights**





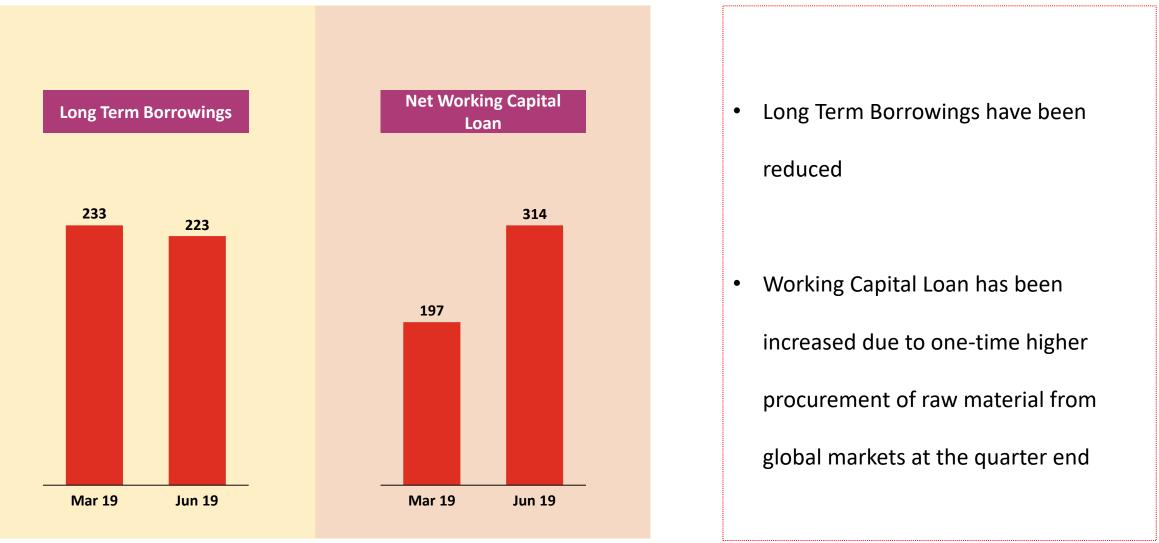
## Sustainable Profitability - Change in Product Mix





# **Strong Balance Sheet**





# **Standalone Profit & Loss**



Profit and Loss (in Rs. Crs)	Q1FY20	Q1FY19	YoY	Q4FY19	QoQ	FY19
Revenue from Operations	524	605	-13.4%	583	-10.2%	2,377
Raw Material	337	407		388		1,588
Gross Profit	187	198	-5.3%	196	-4.4%	789
Employee Cost	17	14		16		58
Other Expenses	50	44		56		192
EBITDA	121	140	-14.0%	123	-2.1%	538
Other Income	2	3		3		11
Foreign Exchange Fluctuation Gain / (Loss)	5	(4)		3		(1)
Depreciation	8	8		8		33
EBIT	120	131	-8.6%	122	-2.1%	516
Finance Cost	16	19		17		71
Profit before Tax	104	112	-7.2%	105	-1.1%	445
Тах	31	35		33		138
PAT	73	77	-4.5%	72	1.4%	307



## **Ready for the next phase...**





Next Phase of Innovation and R&D



**Next Phase of High-Value Products** 



**Next Phase of Earnings** 



Next Phase of Growth

## Next Phase of Innovation and R&D





# **Next Phase of High Value Products**



Coal Tar

Advance Carbon Material

**Carbon Black** 

Specialty Carbon Black

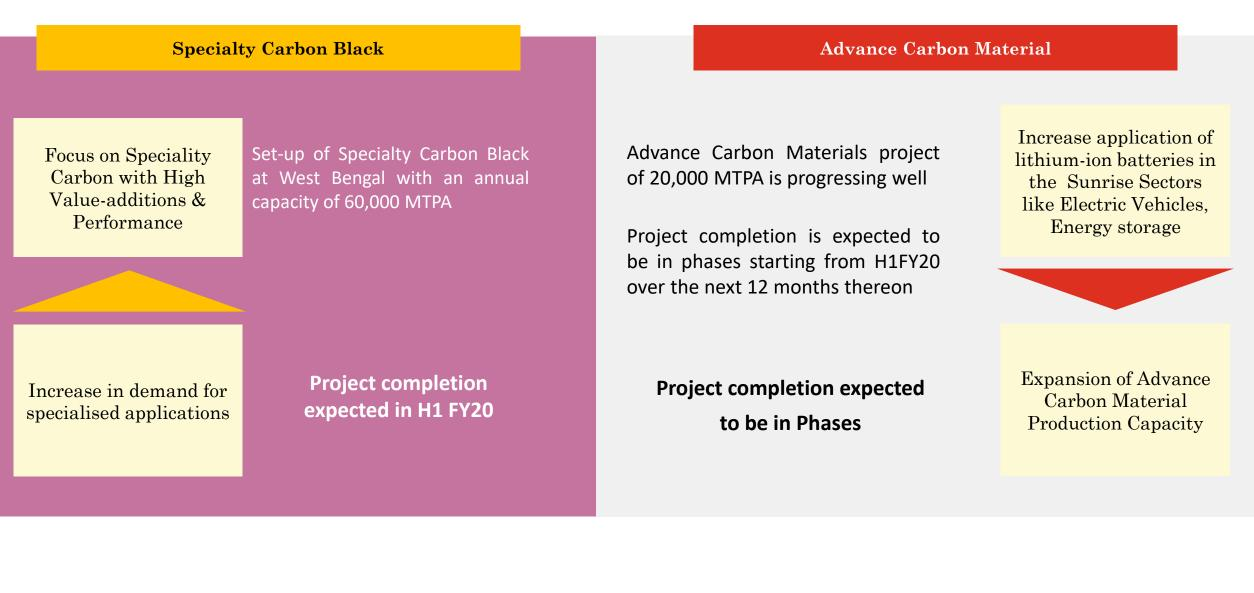
Naphthalene

Sulphonated Naphthalene Formaldehyde

Global well-diversified Product portfolio with Strong Competitive Most Integrated Speciality Carbon Corporation Globally

# **Expansion in High-Value Products**

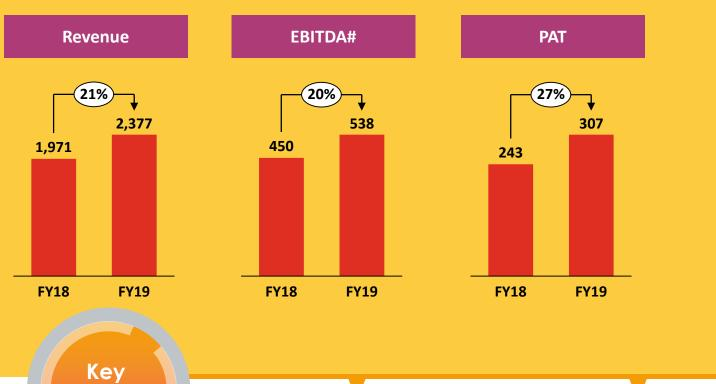





## **Next Phase of Earnings**











# **Priorities for Cash**



### NEW CAPACITIES ANNOUNCED



#### Focus on Speciality Carbon with High Valueadditions & Performance

- » Set-up of Specialty Carbon Black at West Bengal with an annual capacity of 60,000 MTPA
- » Commissioning is expected to be in H1FY20

### Expansion of Advance Carbon Material Production Capacity

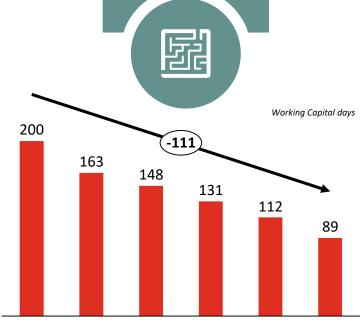
- » Advance Carbon Materials project of 20,000 MTPA is progressing well
- » Commissioning is expected to be in phases starting from H1FY20 over the next 12 months thereon



- » Net Debt decreased by INR 688 Crores from INR 1,118 Crs. in FY14 to INR 430 Crs. in FY19 thus leveraging the Balance sheet
- » Net Debt to EBIDTA stands at 0.8x as compared to 6.25x in FY14
- » Net Debt to Equity is down to 0.26 in FY19 from 1.34x in FY14

Provides an excellent platform to continue our Capital disciplined Growth journey



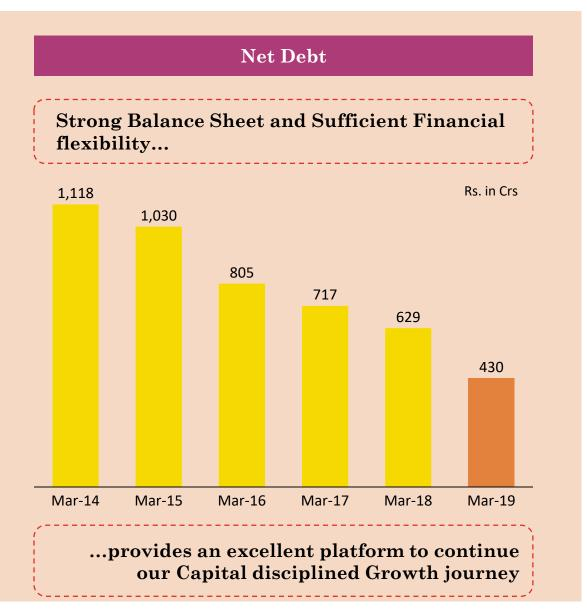


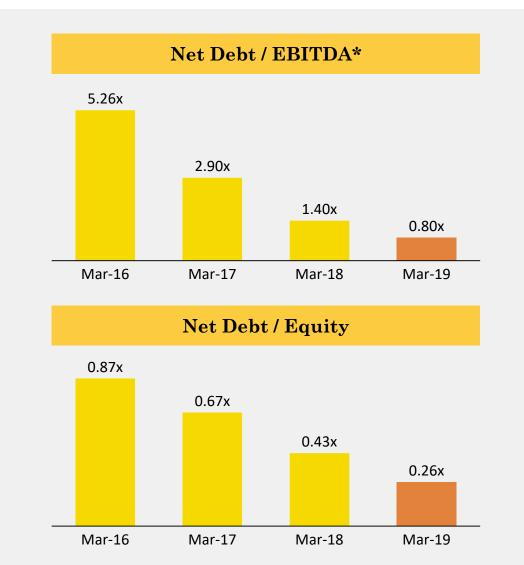
Mar-14 Mar-15 Mar-16 Mar-17 Mar-18 Mar-19

» Cash generation through intense operational rigor and strict financial discipline led to an improved working capital management

## **Balance Sheet Strength & Financial Flexibility**



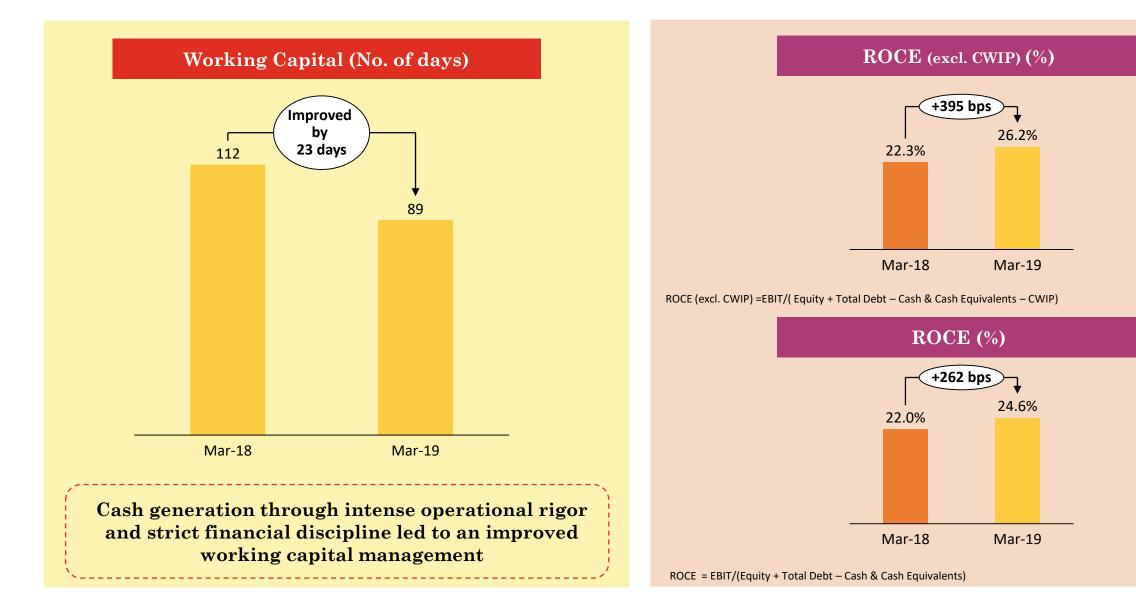




\*EBITDA excluding FEF

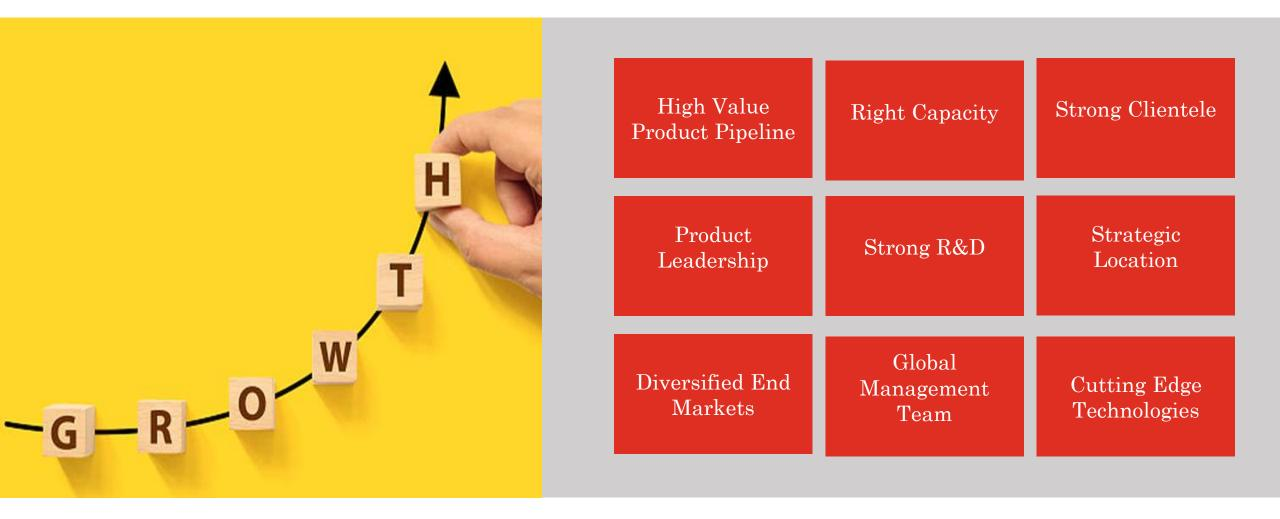
# **Operating Efficiency leading to Higher Returns**





## Next Phase of Growth






# **Strategic Growth Priorities**



Coal Tar Pitch	Carbon Black	Advance Carbon Material	SNF
Serving core sectors of economy through Aluminium & Graphite Electrode industries	Focus on Speciality Carbon with High Value-additions & Performance	Increase application of lithium-ion batteries in the Sunrise Sectors like Electric Vehicles, Energy storage	Widen the Product Portfolio by Introducing Newer Variants
Debottlenecking in Coal Tar Distillation Facilities	Increase in demand from Non- Tyre speciality applications	Expansion of Advance Carbon Material Production Capacity	Increase in Infrastructure Construction in India due to rapid urbanization







# **Financial Performance**



# **Consolidated Profit & Loss**



Particulars (In Rs. Crs)	FY19	FY18	Y-o-Y (%)
Net Revenue From Operations	2,422	2,022	20%
Cost of Materials Consumed	1,600	1,365	
Gross Profit	822	656	25%
Employee Benefits Expense	60	48	
Other Expenses	200	155	
EBITDA	563	452	24%
Other Income	8	5	
Foreign Exchange Fluctuation (Loss)/Gain	(3)	7	
Depreciation and Amortization Expense	34	33	
EBIT	533	431	24%
Finance Costs	71	70	
Profit / (Loss) Before Tax	462	361	
Tax Expenses	138	113	
Profit / (Loss) for the year	324	248	31%

## **Consolidated Balance Sheet**



Particulars (in Rs. Crs.)	Mar'19	Mar'18
ASSETS		
Non-Current Assets	1,637	1,556
Property, Plant and Equipment	1,168	1,175
Capital work-in-progress	133	22
Intangible Assets	2	2
Financial Assets		
(i) Investments	180	273
(ii) Trade Receivables	8	8
(iii) Loans	20	17
(iv) Other Financial Assets	0	0
Deferred Tax Assets	-	-
Non-Current Tax Assets (net)	2	5
Other Non-Current Assets	125	53
Current Assets	1,151	860
Inventories	543	420
Financial Assets	5-15	720
(i) Investments	0	0
(ii) Trade Receivables	366	272
(iii) Cash and Cash Equivalents	14	20
(iv) Bank Balances other than cash and cash equivalents	37	14
(v) Loans	2	3
(vi) Other Financial Assets	10	8
Other Current Assets	178	123
TOTAL	2,788	2,416

Particulars (in Rs. Crs.)	Mar'19	Mar'18
EQUITY AND LIABILITIES		
EQUITY	1,631	1,414
Equity Share Capital	42	42
Other Equity	1,590	1,373
Total Equity attributable to the equity holders of the Company	1,632	1,415
Non-Controlling Interest	0	0
Non-current liabilities	322	337
Financial Liabilities		
(i) Borrowings	188	231
(ii) Derivatives	4	6
(iii) Other Financial Liabilities	0	0
Provisions	3	3
Deferred Tax Liabilities (net)	127	97
Current liabilities	834	665
Financial liabilities		
(i) Borrowings	242	364
(ii) Trade Payables	441	146
(iii) Derivatives	2	2
(iv) Other Financial Liabilities	68	77
Other Current Liabilities	78	75
Provisions	1	0
Current Tax Liabilities (net)	3	1
TOTAL	2,788	2,416

# Validation through Awards & Recognition 2018



## **CII Water Management Award**

Winner in Within the Fence Category in CII's Water Management National Competition for Excellence

## **Greentech Safety Award**

Bestowed with Gold Award for best performance nationally in Chemical sector

### Fortune India The Next 500 Awards 2018

Recognised as 1 among 25 Companies for the Top Wealth Creators over the last three years









## World's 100 Greatest Brands


Received at the Fourth edition of India-UAE Business and Social Forum

## Asia Pacific Entrepreneurship Award (APEA)

Received the prestigious (APEA) India under the category of Chemical & Plastics Industry by General Vijay Kumar Singh, MOS, External Affair in New Delhi

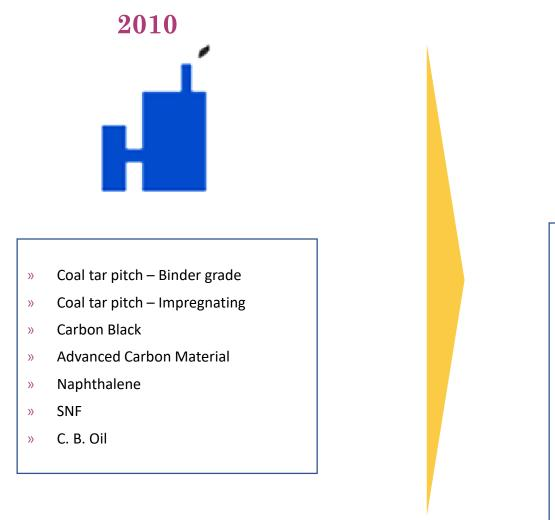
#### **Annual Report Award**

Received Gold Award & among Top 100 in International Annual Report Competition by League of American Communications Professionals LLC (LACP)



## **Product Development was a Clear Focus**







- » Aluminium Grade Pitch
- » Graphite Grade Binder Pitch
- Graphite Grade Zero QI (Quinolene Insoluble) coal tar impregnated pitch
- » Anode Material for Lithiumion Batteries
- » Special Pitch
- » Naphthalene
- » Refined Naphthalene
- » Light Creosote Oils

- » Heavy Creosote Oils
- Anthracene Oil/Carbon Black Oil/ CT Oil
- » SNF
- » PCE
- » Carbon Black
- » Speciality Carbon Black
- » Himcoat enamel
- » Himcoat Primer-B
- » Himtape
- » Himwrap

## **Evolving with Emerging Business Paradigms**

# **Coal Tar Pitch : Critical Input in Downstream Industries**



Anode Material

Used for Li-ion batteries



In graphite electrode, nipple impregnation and UHP grade electrode manufacturing

# **Araphite Grade Sinder Pitch** In Graphite Electrode Manufacturing

## **Special Pitches**

Used by DRDO in long range warhead missiles. In carbon composites, refractories, carbon paste, paints/ultramarine blue and water proofing among others

# Aluminium Grade Pitch

In pre-baked anode and soderberg in aluminium manufacturing

# **Specialty Carbon Black : Niche Applications**





## **Forward Integration** to convert Coal Tar Oil into Carbon Black

## 3<sup>rd</sup> Largest Carbon Black Producer in India with 120,000 MTPA

With Superior Inhouse Raw Material & R&D Capabilities launching Speciality Carbon Black range with niche application



Tyre Specialty



Moulded Rubber Goods

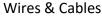


Plastic



Fibre







Inks & Coatings

24

# Naphthalene Value Proposition







## Naphthalene Moth Ball

Special Grade Naphthalene is formulated to cater customer's niche requirements in dyestuff

Moth Balls is made by using superior grade chemical composition and leading-edge techniques in compliance with predefined quality standards for use in natural fragrances

**Special Grade Naphthalene** 

and dyes intermediates application

## Sulphonated Naphthalene Formaldehyde (SNF)

SNF is a water soluble Chemical admixtures, improves the concrete mix workability and compressive flexural strength. Mainly used in the construction/infrastructure industry



# **SNF** : Next Generation products







## **SNF – Next Generation Product**

for the Construction Chemical Industry (Admixture), Agro chemicals, Latex, Gypsum

Largest Indian manufacturer of SNF with an installed capacity of 68,000 MTPA

Highest Purity SNF manufactured from In-house produced Naphthalene

Penetration of SNF admixture in concrete in India is less than 10% against a high global average


# **High Performance Construction Chemicals**





- » Himadri has emerged as the largest Indian manufacturer of SNF with an installed capacity of **68,000 tonnes per annum**.
- » Although concrete finds mass usage across India, the penetration of  $${\rm SNF}$$  admixture in concrete is  $${\rm less}$$  than 10% against a high global average
- » Used in growing Industries like Construction Chemical Industry (Admixture), Agro chemicals, Latex, Gypsum etc

- » **Sulphonated Naphthalene Formaldehyde (SNF)** is a speciality chemical condensate that helps improve concrete mixes by dispersing cement particles for extended workability and reinforcing compressive flexural strength
  - Naphthalene, one of the by product of Coal Tar Distillation is used inhouse to manufacture SNF



## **Advance Carbon Material**







# **Forward Integration**

from Coal Tar to Advance Carbon Material

Anode Material used in Lithium-ion Batteries

**Only Producer** of Advance Carbon Material in India

Best in class **Proprietary Technology** With **Cost Leadership** 

## **Applications across Industries**





Paints, Plastic & Fibre



Graphite Electrodes



Anti Corrosive Material



Missiles



**Construction Chemical** 



Aluminium



Lithium – Ion Batteries



Infrastructure



**Rubber Industries** 



Wood Preservative Oils



Power



Specialized Products

# If You Can Be One Thing, Be Dependable





## For further information, please contact:



#### Company :

Investor Relations Advisors :

## Himadri Speciality Chemical Ltd

CIN: L27106WB1987PLC042756

Mr. Somesh Satnalika VP Strategy & Business Development

Email: <a href="mailto:ssatnalika@himadri.com">ssatnalika@himadri.com</a>

www.himadri.com

 $SGA^{\underline{Strategic\ Growth\ Advisors}}$ 

CIN: U74140MH2010PTC204285

Ms. Payal Dave / Ms. Neha Shroff

+91 9819916314/ +91 7738073466

Email: payal.Dave@sgapl.net / neha.shroff@sgapl.net

www.sgapl.net



## Himadri Speciality Chemical Ltd

#### Strong and Sustainable Business Performance

- ✓ Revenues at Rs. 524 crore
- ✓ EBITDA at Rs. 121 crore
- ✓ EBITDA Per MT has increased by 6.4% Y-o-Y
- ✓ PAT at Rs. 73 crore

#### Investor Release: 14th August 2019, Kolkata

Himadri reported strong and sustainable performance across Revenues, EBITDA & PAT for the quarter ended 30<sup>th</sup> June 2019

#### **Standalone Financial Highlights**

#### Revenue (In Rs. Crore) EBITDA (In Rs. Crore) PAT (In Rs. Crore) 605 140 77 583 73 72 123 524 121 Q1FY19 Q4FY19 Q1FY20 Q1FY19 Q4FY19 Q1FY20 Q1FY19 Q4FY19 Q1FY20



Commenting on the results and performance, Mr. Anurag Choudhary, CEO of Himadri Speciality Chemical Ltd said:

"Your Company has reported strong results on sustainable basis and was able to maintain its profitability while increasing the EBITDA per MT by 6.4% on Y-o-Y basis due to better product mix. We continue various strategic initiatives like higher contribution from value-added products, Cost optimization and Innovation and R&D has ensured that Company is able to achieve stable financial performance during the challenging times.

We have seen our volume offtake slowing down due to volatility in the global environment, slowdown in the aluminium and tyre industry and overall weak business environment in the last few months. Our differentiated business model has helped us gain an edge in such uncertain market condition.

There has been a lot of encouraging positive momentum in the electric vehicle space in India and we are rightly positioned to benefit from the upcoming opportunities in the space.

Over the last few years, Himadri has built the right strategy and skill-sets and the passion to move to the next level of growth. Our new businesses will start operations in the current year and we are excited of the long-term promising journey ahead that will unleash the power of speciality carbon integration."



#### About Himadri Speciality Chemical Ltd

Himadri Speciality Chemical Ltd ("Himadri Speciality") was established in 1987, is a leading Carbon corporation with one-of-its-kind vertical integration in the world with headquarters in Kolkata, West Bengal.

The Company is a market leader and significant market player in multiple product segments like Coal Tar Pitch, Carbon Black, Naphthalene and Refined Naphthalene, SNF, Speciality Oils, etc. In the last few years, Himadri Speciality has diversified its product portfolio by way of forward integration which includes advance carbon material and other value added speciality products. The Company has 9 'Zero Discharge' World Class Manufacturing Facilities across India & China. The Company has developed a strong and experienced R&D team with international experts, its R&D unit is situated at Mahistikry, West Bengal which is recognized by Government of India.

#### Safe Harbor Statement

Statements in this document relating to future status, events, or circumstances, including but not limited to statements about plans and objectives, the progress and results of research and development, potential project characteristics, project potential and target dates for project related issues are forward-looking statements based on estimates and the anticipated effects of future events on current and developing circumstances. Such statements are subject to numerous risks and uncertainties and are not necessarily predictive of future results. Actual results may differ materially from those anticipated in the forward-looking statements. The company assumes no obligation to update forward-looking statements to reflect actual results changed assumptions or other factors.

For further information, please contact			
Company :	Investor Relations Advisors :		
Himadri Speciality Chemical Ltd CIN: L27106WB1987PLC042756	SGA Strategic Growth Advisors CIN: U74140MH2010PTC204285		
Mr. Somesh Satnalika VP Strategy & Business Development Email: <u>ssatnalika@himadri.com</u>	Ms. Payal Dave Payal.Dave@sgapl.net		
	Ms. Neha Shroff <u>Neha.shroff@sgapl.net</u>		
www.himadri.com	www.sgapl.net		