

Regd. Office:

1, Golf Avenue, Adjoining KGA Golf Course, HAL Airport Road, Kodihalli, Bangalore - 560 008, India.

T +91 80 41783000, F : +91 80 252 03366

www.royalorchidhotels.com CIN: L55101KA1986PLC007392 email: investors@royalorchidshotels.com

Date: February 13, 2023

To,

The Manager,

Department of Corporate Services,

**Bombay Stock Exchange Limited** 

Floor 25, P. J. Towers,

Dalal Street,

Mumbai - 400 001

BSE Scrip Code: 532699

To,

The Manager,

Department of Corporate Services,

National Stock Exchange of India

Limited,

Exchange Plaza, Plot no. C/1, G Block Bandra Kurla Complex, Bandra (E)

Mumbai - 400 051

**NSE Scrip Symbol: ROHLTD** 

Dear Sir/Madam,

#### **Sub: Investors Presentation**

Pursuant to Regulation 30 of the SEBI (Listing Obligations and Disclosure Requirements) Regulations, 2015, and in continuation to our earlier letter on Intimation of schedule of Analyst Meeting, please find enclosed herewith Investors Presentation.

The aforesaid presentation is also available at the website of the Company at <a href="http://www.royalorchidhotels.com/investors">http://www.royalorchidhotels.com/investors</a>.

You are requested to take the above on record.

Thanking you,

Yours Sincerely,

For ROYAL ORCHID HOTELS LIMITED

AMIT JAISWAL CHIEF FINANCIAL OFFICER

**Encl: As above** 





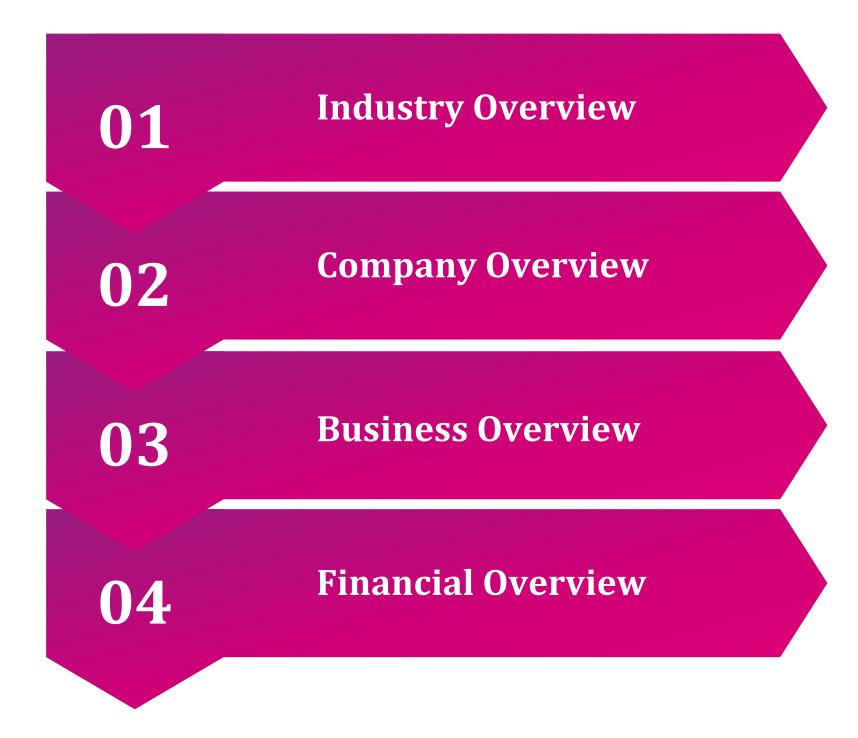


# Royal Orchid Hotels Ltd. Q3 & 9 Months Ended 2022-23

### Disclaimer

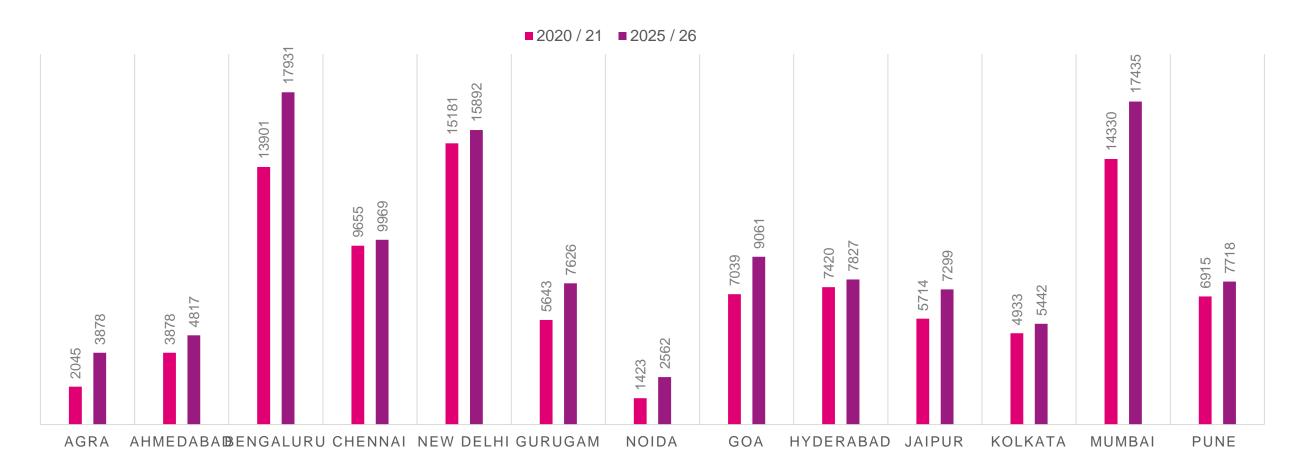
Statements made in this Presentation describing the Company's objectives, projections, estimates, predictions and expectations may be 'forward-looking statements', within the meaning of applicable securities laws and regulations. As 'forward-looking statements' are based on certain assumptions and expectations of future events over which the Company exercises no control, the Company cannot guarantee their accuracy nor can it warrant that the same will be realized by the Company. The Company assumes no responsibility to publicly amend, modify or revise any forward looking statements on the basis of any subsequent developments or events or for any loss any investor may incur by investing in the shares of the Company based on the 'forward-looking statements'.

### **Table of Contents**



### **Industry Outlook**

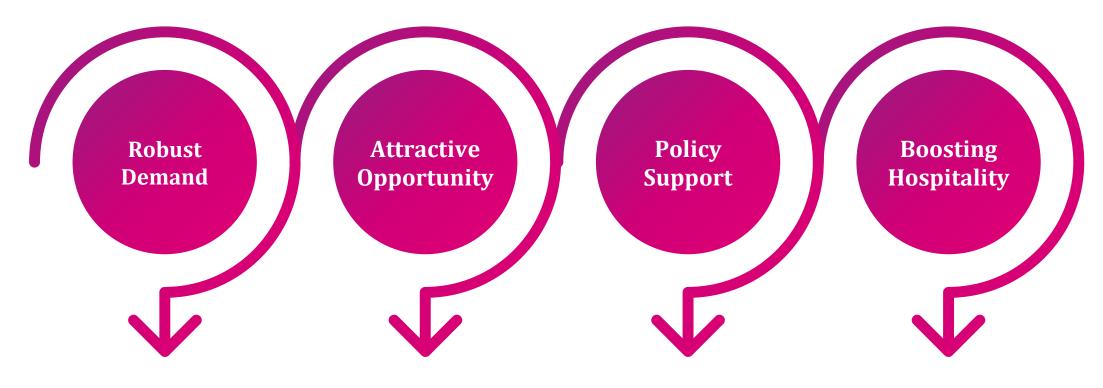
#### PROPOSED BRANDED HOTEL ROOMS ACROSS MAJOR CITIES



Source: India Hospitality Trends & Opportunity report by Hotelivate

A report by hospitality consulting firm Hotelivate shows expected rise in branded hotel rooms by 2025 given the increasing trend in the per capita income.

### **Key Growth Divers**

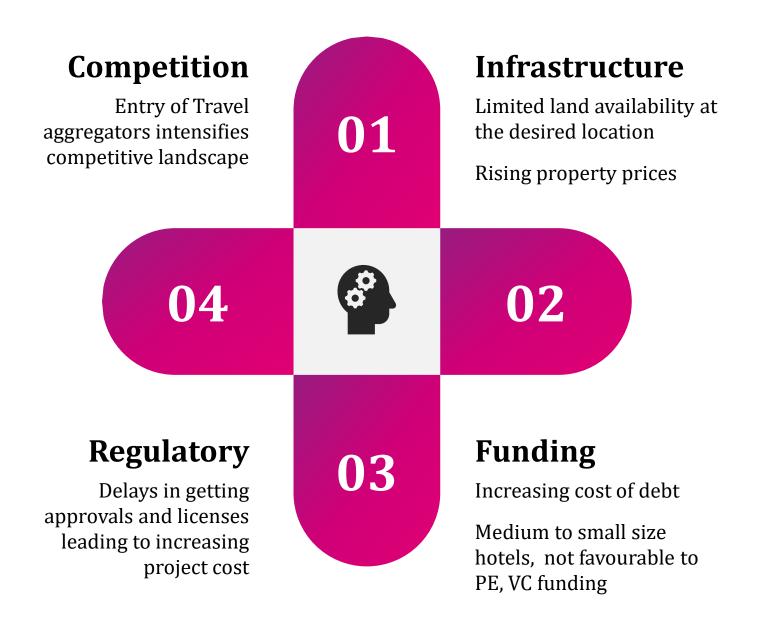


International tourist arrivals in India expected to reach 30.5 million by 2028.

Diverse portfolio of with focus on niche tourism products – cruises, adventure medical, wellness, sports, MICE, eco-tourism, films, rural & religious tourism Government has allocated 100% FDI in Tourism & Hospitality sector under automated route.

Swadesh Darshan scheme has 13 thematic circuits across the country selected for development of tourism infrastructure Under the Budget 2022-23, the government has allotted Rs. 2400 crore (US \$ 309.13 million) for development of tourism infrastructure under Swadesh Darshan Scheme for the growth of tourism infrastructure in India

### **Key Industry Challenges**



### **Company Overview**



### Who we are?

- Royal Orchid Hotel Ltd (ROHL) was incorporated in 1986 under the name of Universal Resorts Ltd.
- Promoted by Mr. Chander K Baljee

49+

Locations

78+

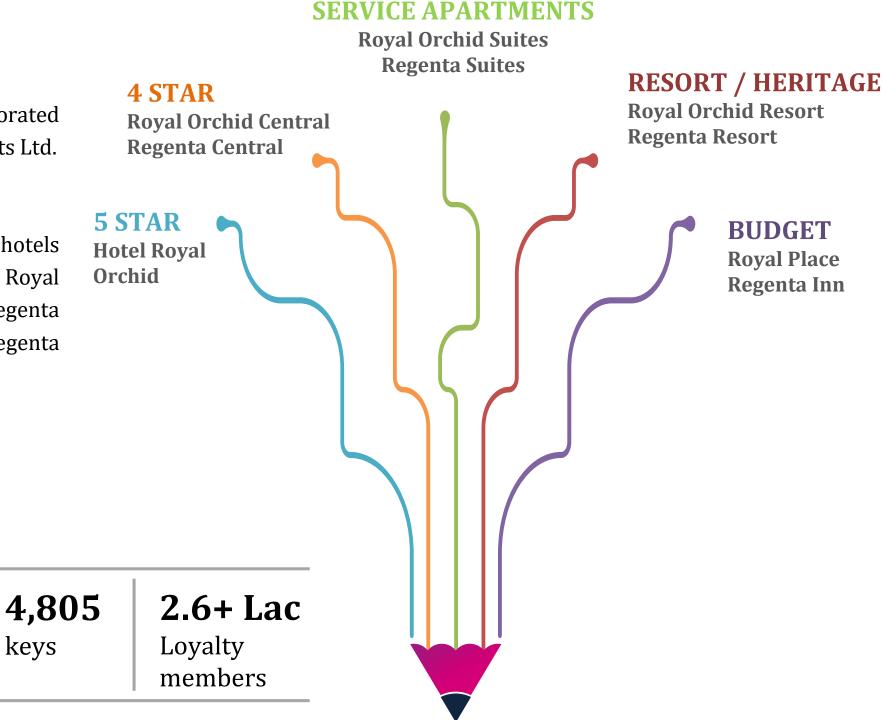
Hotels &

Resorts

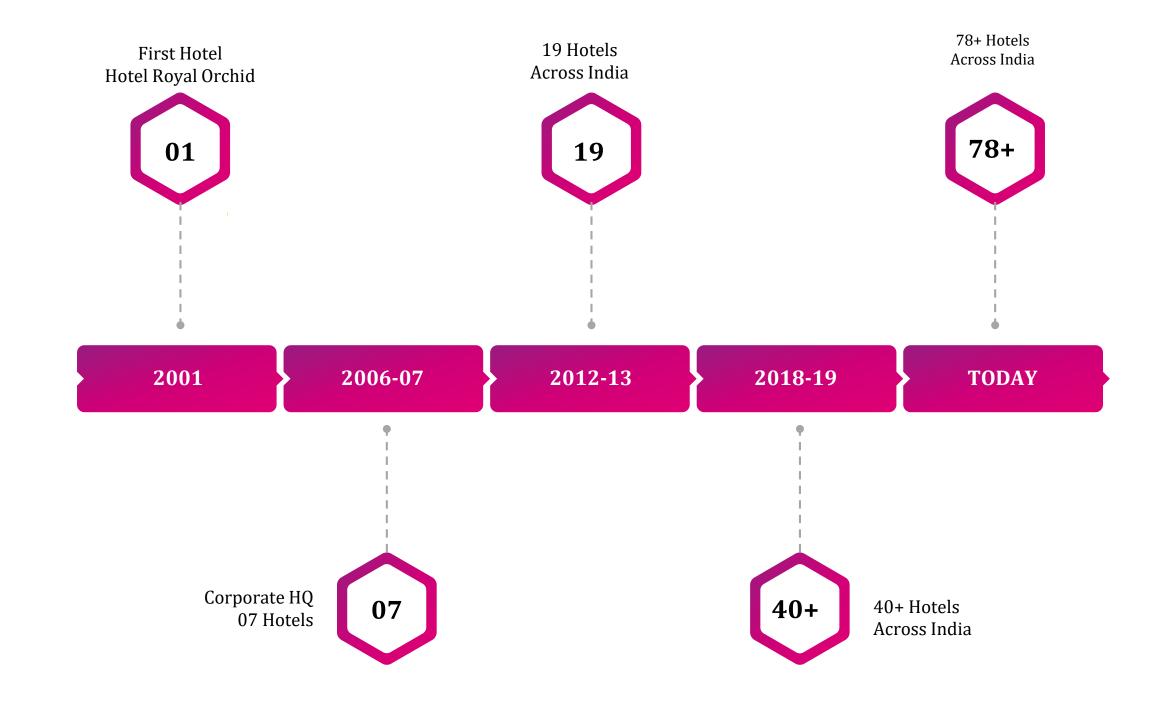
 ROHL is engaged in business of managing hotels under flagship brands – Royal Orchid, Royal Orchid Central, Royal Orchid Suites, Regenta Central, Regenta Resort, Regenta Place & Regenta Inn

11

States



### **Our Journey**



# 78+ **Hotels & Resorts in** 49+Locations

# Today Our Presence

4805+

Luxury Rooms, Villas & Premium Suites 150+

Specialty & All day Dining Restaurants



30+ Business Destinations



16+ Wedding Destinations



4+ Wildlife
Destinations



20+ Leisure Destinations


### **ROHL Vision**



Our Vision is to operate 100+ profitable and responsible hotels where guests love to stay, dine and celebrate. We wish to create hotels which have a soul, a reflection of our distinctly warm Indian Hospitality.

In this journey towards 100 hotels, we will also empower the youth of our country. The ones who wish to join hospitality industry, but are limited by financial means. We will provide skill development training to 10,000+ students over the next three years, thereby making them employable, and so they can in turn strengthen the Indian hospitality workforce."

### **Board of Directors**



Mr. Chander Baljee, Chairman & Managing Director

Royal Orchid Hotels is promoted by **Mr. Chander K Baljee**, a P.G Graduate from **Indian Institute of Management (Ahmedabad)** with over 5 decades of experience in the hospitality industry

#### **Non-Executive Directors**



Mr. Sunil Sikka

Managing Partner of Houzz N Dezins a leading Floor covering sourcing solutions provider.



### Mr. Keshav Baljee

Co-promoter of Royal Orchid Hotels Limited also founder of Spree Hotels, which is one of India's fastest growing and most loved midmarket hotel brand.

### **Independent Directors**



#### Mr. Bhaskar Pramanik

An accomplished management leader and professional from the Technology Industry. He has held National and Global Leadership positions in leading Multinational Technology Companies. He has worked in India, Singapore, and the US.



#### Mr. Ashutosh Chandra

Joined the Indian Revenue Service in 1982 - Held various positions in the Income tax Department under Ministry of Finance, Govt. of India also as Director of Investigation, Assessment, Audit, Appellate Commissioner, Director in CBDT & Principal Commissioner 1 Bangalore



#### Ms. Leena S Pirgal

An Marketing & Communications expert and comes with 15 years of experience. She was Senior Territory Head (South) at Zee Enterprises leading content integration & Business Director at Rephrase.ai

## Management



Mr. Amit Jaiswal Chief Financial Officer Over 30+ years of exp in Finance with Manufacturing & Hotel Industry



Mr. Perkin Rocha
Sr. VP Operations (North)
Over 25+ years experience with
Lemon Tree Hotels & Duet Hotels



Mr Vijay Krishnan Vazhvelil VP Operations (South) Over 25+ years of experience with Oberoi Hotels, Starwood Hotels, Hyatt Hotels & American Express.



Mr. Vikas Passi
VP Operations (West)
Over 22+ years of vast experience in hotel operations and sales.



Mr. Shiwam Verma
VP Operations (Goa)
Over 25 years of experience with Pride
Hotels & Sarovar Hotels



Mr. Utkarsh Faujdar
VP - International
Over 34+ years experience with
Clarks Hotels, Oberoi Hotels and
Hulhule Hotels in Maldives



Mr Tarun Kumar Maity
AVP Operations (East)
Over 35+ years of experience with
Sarovar Hotels, Peerless Group &
Leela Group



Dr. Ranabir Sanyal - Com Secretary & Compliance Officer A qualified Company Secretary & Law Graduate with 20+ years experience in DHFL Group & Reliance Retail Group





Mr. Chander Baljee, was inducted into

### HOTELIER INDIA'S CEO POWERLIST, 2021





### 'LIFETIME ACHIEVEMENT AWARD'

conferred by International Hospitality Council in Association with IIHM Bangalore, 2019

# 

The group has bagged many awards including The National Tourism Award 2008-09 organized by the Ministry of Tourism, Top 50 Brands for 2014 and 2015 by Paul Writer and most recently, the following:

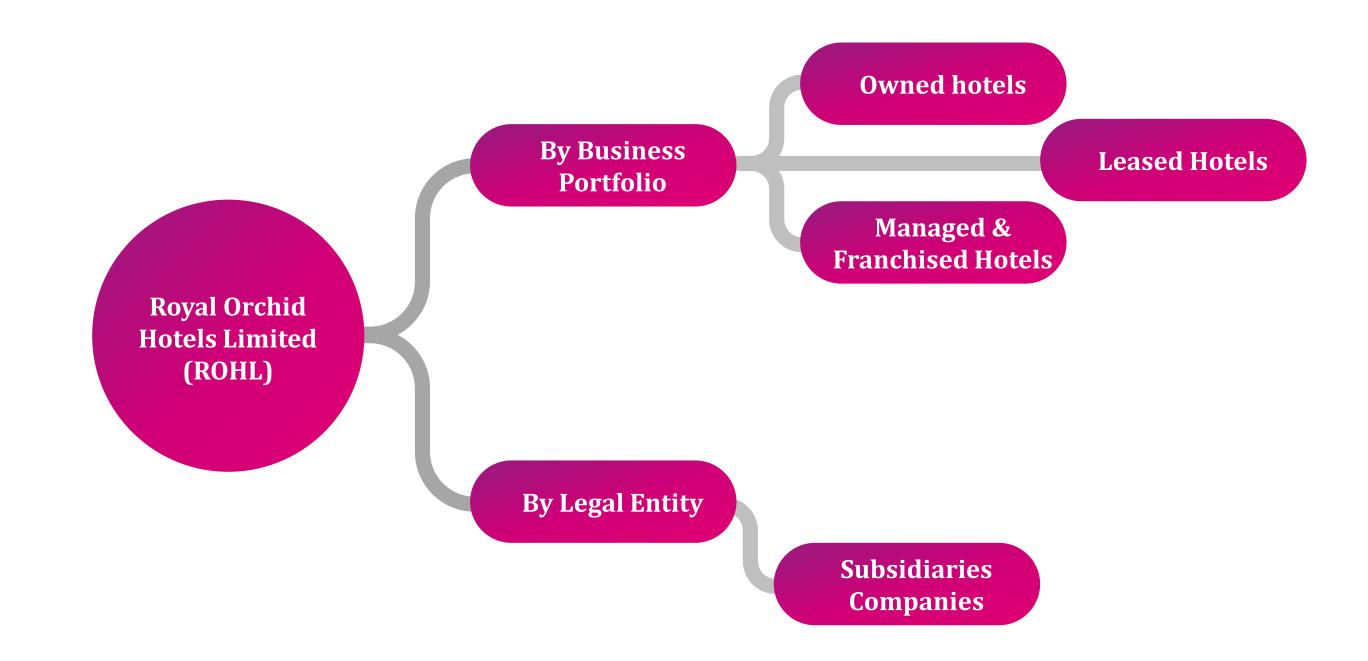
- Mr Chander Baljee awarded Best Contribution to the Hospitality Industry by the South India Hotel and Restaurant Association (SIHRA) at Annual Convention 2022 in South India
- Mr Chander Baljee was featured into the India Today's 10 successful business leaders from India to look out for in 2022
- Mr Chander Baljee has been honored Super Star of the Hospitality Industry by AHPWI at Indian Hospitality Leadership Award 2022.
- Ajay Sampige, General Manager, Hotel Royal Orchid Bangalore awarded as UPSCALE GM OF THE YEAR at the BW HOTELIER Indian Hospitality Award 2022.
- Jeff's awarded the Best Pub 2022 by Time Food & Nightlife awards 2022
- Hotel Royal Orchid, Bangalore and Royal Orchid Central Manipal Centre, MG Road have been awarded Best Business Hotel 2021 by Yatra.
- Royal Orchid Beach Resort and Spa, Goa won the award for the 'Best Aqua Serenity Concept – 5 Star Category', in 2019.
- Royal Orchid Metropole, Mysore was awarded 'The Best Heritage Hotel', by Federation of Karnataka Chambers of Commerce & Industry (FKCCI), Karnataka, in 2016.



# **Business Overview**



### **Our Business Structure**

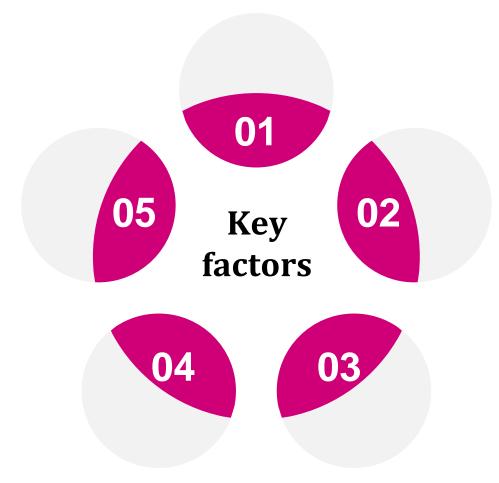


### Our Business Model -Asset Light Model

Steadily gaining strong foothold through focus on Management contracts which will lead to high growth

Facilitates expansion plans and ramping up presence

Creates brand visibility at a faster rate



No upfront requirement of capex

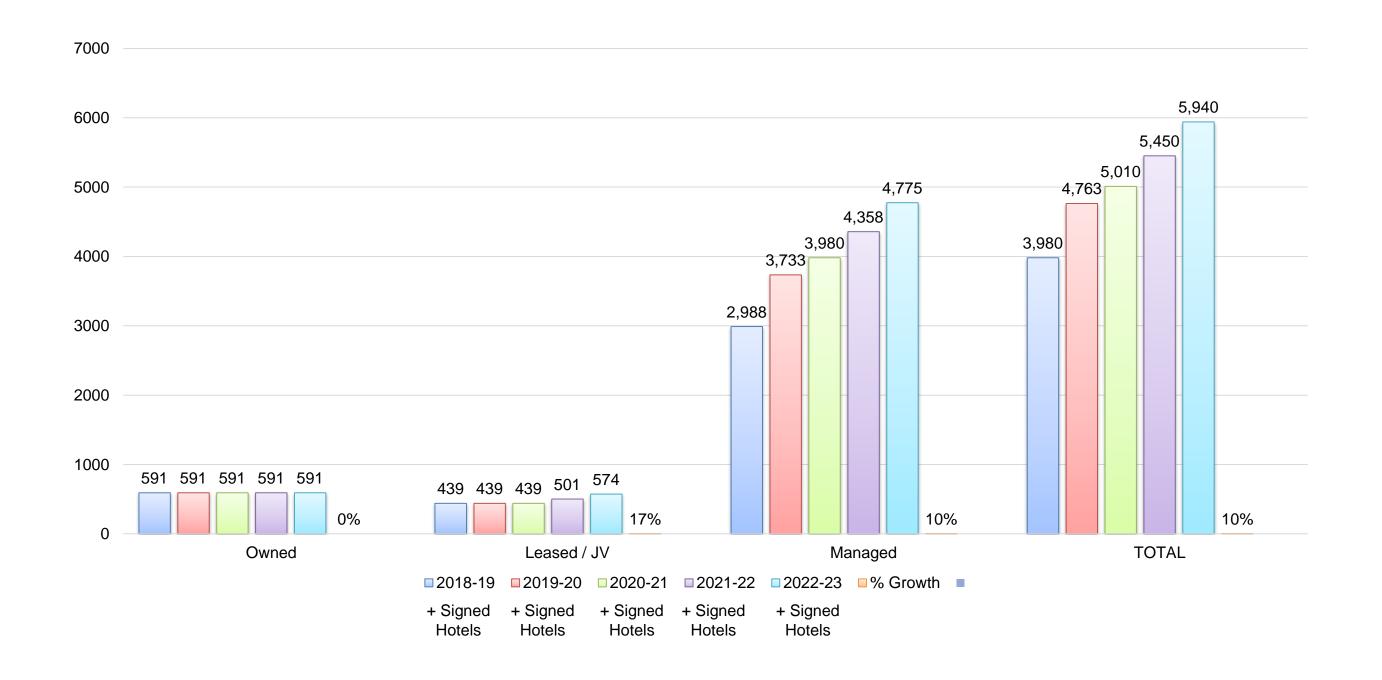
Maintenance Capex required - Minimal

Break even of Operating profit in just 1 year

### **Revenue Model**

Category	Owned	Leased	JV	Managed / Franchise	Total
5 Star	268	-	139	-	407
4 Star	-	323	130	1895	2348
Service Apartment	-	67	-	159	226
Resort/Heritage/MI CE	_	101	54	631	786
3 Star / Budget	_	83	-	955	1038
Total Keys	268	574	323	3640	4,805

### **Growth in rooms**



## **Property breakup with rooms**

No of Keys	FY21-22	Q3 of FY21-22	Q3 of FY22-23	9M of FY22-23
Management / Franchisee Contracts	3,258	52	185	3,640
Leased	396	-	73	574
Owned (Domestic)	195	-	-	268
Owned (Overseas)	-	-	-	-
JV	433	-	-	323
Total KEYS	4,282	52	258	4,805
Average Occupancy (JLO)	57%	75%	76%	77%
Average Room Rate (JLO) (Rs)	3,392	4,331	5,914	5,220
Average Occupancy rate (Managed)	48%	64%	67%	64%
Average Room Rate (Managed) (Rs)	3,214	3,640	4,106	3,784

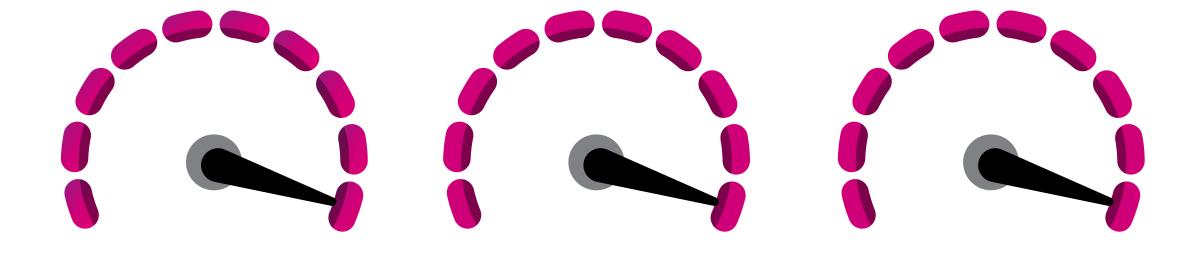
## **Upcoming Hotels by - 2023**

SI No	Hotel Name	City / Location
1	Regenta Inn	Bannerghatta, Bangalore
2	Regenta Resort	Coorg, Karnataka
3	Regenta Resort	Gulbarga, Karnataka
4	Regenta Inn	HRBR , Bangalore
5	Regenta Inn	Kormangala, Bangalore
6	Regenta Inn	Nellore
7	Regenta Inn	Gangtok
8	Regenta Inn	Digha - West Bengal
9	Regenta Inn	Gurgaon, Sector 47
10	Regenta Central	Ambala, Haryana
11	Regenta Place	Mohali
12	Regenta Place	Amritsar
13	Regenta Place	Phagwara
14	Regenta Inn	Raipur
15	Regenta Place	Bhopal
16	Regenta Central	Dehradun
17	Regenta Inn	McLeod Ganj
18	Regenta Central	Varanasi
19	Regenta Place	Juhu, Mumbai
20	Regenta Resort	Guhagar, Ratnagiri
21	Regenta Central	Pimpri , Pune

21+
Hotels

1135+
Keys

### **Competitive Advantage**

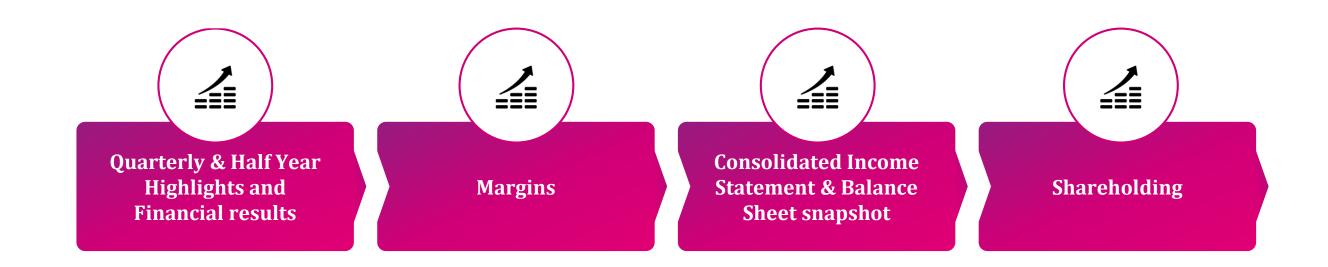


Balanced portfolio having presence in over 49 locations and 11 states

Strong sales presence across major source markets in India

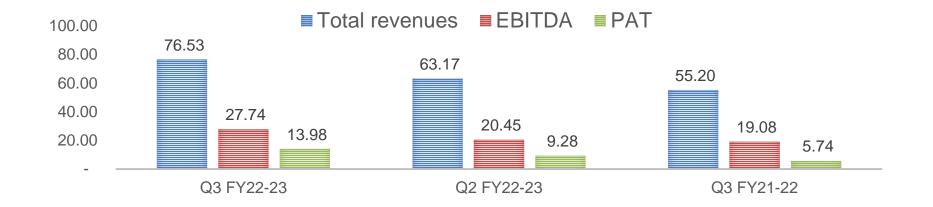
Affordable luxury having plethora of options for modern travelers

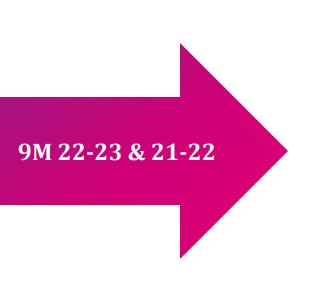
### **Financial Overview**

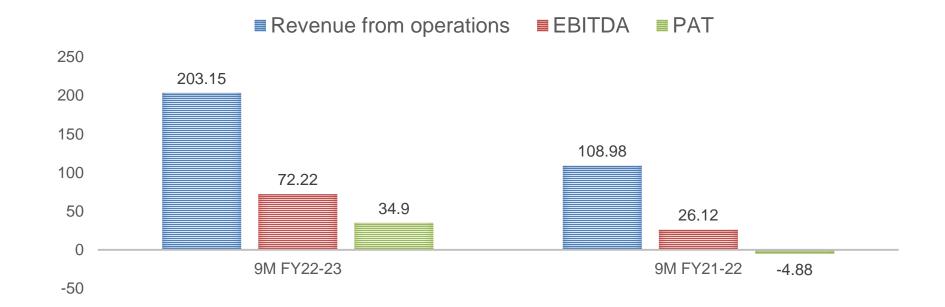


### Consolidated Quarter and 9 Months Ended 22 -23 highlights

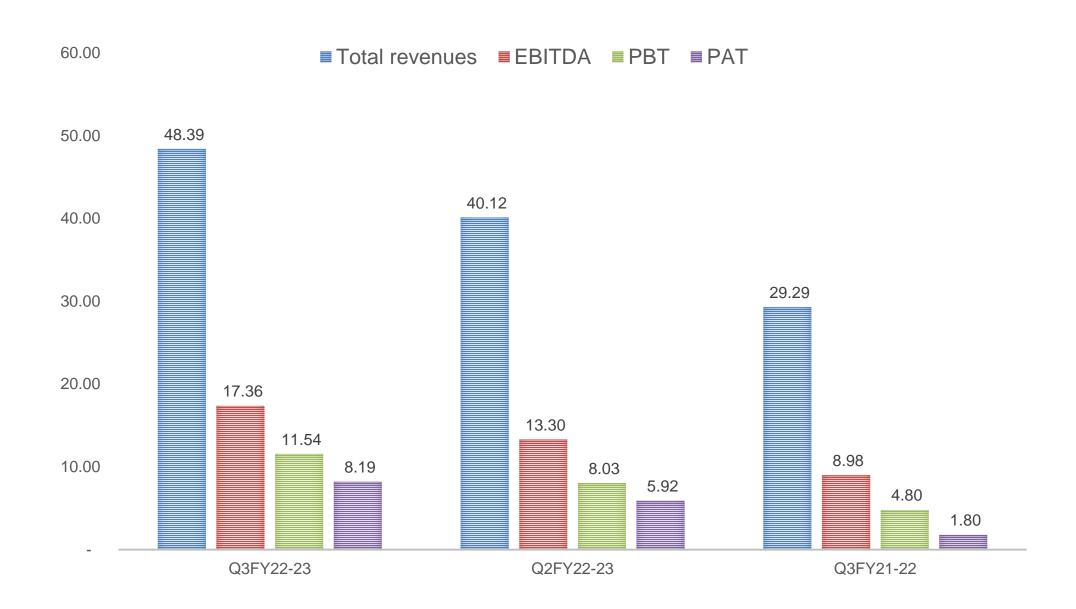




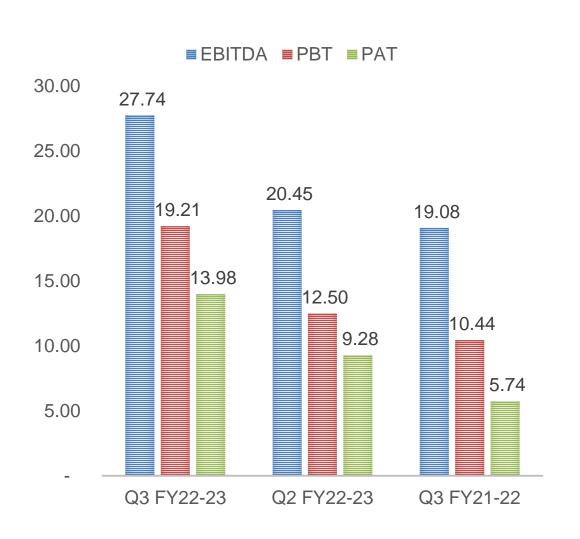




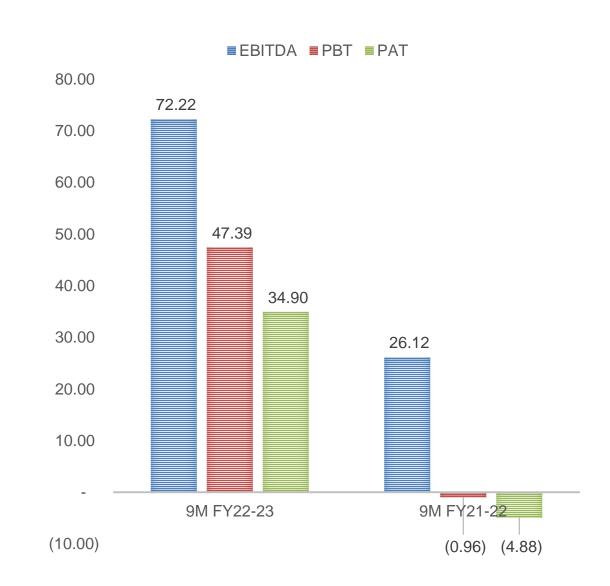
### **Standalone Quarter highlights**



### Consolidated Quarterly Profits



# **Consolidated Profits 9 Months**



### **Standalone financials for Quarter and 9 Months Ended 22-23**

Particulars	Q3FY22-23	Q2FY22-23	Q3FY21-22	9M FY 22-23	9M FY 21-22
- Room nights	26.79	22.37	14.12	71.07	28.65
- Food and beverages	15.89	12.37	11.65	41.23	22.89
- Other services	4.11	2.82	2.80	10.13	5.03
Income from Operations	46.79	37.56	28.57	122.43	56.57
Other Income	1.60	2.56	0.72	5.52	5.11
Total Income	48.39	40.12	29.29	127.95	61.68
Cost of Material Consumed	4.94	4.06	3.35	13.16	8.26
Employee Benefits Expense	7.62	6.89	4.82	20.73	11.32
Power and fuel Expense	3.23	3.45	2.68	10.29	6.63
Rent Expense	3.72	2.78	2.49	9.03	4.89
Other Expenses	11.52	9.64	6.97	29.54	15.56
Total Expense	31.03	26.82	20.31	82.75	46.66
EBITDA	17.36	13.30	8.98	45.20	15.02
EBITDA Margin (%)	36%	33%	31%	35%	24%
Depreciation	3.06	2.59	2.10	8.27	6.33
EBIT	14.30	10.71	6.88	36.93	8.69
Finance Cost	2.76	2.68	2.08	8.13	6.54
PBT	11.54	8.03	4.80	28.80	2.15
Tax expense	3.35	2.11	1.30	7.80	0.65
Exceptional Items	-	_	(1.70)	-	(5.02)
PAT	8.19	5.92	1.80	21.00	(3.52)
Other Comprehensive Income/(Loss)	-	_	-	-	-
Total Comprehensive Income	8.19	5.92	1.80	21.00	(3.52)
Net Profit Margin (%)	17%	15%	6%	16%	(6%)
EPS (In Rs)	2.99	2.16	0.66	7.66	(1.28)

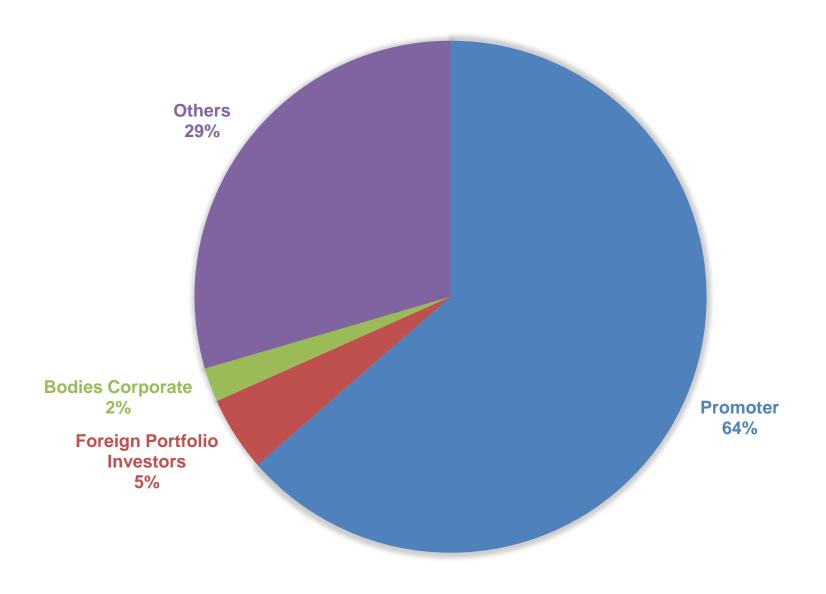
### **Consolidated financials for Quarter and 9 Months Ended 22-23**

Particulars	Q3FY22-23	Q2FY22-23	Q3FY21-22	9M FY22-23	9M FY21-22
- Room nights	38.38	32.36	27.31	103.21	51.62
- Food and beverages	25.47	19.34	19.23	65.28	36.13
- Other services	8.64	6.36	6.24	22.51	11.24
Income from Operations	72.49	58.06	52.78	191.00	98.99
Other Income	4.04	5.11	2.42	12.15	9.99
Total Income	76.53	63.17	55.20	203.15	108.98
Cost of Material Consumed	7.46	6.03	5.79	19.81	12.69
Employee Benefits Expense	14.78	13.35	10.42	40.29	24.51
Power and fuel Expense	4.27	4.47	4.14	13.47	10.17
Rent Expense	3.99	2.88	2.64	9.49	4.95
Other Expenses	18.29	15.99	13.13	47.87	30.54
Total Expense	48.79	42.72	36.12	130.93	82.86
EBITDA	27.74	20.45	19.08	72.22	26.12
EBITDA Margin (%)	36%	32%	35%	36%	24%
Depreciation	4.85	4.35	4.80	13.54	14.87
EBIT	22.89	16.10	14.28	58.68	11.25
Finance Cost	3.68	3.60	3.84	11.29	12.21
PBT	19.21	12.50	10.44	47.39	(0.96)
Tax expense	5.23	3.22	3.00	12.49	2.22
Exceptional Items	-	-	(1.70)	-	(1.70)
PAT	13.98	9.28	5.74	34.90	(4.88)
Other Comprehensive Income/(Loss)	0.14	0.40	-	0.91	0.11
Total Comprehensive Income	14.12	9.68	5.74	35.81	(4.77)
Net Profit Margin (%)	18%	15%	10%	18%	(4%)
EPS (In Rs)	5.27	3.22	1.61	12.52	(0.87)

### Consolidated Assets & Liabilities - Snapshot As on December 22

Particulars	As at Dec. 2022	As at Mar 2022
Assets		
Property, plant and equipment	113.41	114.48
Capital work-in-progress	1.22	0.39
Goodwill	17.64	17.64
Right-of-use assets	75.65	60.49
Other intangible assets	0.07	0.12
Other non-current assets	79.59	73.03
Total Non-current assets	287.58	266.15
Current Assets	124.07	81.82
Assets classified as held for sale	14.82	14.82
Total assets	426.47	362.79
Equity and liabilities		
(a) Equity share capital	27.43	27.43
(b) Other equity	132.93	97.76
Total Networth	160.36	125.19
Non-Controlling Interests	23.59	21.83
Secured Loan and other non current liabilities	149.57	138.45
Total Non-current liabilities	149.57	138.45
Current Liabilities	92.95	77.32
Total equity and liabilities	426.47	362.79

## **Shareholding**



Others <b>Total</b>	29.52 <b>100</b>
Bodies Corporate	2.16
Foreign Portfolio Investors	4.72
Promoter	63.60



### Our Holiday Destinations

Goa • Bangalore • Mysore
Hampi • Belagavi • Nashik
Bharatpur • Bhuj Jaipur
Lonavala • Mahabaleshwar
Mussoorie • Manali • Pushkar
Ranthambore • Srinagar
Rishikesh • Shimla • Haridwar
Udaipur



Complimentary Honeymoon Package & Bridal Suite

# Our Wedding Destinations

Goa • Bangalore Ranthambore • Jaipur Mussoorie • Mahabaleshwar Nagpur • Pushkar Bharatpur • Bhuj



### Our Business Destinations

Ahmedabad • Bangalore
Bharuch • Chandigarh • Chennai
Dahej • Indore • Jaipur • Kolkata
Kanpur • Ludhiana • Mysore
Noida • Navi Mumbai • Nashik
Nagpur • Pune • Rajkot • Shimoga
• Vadodara • Vapi



# Our Wildlife Destinations

Ranthambore Pench National Park Kabini





Hotel Royal Orchid, Bangalore



































Royal Orchid Central, Hampi, Hospet













































Royal Orchid Beach Resort & Spa, Goa







