

6th February, 2020

The Manager - Listing BSE Limited BSE Code: 501455

The Manager - Listing National Stock Exchange of India Limited NSE Code: GREAVESCOT

Dear Sir/Madam,

Sub: Investors Presentation

This is further to our letter dated 3rd February, 2020 and pursuant to Regulation 30 of SEBI (Listing Obligations and Disclosure Requirements) Regulations, 2015, please find enclosed presentation which will be shared with the investors. A copy of the said presentation is also being uploaded on the Company's website www.greavescotton.com.

Kindly take the same on record.

Thanking You,

Yours faithfully, For Greaves Cotton Limited

Atindra Basu Head - Legal, Internal Audit & Company Secretary

Encl.: a/a

GREAVES COTTON LIMITED

www.greavescotton.com Registered Office: Unit No. 701, 7th Floor, Tower 3, Equinox Business Park, LBS Marg, Kurla West, Mumbai 400 070, India Tel: +91 22 62211700 Fax: +91 22 33812799 CIN: L99999MH1922PLV000987

GREAVES

WELCOME INVESTOR MEET | FEB 2020



- Statements in this presentation, particularly those which relate to management's views and analysis, describing the Company's objectives, projections, estimates and expectations may constitute "forward looking statements" within the meaning of applicable laws and regulations.
- Actual results might differ materially from those either expressed or implied

With 160 years of trust & legacy, Greaves is transforming, yet again !

Greaves is India's diversified Engineering Conglomerate













GREAVES

MAKING IN INDIA SINCE DECADES





Greaves presents an unparalleled reach in India



Bangalore



GREAVES

YEARS OF LEGACY





FACTORIES



Adding "More to Life", in a small yet significant way !





More Applications | More Possibilities | More to Life











#DoMoreWithGreaves

AFFORDABLE





DIVERSIFIED





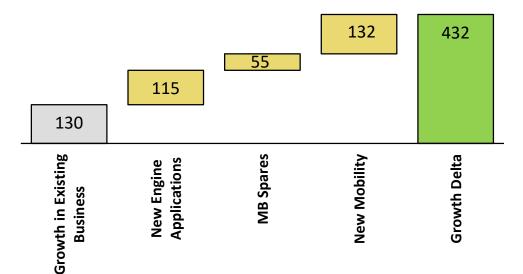
SUSTAINABLE SOLUTIONS

RELIABLE SOLUTIONS

Greaves 2.0 Strategy delivering results: 400 Cr + New Revenue Streams added over past three years



400 Cr+ incremental annual topline added since FY17, 70% from new areas



Greaves taking leadership in Last Mile Mobility



Greaves 2.0 Strategy delivering results

Zero to 130+ Cr in New Mobility Businesses in 2 years





380+ Outlet/ **20K** Customers Ampere/ Greaves Care/ Retail







GREAVES

Transformation continues ...

We are Future Ready!

GREAVES

PATH BREAKING TECHNOLOGY - BS VI

st

PRESENTING WORLD'S



BSVI COMPLIANT 3 WHEELER CLEAN DIESEL ENGINE

MILEAGE MEIN HIT, PARYAWARAN KE LIYE FIT **#MOVEFORMORE**



We happily present to you the world's first cleanest single cylinder BS VI diesel engine



The launch of our single-cylinder BS-VI Diesel engine for 3W application is a milestone not just for us but also for the automobile industry in the country.

> Ravi Damodaran Chief Technology Officer



We are Future Ready! Introducing revolutionary CREST engine with leanburn technology



UPTO 30% HIGHER FUEL EFFICIENCY

CREST ENGINE (CLEAN RESPONSIBLE TECHNOLOGY) Benefits Economy. Benefits Ecology

*as per internal tests

We are Future Ready! Powering Progress





Military Installations





Cement Industries



Construction



Airports



Industrial Projects









Portable Generator Set 2.5kVA - 7.5kVA



Industrial Generator Set 10kVA - 1250kVA





& Many More...



We are Future Ready! Boosting Farm Mechanisation



GREAVES

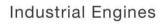




We are Future Ready!

Improving productivity through small and large non-automotive engines









Small Engines













Small Industrial Engines



We are Future Ready! "Service Assurance" that matters

GREAVES



 \checkmark Any Fuel \checkmark Any Brand \checkmark Any Make \checkmark Any City \checkmark Any Vehicle Type

We are Future Ready! New Horizons with Ampere Electric 2W





SWITCH TO ELECTRIC.

Choose from a wide range of **E-Scooters.**

#ChangeForGood #Clean2020WithAmpere



We are Future Ready! New Horizons with Ampere Electric 2W







GREAVES

We are Future Ready! Serving the last mile commercial mobility with E rickshaw

E-Rickshaw On, कमाई On

- * empowered to do more tips
- * end-to-end transportation
- * energy efficiency

- * employability
- * @co-friendly
- * @arnability







E-Rick/ E-Loader (LI/ LA Battery) Generating employment, Improving Life Zero Emission, Zero Noise



GREAVES FINANCE

Making India Switch to electric easy with special finance options







Motion, Progression, Transformation

We are Future Ready! Next Gen Clean Mobility Retail Outlets – 380 & Counting





GREAVES

Building An Ecosystem of Partnership & Trust Sustainable communities through CSR Programs













Engage | Enable | Empower

Some Testimonials of our Partnership & Trust

GREAVES

Certificate of TPM SIGNIFICANT ACHIEVEMENT AWARD, by CII (Confederation of Indian Industry)







Aurangabad plant bags FIRST PRIZE AT 'INDUSTRIAL SAFETY AND HEALTH AWARDS'



Award & recognition at





Awarded 'MICRO POWER OF THE YEAR'

from Indian Chamber of Food and Agriculture.



Awarded **'ACEF ASIAN LEADERSHIP AWARD'** for excellence in CSR

EV Mentorship for better future of Mobility Tie-up with RV College of Engineering



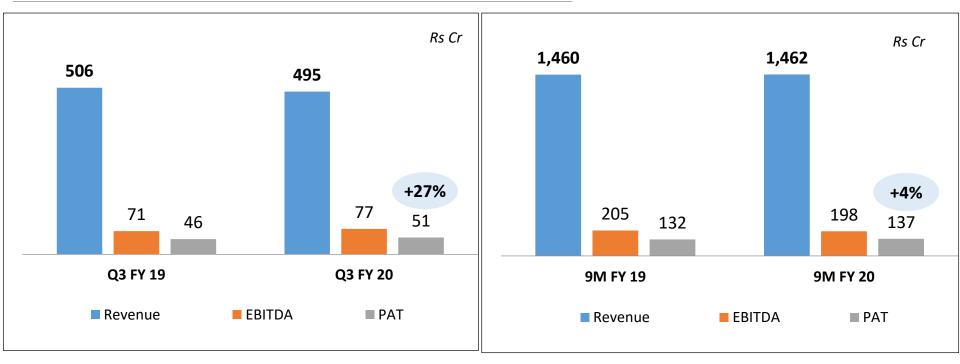


GREAVES

Q3 & 9M - FY20 Financial Highlights

Financial Performance Snapshot



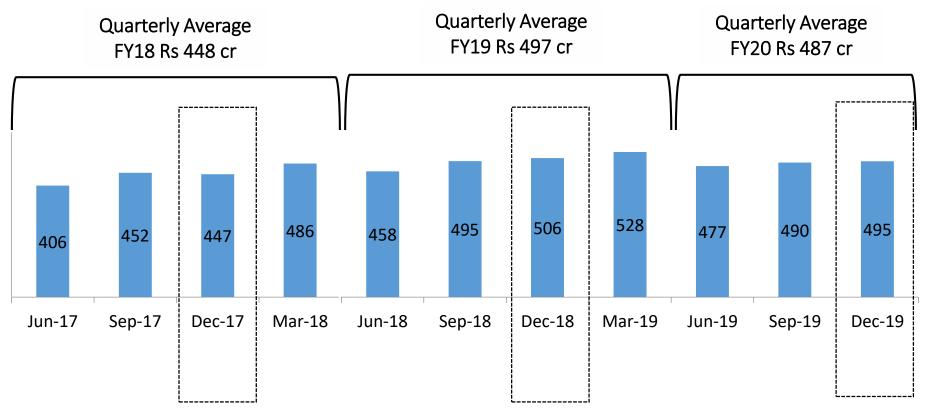


Key Highlights

- Q3 Revenue at Rs. 495 Cr (-2% vs last year), 9M Revenue at Rs. 1462 cr (Similar as last year)
- Q3 EBDITA at 15.6% (13.9% vs last year), 9M EBDITA at 13.5% (14.0% vs last year)

Quarterly Revenues (Rs Cr)

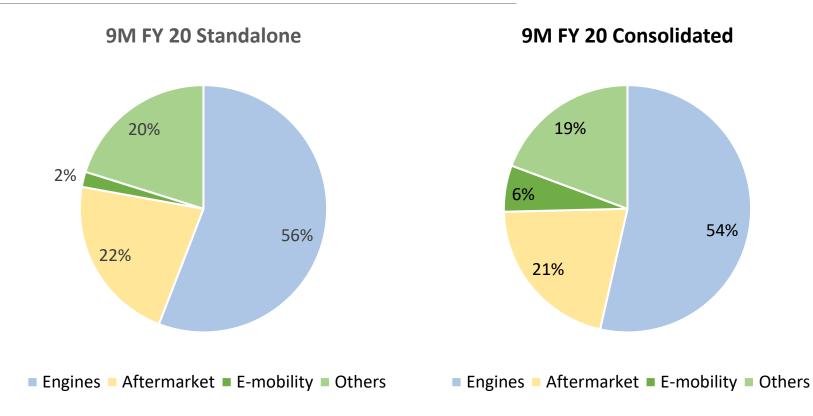




Revenues are GST comparable numbers

Revenue by Business (9M FY20)

GREAVES



Others includes Gensets, Agri equipment and Trading

Volumes by Business



| Business | Q3 FY19 | 9M FY19 | Q3 FY20 | 9M FY20 |
|----------------------|---------|---------|---------|---------|
| Engine | | | | |
| 3W | 69097 | 210394 | 77148 | 208902 |
| 4W | 4613 | 14963 | 1428 | 5565 |
| Others | 8,459 | 16707 | 8,649 | 29654 |
| Total Engine | 82169 | 242064 | 87225 | 244121 |
| Auxilary Power | | | | |
| Gensets | 969 | 3035 | 842 | 2895 |
| Total Auxilary Power | 969 | 3035 | 842 | 2895 |
| Agri | | | | |
| Pumpset | 28,720 | 81482 | 13,189 | 47369 |
| Power Tiller | 655 | 3451 | 267 | 1841 |
| Other LAE | 895 | 3664 | 609 | 2471 |
| Total Agri | 30,270 | 88,597 | 14,065 | 51,681 |
| ЕМВ | | | | |
| E-2W | 4046 | 10871 | 4944 | 13358 |
| E-Rick | 385 | 429 | 1565 | 3464 |
| Total EMB | 4431 | 11300 | 6509 | 16822 |

Financial Results



| Particulars (Rs Cr) | Q3 FY 19 | Q3 FY 20 | Growth % |
|--|----------|----------|----------|
| Net Income from Operations | 506 | 495 | -2% |
| Material Consumed | 346 | 333 | |
| Employee Cost | 42 | 42 | |
| Others Expenses | 47 | 43 | |
| EBIDTA | 71 | 77 | 9% |
| EBIDTA Margin | 13.9% | 15.6% | |
| PBT before exceptional item | 68 | 68 | |
| PAT before exceptional item | 46 | 51 | 11% |
| Post tax exceptional (Expenses)/Income | -3 | 3 | |
| Profit for the period | 43 | 54 | 26% |

*ETR for Q3 FY20 is 25.3% vs Q3 FY19 at 31.7%

- Exceptional items for FY20 includes Sale of Property Rs. 6 cr & Employee Separation cost Rs. 1 cr, FY19 includes provision of fixed deposit with IL&FS

Financial Results



| Particulars (Rs Cr) | 9M FY 19 | 9M FY 20 | Growth % |
|--|----------|----------|----------|
| Net Income from Operations | 1460 | 1462 | 0% |
| Material Consumed | 990 | 992 | |
| Employee Cost | 132 | 130 | |
| Others Expenses | 132 | 142 | |
| EBIDTA | 205 | 198 | -4% |
| EBIDTA Margin | 14.0% | 13.5% | |
| PBT before exceptional item | 198 | 174 | |
| PAT before exceptional item | 196 | 177 | -10% |
| Post tax exceptional (Expenses)/Income | -3 | 6 | |
| Profit for the year | 132 | 137 | 4% |

*ETR for 9M FY20 is 25% vs 9M FY19 at 31.6%

- Other Expenses includes provision of Rs. 9 crore on account of doubtful debts

- Exceptional items for FY20 includes Sale of Property Rs. 11 cr & Employee Separation cost Rs. 1 cr, FY19 includes provision of fixed deposit with IL&FS



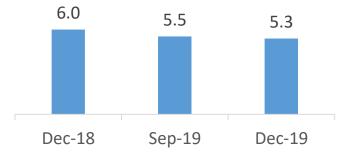
| Particulars (Rs Cr) | 9M FY 20 | FY 19 |
|---------------------|----------|-------|
| Net Revenue | 63.2 | 53.6 |
| RMC % | 75.7% | 82.0% |
| Expenses | 25.7 | 12.1 |
| EBIDTA | -10.6 | -2.4 |
| EBIDTA % | -16.8% | -4.4% |
| PAT | -12.3 | -9.0 |

Key Financial Metrics

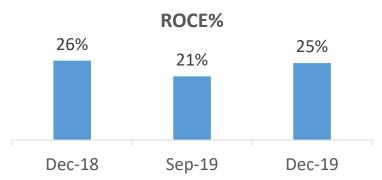
GREAVES



Net Working Capital (No of Days)



Fixed Asset turns





To Summarize....

GREAVES

GCL Financial Performance Summary

| STANDALONE | Q3 FY19 | Q3 FY20 | YTD FY19 | YTD FY20 |
|------------|---------|---------|----------|----------|
| Revenue | 506 | 495 | 1460 | 1462 |
| EBITDA | 71 | 77 | 205 | 198 |
| PAT | 43 | 54 | 132 | 137 |
| NWC (Days) | 36 | 33 | 36 | 33 |

| CONSOLIDATED | Q3 FY19 | Q3 FY20 | YTD FY19 | YTD FY20 |
|--------------|---------|---------|----------|----------|
| Revenue | 522 | 520 | 1475 | 1525 |
| EBITDA | 71 | 73 | 205 | 187 |
| PAT | 41 | 49 | 130 | 127 |
| NWC (Days) | 39 | 38 | 39 | 38 |

Key Highlights

BSVI launched, Production ramp-up initiated

Non-Auto Engines grew 84% to 120 Cr (9M FY20)

GCL completes 100% acquisition of Ampere

Ampere new E-2W model 'Elite' launched

E-Rick sales touch 4 Cr monthly run rate

Greaves Retail footprint expanded to 380+

Working capital reduced from 36 days to 33 days

Fixed Costs maintained at FY19 levels



MORE PRODUCTS MORE APPLICATIONS

MORE PRODUCTS MORE APPLICATIONS MORE POSSIBILITIES MORE TO LIFE THANK YOU