

Date: 27th July, 2022

http://listing.bseindia.com

To,

BSE Limited
Corporate Services,
Piroze Jeejeebhoy Towers,
Dalal Street, Mumbai – 400 001
Listing:

National Stock Exchange of India Limited
Exchange Plaza,
Bandra Kurla Complex,
Bandra (East), Mumbai 400051
Listing: https://neaps.nseindia.com/NEWLISTINGCORP/

Re:

Security	BSE	NSE	ISIN
Equity Shares	532313	MAHLIFE	INE813A01018

Sub: Intimation under Regulation 30(2) of the Securities & Exchange Board of India (Listing Obligations and Disclosure Requirements) Regulations, 2015 ("SEBI LODR").

Dear Sir / Madam,

Pursuant to Regulation 30(2) of the SEBI LODR, enclosed is the presentation on the Company's financial & operational results for the 1st quarter ended on 30th June, 2022.

Kindly take the same on your record and display the same on the website of the Stock Exchange.

Yours faithfully,

For Mahindra Lifespace Developers Limited

Ankit Shah

Assistant Company Secretary & Compliance Officer ACS-26552

Encl.: a/a





Mahindra Lifespace Developers Ltd.

CIN: L45200MH1999PLC118949



DISCLAIMER

This presentation and the accompanying slides ("Presentation"), have been prepared by "Mahindra Lifespace Developers Limited" ("Company"), solely for purposes of information and do not constitute any offer, recommendation or invitation to purchase or subscribe for any securities and shall not form the basis or be relied upon in connection with any contract or binding commitment whatsoever. No offering of securities of the Company will be made except by means of a statutory offering document. The Company makes no representation or warranty, express or implied, and no reliance should be placed on, the fairness, accuracy, completeness or correctness of such information or opinions contained herein. All terms, conditions, warranties and representations in any of the foregoing respects which might otherwise be implied are hereby excluded. The information contained in this Presentation is only current as of its date. This Presentation may not be all inclusive and may not contain all the information that you may consider material. Any liability in respect of the contents of, or any omission from, this Presentation is expressly excluded.

Certain matters discussed in this Presentation may contain statements regarding the Company's market opportunity and business prospects that are individually and collectively "forward-looking statements" within the meaning of applicable laws and regulations. Such forward-looking statements are not guaranteeing the future performance of the Company and are subject to known and unknown risks, uncertainties and assumptions that are difficult to predict. The risks and uncertainties relating to such statements include, but are not limited to, change in industry structure, significant changes in political and economic environment in India and overseas, tax laws, import duties, litigation and labour relations, the Company's ability to manage growth, competition, time and cost overruns on contracts. The Company's actual results, levels of activity, performance or achievements could differ materially and adversely from results expressed in or implied by this Presentation. The Company assumes no obligation to update any forward-looking information contained in this Presentation. Any forward-looking statements and projections made by third parties included in this Presentation are not adopted by the Company and the Company is not responsible for such third-party statements and projections.

The Company may alter, modify or otherwise change in any manner the content of this Presentation, without obligation to notify any person of such revision or changes. This Presentation cannot be copied and disseminated in any manner. No person is authorized to give any information or to make any representation not contained in and not consistent with this Presentation and, if given or made, such information or representation must not be relied upon as having been authorized by or on behalf of the Company. The Company uses carpet areas as per RERA in its customer communication. However, the data in saleable area terms has been referred in this Presentation, to enable continuity of information to investors and shall not be construed to be of any relevance to home buyers / customers. The information given in this Presentation does not purport or tantamount to any disclosure under RERA and should not be construed to be or constitute advertisements, solicitations, marketing, offer for sale, invitation to acquire including within the purview of RERA.

The Company's operations have been impacted by the COVID-19 pandemic. Considering the evolving nature of the pandemic, its actual impact in future could be different from that estimated as on the date of this Presentation. The Company will continue to monitor any material changes to future economic conditions.

The operating numbers mentioned in the Presentation are for the Company and its subsidiaries / joint ventures / associates engaged in the real estate business (mainly MLDL, MHPL, MBDL, MITL, MRDL, MHDL, MWCDL, MWCDL, MIPCL & MIPPL).

INDEX

1 MLDL Overview

2 MLDL Residential

3 MLDL IC & IC

4 MLDL Financials

5 MLDL Leadership

1 MLDL Overview

Snapshot

At Glance

Stock Performance

Strengths

Strategy

Highlights – Operational & Financial

MLDL SNAPSHOT

Mahindra[®] Lifespaces

Committed to transforming India's urban landscape through its Residential and IC&IC developments

5000+ acres 25+ years 211 **Development footprint of** Business Verticals: Of Legacy **IC&IC Clients IC&IC Business** IC&IC across 3 locations Residential from 15+ countries 32.14 msft Rs. 6262 cr 3 cities Development footprint Of Residential Business **Market Capitalisation** Presence in IC&IC as on 30th Jun'22 **Business** Sustainable 90+ 19.26 msft 6 cities **Awards Urbanization Mission Completed Development** Presence in Residential in Residential Business **Business** 500+ 14500+ 100% 44 **Employees** Happy Residential **Green Portfolio Residential Projects** Customers

Ranked 17th among India's Great Mid-Size Workplaces 2019, by the Great Place to Work Institute

MLDL AT GLANCE - EVOLUTION

Progressing on our way to achieve core purpose of following triple bottom line philosophy viz., People, Planet and Profit.



Entry



- Merger
- MWC Chennai Launch



MWC Jaipur Launch



- SCM JV
- Happinest Launch

2013-2014

(Singapore) Pvt.

• JV with **SCM**

Real Estate

Ltd. for

project

residential



- Sumitomo JV
- TERI Partnership



- Financial Partnership
- Rights Issue
- Origins Launch



- Origins Chennai Launch
- Origins Ahmedabad development
- IFC Partnership



 100th client at MWC Jaipur

|--|

Mahindra Group forays into real estate business as Mahindra Realty & Infrastructure Developers Limited (MRIDL)

- 2001-2002
- MRIDL and GESCO merge to form Mahindra Gesco Developers Ltd.
- Launches its first large format integrated business city -Mahindra World City (MWC), Chennai

2007

Launch of second World City at Jaipur

- aipur i
- Launch of new business vertical
 Happinest focused on lowcost housing

development

2015-2016

- JV with Sumitomo Corp. for establishing industrial park in North Chennai.
- Partnered with TERI to set up Mahindra TERI Centre of Excellence for Sustainable Habitats

2017-2018

- Partnered with HDFC Capital
- Rights Issue of Rs. 300 cr
- Launched Industrial Clusters brand – 'ORIGINS'

2019 - 2020

- Launch of Origins Chennai
- Commenced development in Origins Ahmedabad
- Partnered with IFC for MWC Jaipur and Origins Ahmedabad

2021-2022

- Achieved milestone of 100th client at MWC Jaipur
- Launched India's first Net Zero Project



Transforming urban landscapes by creating inspiring workplaces and sustainable communities

MLDL AT GLANCE - AWARDS AND RECOGNITIONS

We have been recognized in many facets - Top Builder, Great Place to Work, Sustainability and many more

2021

- 1. MWC in Chennai and Jaipur ranked as Leaders in the Industrial Parks Rating for SEZs by DPIIT, Government of India
- 2. Ranked as a Climate Change 'Leader' in India by CDP, an international non-profit
- 3. Bags 1st position in "Sustainability Performance Award" category in 12th edition of Corporate Governance & Sustainability Vision Awards 2022 (3rd year in a row) by ICC

2020

- 1. MWC in Chennai and Jaipur recognized as most promising global free zones by fDi magazine
- 2. Awarded for Sustainable Performance and Corporate Social Responsibility by Indian Chamber of Commerce at Corporate Governance and Sustainability Vision Award 2020

2019

- 1. Ranked 17th in the list of **Great Places to Work in India**, in the 'Mid-sized Companies' category
- 2. MWC in Chennai received bespoke award in deployment of technology at fDi Global Free Zones of the Year 2019

2018

- 1. Ranked among the 'Top 100 Best Companies for Women in India'
- 2. 'Nova' at Mahindra World City, Chennai recognised as Low Cost Housing Apartment Project of the Year at 5th NDTV Property Awards 2018

2017

- 1. Mahindra World City recognised as Best PPP model at 5th Businessworld Smart Cities Conclave & Awards 2017
- 2. Received Golden Peacock Environment Management Award 2017.

2016

- 1. Porter Prize for Excellence In Governance at India's National Competitiveness Forum (NCF) 2016
- 2. Ranked 2nd in Asia, in the 'Diversified'/'Listed' category of real estate companies, in the Global Real Estate Sustainability Benchmarking (GRESB) report



MLDL AT GLANCE - SUSTAINABILITY

1st & only Indian Real Estate Company to publish a Sustainability Report

Committed to Net Zero (Energy, Water, & Waste)
Developments by 2030

100% Green portfolio since 2014

CSR Budget allocated for Environment, Education, Health & Community Development, Women Empowerment initiatives

To us green is not just a colour, it's a commitment



Recognized by CDP, TCFD, GRI & GRESB

- 1. CDP A- rank in Climate Disclosure & CDP A Rank in Supply Chain
- 2. Plan to become carbon neutral by 2040, signatory to SBTi
- Ranked 1st in Asia in GRESB Public Disclosure

Mahindra TERI Center of Excellence for research on environment related activities

Founding member of voluntary Business Charter on 'Value-chain Approach to Decarbonize the Building and Construction Sector in India'

Green Army: mission to create 1 million caring citizens Launched Online module due to Covid-19

ESG Initiative:

- 1. Environment Build Ecological Capital
- 2. Social Build Social & Human Capital
- 3. Governance Build Financial Capital



1st position for Sustainability Performance



MWC Chennai is India's first certified zero waste to landfill city



India's 1st Net Zero Energy Residential Building



MWC Jaipur received C40 Stage 2 Certification



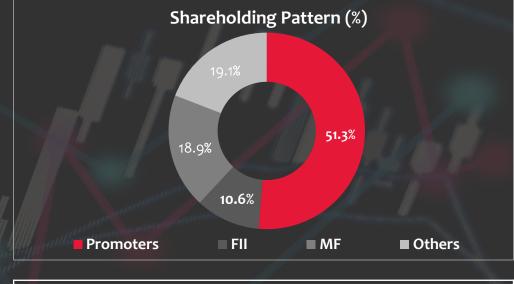
'Plaque Award' for Special Recognition in Category II - Climate Change ICAI International Sustainability Reporting Awards

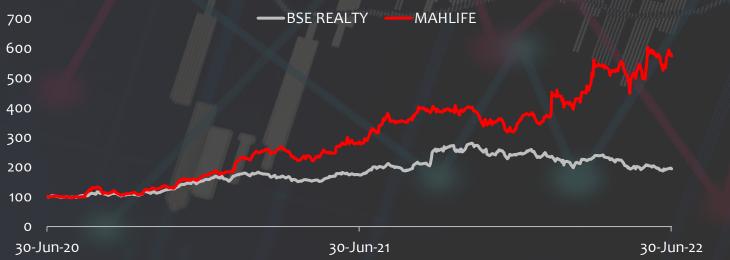


MLDL STOCK INFORMATION

As on 30th June 2022

Market Capitalization	INR 6,262 cr
Shares Outstanding	15.45 cr
Free Float	3,047 cr
ميرا Symbol (BSE) / (NSE)	532313 / MAHLIFE







MLDL STRENGTHS

Organised players likely to benefit disproportionately

Stakeholders Preferences

- Buyers' inclination towards trusted developers with a strong delivery track record
- Landowners choose to deal with organised developers with strong balance sheet
- Lenders prefer funding reputed & well governed developers

Enhanced Affordability

- low interest rates
- Rise in income level
- Increase in household savings

Mahindra® LIFESPACES

- Strong Brand & Parentage
- Access to Capital at Low Cost
- Differentiated Products &
 Customer Experience
- Consistent Positive Cashflows
- Good Corporate Governance& Transparency
- Sustainable Development

Regulatory Reforms

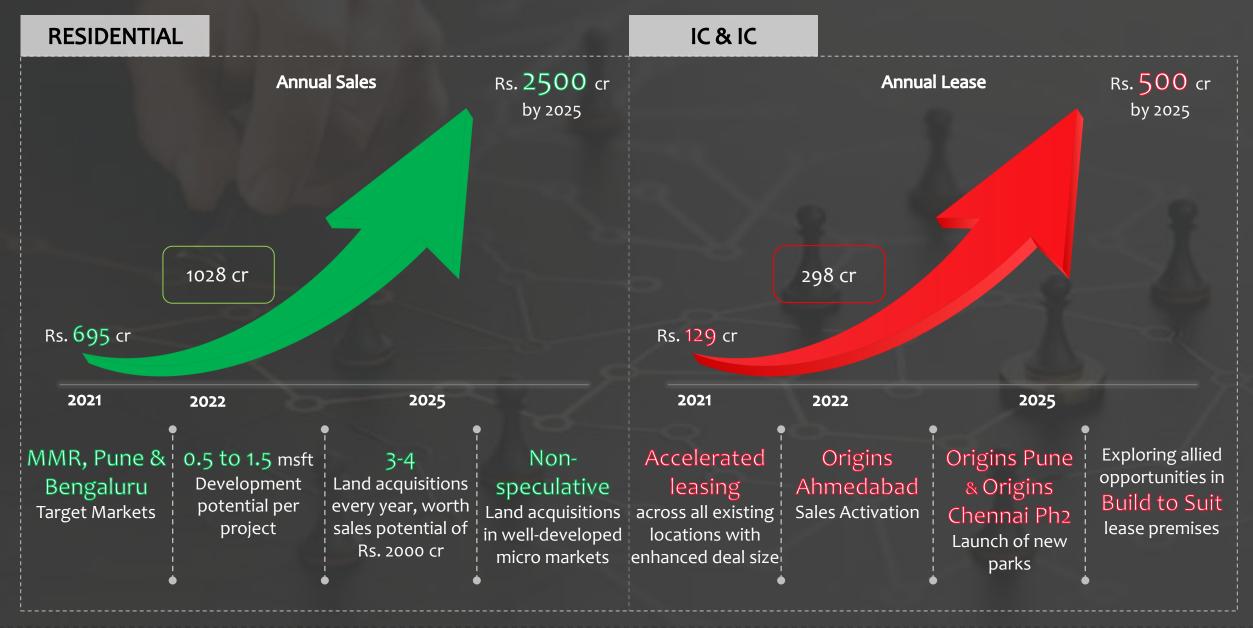
- RERA Transforming the RE landscape
 - Shift of purchasing power to buyers
 - Builder's accountable for timely delivery & quality
 - o Financial discipline & transparency
- Demonitisation: Demand significantly dominated by end consumer
- GST: Operational transparency

Government Initiatives

- Pradhan Mantri Awas Yojna Scheme
- Affordable Rental Housing Scheme
- Performance Linked Incentive Schemes



MLDL STRATEGY





MLDL HIGHLIGHTS - OPERATIONAL

Q1 FY 2023

FY 2022

RESIDENTIAL*

During Q1FY23, signed an agreement to acquire a land parcel in Pimpri having development potential of $\sim 2.14\,$ msft.

(RERA Carpet Area: 0.39 msft)

Rs. 602 cr





0.02 msft



(RERA Carpet Area: o.8o msft)











INTEGRATED CITIES & INDUSTRIAL CLUSTERS

42.3 acres leased to 9 customers for Rs. 118 cr at **MWC Jaipur**

110.6 acres leased to 18 customers for Rs. 298 cr

MWC Chennai: Leased 15.6 acres to 1 customer

MWC Jaipur: Leased 95 acres to 17 customers



^{*} All figures correspond to MLDL and associates, including JD partner share & commercial units that are part of residential development wherever applicable.

MLDL HIGHLIGHTS – FINANCIAL (TBU)

(Rs. cr, unless specified)

CONSOLIDATED RESULTS	Q1 FY23	Q4 FY22	Q1 FY22
Income from Operations	94.6	161.8	148.2
Other Income	22.8	(6.7)	6.0
Total Income	117.3	155.0	154.2
Profit/(Loss) Before Tax & Share in Net Profit / (Loss) of Associates	20.4	50.6	(20.9)
Share in Net Profit / (Loss) of Associates	62.8	27.3	1.4
Profit Before Tax	83.3	78. 0	(19.5)
Net Profit / (Loss) for the period	75.7	137.7	(14.0)
Net Profit / (Loss) after Non-Controlling Interest	75.4	136.8	(13.9)

CONSOLIDATED RESULTS	FY22	FY21	FY20
Total Income	408.2	187.8	645.9
EBIDTA*	15.5	(59.8)	(46.3)
Net Profit / (Loss) after Non-Controlling Interest	154.5	(71.7)	(193.4)
Net Worth (excluding Non-Controlling Interest)	1,864.6	1,631.1	1,701.3
Net Debt to Equity Ratio	0.07	0.07	0.06
Cost of Debt	6.8%	7.1%	8.7%

INDEX

1 MLDL Overview

2 MLDL Residential

3 MLDL IC & IC

4 MLDL Financials

5 MLDL Leadership

2 MLDL Residential

Introduction

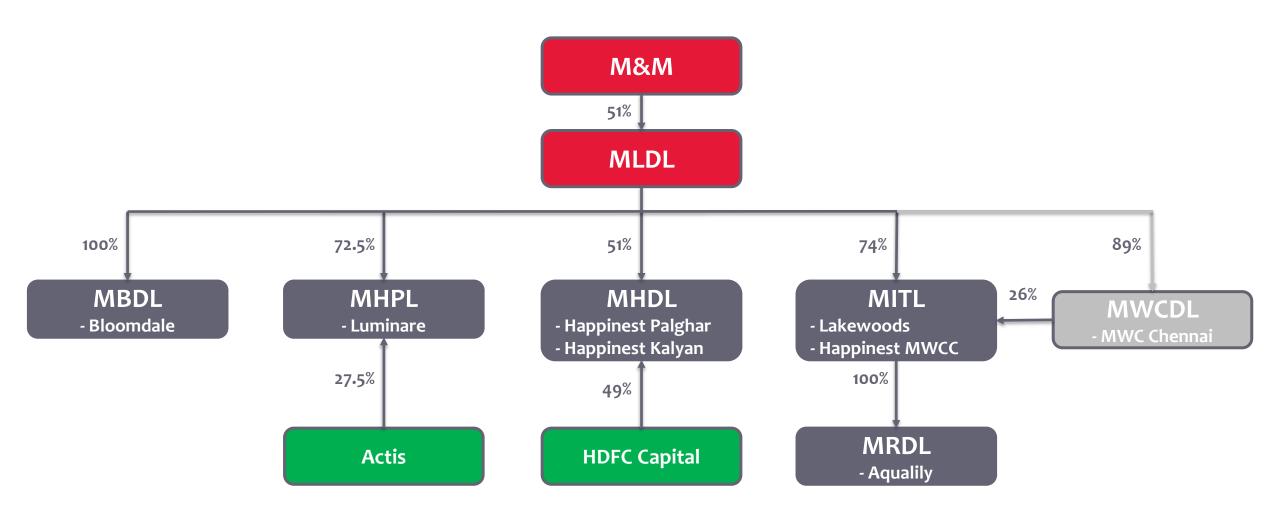
Historical Trend

Project Portfolio

Sustainable Future Cash Flows

Robust Technology

MLDL RESIDENTIAL | INTRODUCTION - STRUCTURE OVERVIEW





MLDL RESIDENTIAL | INTRODUCTION

MLDL is pioneering development of green homes and thoughtfully designed living spaces

1 Development Footprint

2 Completed Development

Ongoing and Forthcoming

Premium Residential

26.56 msft

17.64 msft

8.92 msft

Value Homes

5.58 msft

1.62 msft

3.96 msft

Total

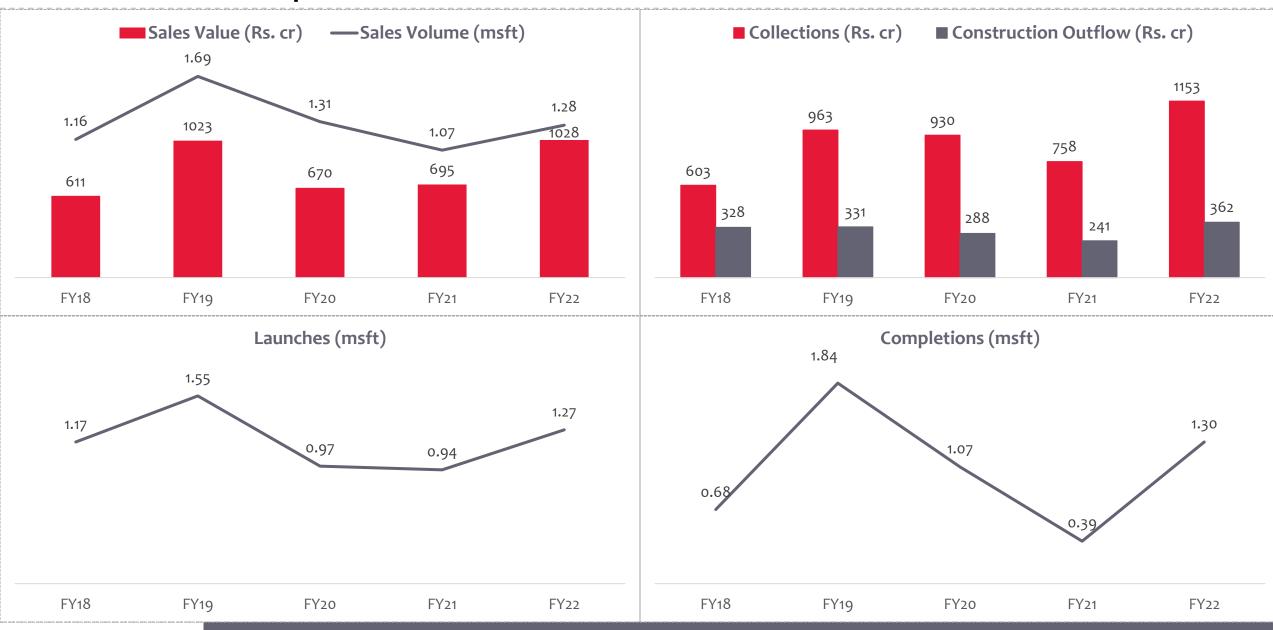
32.14 msft

19.26 msft

12.88 msft

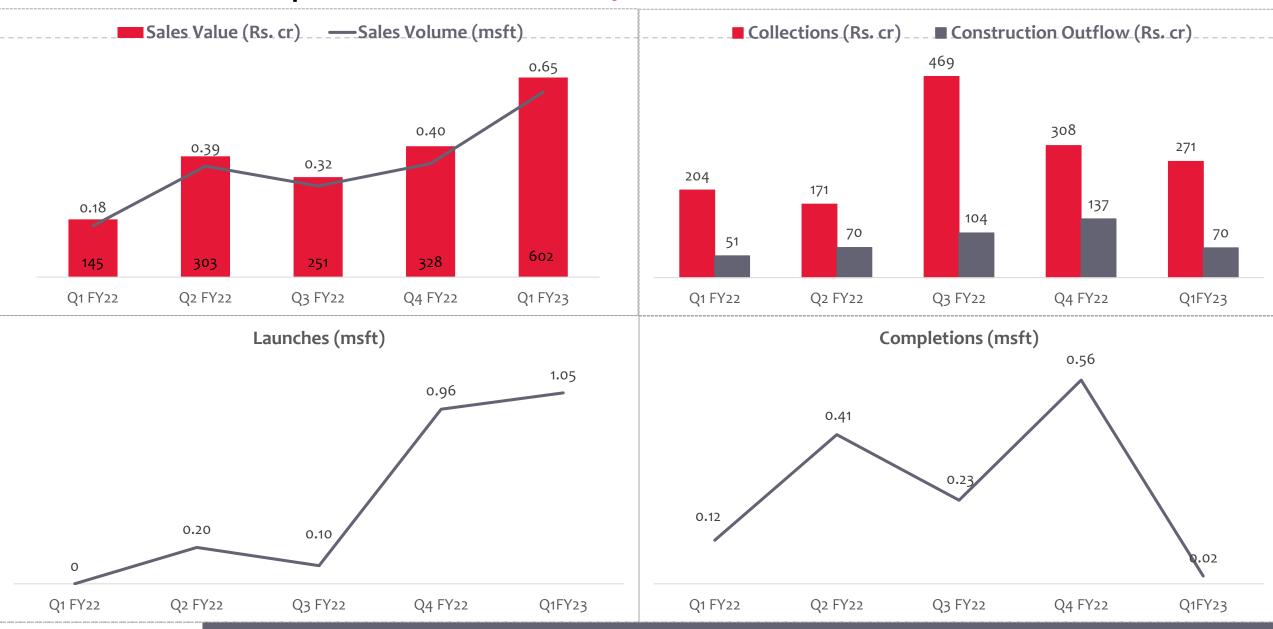


MLDL RESIDENTIAL | HISTORICAL TREND - ANNUAL



Note: All figures correspond to MLDL and associates, including JD partner share & commercial units that are part of residential development wherever applicable.

MLDL RESIDENTIAL | HISTORICAL TREND - QUARTERLY



Mahindra[®] Lifespaces

Note: All figures correspond to MLDL and associates, including JD partner share & commercial units that are part of residential development wherever applicable.

MLDL RESIDENTIAL | PROJECT PORTFOLIO - ONGOING PROJECTS

Premium Residential

Location	Project Name	Total Development	Launched Development	Completed Development	Area Sold	Ongoing Development	Area Sold	Sales Value (Rs. cr)	Completion %
		Α	В	С	of C	D	of D	of D	of D
	Roots	0.14	0.14	0.00	NA	0.14	0.14	175	84%
MMR	Vicino	0.26	0.26	0.00	NA	0.26	0.23	399	77%
	Alcove #	0.39	0.39	0.00	NA	0.39	0.11	159	40%
Pune	Centralis	0.34	0.34	0.16	0.16	0.18	0.18	113	62%
NCR	Luminare #	1.20	1,20	0.77	0.77	0.43	0.19	252	16%
Nagpur	Bloomdale	1.55	1.55	1.04	1.04	0.52	0.49	240	64%
Bengaluru	Eden Kanakpura Ph1	0.79	0.40	0.00	0.30	0.40	0.30	213	18%
Chennai	Aqualily	1.58	1.51	1.35	0.00	0.16	0.00	0	37%
Cheffilal	Lakewoods	0.90	0.28	0.28	0.28	-	-	-	-
	TOTAL	7.15	6.07	3.60	2.55	2.48	1.64	1552	54%

Value Homes

Location	Project Name	Total Development	Launched Development	Completed Development	Area Sold	Ongoing Development	Area Sold	Sales Value (Rs. cr)	Completion %
		Α	В	C	of C	D	of D	of D	of D
	Happinest Palghar Ph 2	0.36	0.18	0.00	NA	0.18	0.12	42	82%
MMR	Happinest Kalyan 1	0.84	0.84	0.00	NA	0.84	0.73	400	68%
	Happinest Kalyan 2	1.09	0.71	0.00	NA	0.71	0.15	75	4%
Pune	Happinest Tathawade	1.19	0.73	0.00	NA	0.73	0.45	263	18%
Chennai	Happinest Avadi	0.74	0.74	0.66	0.66	0.08	0.08	26	87%
Cheminai	Happinest MWCC	0.41	0.21	0.00	NA	0.21	0.20	77	20%
	TOTAL	4.63	3. 41	0.66	0.66	2.75	1.73	883	36%



Note: Above figures are based on saleable area (msft), unless specified & includes JD partner's share wherever applicable.

Project under Joint Development (JD)

MLDL RESIDENTIAL | PROJECT PORTFOLIO - FORTHCOMING PROJECTS

Future Phases of Ongoing Projects

Location	Project Name	Estimated Saleable Area (msft)
	Meridian (Alibaug)	0.13
MMR	Happinest Palghar Ph 2	0.18
	Happinest Kalyan 2 Ph 2	0.38
Pune	Happinest Tathawade	0.46
Bengaluru	Eden	0.39
	Aqualily	0.07
Chennai	Lakewoods	0.62
	Happinest MWCC	0.20
TOTAL		2.43

New Projects

Location	Project Name	Estimated Saleable Area (msft)
MMR	New Project (Dahisar) #	0.86
INIINIT	New Project (Kandivali)	1.70
Duno	Nestalgia (Pimpri, Pune)	0.53
Pune	New Project (Pimpri, Pune)	2.14
TOTAL		5.23

7.66 msft
Total Forthcoming Projects Area

6.44 msft
Forthcoming in Premium Residential

1.22 msft
Forthcoming in Value Homes



MLDL RESIDENTIAL | PROJECT PORTFOLIO - READY TO MOVE INVENTORY

Location	Project Name	Company	Balance units to sell
NCR	Luminare	MHPL	1
Pune	Centralis	MLDL	2
Chennai	Aqualily	MRDL	2
	Happinest Boisar	MLDL	62
MMR	Meridian (Alibaug)	MLDL	9
	Happinest Palghar 1	MHDL	93
	169		

Happinest Boisar



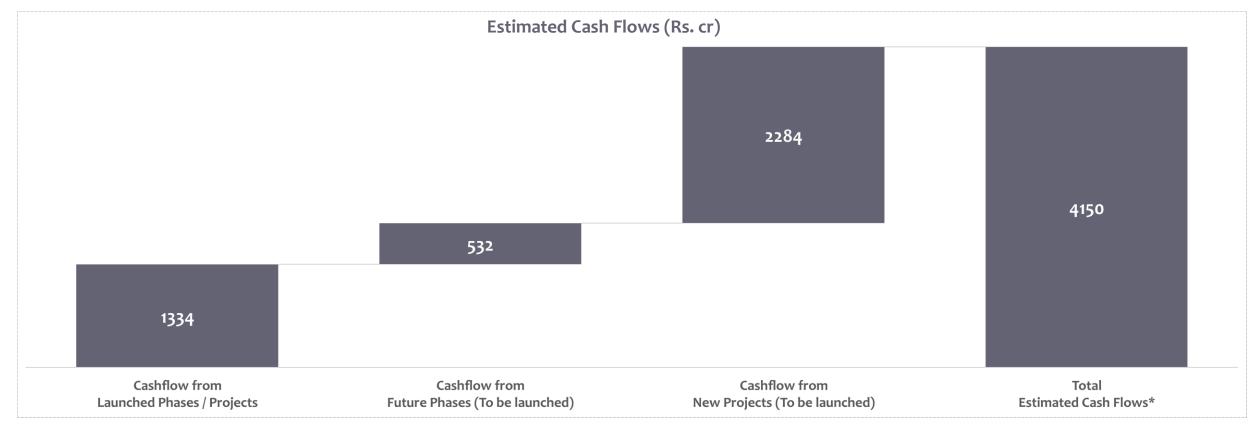
Meridian (Alibaug)



Happinest Palghar 1



MLDL RESIDENTIAL | SUSTAINABLE FUTURE CASH FLOWS



Launched Phases / Projects	Value (Rs. cr)
Sold Units & Estimated Sales ^	3827
Less: Amount Collected of Sold Units	1065
Less: Estimated Construction Cost #	1428
Net amount to be collected	1334

Future Phases (To be launched)	Value (Rs. cr)
Estimated Sales ^	1358
Less: Estimated Construction Cost #	826
Net amount to be collected	532

New Projects (To be launched)	Value (Rs. cr)
Estimated Sales ^	5521
Less: Estimated Construction Cost #	3237
Net amount to be collected	2284
Total	4150



MLDL RESIDENTIAL | ROBUST TECHNOLOGY

nPulse

- Project Life Cycle Management (Integrated with SFDC & SAP)
- Budget Management
- Schedule Management
- Resource Planning
- Quality





SAP HANA

- ERP
- Financials
- Taxation
- Budget Management
- MM & Procurement

SFDC

- Lead and Customer Management
- Demands & Collections
- Customer Communication
- Customer Connect & Feedback (MLIFE Mobile App, Menu based Chatbots)
- Reporting & Dashboards

HappiEdge (Integrated with SFDC)

Channel Partner Connect

SELL.DO & IRIS

Customer Acquisition
 (Lead & Opportunity Management, Landing Pages,
 Social Media Handles, Property Portals)



salesforce

INDEX

MLDL IC & IC **MLDL Overview** Introduction **MLDL** Residential In Detail Land Inventory MLDL IC & IC **MLDL Financials** MLDL Leadership

MLDL IC & IC | INTRODUCTION

Pioneer in this business with PAN India presence across Golden Quadrilateral and Delhi-Mumbai Industrial Corridor

Integrated Cities

MWC Chennai

- 60 kms from city, Partnership with TIDCO
- Gross Area: 1524 acres

MWC Jaipur

- 20 kms from city, Partnership with RIICO
- Company owns an IT Park named 'eVolve'
- Gross Area: 2913 acres

Industrial Clusters

Origins Chennai

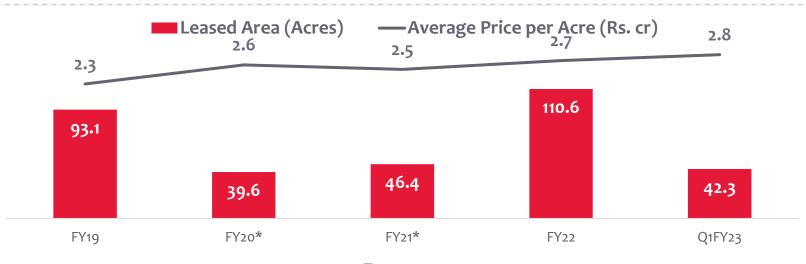
- 35 kms from city, Partnership with Sumitomo
- Gross Area: 289 acres

Origins Ahmedabad

- 75 kms from city, Partnership with IFC
- Gross Area: 340 acres

Origins Pune (Forthcoming)

- Gross Planned Area: 500 acres
- Land acquisition stage



Features







PARTNERSHIP WITH GOVERNMENT



BUSINESS SUPPORT SERVICES



PLUG 'N' PLAY
INFRASTRUCTURE



SUSTAINABLE AND SMART



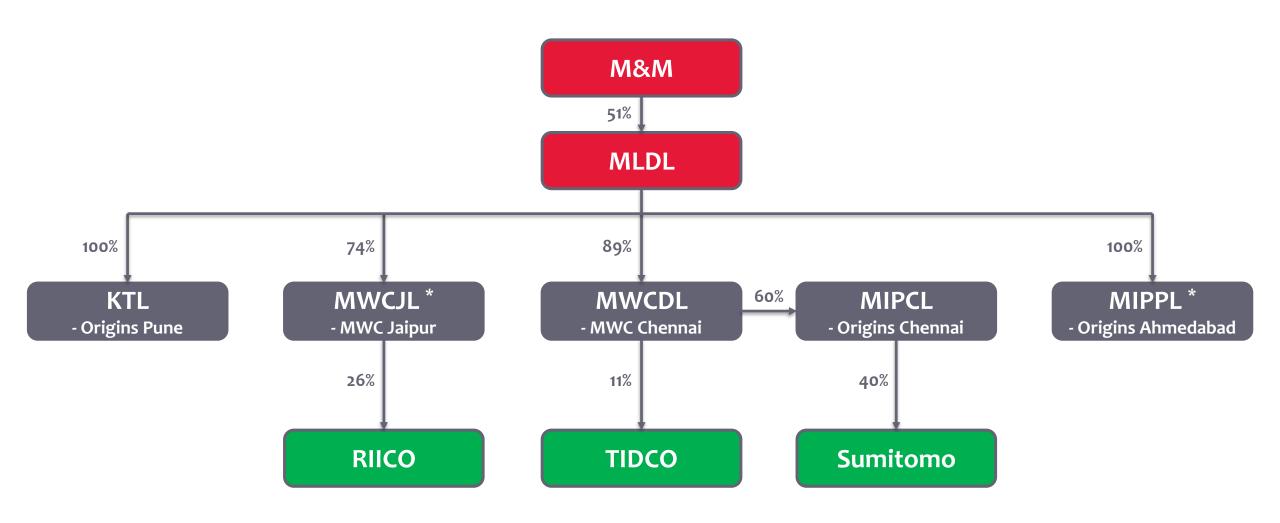
ACCESS TO SKILLED WORKFORCE



HASSLE FREE TRANSACTION

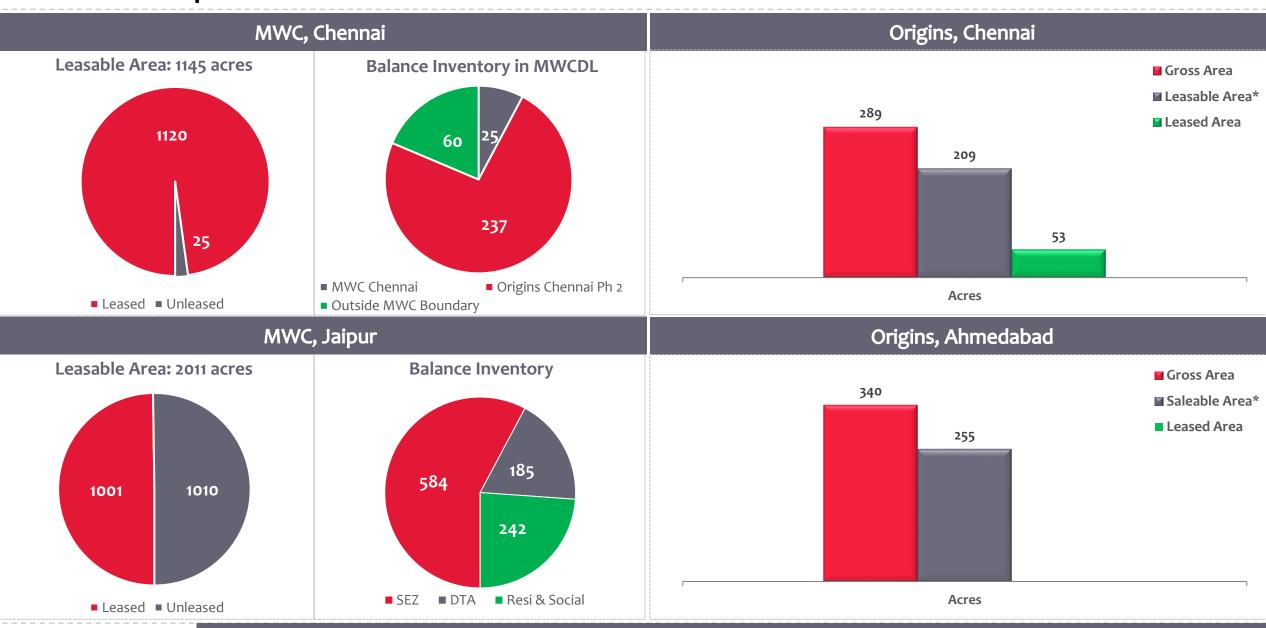


MLDL IC & IC | INTRODUCTION - STRUCTURE OVERVIEW





MLDL IC & IC | IN DETAIL

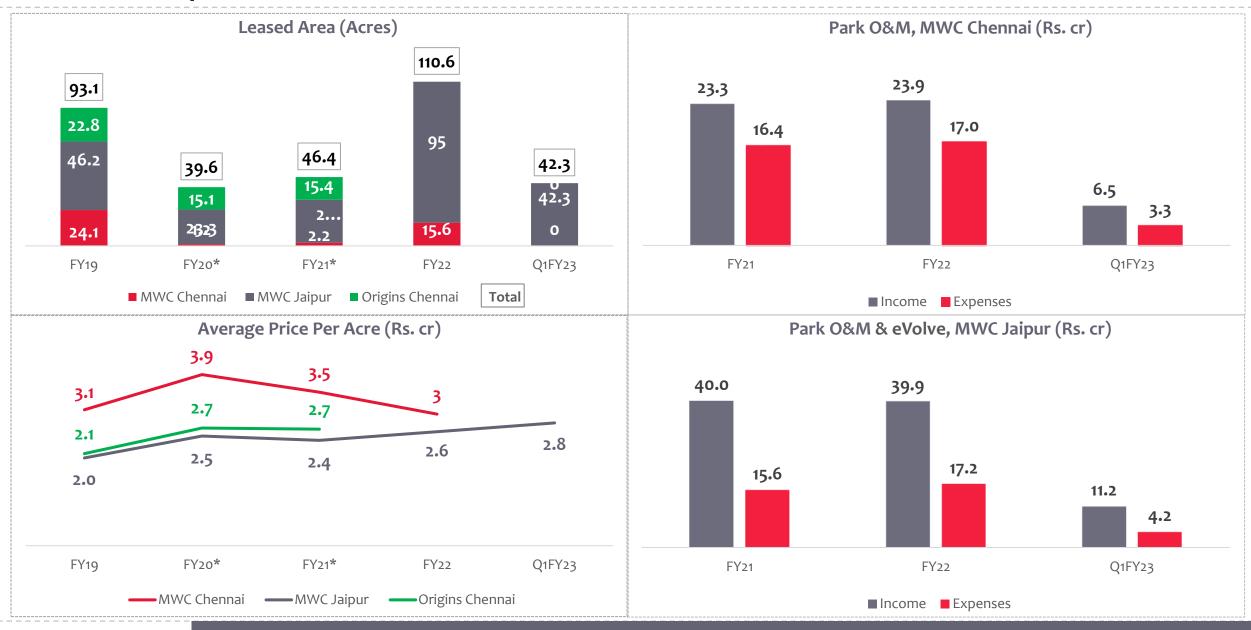


MahindraLifespaces

ORIGINS PUNE is forthcoming with gross planned area of 500 acres; currently in land acquisition stage.

26

MLDL IC & IC | DETAILS





^{*} For MWC Chennai, it does not include sales outside MWC boundaries (FY20: 3 acres, FY21: 9.2 acres)

MLDL IC & IC | MARQUEE CLIENTELE

MWC Chennai

83 customers (68 operational)































Infosys Campus







Central Avenue



Metlife



DTA Zone

MWC Jaipur

121 customers (69 operational)







Origins Chennai

7 customers (1 operational)





NISSEI

Yammar



USUI Susira



Nissei Electric



Origins Ahmedabad

NH Access



Under Construction Site



Under Construction Site





MLDL | LAND INVENTORY - ASSETS WITH DEEP VALUE

Land Name	Location	Gross Area (acres)	Development Plan #
Ghodbundar Road, Thane	MMR	68	Planned as Mixed-use Development. Under approvals.
Murud, Raigad	MMR	1291	Under study & evaluation stage.
Pune	Pune	500 *	Planned to be developed as Origins, Pune. Under land aggregation stage to ensure contiguity.
MWC Chennai (Residential Zone)	Chennai	100	25 acres land proposed to be converted for Industrial use. Balance to be monetized through residential development / plotted & outright leasing.
MWC Chennai (Outside Boundary Land)	Chennai	60	Planned as land sale.
Gummidpundi (Origins Chennai Ph 2)	Chennai	225 *	Under land aggregation stage to ensure contiguity.
TOTAL		2244	



INDEX

MLDL Financials **MLDL Overview Consolidated Results** MLDL Residential **Segment Performance** MLDL IC & IC **MLDL Financials** MLDL Leadership

MLDL FINANCIALS | CONSOLIDATED RESULTS - PROFIT & LOSS

PROFIT & LOSS STATEMENT	Q1 FY23	Q4 FY22	Q1 FY22	FY22
Income from Operations	94.6	161.8	148.2	393.6
Other Income	22.8	-6.7	6.0	14.7
Total Revenues	117.3	155.0	154.2	408.2
Operating Expenses	82.8	139.4	137.2	303.1
Employee Remuneration & Benefits	21.3	17.6	22.8	83.6
Finance Costs	1.8	1.5	1.2	6.5
Depreciation & Amortisation	2.4	2.3	1.5	6.5
Administration & Other Expenses	22.5	40.5	12.4	96.3
Total Expenditure	130.7	201.2	175.1	496.1
Exceptional Items	33.8	96.8	0.0	96.8
Profit from Ordinary Activities before Tax & Share in Net Profit / Loss of Associates	20.4	50.6	-20.9	9.0
Share in Net Profit / (Loss) of Associates	62.8	27.3	1.4	90.3
Profit from Ordinary Activities before Tax	83.3	78.0	-19.5	99.3
Less: Provision for Current Taxation	0.9	5.5	1.0	9.3
Less: Provision for Deferred Taxation	6.7	-65.2	-6.4	-71.8
Net Profit for the period	75.7	137.7	-14.0	161.7
Less: Minority Interest	0.3	0.8	-0.2	7.2
Net Profit / (Loss) after Taxes and Minority Interest	75.4	136.8	-13.9	154.5



MLDL FINANCIALS | CONSOLIDATED RESULTS - BALANCE SHEET

EQUITY & LIABILITIES	Q1 FY23	FY22
Equity Share Capital	154.5	154.5
Other Equity	1,710.1	1,634.0
Networth	1,864.6	1,788.5
Non-Controlling Interest	49•3	49.1
Financial Liabilities		
(i) Borrowings	60.1	60.1
(ii) Lease Liabilities	2.3	3.0
(iii) Other Financial Liabilities	1.8	1.8
Provisions	4.5	4.3
Deferred Tax Liabilities (Net)	-	-
Other Non-Current Liabilities	-	
Non-Current Liabilities	68.7	69.2
Financial Liabilities		
(i) Borrowings	267.2	220.4
(ii) Lease Liabilities	2.9	2.8
(iii) Trade Payables	161.2	173.3
(iv) Other Financial Liabilities	39.3	36.2
Other Current Liabitilies	802.7	670.4
Provisions	12.6	12.3
Current Tax Liabilities (Net)	15.1	15.2
Current Liabilities	1,300.9	1,130.6
Liabilities associated with Assets Held for Sale	-	-
TOTAL	3,283.6	3,037.4

ASSETS	Q1 FY23	FY22
Property, Plant and Equipment	13.2	11.8
Right of Use Assets	4.9	5.6
Capital Work-In-Progress	2.6	3.4
Investment Property	19.8	20.0
Goodwill and Other Intangible Assets	66.2	66.1
Financial Assets		
(i) Investments	681.2	622.3
(ii) Trade Receivables	-	-
(iii) Loans	4.4	4.4
(iv) Other Financial Assets	15.3	15.4
Deferred Tax Assets (Net)	72.2	78.9
Other Non Current Tax Assets	79.6	73.0
Non Current Assets	959-3	900.9
Inventories	1,726.1	1,441.9
Financial Assets		
(i) Investments	30.1	0.0
(ii) Trade Receivables	113.8	91.9
(iii) Cash and Cash Equivalents	141.0	198.4
(iv) Bank Balances other than (iii) above	30.6	27.1
(v) Loans	75.9	77.0
(vi) Other Financial Assets	15.7	51.0
Current Tax Assets (Net)	0.0	-
Other Current Assets	191.1	249.3
Current Assets	2,324.2	2,136.6
TOTAL	3,283.6	3,037.4



MLDL FINANCIALS | SEGMENT PERFORMANCE

SEGMENT RESULTS	Residential	IC & IC
SEGMENT RESULTS	Q1	FY23
Area Sold (msft) / Land Leased (acres)	o.65 msft	42.3 acres
Sales / Lease Income	602	118
Income from Operation	103	138
Other Income	23	0.4
Total Income	126	139
Cost of Sales	92	36
Gross Margins (%)	10%	74%
Less other Operating Expenses	44	6
EBIDTA (excluding Other Income)	-33	96
Less Interest and Depreciation	4	10
Add Exception Item - Gain / (Loss)	34	
Less Provision for Tax	-20	22
PAT (before Non-Controlling Interest)	39	65
PAT (after Non-Controlling Interest)	27	48
PAT Margin (%)	27%	35%
Net worth \$	1,571	884
Net Debt [#]	1	303
Net Debt to Equity Ratio	0.00	0.34

Note: Above details are provided for better understanding of the performance of Residential & Industrial business of the Company and are not prepared in accordance with any Accounting Standards. The financial figures are not prepared or reviewed by independent auditor. Due care has been taken in compilation of the same by Management.



INDEX

MLDL Leadership **MLDL Overview** Management **MLDL** Residential **Directors** MLDL IC & IC MLDL Financials **MLDL** Leadership

MLDL LEADERSHIP | MANAGEMENT





















MLDL LEADERSHIP | DIRECTORS



Mr. Arun Nanda (Chairman)

- Holds degree in Law, FCA & FCS
- Chairman of Mahindra Holidays & Resorts
- Chairman Emeritus of Indo-French Chamber of Commerce and Industry
- Former Chairman of CII Western Region
- Associated with the Group for over 45 years
- Honoured 'Knight of National Order of Legion of Honour' by President of French Republic.



Ms. Asha Kharga (Non-Executive, Non-Independent Director)

- MBA in Marketing from Mumbai University
- Chief Customer & Brand Officer, M&M Ltd
- Recognised as India's Top 20 Most Influential Women in Marketing & Advertising, by Business World



Mr. Arvind Subramanian (MD & CEO)

- B.Tech, from IIT, Madras and MBA from IIM, Ahmedabad
- Joined Mahindra Group as Chief Executive Officer of Mahindra Happinest in 2018
- Frequent speaker at industry events and conferences, has authored several op-eds, articles and reports on 'Digital India', the 'Next Billion Consumers' and 'Future of Real Estate'



Mr. Ameet Hariani (Non-Executive, Independent Director)

- Holds master's degree in Law from the Mumbai University
- Director of Capricon Realty, Batliboi Ltd. and Ras Resorts.
- Member of Bombay Incorporated Law Society; Law Society of England & Wales; Law Society of Singapore; Bar Council of Maharashtra; Bombay Bar Association.



Dr. Anish Shah (Non-Executive, Non Independent Director)

- Ph.D. Carnegie Mellon's Tepper Business School, Masters degree from Carnegie Mellon and MBA - IIM-Ahmedabad
- Managing Director and CEO, Mahindra & Mahindra Ltd.
- Former President and Chief Executive Officer of GE Capital India



Ms. Amrita Chowdhury
(Non-Executive, Independent Director)

- B.Tech. IIT Kanpur, MS UC Berkeley, MBA - Carnegie Mellon - Tepper Business School
- Director of Gaia, an Urban Tech firm providing insights-as-a-service for Smart Sites and Smart Cities.
- Holds 7 US patents for semi-conductor manufacturing. Author of two books.





Mahindra Lifespace Developers Limited CIN L45200MH1999PLC118949 5th Floor, Mahindra Towers, Worli, Mumbai - 400 018. Tel: 022 6747 8600/6747 8601 | Fax: 022 2497 5084

GLOSSARY

Classification of projects is as under:

- **a. Completed:** projects where construction has been completed and occupancy certificates have been granted by the relevant authorities
- b. Ongoing: projects where (i) all title or development rights, or other interest in the land is held either directly or indirectly by the Company/subsidiaries of the Company/joint ventures of the Company/consolidated partnership firms of the Company; (ii) if required, all land for the project has been converted for the intended use; (iii) the requisite approvals for commencement of construction have been obtained
- c. Forthcoming: projects in respect of which (i) all title or development rights or other interest in the land is held either directly or indirectly by the Company/subsidiaries Company/joint ventures of Company/consolidated partnership firms of the Company; (ii) if required, applications have been made for conversion of use for the land for the (iii) preliminary intended use: management development plans are in place; and (iv) architects have been identified
- d. Land inventory: land in which any of the Company/subsidiaries of the Company/joint ventures of the Company/consolidated partnership firms of the Company hold interest, but on which there is no planned development as of the date hereof

CDP	Climate Disclosure Project
DTA	Domestic Tariff Area
GRESB	Global Real Estate Sustainability Benchmark
GRI	Global Report Initiative
IC & IC	Integrated Cities & Industrial Clusters
IFC	International Finance Corporation
IND AS	Indian Accounting Standards
KTL	Knowledge Township Limited
M&M	Mahindra & Mahindra Limited
MBDL	Mahindra Bloomdale Developers Limited
MHDL	Mahindra Happinest Developers Limited
MHPL	Mahindra Homes Private Limited
MIPCL	Mahindra Industrial Park Chennai Limited
MIPPL	Mahindra Industrial Park Private Limited

MITL	Mahindra Integrated Township Limited
MLDL	Mahindra Lifespace Developers Limited
MMR	Mumbai Metropolitan Region
MRDL	Mahindra Residential Developers Limited
MSFT	Million Square Feet
MWC	Mahindra World City
MWCDL	Mahindra World City Developers Limited
MWCJL	Mahindra World City (Jaipur) Limited
NCR	National Capital Region
RIICO	Rajasthan State Industrial Development & Investment Corporation Ltd.
SBTi	Science Based Target Initiative
SEZ	Special Economic Zone
TCFD	Task Force on Climate related Financial Disclosure
TIDCO	Tamil Nadu Industrial Development Corporation Ltd.