

**KEC INTERNATIONAL LTD.** 

RPG House 463, Dr. Annie Besant Road Worli, Mumbai 400030, India +91 22 66670200 www.kecrpg.com

May 29, 2020

**National Stock Exchange of India Limited** 

Exchange Plaza, Bandra Kurla Complex Bandra (East), Mumbai 400 051

**Symbol: KEC** 

**BSE Limited** 

Phiroze Jeejeebhoy Towers

Dalal Street, Fort, Mumbai – 400 001

Script Codes

**Equity: 532714** 

Debt : 955189, 955190 CP : 718532, 718717

Dear Sir/Madam,

Ref: Regulation 30 of SEBI (Listing Obligations and Disclosures Requirements)
Regulations, 2015

Subject: Press Release and Investor Presentation - Financial Result

Please find enclosed herewith a copy of the press release and Investor Presentation on the Financial Results of the Company for the quarter and financial year ended on March 31, 2020.

The above is for your information and records.

Thanking you,

Yours sincerely,

For KEC International Limited

Amit Kumar Gupta
Company Secretary & Compliance Officer

Encl: as above



**KEC INTERNATIONAL LTD.** 

RPG House 463, Dr. Annie Besant Road Worli, Mumbai 400030, India +91 22 66670200 www.kecrpg.com

### Financial Performance for Q4 and year ended March 31, 2020

### **KEC delivers strong FY20 Performance with PAT growth of 14%**

# FY20 Revenue growth of 9% FY20 EBITDA growth of 7% Robust Order Book + L1 of over Rs. 24,000 crore

**Mumbai, May 29, 2020**: KEC International Ltd., a global infrastructure EPC major and an RPG Group Company, today announced its results for the fourth quarter (Q4 FY20) and year (FY20) ended March 31, 2020.

### **Consolidated Financial Performance:**

### FY20 v/s FY19

REVENUE - Rs. 11,965 crore against Rs. 11,001 crore

EBITDA - Rs. 1,234 crore against Rs. 1,150 crore

EBITDA Margin - 10.3% against 10.5%

PROFIT BEFORE TAX - Rs. 790 crore against Rs. 757 crore

PROFIT AFTER TAX - Rs. 566 crore against Rs. 496 crore

#### Q4 FY20 v/s Q4 FY19

### Performance reflects impact of COVID-19 disruption

**REVENUE** - Rs. 3,671 crore against Rs. 3,841 crore

EBITDA - Rs. 371 crore against Rs. 399 crore

EBITDA Margin - 10.1% against 10.4%

PROFIT BEFORE TAX - Rs. 269 crore against Rs. 302 crore

PROFIT AFTER TAX - Rs. 193 crore against Rs. 199 crore





**Mr. Vimal Kejriwal, MD & CEO, KEC International Ltd. commented**, "We are pleased that we have ended the year with growth both in terms of Revenue and Profitability, amidst unprecedented times. Our geographical and business portfolio diversification is paying off well in the current environment. Railways and our core T&D business have been the primary growth drivers this year.

With the new orders announced last week, our year end order book along with current L1 pipeline stands at over Rs. 24,000 crore. Our robust and well diversified order book gives us confidence of delivering a strong performance in FY21."

### **About KEC International Limited**

KEC International is a global infrastructure Engineering, Procurement and Construction (EPC) major. It has presence in the verticals of Power Transmission and Distribution, Railways, Civil, Solar, Smart Infrastructure and Cables. The Company is currently executing infrastructure projects in over 30 countries and has a footprint in 100+ countries (includes EPC & Supply). It is the flagship Company of the RPG Group.

#### **About RPG Enterprises**

RPG Enterprises, established in 1979, is one of India's fastest growing business groups with a turnover of US\$ 4 Billion. The group has diverse business interests in the areas of Infrastructure, Tyres, Pharma, IT and Specialty as well as in emerging innovation led technology businesses.








## **KEC International Limited**

Investor Presentation – Q4 FY20

29th May 2020











Power T & D

**Railways** 

Solar

Civil

**Smart Infra** 

**Cables** 





### **Disclaimer**

This presentation may include statements which may constitute forward-looking statements. All statements that address expectations or projections about the future, including, but not limited to, statements about the strategy for growth, business development, market position, expenditures, and financial results, are forward looking statements. Forward looking statements are based on certain assumptions and expectations of future events and involves known and unknown risks, uncertainties and other factors. The Company cannot guarantee that these assumptions and expectations are accurate or exhaustive or will be realised. The actual results, performance or achievements, could thus differ materially from those projected in any such forward-looking statements. No obligation is assumed by the Company to update the forward-looking statements contained herein.

The information contained in these materials has not been independently verified. None of the Company, its Directors, Promoter or affiliates, nor any of its or their respective employees, advisers or representatives or any other person accepts any responsibility or liability whatsoever, whether arising in tort, contract or otherwise, for any errors, omissions or inaccuracies in such information or opinions or for any loss, cost or damage suffered or incurred howsoever arising, directly or indirectly, from any use of this document or its contents or otherwise in connection with this document, and makes no representation or warranty, express or implied, for the contents of this document including its accuracy, fairness, completeness or verification or for any other statement made or purported to be made by any of them, or on behalf of them, and nothing in this document or at this presentation shall be relied upon as a promise or representation in this respect, whether as to the past or the future. The information and opinions contained in this presentation are current, and if not stated otherwise, as of the date of this presentation. The Company relies on information obtained from sources believed to be reliable but does not guarantee its accuracy or completeness. The Company undertake no obligation to update or revise any information or the opinions expressed in this presentation as a result of new information, future events or otherwise. Any opinions or information expressed in this presentation are subject to change without notice.

This presentation does not constitute or form part of any offer or invitation or inducement to sell or issue, or any solicitation of any offer to purchase or subscribe for, any securities of KEC International Limited (the "Company"), nor shall it or any part of it or the fact of its distribution form the basis of, or be relied on in connection with, any contract or commitment or to be relied in connection with an investment decision in relation to the securities of the Company therefore any person/ party intending to provide finance / invest in the shares/businesses of the Company shall do so after seeking their own professional advice and after carrying out their own due diligence procedure to ensure that they are making an informed decision. Neither the delivery of this document nor any further discussions by the Company with any of the recipients shall, under any circumstances, create any implication that there has been no change in the affairs of the Company since that date. This presentation is strictly confidential and may not be copied or disseminated, in whole or in part, and in any manner or for any purpose. No person is authorized to give any information or to make any representation not contained in or inconsistent with this presentation and if given or made, such information or representation must not be relied upon as having been authorized by any person. Failure to comply with this restriction may constitute a violation of the applicable securities laws. The distribution of this document in certain jurisdictions may be restricted by law and persons into whose possession this presentation comes should inform themselves about and observe any such restrictions. By participating in this presentation or by accepting any copy of the slides presented, you agree to be bound by the foregoing limitations.





## **Key Financial Highlights**

- Revenue for FY20 stands at Rs. 11,965 Cr Growth of 9%
  - Railways and T&D are the key growth drivers
  - Revenue for Q4 FY20 at Rs. 3,671 Marginal degrowth due to COVID disruption
- EBITDA Margin at 10.3% in FY20 and 10.1% in Q4 FY20
- **PBT Margin** at 6.6% in FY20 and 7.3% in Q4 FY20
- **PAT Margin** at 4.7% in FY20 and 5.3% in Q4 FY20
- ☐ Interest cost Reduced in absolute terms as well as % to sales for FY20 as well as Q4 FY20
- Order Intake of Rs. 11,331 Cr in FY20 and Rs. 2,765 Cr in Q4 FY20
- ☐ Robust Order book + L1 Pipeline of over Rs. 24,000 Cr





## **Profit & Loss Highlights (Consolidated)**

(₹ crore)

Particulars	FY20	FY19	Growth (Y-o-Y)
Revenues	11,965	11,001	9%
EBITDA	1,234	1,150	7%
EBITDA Margins	<i>10.3%</i>	10.5%	
(+) Other Income	11	23	
(-) Depreciation	147	117	
(-) Interest	308	312	-1%
Interest as % to sales	2.6%	2.8%	
PBT	790	757	4%
PBT Margins	6.6%	6.9%	
Тах	225	261	
Tax Rate %	28.4%	34.5%	
PAT	566	496	14%
PAT Margins	4.7%	4.5%	

Q4 FY20	Q4 FY19	Growth Y-o-Y)
3,671	3,841	-4%
371	399	-7%
10.1%	10.4%	
3	6	
39	26	
65	85	-23%
1.8%	2.2%	
269	302	-11%
7.3%	7.9%	
76	103	
28.3%	34.2%	
193	199	-3%
5.3%	<b>5.2</b> %	





## **Businesswise Revenue Performance**

(₹ crore)

<b>Business Verticals</b>	FY20	FY19	Growth (Y-o-Y)
T&D:	8,175	7,306	12%
- T&D (KEC)	6,636	6,338	5%
- SAE Towers	1,539	967	59%
Non T&D:	4,032	3,940	2%
- Railways	2,551	1,918	33%
- Civil	376	498	-24%
- Cables	979	1,183	-17%
- Others #	126	342	-63%
Inter SBU:	(242)	(245)	-1%
<b>Total Net Sales</b>	11,965	11,001	9%
T&D Share	66%	64%	
Non T&D Share	34%	36%	

		(Kubie)
Q4 FY20	Q4 FY19	Growth (Y-o-Y)
2,462	2,752	-11%
2,018	2,434	-17%
444	319	39%
1,281	1,177	9%
861	633	36%
172	163	5%
217	349	-38%
32	32	-3%
(72)	(88)	-18%
3,671	3,841	-4%
65%	69%	
35%	31%	
33/0	J 170	

#Others include Solar and Smart Infra





## **Borrowings & Working Capital**

(₹ crore)

Particulars	31-Mar-20	31-Mar-19	Increase/ (Decrease)
I) Net Debt	2,216	1,569	647
II) Interest Bearing Acceptances	1,111	1,199	(88)
Total (I + II)	3,327	2,768	559

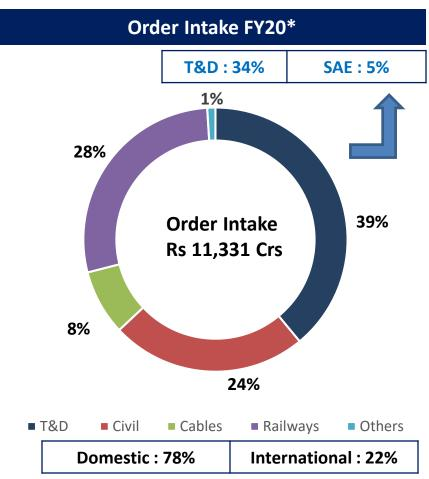
31-Dec-19	Increase/ (Decrease)
2,422	(206)
920	191
3,342	(15)

- Average Borrowing level has been brought down to ~Rs. 2,600 Cr for the full year against ~Rs. 3,100 Cr last year. Some of the key initiatives contributing to the same include:
  - Special focus on collection of Receivables especially in Saudi
  - Expedited commercial closure of projects
- Net Working Capital (NWC) stands at 119 days as on 31<sup>st</sup> Mar'20 An improvement of 9 days vis a vis 31<sup>st</sup> Dec '19

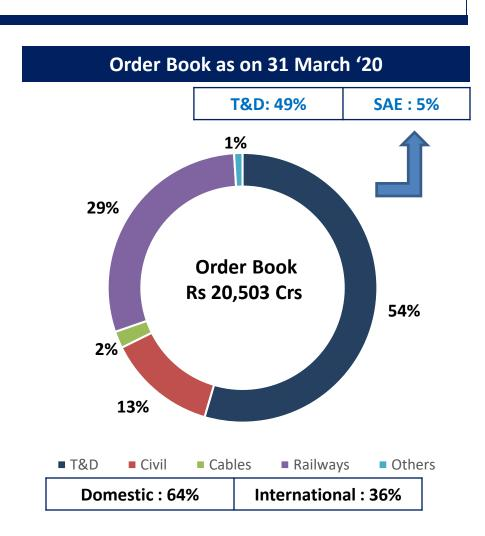




### **Order Intake & Order Book**



\*Order intake of Rs. 739 Cr received in YTD FY21 not included above







## THANK YOU



















Follow us on:







Registered Office

RPG House, 463, Dr. Annie Besant Road, Worli, Mumbai - 400 030.

Phone: +91-22-6667 0200

Email: kecindia@kecrpg.com

www.kecrpg.com