

Fortis Healthcare Limited

Tower-A, Unitech Business Park, Block-F, South City 1, Sector – 41, Gurgaon,

Haryana - 122 001 (India)

Tel : 0124 492 1033 Fax : 0124 492 1041

Emergency: 105010

Email : secretarial@fortishealthcare.com

Website : www.fortishealthcare.com

February 14, 2020

The National Stock Exchange of India Ltd.
Corporate Communications Department
"Exchange Plaza", 5th Floor, Bandra-Kurla
Complex, Bandra (East), Mumbai – 400051

Corporate Services Department Phiroze Jeejeebhoy Towers Dalal Street, Mumbai – 400 001

BSE Limited

Scrip Symbol: FORTIS Scrip Code:532843

Sub: Investor Presentation

Dear Sir(s),

FHL/SEC / 2019-20

Please find enclosed Investor Presentation for the financial results of the Company for the quarter and period ended on December 31, 2019.

This is for your information and records please.

Thanking you,
Yours faithfully,
For Fortis Healthcare Limited

Sumit Goel Company Secretary F6661

Regd. Office: Fortis Hospital, Sector 62, Phase – VIII, Mohali – 160062 Tel: 0172-5096001, Fax: 0172-5096221, CIN: L85110PB1996PLC045933



Fortis Healthcare Limited



Earnings Presentation – Q3 & 9M FY2020











Disclaimer

This presentation may not be copied, published, distributed or transmitted. The presentation has been prepared solely by the company.

Any reference in this presentation to "Fortis Healthcare Limited" shall mean, collectively, the Company and its subsidiaries. This presentation has been prepared for informational purposes only. This presentation does not constitute a prospectus, offering circular or offering memorandum and is not an offer or invitation to buy or sell any securities, nor shall part, or all, of this presentation form the basis of, or be relied on in connection with, any contract or investment decision in relation to any securities. Furthermore, this presentation is not and should not be construed as an offer or a solicitation of an offer to buy securities of the company for sale in the United States, India or any other jurisdiction.

Securities may not be offered or sold in the United States absent registration or an exemption from registration. Any public offering in the United States may be made only by means of an offering document that may be obtained from the Company and that will contain detailed information about the Company and its management, as well as financial statements. Any offer or sale of securities in a given jurisdiction is subject to the applicable laws of that jurisdiction.

This presentation contains forward-looking statements based on the currently held beliefs and assumptions of the management of the Company, which are expressed in good faith and, in their opinion, reasonable. Forward-looking statements involve known and unknown risks, uncertainties and other factors, which may cause the actual results, financial condition, performance, or achievements of the Company or industry results, to differ materially from the results, financial condition, performance or achievements expressed or implied by such forward-looking statements. Given these risks, uncertainties and other factors, recipients of this presentation are cautioned not to place undue reliance on these forward-looking statements.

The Company assumes no responsibility to publicly amend, modify or revise any forward-looking statements, on the basis of any subsequent development, information or events, or otherwise. Unless otherwise stated in this presentation, the information contained herein is based on management information and estimates. The information contained herein is subject to change without notice and past performance is not indicative of future results. The Company may alter, modify or otherwise change in any manner the content of this presentation, without obligation to notify any person of such revision or changes.

By attending or assessing this presentation you acknowledge that you will be solely responsible for your own assessment of the market and the market position of the Company and that you will conduct your own analysis and be solely responsible for forming your own view of the potential future performance of the business of the Company.

Neither the delivery of this presentation nor any further discussions of the Company with any of the recipients shall, under any circumstances, create any implication that there has been no change in the affairs of the Company since that date.

Agenda

- 1. Key Business Highlights Hospitals and Diagnostics
- 2. Performance Review Hospitals Business
- 3. Performance Review Diagnostics Business
- 4. Appendix



1. Key Business Highlights



Consolidated Reported Earnings Summary – Q3FY20

- Consolidated Revenues for Q3 grew 6% to reach INR 1,168.9 Crs. Consolidated EBITDA** for Q3 increased 2x to INR 161.9 Crs.
 - Hospital business revenues stood at INR 953.5 Crs, a growth of 7.3%
 - The hospital business EBITDA** was at INR 133.8 Crs vs an EBITDA of INR 41.4 Crs in Q3FY19.
 - Diagnostic business revenues (Gross) were at INR 249.4 Crs, + 2.8%
 - The diagnostic business EBITDA** stood at INR 39.8 Crs versus INR 39.6 Crs in Q3 FY19.
- PBT for the quarter stood at INR 48.2 Crs versus a loss of INR 200.5 Crs in Q3 FY19.
- The company reported a net loss for the quarter at INR 76.3 Crs*. This compares with a net loss of INR 197 Crs in Q3 FY19.

^{*} In Q3, the Company on a conservative basis has chosen to derecognize net deferred tax asset (DTA) amounting to INR 102 Crs in certain entities. This non-cash adjustment has been reflected in the company's tax charge impacting profitability and would be reassessed at each time period.

^{**}Includes the impact on account of adoption of new accounting standard on leases w.e.f. April 1, 2019. EBITDA includes other income, forex and exceptional/one off expenses.

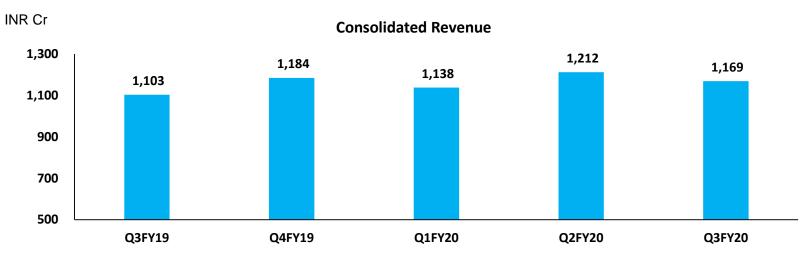
Consolidated Reported Earnings Summary – 9MFY20

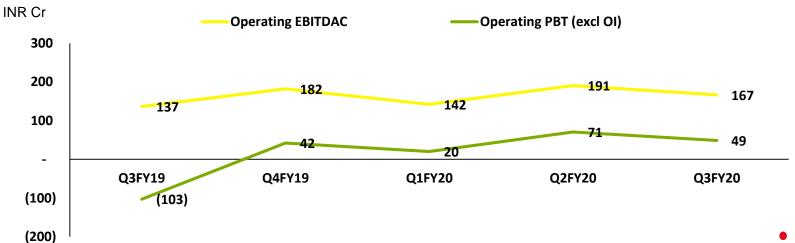
- Consolidated Revenues for 9MFY20 grew 7.1% to reach INR 3,519.4 Crs. Consolidated EBITDA** for 9MFY20 increased 2.7x to INR 518 Crs.
 - Hospital business revenues stood at INR 2,838.8 Crs, a growth of 8.8%
 - The hospital business EBITDA** margins stood at 13.1% versus 1.8% in 9MFY19.
 - Diagnostic business revenues (Gross) were at INR 784.4 Crs, + 3.3%
 - The diagnostics business EBITDA** margins stood at 20.9% versus 18.2% in 9MFY19.
- PBT for 9M FY20 stood at INR 230.2 Crs versus a loss of INR 443.9 Crs in the corresponding previous period.
- Reported Net Profit (PATMI) stood at INR 102.5 Crs. This compares to a loss of INR 434.5 Crs for 9MFY19.



^{**}Includes the impact on account of adoption of new accounting standard on leases w.e.f. April 1, 2019. EBITDA includes other income, forex and exceptional/one off expenses. .

Consolidated Operating Earnings Summary







Operating Performance – Hospital Business

INR Cr	Q3FY19	Q3FY20	% QoQ	9MFY19	9MFY20	% Change
Revenue	889.0	953.5	7.3%	2,608.5	2,838.8	8.8%
EBITDAC	109.7	133.8	21.9%	248.2	371.4	49.7%
EBITDAC %	12.3%	14.0%		9.5%	13.1%	
Adjustments						
Other Income (incl Fx)	40.4	8.6		67.5	31.1	
Exceptional Item^	(30.3)	(1.3)		(48.3)	(7.3)	
Operating EBITDAC	99.7	126.5	26.9%	229.0	347.6	51.8%
Operating EBITDAC Margin	11.2%	13.3%		8.8%	12.2%	

[^] Exceptional items in Q3 FY19 include one off expenses largely related to deal related, transaction and legal expenses. The BT fees for Q3FY19 and for 9MFY19 was INR 68.3 Cr & INR 200.7 Cr respectively.



Operating Performance – Diagnostic Business

INR Cr	Q3FY19	Q3FY20	% QoQ	9MFY19	9MFY20	% Change
Net Revenue (net of inter-company)	209.2	214.6	2.6%	660.3	679.4	2.9%
EBITDA	39.6	39.8	0.5%	138.4	163.6	18.2%
EBITDA %	18.9%	18.5%		21.0%	24.1%	
Adjustments						
Other Income (incl Fx)	2.8	6.3		7.1	12.5	
Exceptional Item	-	(8.4)		-	(8.4)	
Operating EBITDA	36.8	41.9	14.0%	131.3	159.5	21.5%
Operating EBITDA Margin	17.6%	19.6%		19.9%	23.5%	

[^] Exceptional items in Q3 FY20 include one off expense / provision related to a VAT charge in SRL Dubai.



Balance Sheet – December 31, 2019

Balance Sheet (INR Cr)	Sept 30, 2019	Dec 31, 2019
Shareholder's Equity	7,313	7,262
Debt	1,261	1,357
Lease Liabilities (Ind AS 116)*	232	231
Total Capital Employed	8,806	8,850
Net Fixed Assets (includes CWIP)	5,307	5,279
Goodwill	3,721	3,721
Investments	155	170
Cash and Cash Equivalents	299	351
Net Other Assets	(676)	(671)
Total Assets	8,806	8,850
Net Debt / (cash)	1,194	1,237
Net Debt to Equity	0.16x	0.17x

^{*}Pertains to lease liability on account of adoption of new accounting standard on leases w.e.f. April 1, 2019. Net debt assumes lease liabilities as part of overall debt.

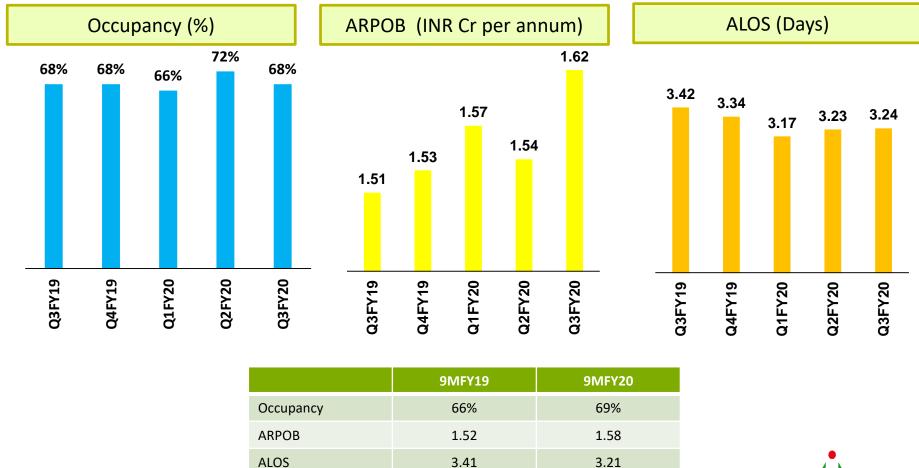


2. Performance Review – Hospitals Business



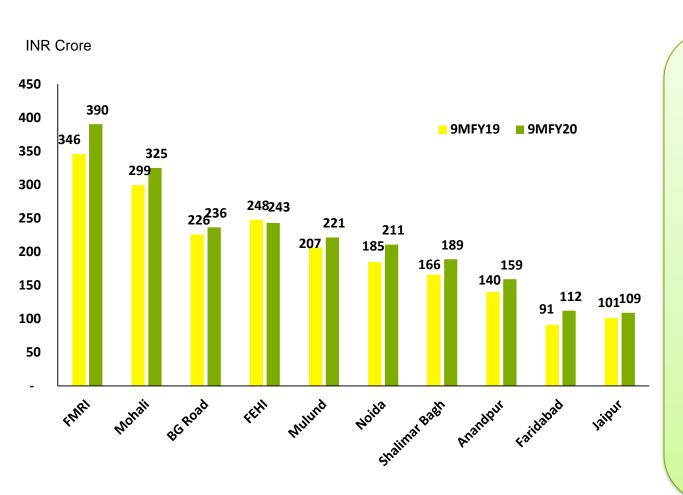
Key Performance Metrics – Hospitals Business

Consistent improvement in all operating parameters





Key Hospitals Performance



- International patient revenue at INR 102 Cr, 10.7% of the hospital business revenue
- Key Hospitals revenue growth (over Q3 FY19)
 - Noida +15%
 - Faridabad +24%
 - Anandapur +11%
 - FMRI +8%
 - BG Road +8%
- Key hospitals that witnessed operating profitability growth over Q3FY19 are FMRI, BG Road, Noida, Faridabad and Anandapur



Hospitals Margin Matrix - 9MFY20

EBITDA	No of Facilities	Revenue contribution	Operational beds	ARPOB (INR Cr)	Occupancy
>25%	1	2%	60	1.44	74%
20% - 25%	2	12%	396	1.63	74%
15% - 20%	5	36%	1,050	1.90	71%
10% - 15%	4	19%	693	1.47	72%
<10%	12	31%	1,408	1.33	64%
Total/Average	24	100%	3,607	1.62	68%

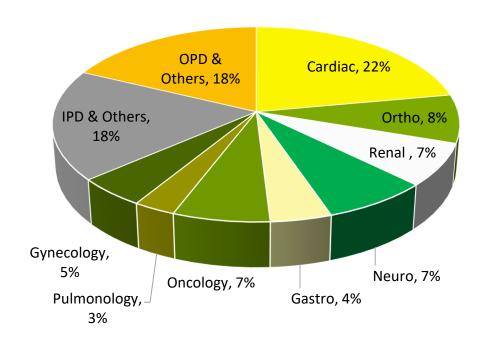
• EBITDA margins are prior to corporate cost allocation

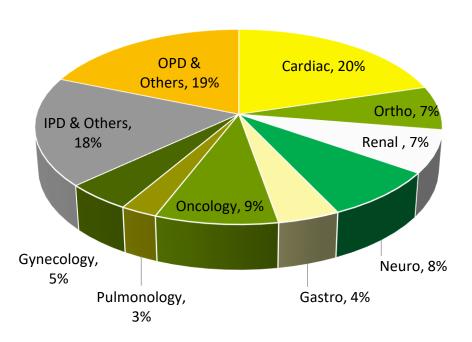


Specialty Mix – Q3 FY20

Q3FY19

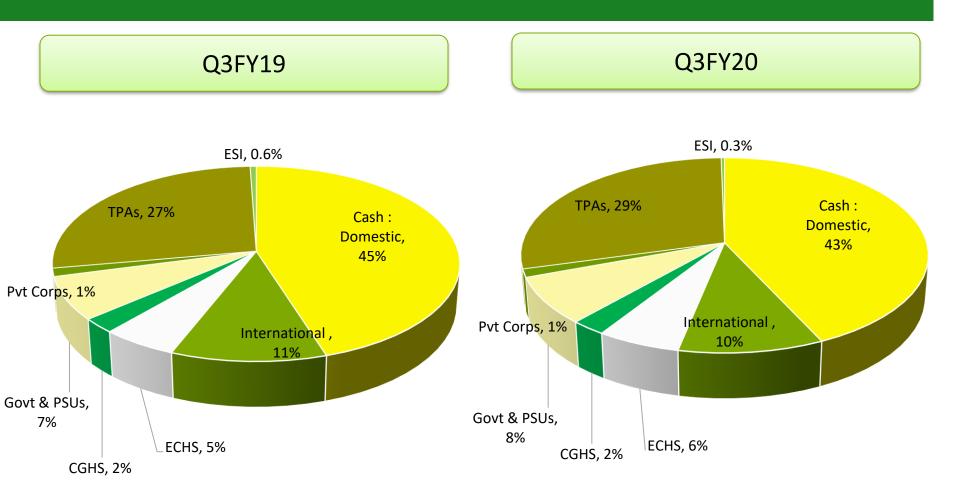
Q3FY20







Payor Mix – Q3 FY20





Key Initiatives / milestones – Q3 FY20

- ➤ Fortis Hospital, BG road, launched a state of the art Cancer Institute. The 200-bed institute offers comprehensive cancer care under one roof. Services available at the institute include advanced surgical oncology, robotic cancer surgery, medical oncology, radiation oncology, haemato oncology, neuro oncology, uro oncology, nuclear medicine, psycho oncology, onco-pathology, interventional radiology, palliative and rehabilitative care among others.
- Fortis Flt Lt Rajan Dhall Hospital, Vasant Kunj, New Delhi, has launched a dedicated unit for Parkinson's disease. The clinic provides deep brain stimulation, physiotherapy, administration of apomorphine (injection and pump) and counselling services for those suffering from Parkinson's.
- ➤ Fortis Escorts Hospital, Faridabad, inaugurated a state-of-the-art and next generation Cath Lab and a comprehensive Mother & Child wing.
- Fortis Hospital, Mohali, earns the JCI Gold Seal for the fifth consecutive time. The Joint Commission International (JCI) is a USA based organisation that accredits more than 20,000 healthcare providers and inspires them to excel in providing safe and effective healthcare.
- The Nursing teams at **FMRI, Gurugram, Fortis Hospital, Vasant Kunj and Fortis Hospital, Shalimar Bagh**, have been honoured with the NABH Nursing Excellence Certificate for the second consecutive year.

Clinical Excellence and Awards & Accolades – Q3 FY20

The Liver Transplant team at Fortis Mulund successfully conducted a liver transplant on an infant from Chhattisgarh weighing just 5.5 kgs. This was the first paediatric liver transplant surgery at the hospital and is a landmark achievement.

Fortis Hospital, Mohali, has been honoured with the 'The National Award for Excellence in Energy Management, 2019' instituted by the Confederation of Indian Industry (CII)

The Nursing Team of Fortis Escorts Heart Institute, Okhla Road, New Delhi, has been honoured with the National Accreditation Board for Hospitals and Healthcare Providers (NABH) Nursing Excellence Certificate for the second consecutive year.

In a first, Fortis Hospital, Ludhiana, has performed a challenging Transcatheter Aortic Valve Replacement (TAVR) procedure for an elderly heart failure patient. With this, the hospital became one of the first hospitals in the region to have successfully conducted this procedure.

Fortis Hospital, Nagarbhavi, Bengaluru, has received the National Accreditation Board for Hospitals & Healthcare Providers (NABH) Nursing Excellence re-accreditation.

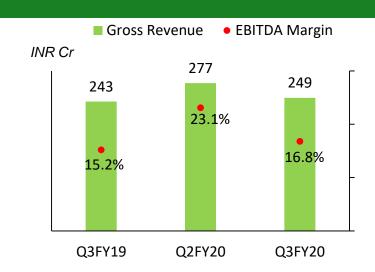
In a big win, Fortis Healthcare has bagged 10 awards in various categories at the FICCI Medical Travel Value Awards 2019. The awards have been instituted by the FICCI, and were presented on the sidelines of the Advantage Health Care India - 2019 Summit, held at Greater Noida near New Delhi.

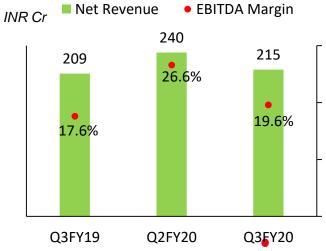
3. Performance Review – Diagnostics Business



Diagnostics Business – Q3 FY20

- ➤ Gross Operating revenue at INR 249 Cr, +2.8% (like for like growth ~3.6%);
- Operating EBITDA margin basis gross revenue stood at 16.8% vs 15.2% in Q3FY19
- Lower patient footfall in December mainly in North and Central India region due to severe cold impacted revenue growth as well as the operating profitability
- > SRL conducted approximately 7.5 Mn tests during Q3FY20, a growth of 1.8% (excluding JVs).
- Focus continues to be on enhancing customer accessibility through retail expansion, both on B2B & B2C business segments & specific diseases portfolio.





Diagnostics Business – Q3 FY20

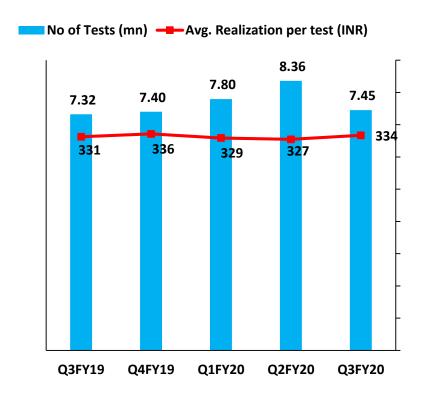
- Contribution to revenue from Direct Clients and Hospitals increased to 19% and 23% respectively (versus 17% and 21% in Q3FY19 respectively).
- Successful addition of 194 collection centers in Q3FY20 to improve retail presence
- ➤ B2C segment which includes collections centers, Pathology Walk-Ins and Home collections has registered positive growth in Q3.
- ➤ B2B segment has shown a temporary reduction in revenue growth which is a short-term phenomenon and should recover in couple of quarters
- Initiated Automation in Biochemistry and Cytogenetics department in both Mumbai and Goregaon Reference Labs reducing TAT and improving accuracy

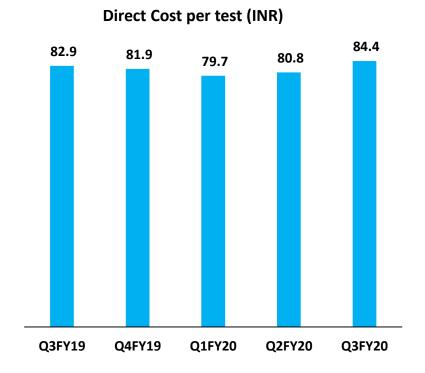


Key Performance Metrics

Number of Tests and Average Realizations*

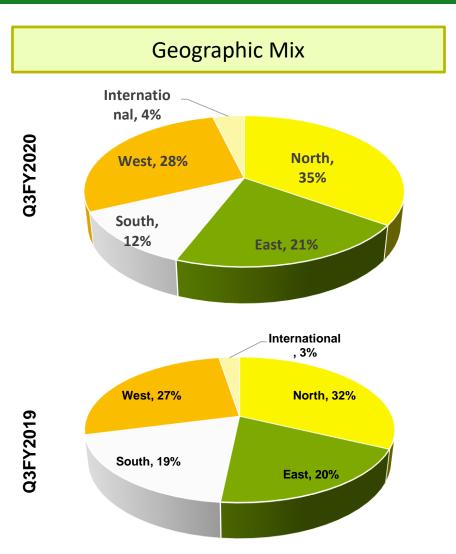
Direct Cost per test

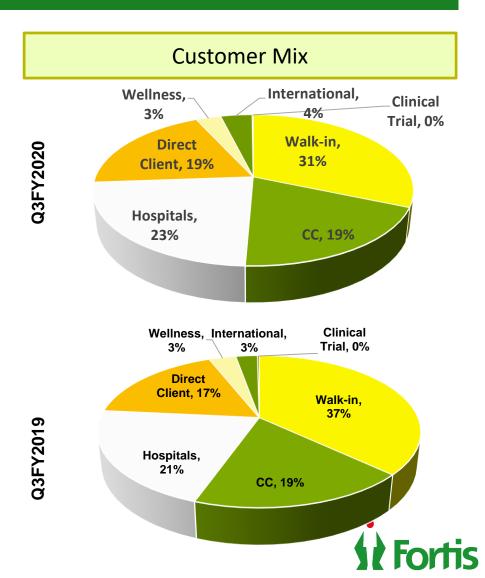






Revenue Mix





4. Appendix



Group Consolidated P&L – Q3 FY20

	Q3FY19	Q2FY20^^	Q3FY20^^	% QoQ
Particulars Particulars	(Rs Cr.)	(Rs Cr.)	(Rs Cr.)	// L OZ
Operating Revenue	1,103.3	1,212.2	1,168.9	6.0%
Operating EBITDAC*	136.6	190.6	166.6	22.0%
Operating EBITDAC margin	12.4%	15.7%	14.3%	
Net BT Costs	68.3	-	-	
Operating EBITDA	68.3	190.6	166.6	144.1%
Operating EBITDA margin	6.2%	15.7%	14.3%	
Other Income	45.3	4.7	7.0	
EBITDA	113.6	195.3	173.7	52.9%
Finance Costs	111.0	49.2	48.0	
Depreciation & Amortization	60.1	70.8	69.9	
PBT before Forex (excl Other Income)	(102.8)	70.6	48.7	
Foreign Exchange (Loss)/ Gain	(2.1)	5.0	(2.1)	
PBT before Exceptional Item (incl Other Income & Forex)	(59.6)	80.3	53.7	
Exceptional (Loss)/ Gain^	(157.9)	46.3	(9.7)	
Tax Expense	(20.4)	5.7	117.5	
PAT before minority interest and share in associates	(197.1)	120.9	(73.5)	
Share in Associates	17.0	3.2	4.2	
PAT after minority interest and share in associates	(197.0)	111.0	(76.3)	

^{*}EBITDAC refers to EBITDA before net business trust costs



[^]For Q3FY19, exceptional items primarily pertain to impairments related to the goodwill and of certain investments. These in addition, also include certain one off financial and legal expenses related to advisory fees for corporate transactions completed.

^{^^}Includes the impact on account of adoption of new accounting standard on leases w.e.f. April 1, 2019. PATMI in Q2 FY 20 includes one time gain of INR 38.6 Crs largely on account of the MSCL (Mauritius) equity stake sale

Group Consolidated P&L – 9M FY20

	9MFY19	9MFY20^^	% Change
Particulars Particulars	(Rs Cr.)	(Rs Cr.)	
Operating Revenue	3,285.2	3,519.4	7.1%
Operating EBITDAC*	359.2	499.5	39.1%
Operating EBITDAC margin	10.9%	14.2%	
Net BT Costs	200.7	-	
Operating EBITDA	159	499.5	215.1%
Operating EBITDA margin	4.8%	14.2%	
Other Income	69.9	29.3	
EBITDA	228	528.8	131.5%
Finance Costs	272.0	148.1	
Depreciation & Amortization	172.9	211.7	
PBT before Forex (excl Other Income)	(286)	139.7	
Foreign Exchange (Loss)/ Gain	12.5	4.9	
PBT before Exceptional Item (incl Other Income & Forex)	(204)	174.0	
Exceptional (Loss)/ Gain^	(270.9)	46.1	
Tax Expense	(69.0)	97.5	
PAT before minority interest and share in associates	(406)	122.6	
Share in Associates**	31.1	10.1	
PAT after minority interest and share in associates	(434.5)	102.5	

^{*}EBITDAC refers to EBITDA before net business trust costs

[^]For 9MFY19, exceptional items primarily pertain to impairments related to the goodwill and of certain investments. These in addition, also include certain one off financial and legal expenses related to advisory fees for corporate transactions completed.





For further details please contact:

Anurag Kalra / Gaurav Chugh

Investor Relations

+91-9810109253 / 9958588900

Fortis Healthcare Limited

Thank You

