MEGHMANI ORGANICS LIMITED



CORPORATE OFFICE: "MEGHMANI HOUSE", Behind Safal Profitaire, Corporate Road, Prahladnagar, Ahmedabad-380 015. Gujarat, (INDIA) Phone No.: +91 79 71761000, 29709600 Fax: +91 79 - 29709605 E-mail: helpdesk@meghmani.com Site: www.meghmani.com CIN: L24110GJ1995PLC024052



03/02/2020

National Stock Exchange of India Limited

"Exchange Plaza",

Bandra-Kurla Complex,

Bandra (East) Mumbai 400 051

andra (East) <u>Mumbai 400 05 i</u>

SYMBOL:- MEGH

BSE Limited

Floor-25, P J Tower,

Dalal Street,

Mumbai 400 001

Scrip Code 532865

Dear Sir

Sub: - Investor Presentation on Financials of Q3 & Nine Months FY 20-21

We forward herewith the Investor Presentation prepared on Un-Audited Financial of the Company for the <u>Third Quarter & Nine Months ended on 31st December, 2019</u> for information of the Member.

Thanking you.

Yours faithfully, . For Meghmani Organics Limited

KMCRIL

(K D Mehta)
Company Secretary & Compliance Officer



C C to:- Singapore Stock Exchange

:- For information of Members





Disclaimer



The presentation has been prepared by Meghmani Organics Limited ("MOL" or the "Company") solely for information purposes and does not constitute an offer to sell or, recommendation or solicitation of an offer to subscribe for or purchase any securities and nothing contained herein shall form the basis of any contract or commitment whatsoever.

The information contained in this Presentation should be considered in the context of the circumstances prevailing at the time and has not been, and will not be, updated to reflect material developments which may occur after the date of the Presentation. The information set out herein may be subject to updating, completion, revision, verification and amendment and such information may change materially. This presentation is based on the economic, regulatory, market and other conditions as in effect on the date hereof. It should be understood that subsequent developments may affect the information contained in this presentation, which neither the Company nor its affiliates, advisors or representatives are under an obligation to update, revise or affirm.

You acknowledge and agree that the Company and/or its affiliated companies and/or their respective employees and/or agents have no responsibility or liability (express or implied) whatsoever and howsoever arising (including, without limitation for any claim, proceedings, action, suits, losses, expenses, damages or costs) which may be brought against or suffered by any person as a result of acting in reliance upon the whole or any part of the contents of this Presentation and neither the Company, its affiliated companies nor their respective employees or agents accepts any liability for any error, omission or misstatement, negligent or otherwise, in this Presentation and any liability in respect of the Presentation or any inaccuracy therein or omission therefrom which might otherwise arise is hereby expressly disclaimed.

Certain statements contained in this Presentation may be statements of the Company's beliefs, plans and expectations about the future and other forward looking statements that are based on management's current expectations or beliefs as well as a number of assumptions about the Company's operations and factors beyond the Company's control or third party sources and involve known and unknown risks and uncertainties that could cause actual results to differ materially from those contemplated by the relevant forward looking statements. Forward looking statements contained in this Presentation regarding past trends or activities should not be taken as a representation that such trends or activities will continue in the future. There is no obligation to update or revise any forward looking statements, whether as a result of new information, future events or otherwise. You should not place undue reliance on forward looking statements, which speak only as of the date of this Presentation.

Leading Diversified Chemicals Company Poised for Rapid Growth



Diversified Business Segments

- Pigments
 (Leading Pigment player with 14% Global market share)
- Agrochemicals
 (Amongst largest producer of pesticides in India)
- Chlor Alkali & its Derivatives (India's 4th largest Caustic-Chlorine player)

Wide Presence

- Exports to 75+
 Countries
- Subsidiaries in US, Dubai and representative office in China
- 7 Dedicated Manufacturing Facilities in India

Robust Financial Performance

- Revenues, EBITDA and PAT clocked 13%, 28% and 59% CAGR during FY15-19
- Impressive Return Ratios ROCE – 29.2% ROE – 26.3% (FY19)
- Improving Debt-to-Equity (D/E) profile: Reduced from 1.00x in FY15 to 0.62x in FY19

Appetite for Growth

- Revenue target of achieving growth rate of 12-15%
- Confident of achieving the target by enhancing our capacities and timely completion of our on-going capex plans

Pigments Business



Industry Dynamics

- India is leader in Phthalocyanine blue and green pigments
- India's pigment sales have been growing at 13-14% CAGR driven by exports due to India's good quality products, stricter environmental standards and higher regulatory compliance
- Paints & coatings and plastics industry have been the major growth drivers (especially from automotive sector)

Global Pigments Market Size (USD Bn)



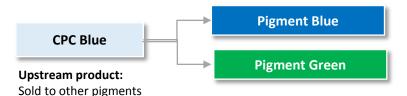
Meghmani's Pigments Profile

Total Capacity: 32,940 MTPA

manufacturers

- Largest manufacturers of Phthalocyanine-based pigments with 14% global market share & amongst top 3 (capacity wise) global pigments players
- Strong global presence in 70 countries
- Global distribution network direct presence with subsidiaries in the US, Dubai and a representative office in China
- Strong client relationships (90% business from repeat clients)

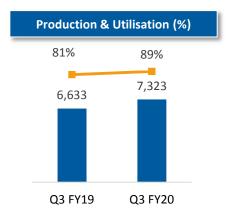
Product Portfolio

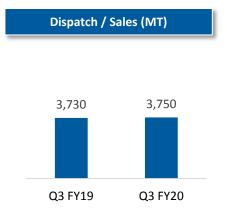


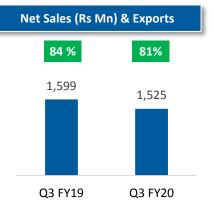
End products: Sold to industrial users **Robust demand** due to multiple applications - printing inks, plastics, paints, coatings, textiles, leather, paper and rubber

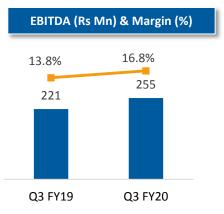
Q3 & 9M FY20 Results: Pigments Business



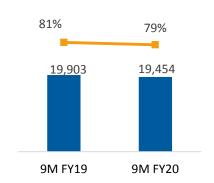






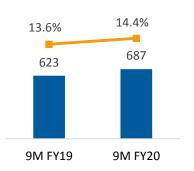


9M FY20 YoY Analysis







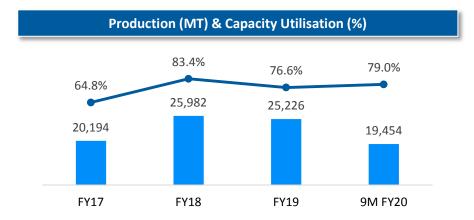


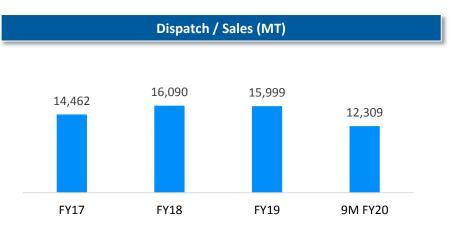
Net Sales including intersegment sales

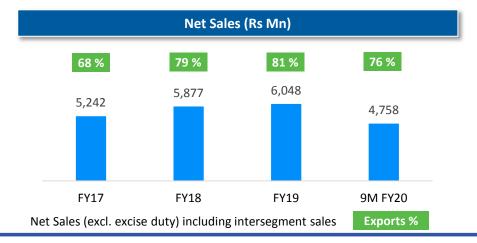
Exports

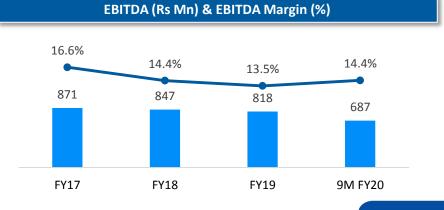
Pigments Business: Operational Overview











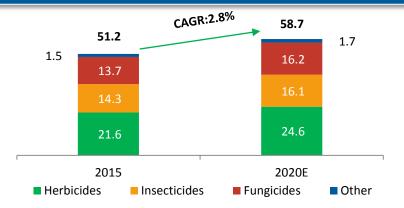
Agrochemical Business



Industry Dynamics

- India is the 4th largest global producer of Pesticides with an estimated market size of USD 4.9 Bn in FY17 after United States, Japan and China
- Key drivers growing population, declining arable land & rising pest concerns
- Products worth ~USD 3 Bn to go off-Patent over 2017-20, gives strong opportunity to generic agrochemical players
- Pesticides consumption in India lowest at 0.6 kg per hectare (kg/h) as against 12.0 kg/h in Japan and 13.0 kg/h in China

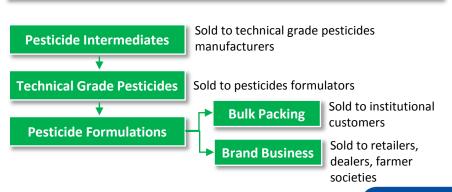




Meghmani's Agrochemical Profile

- Total Capacity: 28,260 MTPA
- Leading manufacturer of pesticides products across entire value chain
- Presence across 17 states, with ~2,800 stockists, agents, distributors and dealers' network
- Key Brands: Megastar, Megacyper, Megaban, Synergy, Courage, etc.

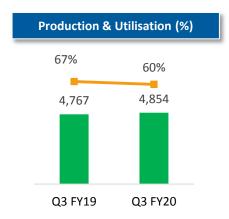
Product Value Chain

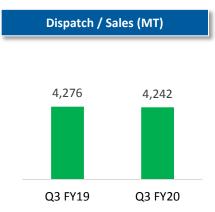


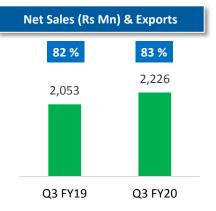
Q3 & 9M FY20 Results: Agrochemicals Business

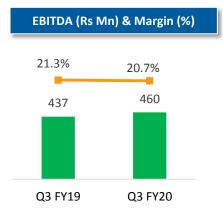


Q3 FY20 YoY Analysis









9M FY20 YoY Analysis



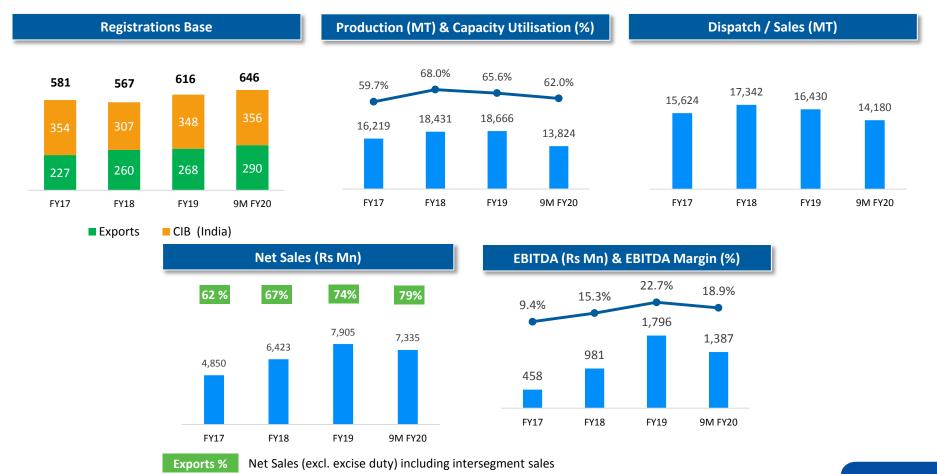






Agrochemicals Business: Operational Overview

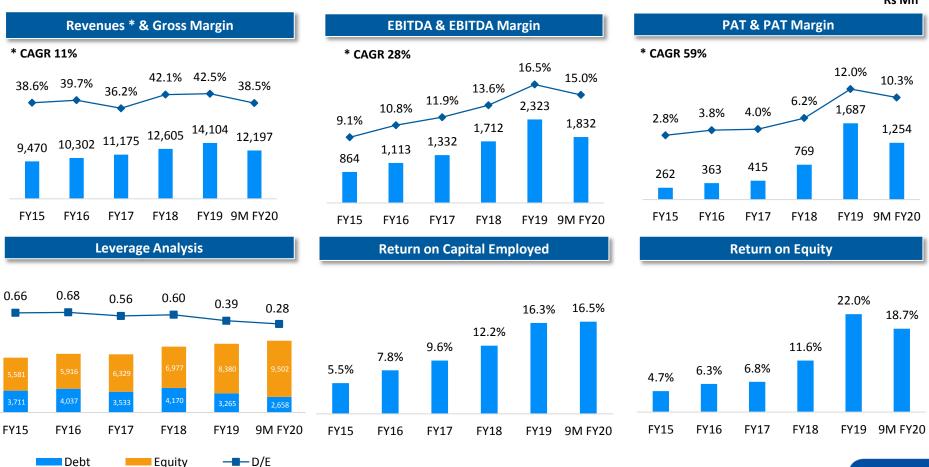




Standalone Financial Snapshot







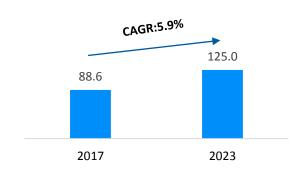
Chloro Alkali & its Derivatives Business (Meghmani Finechem Ltd.)



Industry Dynamics

- The global demand for Chlor-Alkali products will continue to grow driven by diverse industrial uses - glass, alumina, vinyl, water treatment, polyvinyl Chloride (PVC) plastics, soaps, detergents, pulp and paper, textiles etc
- The Indian Caustic industry is a well-established mature industry with a capacity of 3.8 Mn MTPA (Caustic Soda) and an annual turnover of Rs. 70 Bn
- The Indian industry is regarded by global peers as being among the most efficient, eco-friendly and progressive industries

Global Chloro Alkali & its Derivatives Market (USD Bn)



Meghmani's Chloro Alkali & its Derivatives Profile

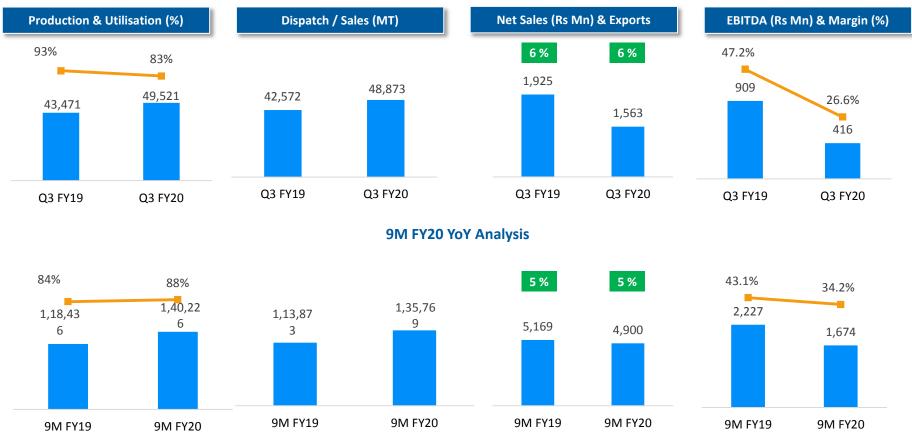
- Total Capacity: Caustic-Chlorine: 294000 MTPA, Caustic Potash: 21,000 MTPA and CMS: 50,000 MTPA
- 2nd largest producer of Caustic Potash
- 3rd largest producer of CMS
- 4th largest (by capacity) Caustic-Chlorine producer in India
- Strategically located with proximity to the port (importing coal) and customers (Caustic Soda & Chlorine supplied via pipeline), leading to lower logistics costs

Caustic Soda Used in soap & detergents, pulp & paper, textiles processing, Organic & Inorganic Chloro solvents Used in PVC manufacturing, alumining, dyes & dyes intermediates, organic & inorganic chemicals, drinking water disinfection, pharmaceuticals Caustic Potash Used in Soaps, Detergents, Fertilizers Chemicals Used in Pharma, Agro Chemicals and Refrigerant gas

Q3 & 9M FY20 Results: Chloro Alkali & its Derivatives Business

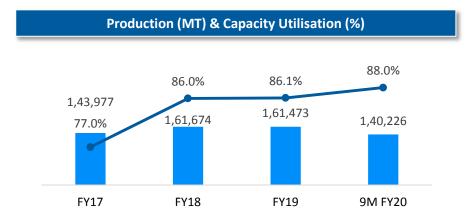


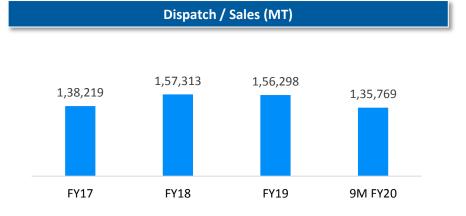
Q3 FY20 YoY Analysis

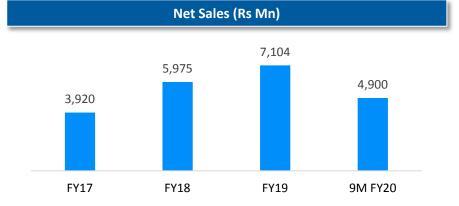


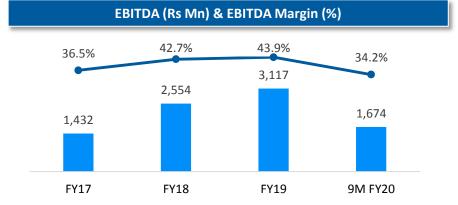
Chloro Alkali & its Derivatives Business: Operational Overview









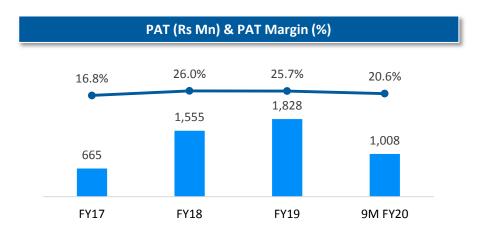


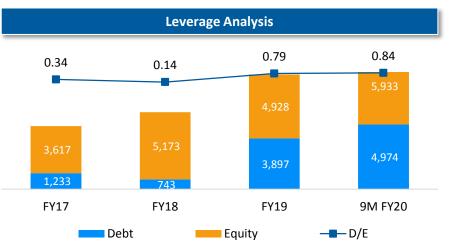
Net Sales (excl. excise duty) including intersegment sales

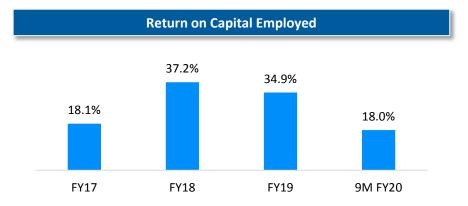
Chloro Alkali & its Derivatives Business: Financial Snapshot

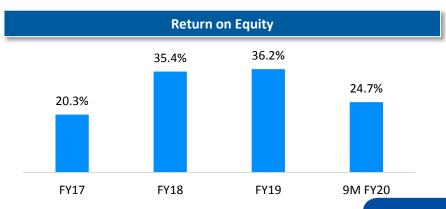


Rs Mn







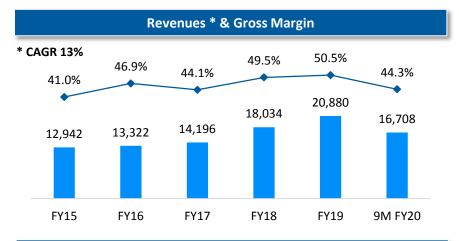


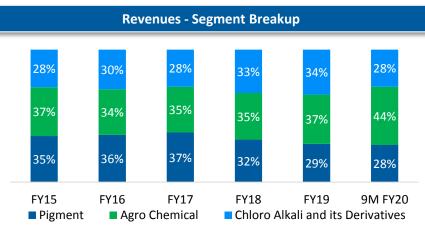
¹⁴

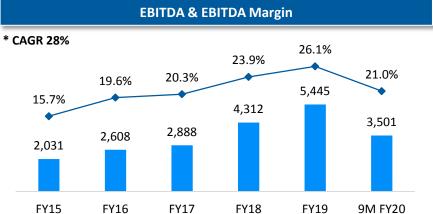
Consolidated Financial Snapshot

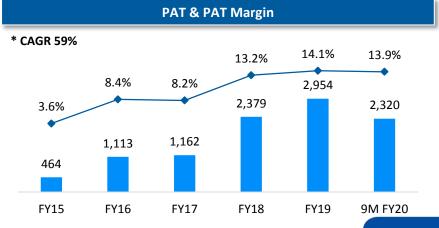








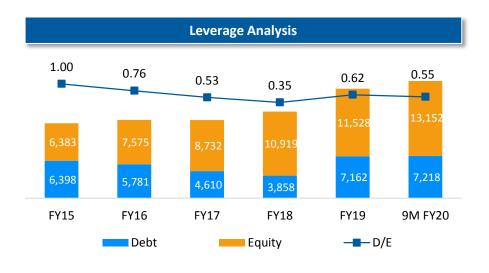


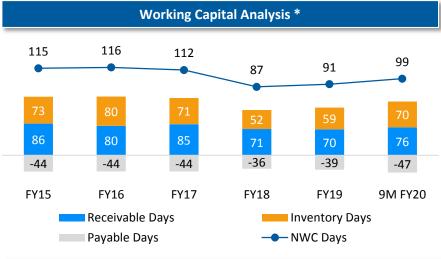


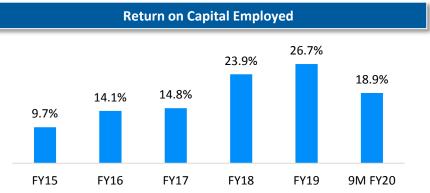
Consolidated Financial Snapshot

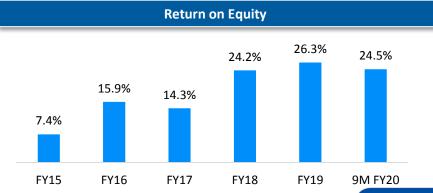












¹⁶

Q3 & 9M FY20 Results: Consolidated Profit & Loss Statement



Particulars (Rs. in Mn)	Q3 FY20	Q3 FY19	YoY%	9M FY20	9M FY19	<i>YoY%</i>
Revenue from Operations	5,222	5,523	-5.5%	16,708	15,302	9.2%
COGS	2,777	2,762	0.5%	9,300	7,574	22.8%
Gross Profit	2,445	2,761	-11.4%	7,409	7,728	-4.1%
Gross Margins %	46.8%	50.0%	-316 bps	44.3%	50.5%	-616 bps
Employee Expenses	342	331	3.3%	1,033	918	12.5%
Other Expenses	1,057	981	7.7%	2,875	2,953	-2.6%
EBITDA	1,047	1,450	-27.8%	3,501	3,857	-9.2%
EBITDA Margin %	20.0%	26.2%	-620 bps	21.0%	25.2%	-426 bps
Depreciation	224	245	-8.8%	663	733	-9.6%
EBIT	823	1,205	-31.6%	2,838	3,124	-9.2%
Finance Cost	135	76	78.7%	269	378	-28.9%
Other Income	80	41	96.3%	296	354	-16.2%
PBT	768	1,169	-34%	2,865	3,099	-8%
Taxes	201	375	-46.4%	545	917	-40.5%
PAT	567	794	-28.6%	2,320	2,182	6.3%
PAT Margin %	10.9%	14.4%	-352 bps	13.9%	14.3%	-38 bps
PAT after Minority	476	663	-28.2%	1,888	1,848	2.2%



Agrochemicals



Project	Capex (Rs Crs)	Expected date of Completion	Expected Revenue (Rs Crs)
2.4 D (Capacity -10k TPA)	127	Q1 FY 21	200
Formulation Plant	25	Q3 FY 21	~150-200
Multi Purpose Plant (New Molecules)	150	Q3 FY 22	300
Total	302		~650-700

PIGMENT: Exploring projects to expand into new pigments to increase the product basket

Chloro- Alkali & its Derivatives (Meghmani Finechem Ltd.)



Ongoing projects: Phase I

Project	Capacity	Capex (Rs Crs)	Expected date of Commissioning	Expected Revenue (Rs Crs)	
CMS	50 K TPA	160	Commissioned in July 19	160	
Hydrogen Peroxide	60 K TPA	160	Q1 FY 21	120-150	
Caustic expansion	300 TPD	300	Q4 FY 20	200	
СРР Ехр	60 to 96 MW	150	Q4 FY 20	300	
Total		770		610	

Chloro- Alkali & its Derivatives



Additional Capex: Phase II

Project	Capacity	Capex (Rs Crs)	Date of Commissioning	Expected Revenue (Rs Crs)
Epichlorohydrin (ECH)	50 K TPA	275	Q4 FY 22	475

Industry Dynamics

• Domestic imports at ~ 80KTA and growing @ 14.5%

Industry Wide Application:

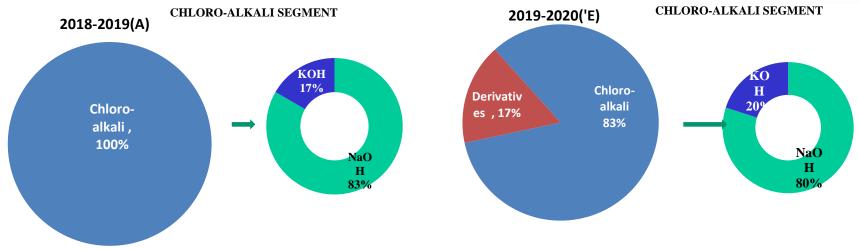
- Feed Stock in Epoxy Resins in corrosion protection coatings in industries automobile & packaging
- Used as raw material in Pharma intermediates
- Resins in composites used in Aerospace, windmill and Automobile industries

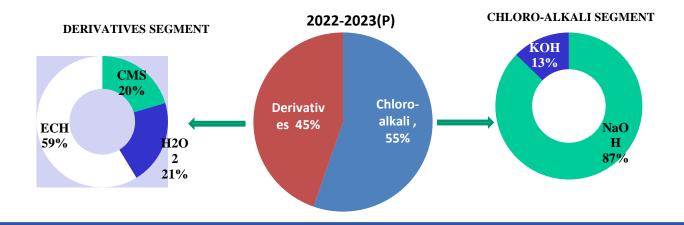
Meghmani's ECH Profile

- 1st Plant in India with Technology from Technip France
- Forward integration of Chlor Alkali (Caustic and HCL in-house raw materials)
- 30% + EBITDA Margins

Chloro- Alkali & its Derivatives (Segment wise revenue outlook)









Thank you