

August 16, 2017

BSE Limited

Phiroze Jeejeebhoy Towers, Dalal Street, Fort, Mumbai - 400 001 National Stock Exchange of India Limited

Exchange Plaza, Bandra Kurla Complex,

Bandra (East), Mumbai - 400 051

Company Code No.: 539807

Company Symbol: INFIBEAM

Dear Sir/ Madam,

Sub: Investors Presentation on Unaudited Financial Results for the Quarter ended on June 30, 2017

Please find enclosed herewith Investors Presentation on Unaudited Financial Results for the Quarter ended on June 30, 2017.

Please take the same on records and acknowledge the receipt.

Thanking you,

Yours faithfully,

For Infibeam Incorporation Limited

Shyamal Trivedi

Vice President & Company Secretary

Encl: As Above



Infibeam



Earnings Presentation

1Q FY18 – Quarter ending June 2017



DISCLAIMER

This presentation contains certain words and statements concerning Infibeam Incorporation Limited ("the Company") and its prospects, and other statements relating to the Company's expected financial position, business strategy, the future development of the Company's operations and the general economy in India & global markets, are forward looking statements. Such statements involve known and unknown risks, uncertainties and other factors, which may cause actual results, performance or achievements of the Company, or industry results, to differ materially from those expressed or implied by such forward looking statements. Such forward-looking statements are based on numerous assumptions regarding the Company's present and future business strategies and the environment in which the Company will operate in the future. Actual results could differ materially for a variety of reasons, including fluctuations in foreign exchange rates, changes in global economic conditions and consumer spending, world events, the rate of growth of the Internet and online commerce, the amount that Infibeam invests in new business opportunities and the timing of those investments, the mix of products sold to customers, the mix of net sales derived from products as compared with services, the extent to which we owe taxes, competition, management of growth, potential fluctuations in operating results, international growth and expansion, the outcomes of legal proceedings and claims, risks of inventory management, seasonality, the degree to which the Company enters into, maintains, and develops commercial agreements, acquisitions and investment of strategic transactions, payments risks, and risks of warehouse and logistics productivity. Other risks and uncertainties include, among others, risks related to new products, services, and technologies, system interruptions, government regulation and taxation, and fraud. The other important factors that could cause actual results, performance or achievements to differ materially from such forward-looking statements include, among others, changes in government

policies or regulations of India and, in particular, changes relating to the administration of the Company's industry, and changes in general economic, business and credit conditions in India. The information contained in this presentation is only current as of its date and has not been independently verified. No express or implied representation or warranty is made as to, and no reliance should be placed on, the accuracy, fairness or completeness of the information presented or contained in this presentation. None of the Company or any of its affiliates, advisers or representatives accepts any liability whatsoever for any loss howsoever arising from any information presented or contained in this presentation. Please note that the past performance of the Company is not, and should not be considered as, indicative of future results. Furthermore, no person is authorized to give any information or make any representation which is not contained in, or is inconsistent with, this presentation. Any such extraneous or inconsistent information or representation, if given or made, should not be relied upon as having been authorized by or on behalf of the Company. The Company may alter, modify or otherwise change in any manner the contents of this presentation, without obligation to notify any person of such revision or changes. Persons should consult their own financial or tax adviser if in doubt about the treatment of the transaction for themselves. These materials are confidential, are being given solely for your information and for your use, and may not be copied, reproduced or redistributed to any other person in any manner. The distribution of this presentation in certain jurisdictions may be restricted by law. Accordingly, any persons in possession of this presentation should inform themselves about and observe any such restrictions



EARNINGS CALL AGENDA

- 1 Key Highlights
- 2 About Infibeam
- Financial Performance
- Business Developments
- Significant Value Creation



KEY HIGHLIGHTS

- □ Key 1Q FY18 Financial highlights
 - Consolidated 1Q FY18 revenue grew 79% YoY to Rs. 1846 million
 - Consolidated 1Q FY18 EBITDA grew 115% YoY to Rs. 364 million
 - Consolidated 1Q FY18 PAT grew 105% YoY to Rs. 197 million
 - Services Segment maintains high growth momentum. Revenue up 249% YoY, EBITDA at 39%
- ☐ Key milestones achieved in 1Q FY18
 - Acquisition of leading payment gateway service provider, "CC Avenue"
 - End-to-End e-Commerce Portfolio with integration of Payment Gateway
 - Investment in RemitGuru, international online money remittance service
 - Strong inroads in securing Government Contracts
 - Strong International Market Traction
- ☐ Growth In Shareholders Value: >US\$1 billion market capitalization



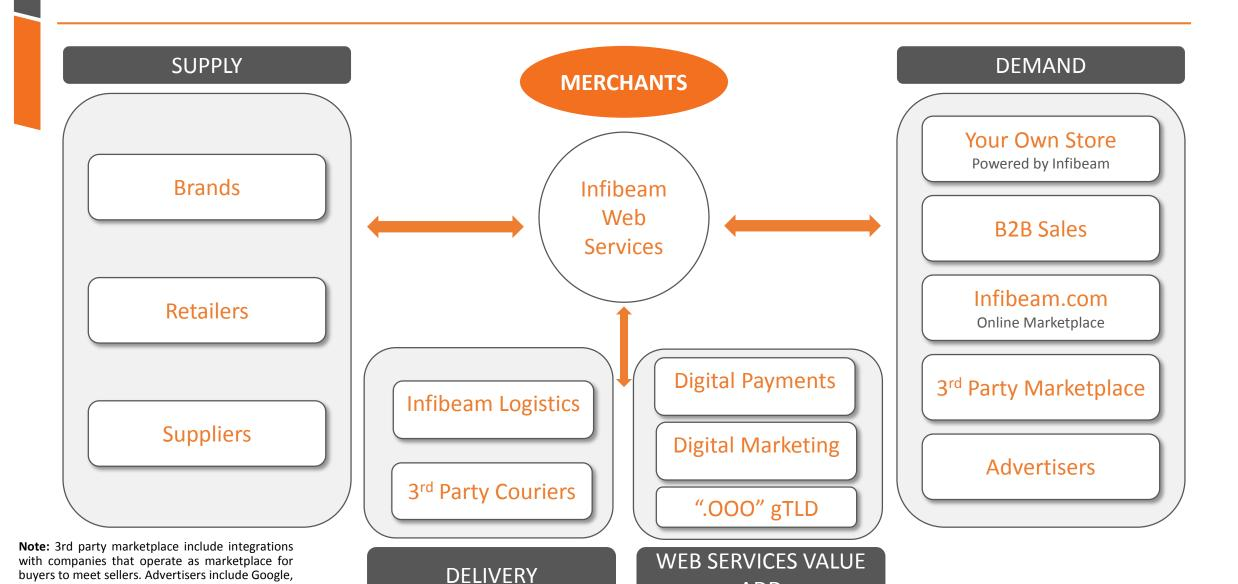
About Infibeam





INFIBEAM – POWERING DIGITAL ENTERPRISE

Facebook and other large advertising networks



ADD

6

OPERATIONS SNAPSHOT – Q1FY18



Scale

SERVICE

4,502 Cr

Processed Transactions¹

PRODUC

8.11 Mn

Active Users on Infibeam.com²

OTAL

15 Mn+

SKUs offered on infibeam.com¹

Revenue

Rs 1,121 Mn

Service Revenue (Apr-Jun FY17)

Rs 725 Mn

Product Revenue (Apr-Jun FY17)

Rs 1,847 Mn

Total Revenue (Apr-Jun FY 17)

Impact

39%

Segment Result in Q1 FY18

2%

Gross Margin in Q1 FY18

20%

EBITDA Margins in Q1 FY18³

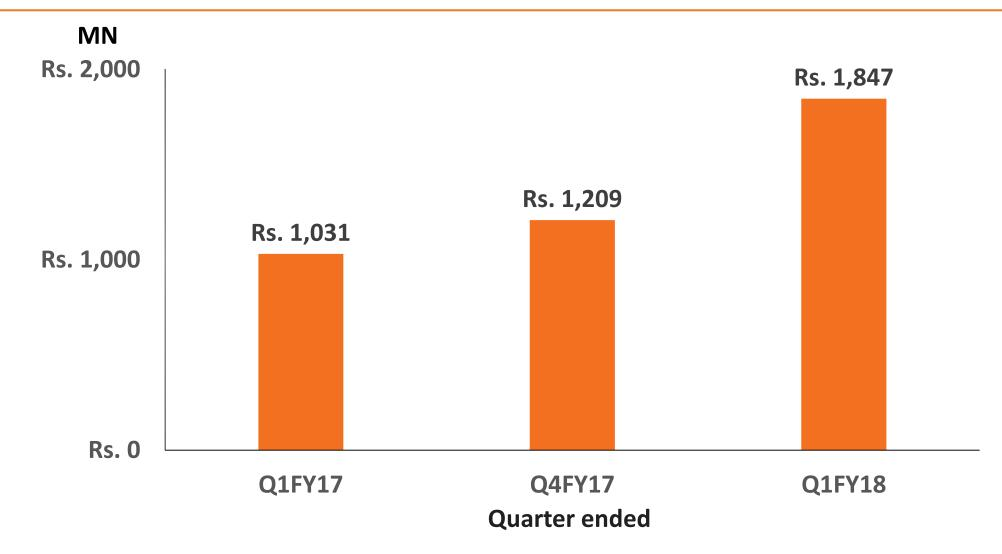






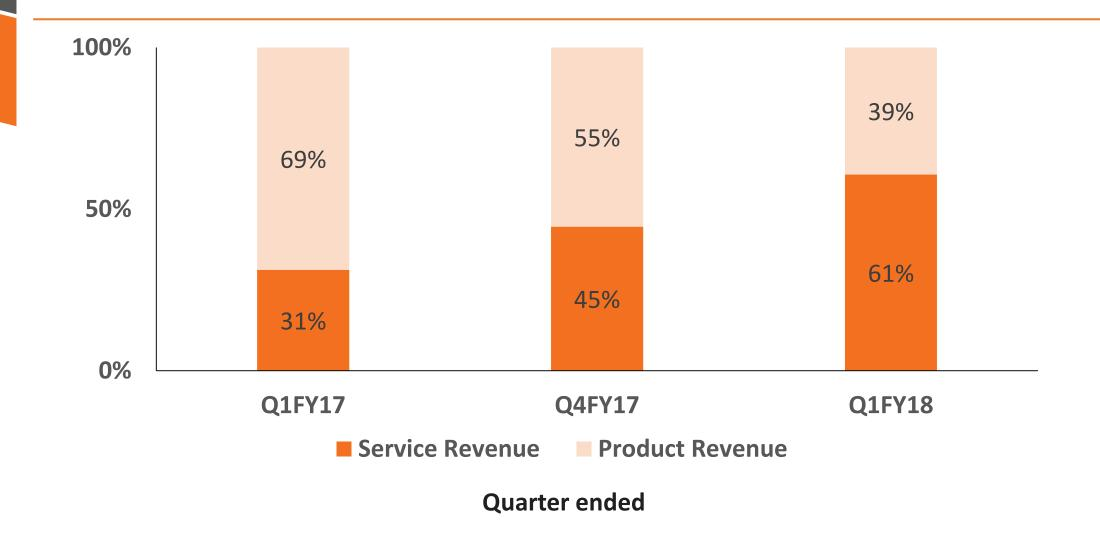


CONSOLIDATED REVENUE Q1FY18



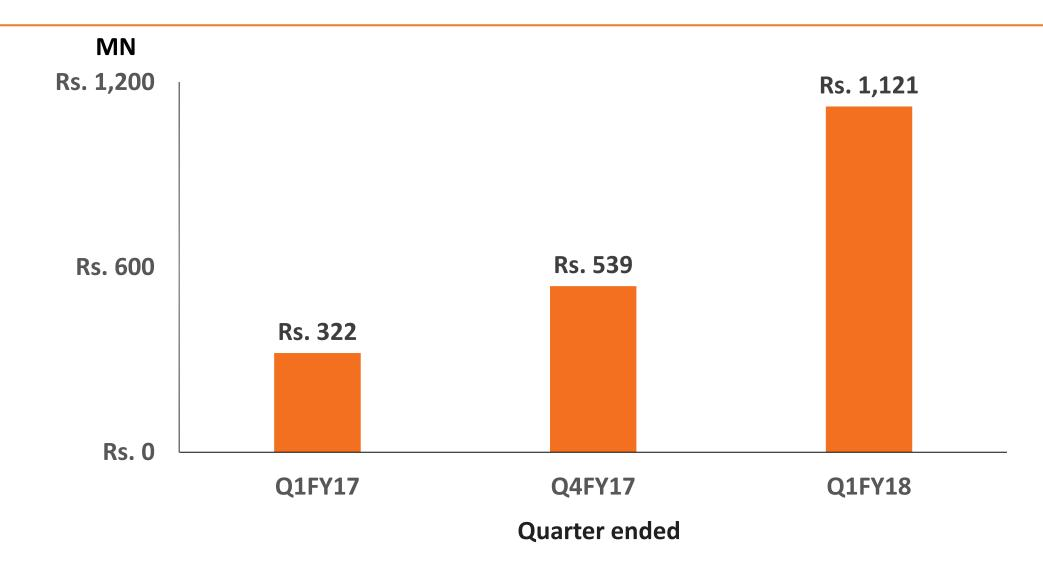


CONSOLIDATED REVENUE COMPOSITION Q1FY18



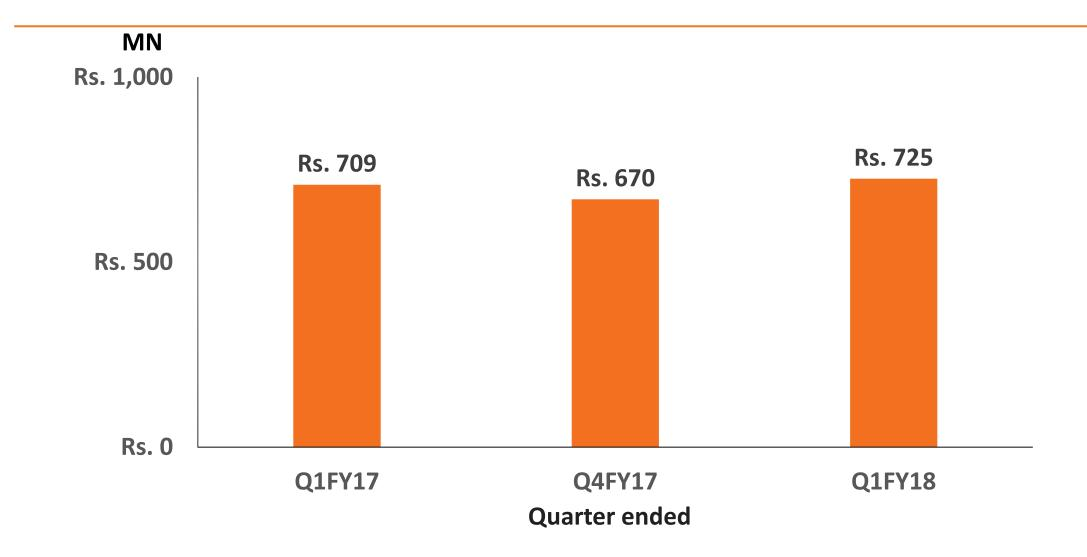


Q1FY18 REVENUE – SERVICES SEGMENT



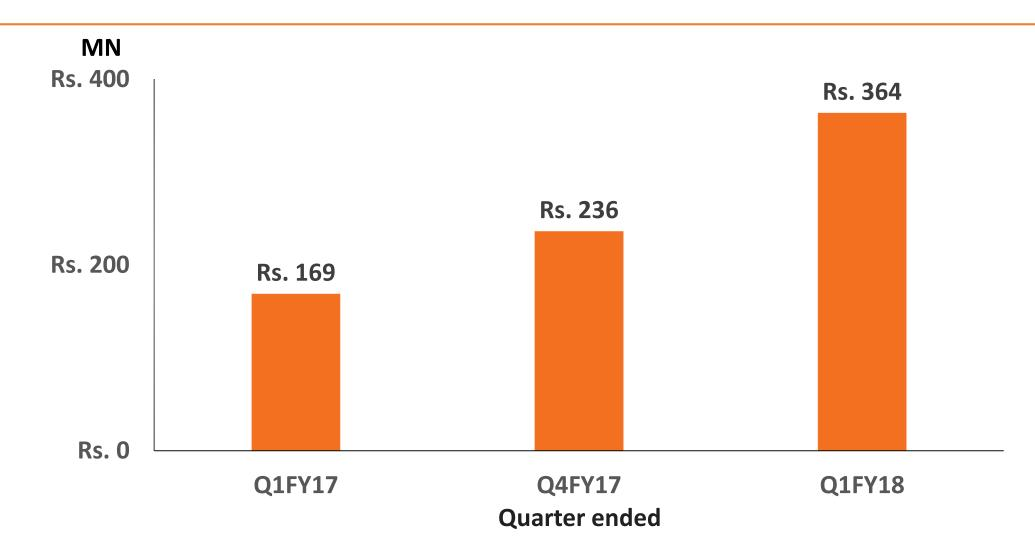


Q1FY18 REVENUE – PRODUCT SEGMENT



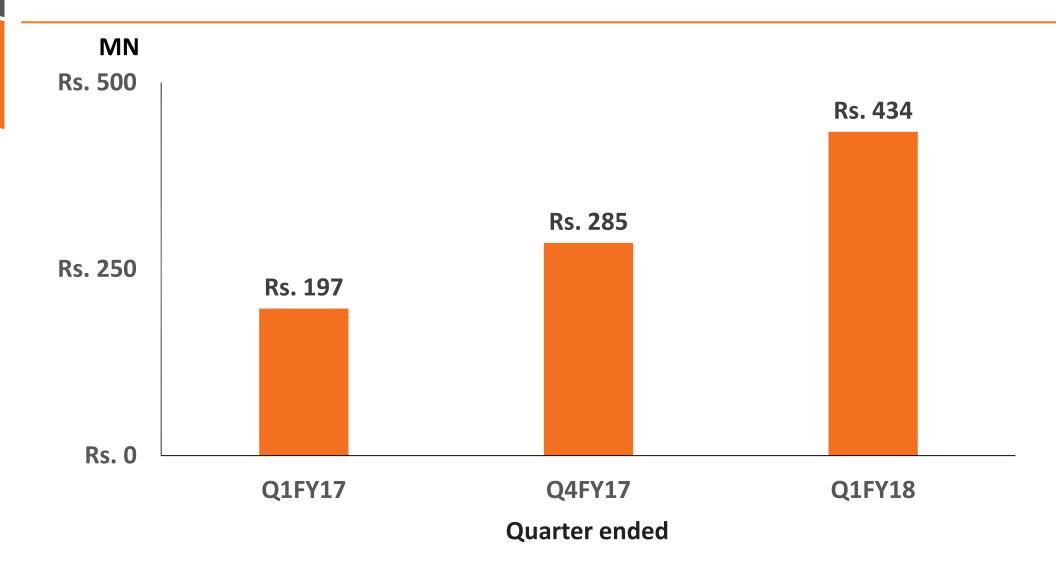






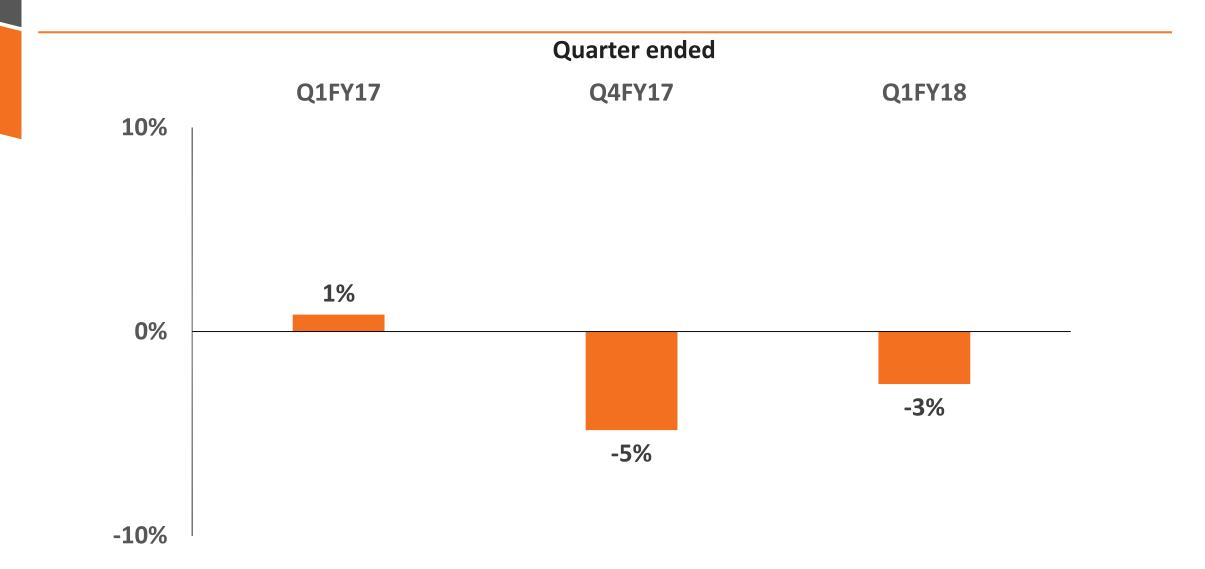


Q1FY18 SERVICES SEGMENT RESULT



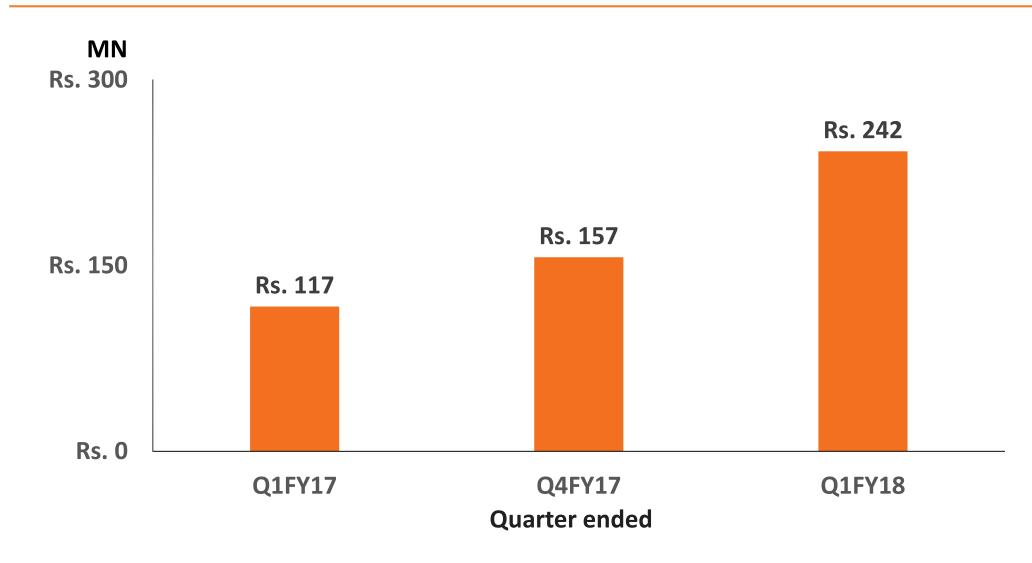


Q1FY18 PRODUCT EBITDA (% OF REVENUE)



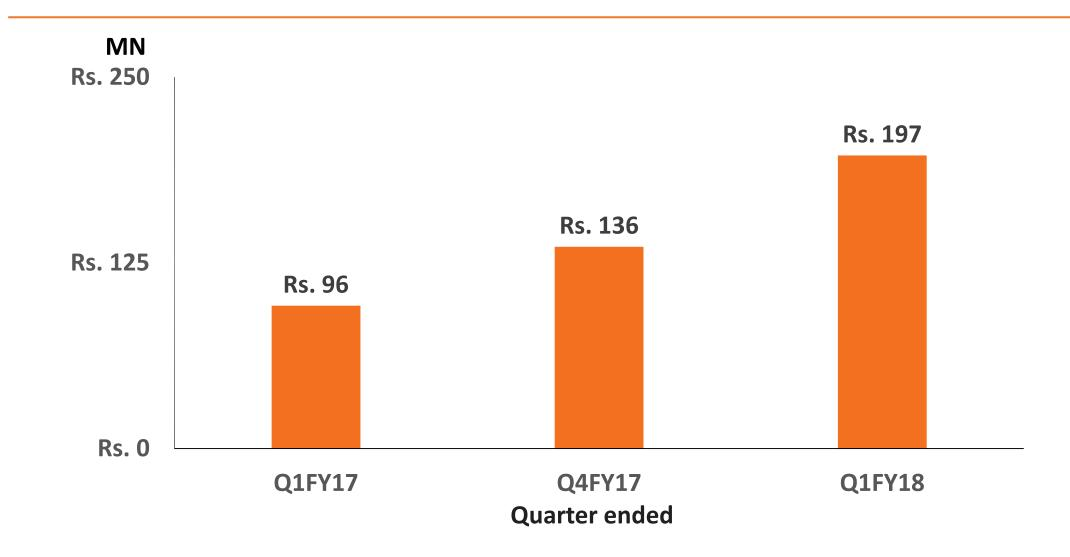


Q1FY18 PROFIT BEFORE TAX



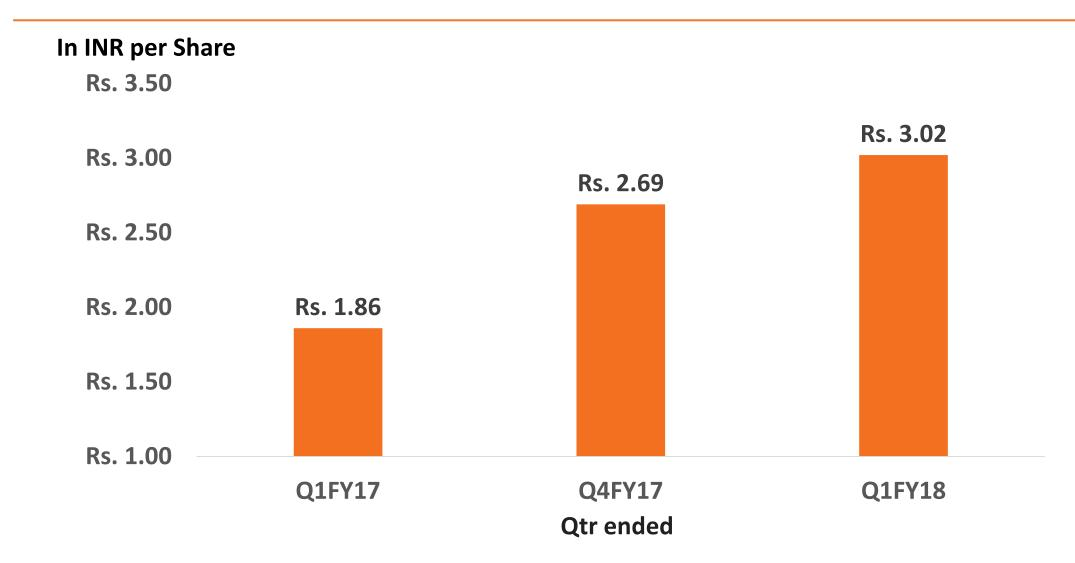


Q1FY18 PROFIT AFTER TAX





Q1FY18 EARNING PER SHARE









NEW DEVELOPMENTS IN Q1FY18

Corporate Actions

- Board of Directors approved acquisition of Avenues (India) Private Limited ("CC Avenue")
- Split of Equity Shares from existing Face Value ("FV") of Rs. 10/- per share to FV Re. 1/- per Share
- Investment in RemitGuru as an Anchor Investor

New deal wins

• Infibeam and its consortium partners won contract by the Government of India for Design, Development, Implementation, and Operation & Maintenance of 'Government e-Marketplace' ("GeM")

NEW DEVELOPMENT — UPDATE ON INVESTMENT IN CC AVENUE



Merger Application

Merger application filed with stock exchanges and SEBI. Other Legal formalities on amalgamation with regulatory approvals as next milestone. Goodwill generated from the transaction will be amortized as per standard.

Other relevant information:

- Deal Value: Approximately INR 20 Bn
- Board Approval received
- Merger completion expected before Dec 2017

Rationale:

- Cross border e-Commerce opportunity,
- growing digital payments market in India and globally,
- An end-to-end e-Commerce services portfolio



Significant Inclusions





RECENT INCLUSIONS

S&P BSE Exchange Recognition

- From 26th August 2016 Infibeam has been a part of S&P BSE 500 Index.
- Infibeam is a part of A Group in S&P BSE 500 Index.

NSE Exchange Recognition

- On 26th May 2017, Infibeam was included in NIFTY Alpha 50 Index. NIFTY Alpha 50 Index aims to measure the performance of securities listed on NSE India with high alphas. It is a well-diversified 50 stock index.
- On 31st March, 2017 Infibeam was included in Futures and Options segment of NSE India.

MSCI Index Inclusion

 Morgan Stanley India Domestic Index (MSCI) a leading provider of benchmark indices globally have added Infibeam in their listing.





THANK YOU.

ir@infibeam.ooo