



IOL Chemicals and Pharmaceuticals Limited

Investor Presentation Q3FY22

February 2022



This information may contain certain forward-looking statements/details in the current scenario, which is extremely dynamic and increasingly fraught with risks and uncertainties. Actual results, performances, achievements or sequence of events may be materially different from the views expressed herein. Investors/shareholders/public are hence cautioned not to place undue reliance on these statements/details, and are advised to conduct their own investigation and analysis of the information contained or referred to in this section be before taking any action with regard to their own specific objectives. Further, the discussion following here in reflects the perceptions on major issues as on date and the opinions expressed here are subject to change without notice. The Company under takes no obligation to publicly update or revise any of the opinions or forwardlooking statements expressed in this section, consequent to new information, future events or otherwise.





Incorporated in 1986, IOLCP is one of the leading Pharmaceuticals company and is a significant player in the field of specialty chemicals with world class facilities





We, at IOLCP, believe values bring character to any organization that help leaders to guide teams for a culture of excellence through continuous improvements.



Catering to the top-tier players across diverse important industries like pharmaceuticals, ink industry, flexible packaging, adhesives, surface coatings, flavours, paints & lamination and essences etc.



Captive co-generation unit with capacity of 17 MW to meet power and steam requirements



To be amongst the most admired companies in APIs, Intermediates and Specialty Chemicals globally.

Mission

To provide top quality products in APIs, Intermediates and Specialty Chemicals through continuous innovation and cutting-edge technology with due regards to safety and environment.





Team size of 2,300+ employees



Largest producer of
Ibuprofen and the only
company worldwide being
backward integrated with

~35% Global share



Largest producer of Ethyl
Acetate at Single Location
in India



2nd Largest producer of Iso Butyl Benzene (IBB) with ~30% Global share



Over 20 products are commercialised with 8 products in pipeline



Debt free company,
No debt raised since 2017



Spread over a sprawling campus of over 111 acres



Zero Discharge Effluent
Treatment Plant



Customer base across 80 countries



Credit Rating: A+, outlook; stable (Care Ratings
Limited)

Professional Management Team





Varinder Gupta (Managing Director)

Mr. Varinder is an industrialist and has wide and rich experience of more than 35 years in the chemical & fertilizer industry and along with a comprehensive approach and strong Pharma API industry oversight has paved a way for innovation and excellence.



Vikas Gupta (Executive Director)

Mr. Vikas is academically equipped with the knowledge and possesses organizational capacity. He has worked in strategic department of the company and played a main role in guiding the Chemical and Pharmaceutical business of the company. He has been vital to the functioning of the company over the last 7 years.



Dr. Sanjay Chaturvedi (Chief Executive Officer)

Dr. Sanjay is a seasoned global business executive having worked in the specialty chemicals and pharmaceutical industry for over 25 years in companies like Praj Industries, Dr. Reddy's, among few others. Aurobindo He brings a demonstrated track record along with functional expertise in Sales, Marketing, Strategy, Manufacturing and R&D in USA and in India.



Kushal Kumar Rana (Director - Works)

Mr. Kushal comes from a strong technical background having done his Bachelor's in Chemistry, Physics, Math and Master's degree in Chemistry. He has a rich experience of over 30 years in the pharmaceutical industry in companies like Morepen Laboratories, Chemiplast Industries His expertise lies in looking after quality assurance, quality control & corporate regulatory affairs.





Rajender Mohan Malla (Chairman and Independent Director)

- Mr. Rajender has very distinguished career of four decades.
- He had held top and significant decisionmaking positions in Banks, Financial Institutions & NBFCs.
- In his most recent executive roles, he was MD & CEO of PTC India Financial Services Limited (PFS), and prior to that CMD of IDBI.



Dr. Sandhya Mehta (Independent Director)

- Dr. Sandhya is working as the principal of Guru Nanak Institute of Management & technology, Ludhiana and has vast 22 year experience to her credit.
- She has published seven books in addition to numerous papers published in reputed National & international Journals.

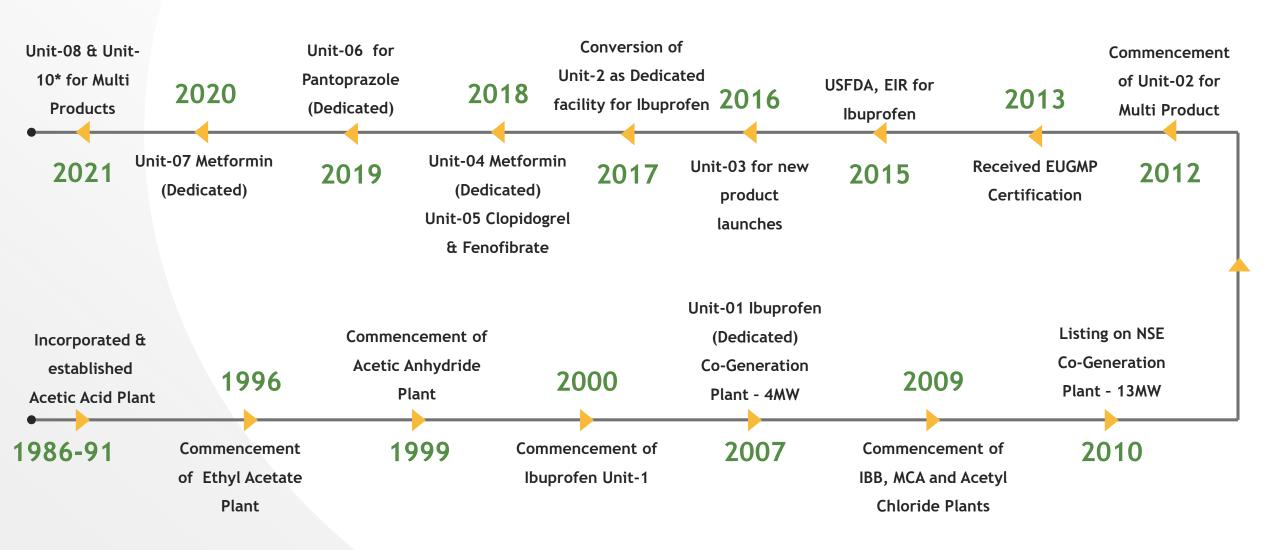


Harpal Singh (Independent Director)

- Mr. Harpal has had over 35 year's experience of banking and financial services.
- Most recently he was General Manager of Punjab National Bank and headed entire operations of bank in State of Punjab from 2010 to 2015.

Our Journey





Certifications and Accreditations





Approved USFDA Ibuprofen facility since 2015, recertified in 2019



EUGMP Certification in 2013, 2017 & Recertification in 2020



Certificate of Suitability from EDQM for IBUPROFEN, CEP No. 316-2008



Certificate of Suitability from EDQM for LAMOTRIGINE, CEP No. 066-2013



EDMF submitted to EDQM for Clopidogrel Hydrogen Sulfate



Certificate of Suitability from EDQM for METFORMIN, CEP No. 188-2013





Certificate of Suitability from EDQM for Clopidogrel, CEP No. 006-2019



WHOGMP (COPP) for Ibuprofen, Metformin, Lamotrigine, Fenofibrate, Gabapentin, Clopidogrel, UDCA, Levetiracetam, Pantoprazole Sodium



Written confirmation from CDSCO for Ibuprofen, Metformin, Lamotrigine, Fenofibrate Clopidogrel



Certificate of Suitability from EDQM for FENOFIBRATE CEP No. 075 2018



Ministry of Food and Drug Safety

Certificate of DMF
Registration From MFDS
Korea (Ibuprofen &
Fenofibrate)

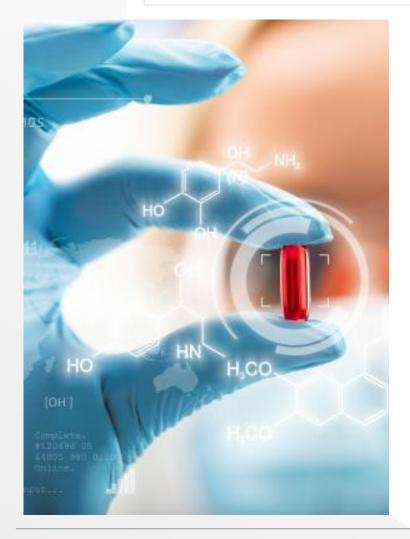
Product Segmentation







IOLCP is the largest producer of Ibuprofen with ~35% Global share and the only company worldwide being backward integrated for all Intermediates and Key Starting Material of Ibuprofen





Among the largest producer of Metformin in world



Added 8 new products in its API portfolio basket in last two years



Product portfolio that caters to over 8 therapeutic category

Product application across various therapeutic areas



Anti -Inflammatory



Analgesic & Antipyretic



Anti -Platelet

Anti -

Diabetic



Anti -Cholestrol



Anti -Convulsant



Anti -Cholelithic



Proton Pump Inhibitor

Pharmaceuticals Product Portfolio - Commercialized & Pipeline



API - Commercialized						
Ibuprofen						
Ibuprofen Lysinate						
Ibuprofen Sodium						
Dex-Ibuprofen						
Metformin HCL						
Clopidogrel Bisulphate (Form II)						
Pantoprazole Sodium						
Fenofibrate (Micronised)						
Gabapentin						
Lamotrigine						
Ursodeoxycholic Acid						
Levetiracetam						

API - Pipeline						
Fexofenadine						
Quetiapine Fumarate						
Dextromethorphan						
Apixaban						
Alluprinol						
Losartan Potassium						
Clopidogrel Besylate						
Paracetamol						
Valsartan						





IOLCP first commenced manufacturing Ethyl Acetate in 1996, with a starting capacity of 3000 tonnes per annum. Today, the Company has grown this business to become the largest single location plant in India, with a production capacity of 100,000 tonnes per annum.





India's second largest manufacturer for Iso Butyl Benzene (IBB) with ~30% global share



IBB, MCA and Acetyl
Chloride are key
starting materials for
Ibuprofen



Captive consumption of Mono Chloro Acetic Acid with 7,200 TPA capacity



Asia's first continuous
dual technology (green
chemistry) plant for
MCA and Acetyl
Chloride

Product application across diversified industries



Food Processing



Flexible Packaging



Pharma



Chemical Intermediate



Textiles



Ink

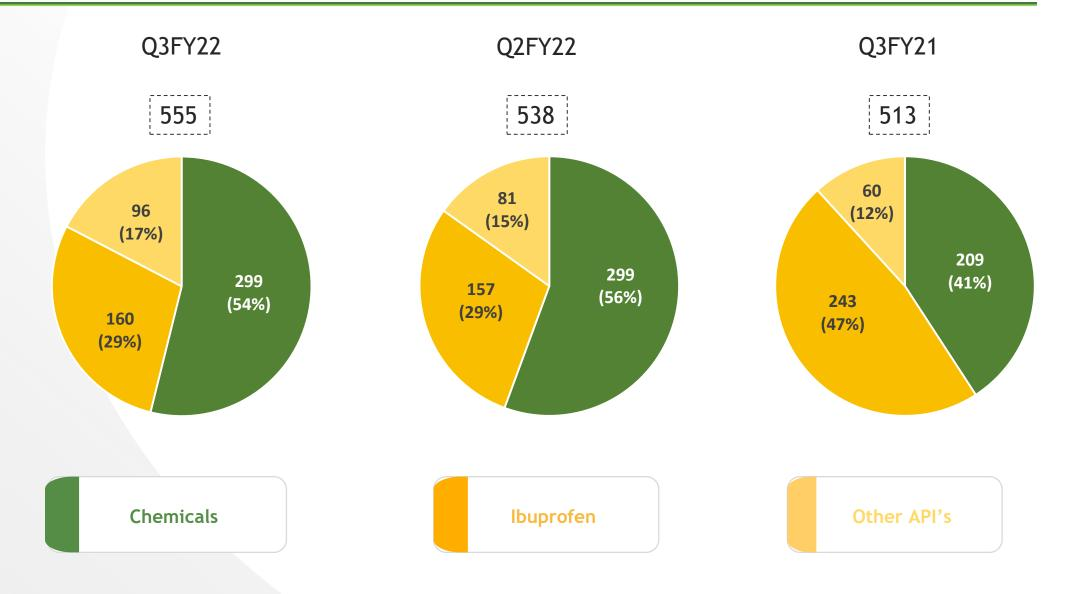


Paints

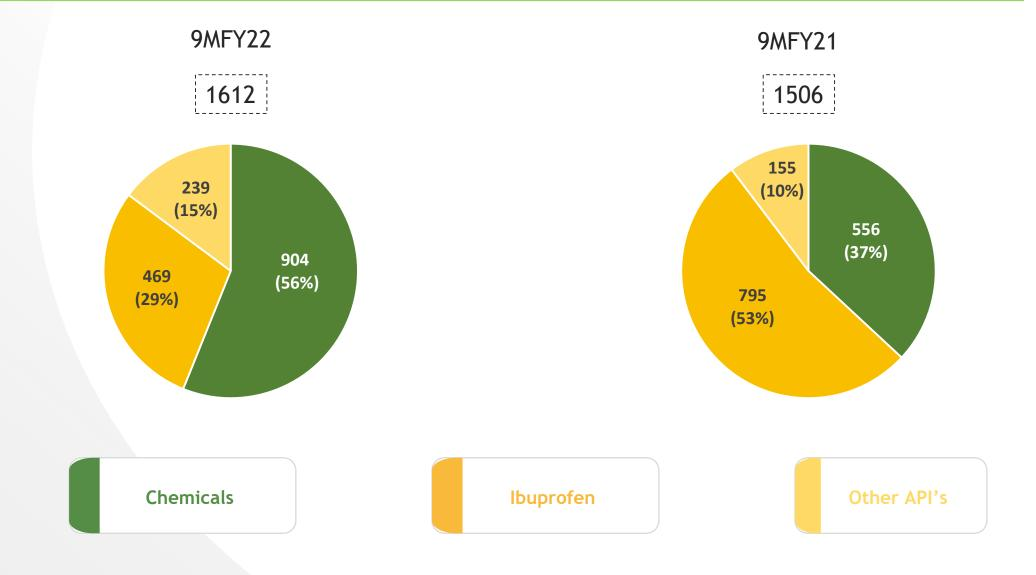


Pesticides









Manufacturing Facility spread across over 111 acres with GMP approved guidelines













API manufactured in batch manner and intermediates & Specialty chemicals in continuous product delivery manner based on DCS technology



Dedicated blocks involved in manufacturing of APIs



Facility is coupled with ISO class-8 HVAC system, PSA Nitrogen & Purified water along with 127 MTPH steam generation capacity with multiple boilers



Manufacturing facilities involves - Reactions, Filteration, Centrifugation, Drying, Blending & Sieving, Micronization operation



Four stage treatment zero discharge ETP, solvent recovery plants & EHS cell as a part of the facility



Dedicated decentralized utilities from -20 to 275 deg.C temp and dedicated cogeneration plant of 17MW

Research & Development



24*7 R&D Facility



Working on generic molecules with latest equipment & techniques for process development



DSIR approved facility for research & development



In-house development of multi step products

Our Core Sustainability Pillars





- Strive to minimize the adverse impact on environment, health and Safety by upgrading technology, optimum utilization of resources and minimizing effluent / waste generation.
- Complying with the applicable statutory and legal requirements and providing safe working environment / work place by imparting training to all employees.
- Spread awareness about the EMS and Process Safety and necessary PPE.

Environment



- Construction and renovation of school locations,
 provided technical equipment for smart education
- · Primary healthcare including sanitation
- Disaster relief by eradicating hunger, poverty and malnutrition
- Community development by providing computers to schools.
- · Protection of art and culture
- Plantation in villages for restoration to environment
- Trust/Contribution

Corporate Social Responsibility





Financial Overview





Financial

Summary

(INR Cr)

Total Income

Gross Profit

EBITDA

PAT

Q3FY22

Q2FY22

Q3FY21

9M FY22

9M FY21

564

548

521

1,637

1,525

163

143

234

495

700

68

54

165

238

499

40

31

115

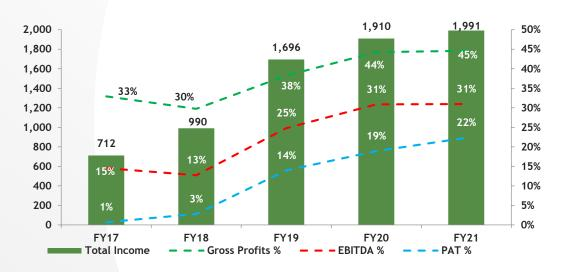
138

369

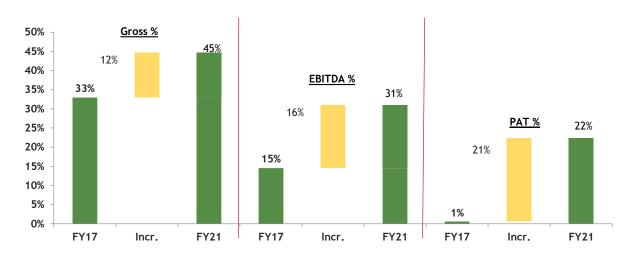
5 years Financial Performance - Annually



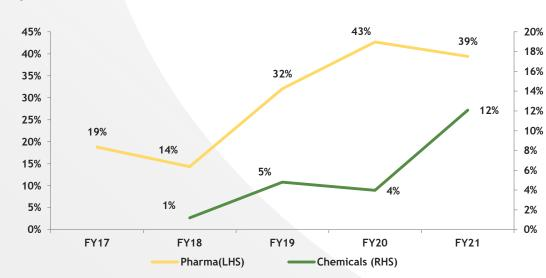
Revenues & Margins* - Annual



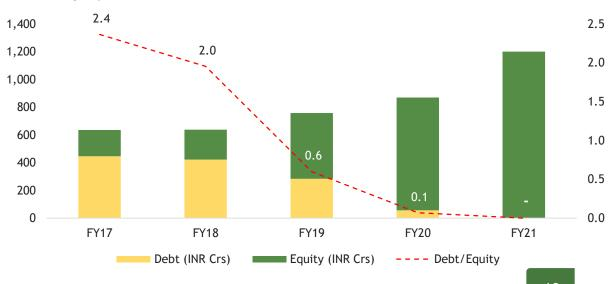
Margin* Expansion - Over the Years



Segmental EBIT %

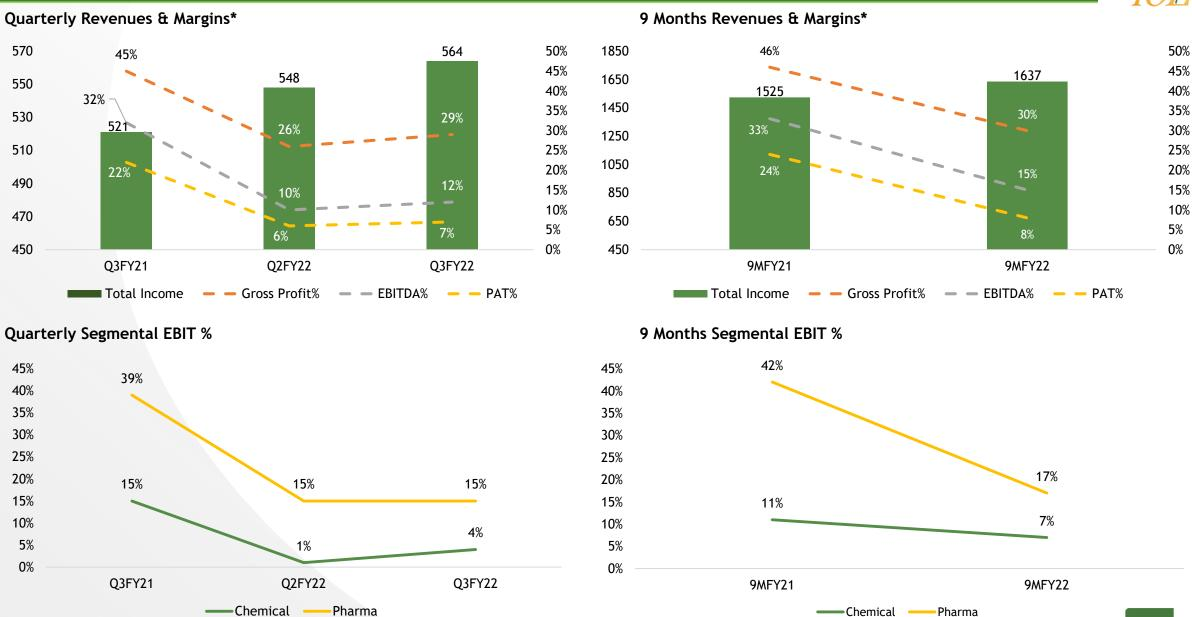


Debt/Equity

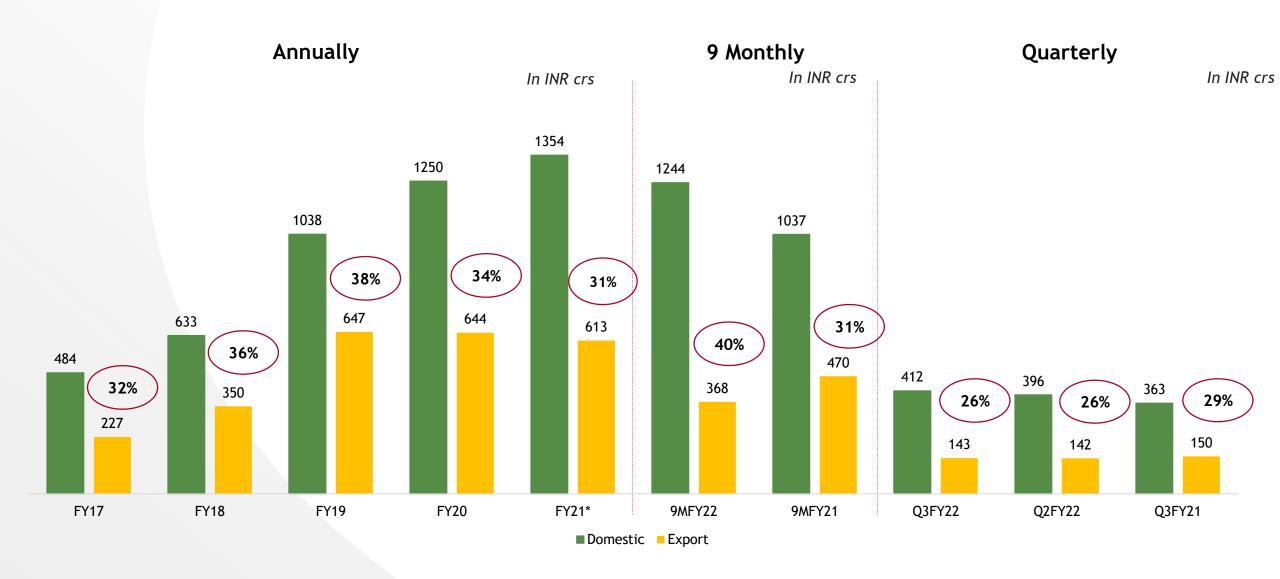


Quarterly & 9 Monthly Financial Performance









Financial Summary - Balance Sheet



Balance Sheet (INR Crs)	FY17	FY18	FY19	FY20	FY21	H1 FY22
Shareholder's Funds	188.7	215.7	474.3	813.5	1260.4	1345.4
Debt	446.5	421.9	284.0	56.0	0.0	0.0
Other Long Term Liabilities	17.2	33.6	20.8	79.7	59.1	59.0
Other Current Liabilities	165.1	180.9	162.8	220.6	290.6	359.6
Equity & Liabilities	817.5	852.1	941.9	1169.8	1610.1	1764.0
Fixed Assets	395.1	412.6	438.7	488.2	560.6	625.7
Other Non Current Assets	8.8	14.8	15.1	10.7	27.2	60.1
Non Current Assets	403.9	427.4	453.8	498.9	587.8	685.8
Investments	0.1	0.1	0.1	0.1	1.2	2.3
Cash & Bank Balances	16.8	17.3	29.6	154.7	364.7	311.2
Other Current Assets	396.7	407.3	458.4	516.1	656.4	764.7
Current Assets	413.6	424.7	488.1	670.9	1022.3	1078.2
Assets	817.5	852.1	941.9	1169.8	1610.1	1764.0

Financial Summary - Statement of Profit and Loss



P&L (INR Crs)	FY17	FY18	FY19	FY20	FY21	Q3FY22	Q2FY21	Q3FY21	9M FY22	9M FY21
Revenues	710.6	983.3	1,685.3	1,894.5	1,967.0	555.1	537.9	513.0	1611.5	1506.6
Other Income	1.3	6.3	10.4	16.0	24.3	8.9	10.5	7.8	25.1	18.1
Total Income	711.9	989.6	1,695.7	1,910.5	1,991.3	564.0	548.4	520.8	1636.6	1524.7
Gross Profits	234.5	294.4	648.5	845.5	888.4	163.0	142.7	234.5	494.9	699.5
Gross Profits %	32.9%	29.7%	38.2%	44.3%	44.6%	28.9%	26.0%	45.0%	30.2%	45.9%
EBITDA	103.4	125.9	420.0	589.9	616.1	68.1	54.3	165.1	238.3	498.8
EBITDA %	14.5%	12.7%	24.8%	30.9%	30.9%	12.1%	9.9%	31.7%	14.6%	32.7%
Depreciation	29.8	30.2	32.5	35.7	38.9	11.1	10.8	10.0	32.3	29.0
EBIT	73.6	95.7	387.6	554.2	577.2	57.0	43.5	155.1	206.0	469.8
EBIT %	10.3%	9.7%	22.9%	29.0%	29.0%	10.1%	7.9%	29.8%	12.6%	30.8%
Interest	67.7	64.4	51.4	20.9	5.8	2.3	1.9	1.5	6.0	4.4
Earnings before Exceptional Items and Taxes	5.9	31.3	336.2	533.3	571.4	54.7	41.6	153.6	200.0	465.4
Exceptional Items	-	-	-	-	-	-	-	-	13.9	-
Taxes	1.2	3.6	99.5	172.0	126.8	14.6	10.8	38.8	48.2	96.1
PAT	4.7	27.7	236.7	361.3	444.6	40.1	30.8	114.8	137.9	369.3
PAT %	0.7%	2.8%	14.0%	18.9%	22.3%	7.1%	5.6%	22.0%	8.4%	24.2%

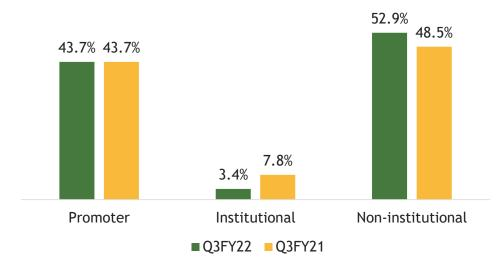
Shareholding Information



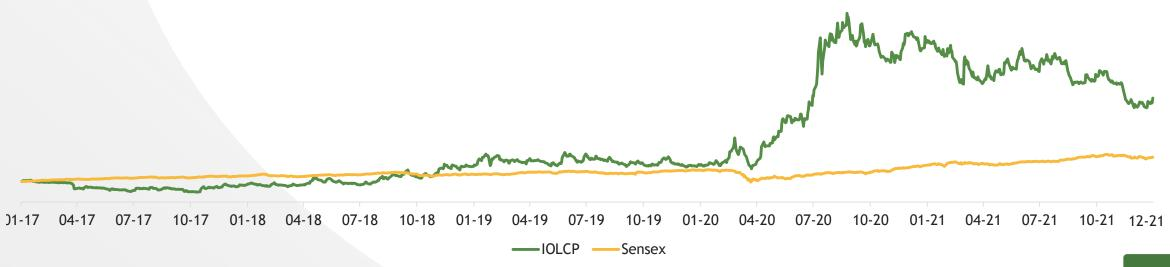
Stock Data (As on 31st December, 2021)

\$	Market Capitalization (₹)	2,837 Crs
4	Face Value(₹)	10
M	Share Price (₹)	483.4
<u></u>	EPS TTM (₹)	36.3
1	52-Week High (₹)	738.5
\	52-Week Low (₹)	424.2
Q	Symbol(NSE/BSE)	IOLCP 524164

Shareholding Pattern (%)



IOLCP 5 Years Stock Price vs Sensex







Thank You

For further details:

Mr. Pardeep Kumar Khanna , CFO

Email: pardeepkhanna@iolcp.com

Phone: +91-161-2225531-35