

Ref: NCL/CS/2021-22/38

Date: November 15, 2021

To,
The Manager
Listing Department
BSE Limited,
Phiroze Jeejeebhoy Towers,
Dalal Street,Fort
Mumbai – 400001
Script Code: 539332

To,
The Manager
Listing Department
National Stock Exchange of India Limited,
Exchange Plaza, Plot No. C-1, G – Block,
Bandra Kurla Complex, Bandra (East)
Mumbai – 400051

Script Code: NAVKARCORP

Dear Sirs,

Sub: Announcement under Regulation 30 of SEBI (Listing Obligations And Disclosure Requirements) Regulations, 2015

In accordance with Regulation 30 of SEBI (Listing Obligations and Disclosure Requirements) Regulation, 2015, we enclosed herewith investor presentation released by the Company.

Pursuant to Regulation 46 of the Listing Regulations, the aforesaid information is also available on the website of the Company i.e. www.navkarcfs.com

Thanking you,

For Navkar Corporation Limited

Deepa Gehani

Company Secretary & Compliance Officer

Encl: As above

Regd.Office: 205, 2nd Floor, J.K. Chambers, Sector-17, Vashi, Navi Mumbai-400 703



Safe Harbor



This presentation and the accompanying slides (the "Presentation"), which have been prepared by **Navkar Corporation Limited** (the "Company") are solely for information purposes and do not constitute any offer, recommendation or invitation to purchase or subscribe for any securities, and shall not form the basis or be relied on in connection with any contract or binding commitment whatsoever. No offering of securities of the Company will be made except by means of a statutory offering document containing detailed information about the Company.

This Presentation has been prepared by the Company based on information and data which the Company considers reliable, but the Company makes no representation or warranty, express or implied, whatsoever, and no reliance shall be placed on, the truth, accuracy, completeness, fairness and reasonableness of the contents of this Presentation. This Presentation may not be all inclusive and may not contain all of the information that you may consider material. Any liability in respect of the contents of, or any omission from, this Presentation is expressly excluded.

This presentation contains certain forward looking statements concerning the Company's future business prospects and business profitability, which are subject to a number of risks and uncertainties and the actual results could materially differ from those in such forward looking statements. The risks and uncertainties relating to these statements include, but are not limited to, risks and uncertainties regarding fluctuations in earnings, our ability to manage growth, competition (both domestic and international), economic growth in India and abroad, ability to attract and retain highly skilled professionals, time and cost over runs on contracts, our ability to manage our international operations, government policies and actions regulations, interest and other fiscal costs generally prevailing in the economy. The Company does not undertake to make any announcement in case any of these forward looking statements become materially incorrect in future or update any forward looking statements made from time to time by or on behalf of the Company.

Business Overview





We are the Interchange

 Through offering of facility of cargo transit from one mode to another through service offerings across Container Freight Stations (CFS's), Private Freight Terminal (PFT), Inland Container Depots (ICD's), Multimodal Logistics Parks

We are integrated for Exim & Domestic Movement

- Privilege of having a favourable location that cater to the gateway port of Nhava Sheva (JNPT)
- Having own Private Freight Terminal, facility of on-site Customs clearances, Bonded warehouses
- Rail ICD Vapi: Multimodal logistics park along with ICD Rail-PFT, equipped with unique combination of services under one roof

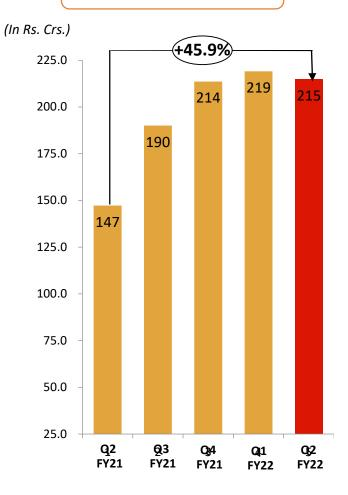
Delivering value at every turn

- Enhanced offerings like Multi-Modal Logistics Parks, Warehousing, Empty Container Depots, Cold Storage Chambers
- Consolidation of cargoes (LCL: Less than Container Load)
- Special arrangement for Hazardous Cargo's, inhouse Patho Lab
- Huge Area for parking & other ancillary services

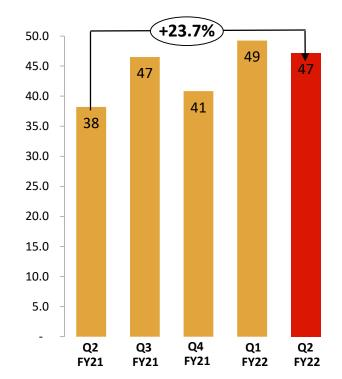
Financial Highlights



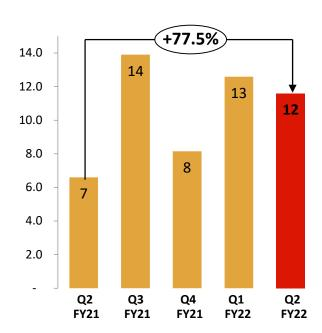




EBITDA



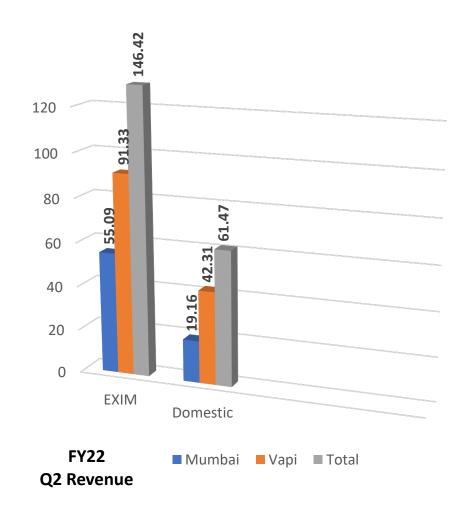
PAT

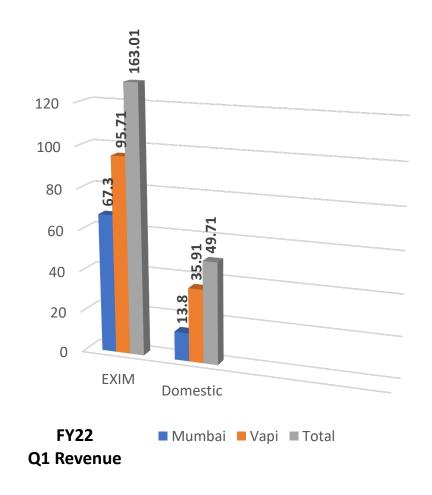


Revenue Highlights



(In Rs. Crs.)





Volumes Rise

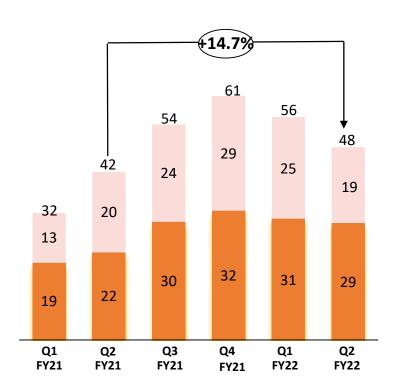


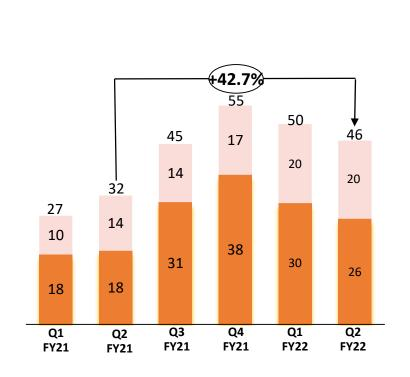
(Nos. of TEUs in '000)

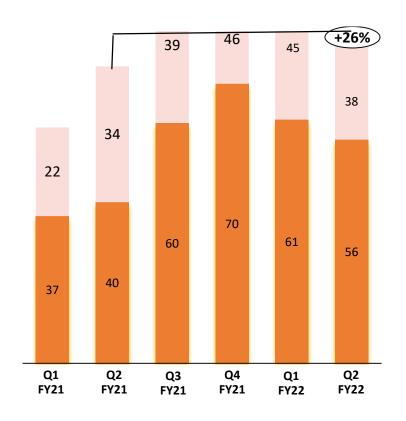
Mumbai

Vapi

Total







PFT Movement: Led by Vapi

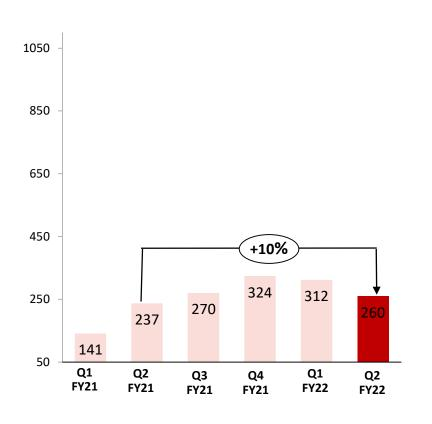


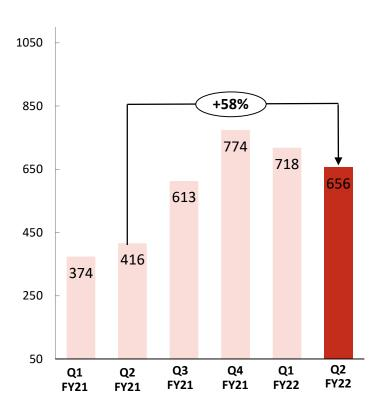
(Nos. of Trains)

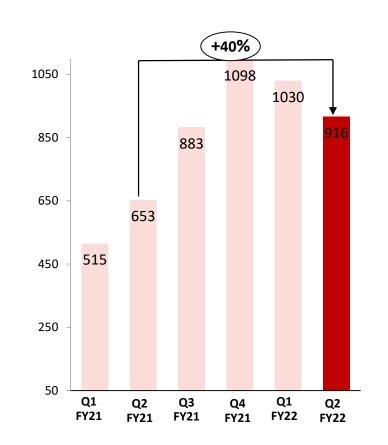
Mumbai

Vapi

Total







P&L Statement – Q2FY22



Particulars (Rs. Crs)	Q2 FY22	Q2 FY21	Y-o-Y	Q1 FY22	Q-o-Q
Revenue from Operations	214.8	147.2		219.1	
Other Operating Income	-	-		-	
Revenue from Operations (Net)	214.8	147.2	45.9%	219.1	-1.9%
Operating Expenses	142.9	90.7		145.6	
Employee Expenses	9.0	9.0		9.4	
Other Expenses	15.7	9.34		14.8	
EBITDA	47.2	38.2	23.69%	49.3	-4.2%
EBITDA <i>Margin</i>	21.3%	25.9%		21.3%	
Other Income	0.6	0.5		1.2	
Depreciation	14.0	13.5		13.8	
EBIT	33.8	25.2	34.3%	36.7	-7.9%
EBIT Margin	17.0%	17.1%		17.0%	
Finance Cost	15.0	15.6		14.9	
Profit before Tax	18.8	9.6	96.65%	21.8	-13.7%
Tax	7.2	3.0		9.2	
Profit after Tax	11.6	6.6	76.83%	12.6	-7.9%
PAT Margin	5.4%	4.5%		5.8%	

Balance sheet



Particulars (Rs. In Crores)		Sep-21	Mar-21
ASSETS			
1. Non Current Assets			
Property, Plant and Equipment		2174.75	2165.85
Capital Work-in-Progress		53.50	42.25
Investment Property		49.16	49.16
Intangible Assets		10.12	10.51
Financial Assets			
Others		6.19	7.40
Income Tax Assets (Net)		5.51	0.49
Deferred Tax Assets (Net)		18.49	27.12
Other Non Current Assets		31.31	15.43
	Sub Total – Non Current Assets	2349.04	2318.22
2. Current Assets			
Inventories		7.35	6.22
Financial Assets			
Trade Receivables		110.98	107.34
Cash and Cash Equivalents		57.66	6.90
Other Bank Balances other than cash		0.02	0.01
Loans		0.36	0.34
Others		4.63	4.91
Other Current Assets		67.96	45.50
	Sub Total – Current Assets	248.96	171.21
	Total Assets	2598.00	2489.43

Particulars (Rs. In Crores)	Sep-21	Mar-21
EQUITY AND LIABILITIES		
Equity		
Equity Share Capital	150.52	150.51
Other Equity	1688.76	1664.56
Sub Total - Equity	1839.28	1815.08
LIABILITIES		
1. Non Current Liabilities		
Financial Borrowings		
Borrowings & Other Financial Liabilities	550.70	485.06
Provisions	7.54	6.57
Sub Total – Non Current Liabilities	558.24	491.63
2. Current Liabilities		
Financial Liabilities		
Borrowings	-	14.32
Trade Payables		
Total outstanding dues of micro enterprises and small enterprises		2.76
Total outstanding dues of Creditors other than micro enterprises and small enterprises	14.17	18.59
Other Financial Liabilities	166.38	141.08
Other Current Liabilities	8.43	4.60
Provisions	8.40	4.75
Current Tax Liabilities (Net)	0.69	-3.38
Sub Total – Current Liabilities	200.48	182.72
Total Equity and Liabilities	2598.00	2489.43

Key Milestones



Commencement of operations at Ajivali

Incorporation of the CompanyAjivali CFS II

Panvel, JNPT CFS Panvel CFS approval as public bonded warehouse

Private siding at Panvel station (PFT)

Commercial notification of the private siding at Panvel

2006

2008

2009

2010

2011

2012

2014

Obtained
approvals for
managing
hazardous cargo
at Ajivali CFS II
and Panvel CFS

2015

• IPO of INR 6000 Mn

 ICD approval for NTL at Tumb, Umbergaon, Valsad district (near Vapi) 2017

• QIP of INR 1450 Mn

 Approval for Rail Private Freight Terminal (PFT) for Tumb - ICD

 Commencement of Multimodal Rail logistics operations 2018

Tumb PFT operational

2020

 Approval for CTO License (Container Terminal Operator)

• 2 Railway Rakes Purchased 2021

Extension of
Custom Notified
Area at Tumb by
4,59,914 square
feet

New ICD- at Manaba, Gujarat



- ✓ The Inter-Ministerial Committee Government of India, Ministry of Finance, Department of Revenue have accorded approval and issued Letter of Intent for setting up of an Inland Container Depot at Manaba, District Morbi, Gujarat.
- ✓ The Office of Divisional Railway Manager (Operations), Ahmedabad have accorded In-principle approval for construction of Private Freight Terminal at Manaba Taluka Maliya, Dist. Morbi connecting from Wadharwa Station of Ahmedabad Division.

The Company is contemplating to complete the terms of LOI by the timelines and make the ICD operational. The purpose of the new ICD is to have better connectivity and network to serve the customers better. Management is of the opinion that the new facility will help to acquire new customers and increase the profitability of the company.

Board Of Directors





Shantilal Jayavantraj Mehta

Chairman & Managing Director



Nemichand Jayavantraj Mehta

Whole-time Director



Ashok Kumar Thakur

Non-Executive Independent

Director



Pooja Hemant Goyal

Non-Executive Independent

Director



Sandeep Kumar Singh

Non-Executive Independent

Director



Jayesh Nemichand Mehta

Non-Executive Nonindependent Director

Management Team





Mr. Shantilal J Mehta *Chairman*



Mr. Nemichand J Mehta

Whole-time Director



Mr. Dinesh Jain

Chief Executive Officer



Mr. Anish Maheshwari

Chief Financial Officer

Equipment Bank





RTG Crane: 6



Kalmar: 29



Forklift: 60



Hydra Crane: 4



Tractor: 5



Leased Rakes: 12



Railway Lines: 3 in Mumbai and 4 in Vapi



Owned Rakes: 2



Tanker: 9



Hywa: 5



Fire: 1



Trailers: 1200+



JCB: 2

Single Interface for our Clients (Multi-Modal 3PL)





Bulk Cargo Movement

Using infrastructure of Navkar in strategic locations, movement of cargo in bulk by Indian Railway and private trains



Warehousing – Domestic and Bonded

- Domestic and Exim Warehouses
- Requirement for warehousing prior shipment
- Packaging, fumigation, barcoding, packing, labelling carried out at warehouses
- Open and closed Bonded Warehouses



Customs & Plant and Quarantine facility

- Customs facility for the examination and clearing of cargo
- Units setup for inspection and approval of agro cargo at Panvel CFS



Empty Container Storage and Repair

- Ability to store ~10,000 TEUs of empty containers
- Coupled with maintenance & repair setup which assists shipping lines for a quick turnaround of containers



3rd Party Logistics

- Ability to customise the operations on the basis of customer's requirement
- Coupling of Import/Export/ domestic rail with warehousing & last mile delivery complete 3rd party logistics can be provided
- Provision of end to end Logistics including crossdocking, hub & spoke movement and value addition in warehouse
- Seamless flow of information



Project Cargoes

- Well equipped to manage all over dimensional cargoes and out of gauge cargoes
- Constant cargo monitoring capabilities through surveillance systems to manage all cargoes including hazardous cargoes



Buffer Yard

- 5,000 Sq. ft. area designated as buffer area
- Facility dedicated to factory stuffed containers awaiting customs clearance
- Assists exporters by saving time and transportation cost



Temperaturecontrolled Chambers

- 92 Reefer plug points across the CFSs
- Temperature Controlled chambers at Ajivali CFS II, ~5000 sq. ft. capacity and 10,000 sq. ft. at ICD
 Tumb

Facilities Strategically Located



Tumb ICD:

Capacity: 474,000 TEU's

Ajivali I CFS:

Capacity: 25,000 TEU's

Ajivali II CFS:

Capacity: 65,000

TEU's

Somathane CFS:

Capacity: 445,500

TEU's

India's major co

India's major consumption centers and industrial belt of northwest India

✓ Centre of India along with Rail PFT's

Container Freight Station & Multi-modal Logistics Park (Panvel)



Particulars

Operational Since

Total Land Area

Area Custom Notified

Combined Installed Capacity per annum

Bonded Warehouse

Reefer Points

Rail Yard

Domestic Cargo Yard


Temperature controlled chambers


Hazardous Cargo


Domestic Warehouse


Connectivity

Private Freight Terminal









Vapi ICD & Private Freight Terminal



Particulars

Operational Since

Land Area

Area Custom Notified

Installed Capacity per annum

Bonded Warehouse

Reefer Points

Temperature controlled chambers

Hazardous Cargo

Connectivity

Vapi ICD

Apr 14, 2016

90 acres

1,035,197.56 sq. ft.

474,000 TEUs

5,000 Sq. ft.

100

-

✓

Rail and Road

Private Freight Terminal

- Somathane PFT operational since 2012
- Vapi PFT operational since 2018
- Link between Somathane CFS to Somathane Railway Station and Tumb ICD to Sanjan Railway Station
- Provides cargo Transport between JN Port and several inland destinations
- Rail volumes contribution increased to 75% in FY20.

ICD Tumb – Game Changer





Clearance is close to your factories



Reduced lead time for exports/imports



Consolidate and hub your exports or imports



Access to both Nhava Port and Hazira Port



20 major shipping Lines already using Tumb



LCLs and FCLs



Ability to handle ODCs and OOGs



Flexibility and Ability – For your benefit

Strategic Location-Access to Hinterlands of Western Belt

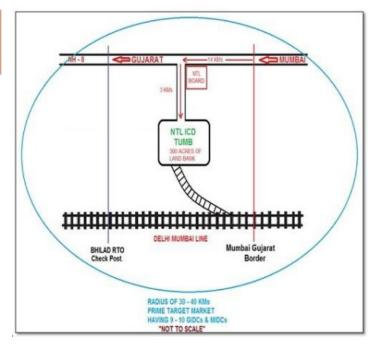


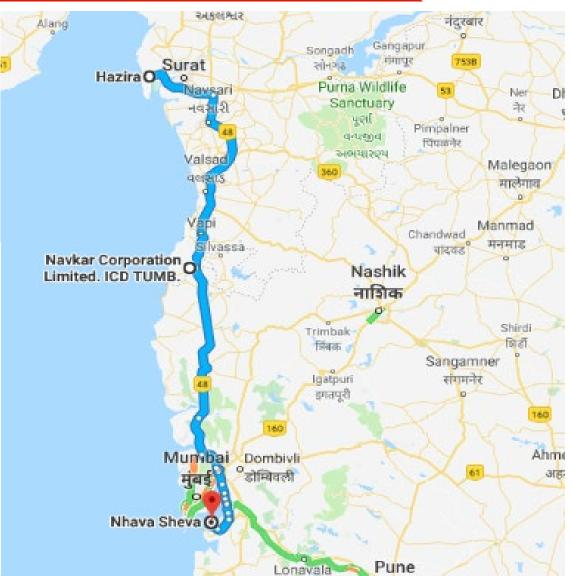
- ✓ Strategically situated between Hazira Port (166 KMs) and Nhava Sheva Port (186 KMs) & its 236 KMs from Dahej Port
- ✓ NTL ICD TUMB serves both the ports with equal efficiency and effectiveness
- ✓ Surrounded with thousands of industrial units of GIDCs & MIDCs
- ✓ Railways planning double stack container DFCC on this route

Solutions to Complex Logistics Needs

- Congestion
- Empty Yards & M&R

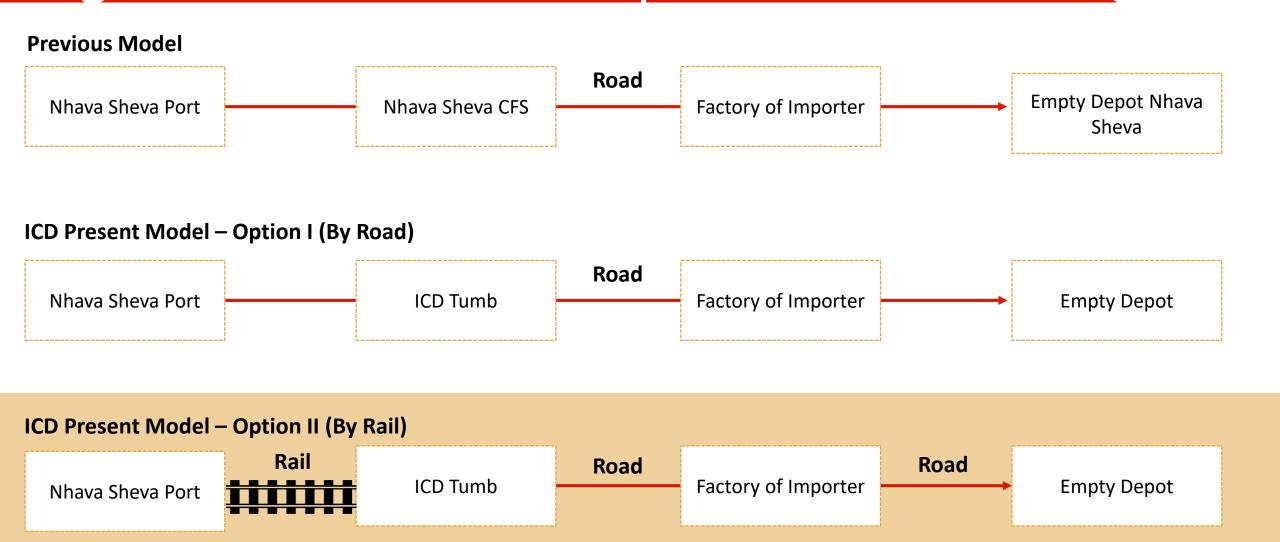
Hub and Spoke





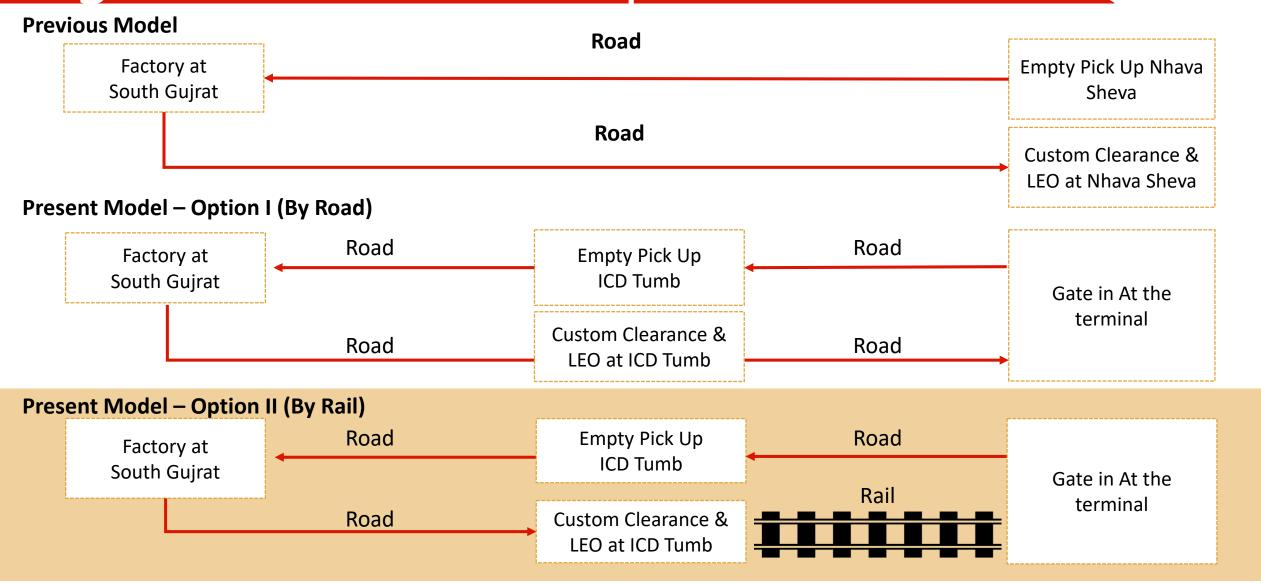
Logistics Solution - Importers





Logistics Solution - Exporters





Introduction of Direct Port Delivery: Battle for Boxes

Introduction

of DPD



- Delivery of the containers directly from the port terminals
- Containers hauled to factories without taking to the CFS
- Assured clearance of cargo in less than
 48 hours under DPD
 - ✓ Average time of seven days if routed through a CFS
- Helps to:
 - ✓ Reduce dwell time
 - ✓ transaction cost
 - ✓ Logistic cost
- Containers to be evacuated from the terminal within 48 hours, failing which the container is moved to a designated CFS

- Non-cleared & damaged containers are by default moved to a JNPT-owned CFS
 - ✓ Since April 2018, customs have allowed all CFS to handle these damaged containers which account for 10-20% of all DPD containers



Impact to Navkar

~65% -DPD containers are resent to CFS

- Because non-clearance within 48 hours
- Voluntarily by importers

30% exports, as close to 70% exports move directly to port

Government is encouraging **private participation in rail freight** among other initiatives to help clear the

DPD cargo within 24 hours which is visible in the

improving PFT operations

Awards & Achievements





2013

Awarded Certificate of Merit by the World Customs Organization, in 2013

2015

Winner of ICC Supply Chain Excellence Award 2015 in the category of CFS Management from the Indian Chamber of Commerce

2017

Awarded for highest import deliveries of containers from JNPT during the year 2017-18 by Jawaharlal Nehru Port Trust

2014

Winner of Container Freight Station Operator of the Year Award 2014 at the 5th All India Maritime and Logistics Awards

2016

Container Freight Station Operator of the Year (Specific) at the 7th All India Maritime and Logistics Awards 2016

2018

CFS of the year 2018, awarded to the CFS based upon its growth, and volume during the financial Year

2019

CFS of the year 2019, awarded to the CFS at the 9th Annual Supply Chain & Logistics Summit & Excellence Awards 2019.

Key Strengths





 ICD/Multi-modal logistics park/CFS strategically located close to NHs and connected to JNPT, Hazira and Mundra Port by road as well as through PFT



Leveraging Future Growth Opportunities

- PFT operations resulting in cost reductions and volume growth, after DFCC it will be more cost effective.
- Focus on multi-modal domestic container movement post DPD at JNPT to leverage existing infrastructure



Modern Infrastructure

- Total Area: 7.71 mn. sq. ft., of which 2.26 mn. sq. ft. is notified customs area
- Panvel CFS installed capacity: 535,500 TEUs pa
- Tumb ICD installed capacity : 474,000 TEUs pa
- Operates over 1,200 Commercial Vehicles and Commercial Equipments with RFID and GPS tracking systems



Customized Solutions

- Services like packing, labelling, bar-coding, palletizing, fumigation etc. are offered
- Repair & maintenance services are provided for container resulting in quick TAT



Experienced Management Team

- Combined logistics experience of several decades
- Instrumental in designing & implementing operational strategies efficiently



Strong Clientele Relationship

- Most of our shipping & custom house clients are satisfied and are repeat customers
- Diversified portfolio: Import -55%, Export - 18%, and others-27% of our total cargo volume as on 31st March, 2021

For further information, please contact:

Navkar Corporation Limited

CIN: L63000MH2008PLC187146

Mr. Anish Maheshwari Chief Financial Officer anish@navkarcfs.com

www.navkarcfs.com

