

Creating value. Sharing Value.



February 7, 2023

BSE Limited

Phiroze Jeejeebhoy Towers, Dalal Street, Fort, Mumbai 400001

Scrip Code: 532504

National Stock Exchange of India Limited

Exchange Plaza, Bandra Kurla Complex, Bandra (East), Mumbai 400051

Symbol: NAVINFLUOR EQ

Dear Sir/Madam,

Subject: Intimation of Schedule of Analyst / Institutional Investor Meet

Pursuant to Regulation 30 of SEBI (Listing Obligations and Disclosure Requirements) Regulations, 2015, we would like to inform you that the officials of Navin Fluorine International Limited ('the Company') will be participating in Axis Capital India Conference -2023 on February 8, 2023.

Presentation to be made at the Meeting is enclosed. Discussions will be based on publicly available information. Kindly note that changes may happen due to exigencies on the part of Host / Company.

This intimation is also being made available on the Company's website at: https://www.nfil.in/investor/comp_announce.html

Request you to take this intimation on record.

Thanking you,

For NAVIN FLUORINE INTERNATIONAL LIMITED

Niraj B. Mankad President Legal and Company Secretary





Navin Fluorine

Safe Harbor



This presentation and the accompanying slides (the "Presentation"), which have been prepared by Navin Fluorine International Limited (the "Company"), have been prepared solely for information purposes and do not constitute any offer, recommendation or invitation to purchase or subscribe for any securities, and shall not form the basis or be relied on in connection with any contract or binding commitment whatsoever. No offering of securities of the Company will be made except by means of a statutory offering document containing detailed information about the Company.

This Presentation has been prepared by the Company based on information and data which the Company considers reliable, but the Company makes no representation or warranty, express or implied, whatsoever, and no reliance shall be placed on, the truth, accuracy, completeness, fairness and reasonableness of the contents of this Presentation. This Presentation may not be all inclusive and may not contain all of the information that you may consider material. Any liability in respect of the contents of, or any omission from, this Presentation is expressly excluded.

Certain matters discussed in this Presentation may contain statements regarding the Company's market opportunity and business prospects that are individually and collectively forward-looking statements. Such forward-looking statements are not guarantees of future performance and are subject to known and unknown risks, uncertainties and assumptions that are difficult to predict. These risks and uncertainties include, but are not limited to, the performance of the Indian economy and of the economies of various international markets, the performance of the industry in India and world-wide, competition, the company's ability to successfully implement its strategy, the Company's future levels of growth and expansion, technological implementation, changes and advancements, changes in revenue, income or cash flows, the Company's market preferences and its exposure to market risks, as well as other risks. The Company's actual results, levels of activity, performance or achievements could differ materially and adversely from results expressed in or implied by this Presentation. The Company assumes no obligation to update any forward-looking information contained in this Presentation. Any forward-looking statements and projections made by third parties included in this Presentation are not adopted by the Company and the Company is not responsible for such third party statements and projections.









Strong **Growth** with **Healthy** margins





J3FY23

Operating Revenue

+49%

Rs. 564 crores



Operating EBITDA

Rs. 156 crores



+ 58%

Operating PBT

+ 41%

Rs. 121 crores



Margins Profile

Operating EBITDA

27.6%

+159 Bps

Operating PBT



21.5%

-118 Bps

- Revenue crossed a new milestone of Rs. 500
 Crores and Operating PBT crossed Rs. 100
 Crores
- ✓ EBITDA Margin improved significantly due to capacity ramp up and product mix



Setting new **Performance** benchmarks





9MFY23

Operating Revenue

+32%

Rs. 1380 crores



Operating EBITDA

Rs. 349 crores



+ 34%

Operating PBT

+ 25%

Rs. 280 crores



Margins Profile

Operating EBITDA

Operating PBT



25.3%

20.3%

+30 Bps

-109 Bps

- ✓ Achieved almost full year (FY22) Revenues in 9M FY23
- ✓ Depreciation increased due to capitalization of the new plants impacting PBT Margin



Business Units Redefined



Refrigerant Gas Inorganic Fluorides HPP CDMO Specialty CRAMS Specialty Chemicals

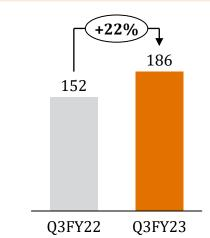
- Three of our plants i.e. HPP, MPP and the one dedicated for Agrochemical Intermediate started commercial production
- New milestones achieved: Quarterly Consolidated Revenues Crossed Rs. 500 Crores and Operating PBT crossed
 Rs. 100 Crores
- Performance to be now tracked on consolidated basis. Consolidated Revenues include performance of our subsidiaries like Navin Fluorine Advanced Sciences Limited (NFASL)

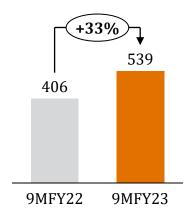


Record Consolidated Quarterly Performance

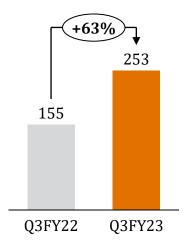


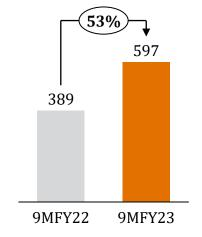
Specialty





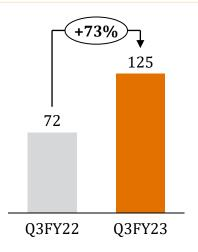


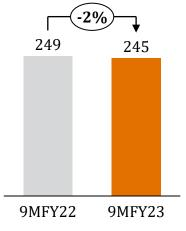














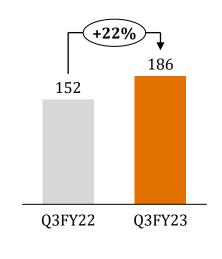
^{*} Consolidated Performance includes MOL, NFSAL and others

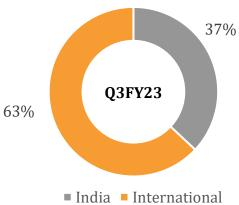
^{*}excludes intercompany sales

Business Vertical - Specialty Chemicals



Revenues (Rs. Crs)





- Highest quarterly revenue achieved in Q3 FY23
- Successful completion of plant audits by four multi-national MNC customers
- MPP and dedicated plant for Agrochemical Intermediate started during Q3FY23 and supplied the first batches of commercial products



Q3FY23 Highlights

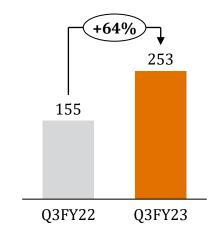
^{*} Consolidated Performance includes MOL, NFSAL and others

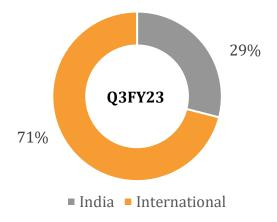
Business Vertical - HPP





Revenues (Rs. Crs)





^{*} Consolidated Performance includes MOL, NFSAL and others

Q3FY23 Highlights

- Highest quarterly revenue achieved in in Q3 FY23
- New plant in Dahej achieved close to designed capacity in December
- New project in Surat to start production from Q2FY24

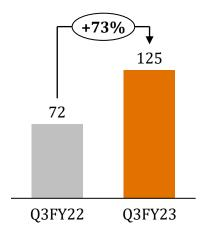


Business Vertical - CDMO





Revenues (Rs. Crs)





^{*} Consolidated Performance includes MOL, NFSAL and others

Q3FY23 Highlights

- Highest quarterly revenue achieved in in Q3 FY23
- c-GMP-3 capacity expansion on track
- Business on strong footing and primed for further capacity expansion









Consolidated Profitability Statement



Particulars (Rs. Crs.)	Q3 FY23	Q3 FY22	Y-o-Y Change %	Q2 FY23	Q-o-Q Change %	9M FY23	9M FY22	Y-o-Y Change %
Net Revenue from Operations	563.6	379.0	49%	419.2	34%	1,380.3	1044.4	32%
Raw Material	246.4	168.2		183.6		612.3	468.9	
Employee Expenses	68.6	46.9		57.2		176.5	134.3	
Other Expenses	93.0	65.4		84.6		243.0	180.7	
Operating EBITDA	155.6	98.6	58%	93.8	66%	348.5	260.6	34%
Operating EBITDA Margin	27.6%	26.0%	159 Bps	22.4%	522 Bps	25.3%	25.0%	+30 Bps
Interest Expenses	9.2	0.4		4.0		13.5	1.3	
Depreciation	25.0	12.1		17.7		55.0	36.0	
Operating PBT	121.4	86.1	41%	72.2	68%	280.0	223.3	25%
Operating PBT Margin	21.5%	22.7%	-118 Bps	17.2%	432 Bps	20.3%	21.4%	-109 Bps
Other Income	9.9	7.5		10.9		31.7	26.8	
Exceptional items	0.0	0				0.0	0	
Profit before tax	131.3	93.6		83.1		311.7	250.1	
Tax	24.7	24.8		25.2		72.9	62.2	
Profit After Tax	106.6	68.8	55%	57.8	84%	238.8	187.9	27%
(Loss) from Associates and joint ventures (net)		0.0		0.0		0.0	0.0	
Profit for the period	106.6	68.8	55%	57.8	84%	238.8	187.9	27%
Other Comprehensive Income								
Items that will not be reclassified to Profit & Loss (net of tax)	2.79	0.28		-1.09		0.7	-0.7	
Total Comprehensive income for the Period	109.4	69.1	58%	56.7	93%	239.50	187.2	28%



Standalone Profitability Statement



Particulars (Rs. Crs.)	Q3 FY23	Q3 FY22	Y-o-Y Change %	Q2 FY23	Q-o-Q Change%	9MFY23	9MFY22	Y-o-Y Change 9
Net Revenue from Operations	423.5	367.0	15%	366.4	16%	1,176.7	1,005.2	17%
Raw Material	191.2	162.0		161.7		528.7	448.3	
Employee Expenses	55.9	40.5		46.9		146.7	113.9	
Other Expenses	68.5	66.4		67.8		203.5	183.4	
Operating EBITDA	107.9	98.1	10%	90.0	20%	297.8	259.7	15%
Operating EBITDA Margin	25.5%	26.7%	-126 Bps	24.6%	92 Bps	25.3%	25.8%	-52 Bps
Interest Expenses	0.7	0.4		0.3		1.3	1.1	
Depreciation	12.2	11.2		11.8		35.5	33.1	
Operating PBT	95.0	86.5	10%	77.9	22%	261.0	225.5	16%
Operating PBT Margin	22.4%	23.6%	-115 Bps	21.3%	118 Bps	22.2%	22.4%	-25 Bps
Other Income	9.7	7.2		8.4		32.4	23.4	
Exceptional items	0.0	0		0.0		0.0	0.0	
Profit before tax	104.7	93.7		86.3		293.3	248.9	
Tax	23.1	24.6		22.2		68.7	61.2	
Profit After Tax	81.6	69.2	18%	64.1	27%	224.7	187.7	20%
Other Comprehensive Income								
Items that will not be reclassified to Profit & Loss (net of tax)	0.12	0.1		0.3		0.4	-0.6	
Total Comprehensive income for the Period	81.7	69.3	18%	64.4	27%	225.1	187.1	20%









Navin Fluorine at glance







Manufacturing **plants strategically located** closer to major ports



Strong global partners including pharma and Agro Innovators



One of **Largest Integrated Specialty Fluorochemical c**ompany in India



Over **50 years** of expertise in Handling Fluorine



Built "India's only plant with high pressure fluorination capabilities with cGMP compliance" for CDMO Business



"RESPONSIBLE CARE" certification

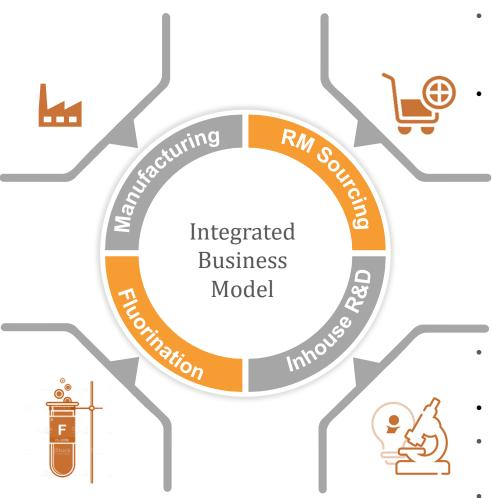


Integrated Business Model



- Chemical Complex at Surat spread over 135 acres, houses Refrigerant, Inorganic & Specialty Chemicals Plants
- cGMP Compliant facility for CDMO in Dewas
- New Greenfield Investment commissioned in Dahej

- **Pioneered Manufacturing** of Refrigerant Gases in India
- Over 45 years of experience in handling Fluorine
- Extensive expertise focusing on specialty fluorine chemistry



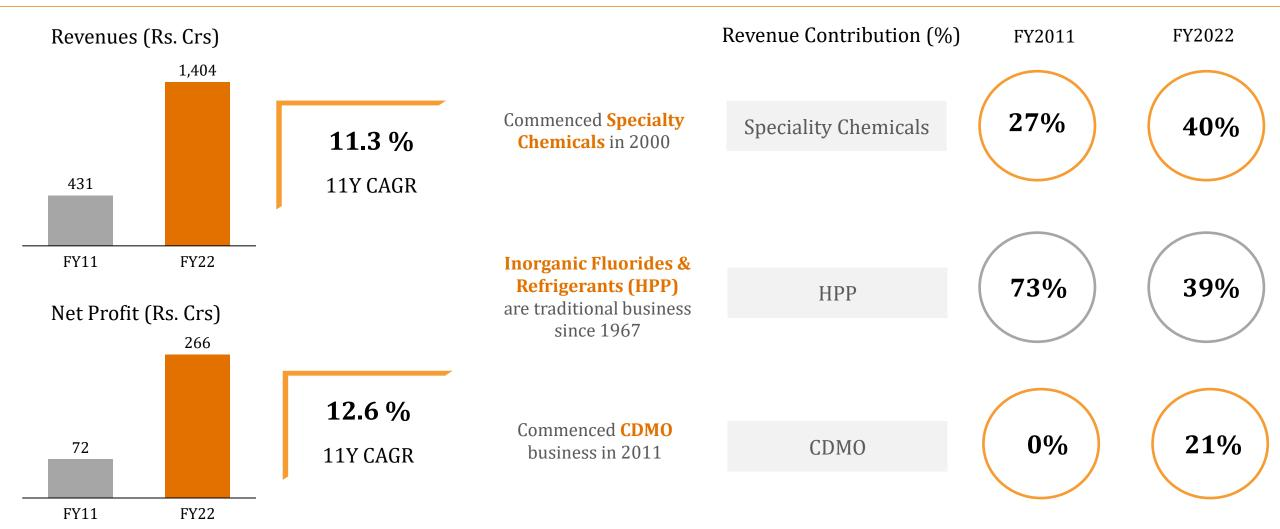
- Backward integration for Raw material through 25% JV partner in the only Fluorspar beneficiation company in India
- Diversified sourcing of Fluorspar away from China

- State-of-the-art R&D centre Navin Research Innovation Centre at Surat
- **DSIR approved** R&D Centre
- Supports in product addition & process efficiency in all business units
- R&D strength augmented by Manchester Organics Acquisition



Our **Delivery**





^{*}Figures from 2016-17 to 2020-21 are as per Ind AS and for earlier periods as per IGAAP and hence not directly comparable



^{*} CDMO business generating revenue since FY13 and Excludes Revenue from Dahej Operations of Rs. 55.68 Crs till 30th November 2017 for FY18

Reinforcement of **Trust**



Delivering on the 3P Strategy (Product, Platform and Partnerships) through New Capex Programs



\$410 Mn Multi Year Contract in **High Performance Product (HPP)**



Beginning of **New Partnership** in agrochemicals backed by multi year supply contract



Launch of new products in agrochemicals through **Multi-Purpose**Plant (MPP)



Manufacturing and supply of a new Fluoro speciality molecule covering all three business drivers : 3 P's - Product, Platform & Partnerships



HPP Manufacturing Plant inaugurated





Gujarat CM and Honeywell inaugurated HPP manufacturing plant of NFASL.

Navin Fluorine had entered into \$410 million contract with Honeywell International Inc. for manufacture and supply of a High-Performance Product (HPP) in the fluorochemical space

Royalty free access to technology

Capex funded through internal accruals & debt

Trial Supply Commenced Commercial Supply to commence shortly





Core Business Strategy





Presence into Highdemand specialized product basket Customer's clear choice - Strong pillar of Partnership Valuable and
Dependable
Fluorochemical
Company



Increase share of CDMO & Specialty which now contributes ~61% of the Topline



Innovation & Change growth

- Moving into the new High-Performance Product (HPP) vertical in the fluorochemicals space



Investment In MPP (Multi Purpose Plant) – Entering into portfolio of new products for next phase of growth

Journey of Transformation continues...









Our Approach to **Sustainability**



Approach

Environment

Social

Governance



- ✓ Robust Internal Controls
- ✓ Building resilience towards climate change
- ✓ Reduce our impact on environment and nature
- ✓ Audit Discipline

- ✓ Employees
- ✓ Customer and Vendors
- ✓ Community

- ✓ Controlled Growth
- ✓ Balanced Approach
- ✓ Board of Directors
- ✓ Trust
- ✓ Think Long-Term
- ✓ Specialisation



Environmental Commitment



Systems driven

Continues to invest in environmental management systems, coupled with environmental due diligence and disaster planning & response systems

Minimising carbon footprint

Outlined a policy to progressively reduce energy and greenhouse emissions intensity while utilising cleaner processes and fuels

Audit discipline

Addressed the HSE subject through a documental and process discipline, marked by audits and compliances, strengthening business sustainability

Environment Conservation Initiatives

Moved Company's manufacturing units closer to carbon neutrality; Treated wastewater from the community wastewater treatment plant was recycled to conserve freshwater at its Surat unit and recycled 2000 KL of wastewater per day in the cooling towers

Took an initiative to supply a few finished products in bulk packaging, eliminating packaging waste.

In a few process plants, the Company installed two-stage scrubbing units to eliminate fugitive emissions

Dewas unit is operating a zero liquid discharge facility, and the treated wastewater was recycled for utility operations & irrigation purposes. Also, this unit participated in the Green Mahotsav programme organised by the Madhya Pradesh State environment ministry, strengthening tree plantation.

Waste streams were converted into calcium chloride and sold to endusers, enhancing waste reuse

Process emission is connected with a monitoring system equipped with a notifying mechanism in the event of abnormality.

Environment Approach

Our environmental priority through various initiatives that leveraged the 3Rs

Reduce Replace Recycle





Social Programme



Social Programme

- ✓ Secured the integrity of processes and practices through a Job Hazard Analysis coupled with Standard Operating Procedures.
- ✓ Robust engineering control system for handling toxic chemicals through pipeline within the facility and eliminating chemical exposure & manual handling hazards.
- ✓ Provided PPEs to all employees and contractors, and provisions of a breathing airline system while working in confined areas and handling toxic materials in plant operations.
- ✓ Installed well designed Fire Life safety system at each manufacturing unit in compliance with National Standards and State Factories rules.
- ✓ Implemented behavior-based safety programs to enhance and strengthen the safety culture.

- ✓ Segregated plants into zones with separate entry and exit points to ease in contact tracing and control personnel movement
- ✓ Ensured employee and contractor workers' health and hygiene; initiated daily thermal screening, and oxygen and pulse monitoring of all employees and contractors as part of COVID protocols.
- ✓ Formed two teams to drive a communication network during crises (a) RMO - Risk Management Office at the head office, closely connected with (b) Site Risk Management Committee (SRMC) at each manufacturing site

Social Approach

'S' comprises the role of

Harmonious Industrial Relations

Safety

Wellbeing



At Navin Fluorine, our people-driven ferment has progressively enriched, resulting in sustainable and superior performance.



Governance Best Practice



Governance Programme



Reported NO

- ✓ Defaults for repayments, creditors, dividends and statutory dues
- Auditor qualification against the Company
- ✓ Re-statements of financial statements
- ✓ Allegations of financial imprudence



Structured policies and processes addressed investor grievances



Accepted all resolutions proposed by the Board to shareholders



Employed a rigorous Board evaluation policy; Board comprised eminent members



Implemented an active succession pipeline for critical roles and the Board



Carried out an Internal audit through an independent audit firm reporting directly to the Audit Committee



Implemented two ESOP plans

Composition of Committees

Out of four Members of Nomination and Remuneration Committee, three are Independent and one Non-Executive

Out of four Members of the **Audit Committee**, three were Independent and one Non-Executive

All three Members of **Stakeholders Relationship Committee** were Independent

Out of three Members of the Corporate Social Responsibility Committee, two were Independent



Diversity of thought and experience



Mr. Vishad P. Mafatlal

Chairman

He is an industrialist having varied experience of over 25 Years in the field of Textiles and Chemicals. He holds a Bachelor of Science Degree in Economics from University of Pennsylvania, Wharton School.

Mr. Sudhir G. Mankad

Independent Director

He is a retired IAS officer and has served in senior positions, both with the Government of India and Government of Gujarat. He holds a Master's degree in Arts (History) from the University of Delhi and also has a diploma in Development Studies from the Cambridge University.

Mr. Ashok U. Sinha

Independent Director

He has a wealth of experience, competencies and expertise from his leadership journey at Bharat Petroleum Corporation Ltd. He has a BTech in Electrical Engineering from IIT, Kanpur, and a Post Graduate Diploma in Management from IIM, Bangalore, with specialisation in Finance.

Mr. Mohan M. Nambiar

Non-Executive Non-Independent Director

He has a vast experience of over 59 years. He was associated for more than 26 years with the Associated Cement Company Ltd., including 6 years as its Managing Director. He is a commerce graduate and member of the Institute of Chartered Accountants of India.

Mr. Harish H. Engineer

Independent Director

He has varied experience of over 44 years in the banking sector. He retired as executive director, wholesale banking of HDFC Bank Ltd. He has a Bachelor's degree in Science and also a Diploma in Business Management from the Hazarimal Somani College, Mumbai.

Mr. Sujal A. Shah

Independent Director

He has an experience of over 29 years in the fields of Valuation, Due Diligence, Corporate Restructuring, Audit and Advisory. He is a commerce graduate and member of the Institute of Chartered Accountants of India.

Mr. Pradip N. Kapadia

Independent Director

He is a senior partner in Vigil Juris, advocates and solicitors, Mumbai and has an experience of over 45 years in the legal field. By qualification, he is B.A., LLB. He is advocate and solicitor.

Mr. Atul K. Srivastava

Independent Director

He has an experience of over 45 years in large corporates, in the areas of Finance, Accounting, Taxation and Commerce. He is a Science Graduate and a Fellow Chartered Accountant - B. Sc (Hons), FCA.

Ms. Apurva S. Purohit

Independent Director

She is a prominent Indian Business leader with over 30 years of experience in the media and entertainment industry. She has managed a diverse portfolio of businesses in partnership with private equity players and promoters, from early stage businesses to mature ones. She has a postgraduate diploma in management from IIM, Bangalore.

Mr. Sunil S. Lalbhai

Independent Director

He is an industrialist having varied experience of over 32 years in chemicals and general management. He is a science graduate and holds M.S degree in chemistry from USA and also M.S degree in economic planning & policy from the Boston University of USA.

Ms. Radhika V. Haribhakti

Independent Director

She has over 30 years of experience in Commercial and Investment Banking with Bank of America, JM Morgan Stanley and DSP Merrill Lynch. She now offers advisory services as RH Financial, but is primarily engaged as an Independent Director on multiple Boards. She is a commerce graduate and holds Post Graduate Diploma in Management from IIM, Ahmedabad.

Mr. Radhesh R. Welling

Managing Director

With 25 years of work experience, Mr. Welling has worked in and handled many functions ranging from Innovation to Sales & Marketing to Corporate Strategy to Manufacturing, across multiple geographies. He has obtained Mechanical Engineering degree from National Institute of Technology, India and has done his Masters in International Business from IIFT, New Delhi. He has also done his MBA from IMD, Lausanne, Switzerland.



Balanced Board with Experience and Expertise



9 of 12

Directors

are

Independent

Board Demographics

Highly engaged Board

actively involved in **NFIL's strategic transformation**



66 years median director's age



meetings during FY2022

17
Board Committee

8 Board

Separate



83% 10 of 12 directors are non-executive

Board Independence

75%



2 Women

Directors on the Board

Highly Experienced Board to chair Committees

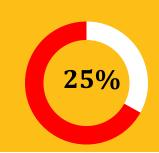
Audit Committee

CSR Committee

Nomination & Remuneration Committee

Stakeholders Relationship Committee

Risk Management Committee



Chairman & MD

3 Directors
inducted in last 2 Years



Deepen respect for contribution to **Societal Goals**



5.28 Crores

Total CSR expenditure for the year ended March 31,2022
Touched and improved approx. 23,613 lives through community
development initiatives

HEALTH AND MEDICAL CARE

NFIL's mobile health van regularly visits villages in and around Surat and Dewas. The team comprised doctors and supporting staff who checked villagers for respiratory, gastro-intestinal, fever, muscle-skeletal, ENT, eye, dental, skin and chronic ailments. And also provided medical vans to Surat Municipal Corporation for COVID-19 rapid tests in remote villages. The Company contributed to Charutar Arogya Mandal for reinforcing the oxygen supply system, extending the central oxygen pipeline for COVID patients and purchasing air conditioners, PPE kits and large disposable rubber gloves.

ADDRESSING THE OLD AND INFIRM

Shri Sadguru Seva Sangh Trust (SSSST) is the largest NGO supporting blindness eradication. The Company assisted SSSST in procuring surgical and laboratory equipment for the glaucoma department of its eye hospital in Chitrakoot. Also, supported Blind People's Association (BPA) in four projects which related to the prevention of blindness and rehabilitation services, skill training and livelihood programme, early childhood education and livelihood and self-employment. The Company also provided wheel chairs, hearing aids and various machines for differently abled patients.

CHILD CARE

NFIL collaborated with Salaam Balak Trust, an NGO addressing the needs of street children in Mumbai, covering child development from physical and medical needs to educational, social, cultural and vocational interventions. The Company provided financial support of monthly grocery to a shelter home in Mumbai. Also contributed to Society for Rehabilitation of Crippled Children (SRCC), which was used fo procuring a Philips CX50 Compact Xtreme Ultrasound System for its hospital in Mumbai. The CX50 supports premium performance 2D and Doppler for examination needs like abdominal, vascular, breast, paediatrics, surgical and cardiac among others

CONSERVATION OF NATURE

NFIL helped Prayas to support its work in the areas of animal welfare, bird rescue and rehabilitation.

SPORT

Supported Olympic Gold Quest to help India fulfill its mission to win Olympic gold medals. The Company funded trainees in shooting, badminton, archery, boxing, wrestling and athletics.

CONSUMER EDUCATION

NFIL contributed to CERC, which helped fund its weekly digital magazine on consumer education and consumer grievance redressal through Grahak Suvidha Kendra.



Thank You Note





For further information, please contact:

Company:



Navin Fluorine International Ltd. CIN: L24110MH1998PLC115499

Partha Roychowdhury Chief Executive Officer of HPP and Interim Chief Financial Officer partha.roychowdhury@nfil.in

www.nfil.in

Investor Relations Advisors:



Orient Capital (a division of Link Group)

Ms. Payal Dave +91 9819916314

payal.dave@linkintime.co.in

Mr. Rajesh Agrawal +91 9967491495

rajesh.agrawal@linkintime.co.in

Ms. Rasika Sawant +91 9594457518

rasika.sawant@linkintime.co.in

www.orientcap.com

