



Schedule 'A' Company under Ministry of Defence, Govt. of India

Defence & Aerospace | Mining & Construction | Rail & Metro

Ref: CS/SEs/340 22.06.2023

National Stock Exchange of India Limited

Listing Compliance Department

Exchange Plaza, Bandra - Kurla Complex

Bandra (East),

MUMBAI - 400 051

Symbol: BEML

The BSE Limited

Listing Compliance Department

P.J. Towers, 26th Floor, Dalal Street,

MUMBAI - 400 001

Scrip Code: 500048

Dear Sir / Madam,

Sub: Presentation of Analysts / Investors meet - under Regulation 30 of SEBI (LODR) Regulations

2015 – Reg

Ref: Our letter CS/SEs/338 dt. 19.06.2023

Please find enclosed herewith a copy of Presentation made at the Investors webinar hosted by Stock Broker M/s **Prabhudas Lilladher** on Thursday, the **22nd June, 2023 from 1600 Hours**, through Virtual mode.

Please find link of Video recordings of the proceeding of above-mentioned webinar:

https://www.bemlindia.in/investors/presentation-information-to-investors-analysts/

Thanking you.

Yours faithfully For BEML LIMITED

Jai Gopal Mahajan

Company Secretary & Compliance officer

Encl: As above





Investors Meet

22nd June 2023



www.bemlindia.in



DISCLAIMER



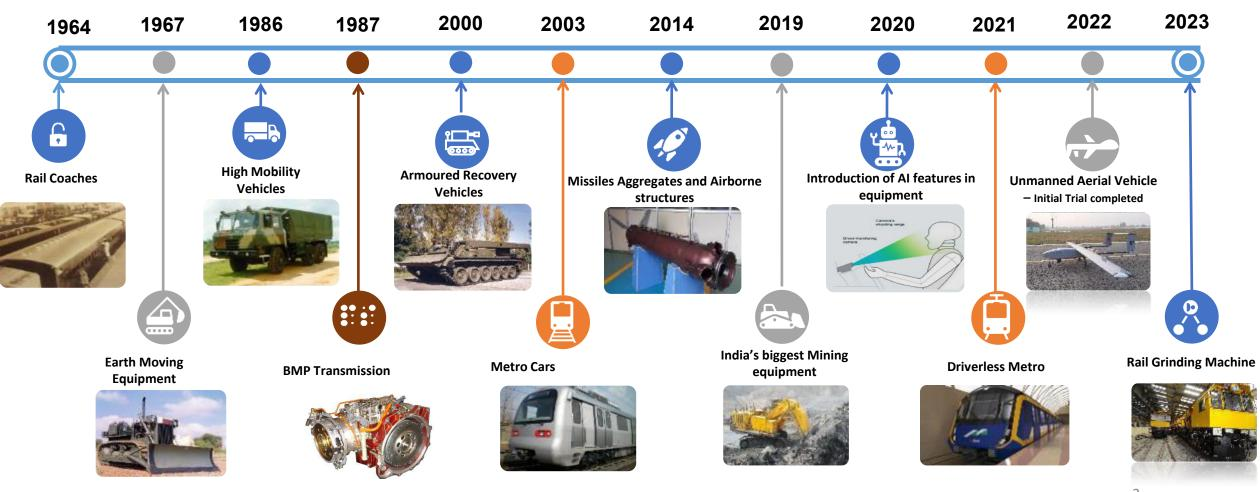
Statements in this presentation describing the Company's performance may be "forward looking statements" within the meaning of applicable securities laws and regulations. Actual results may differ materially from those directly or indirectly expressed, inferred or implied.

Important factors that could make a difference to the Company's operations include, among others, economic conditions affecting demand/supply and price conditions in the domestic and overseas markets in which the Company operates, changes in or due to the environment, Government regulations, laws, statutes, judicial pronouncements and/or other incidental factors.





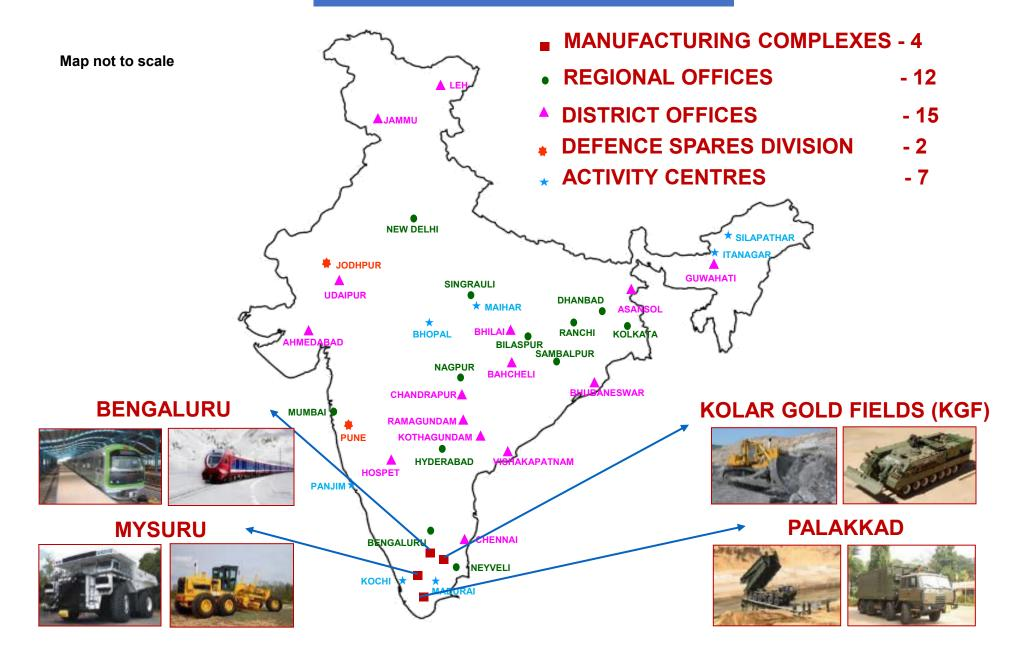
EVOLUTION OF PRODUCTS





PAN INDIA - NETWORK









About BEML Limited



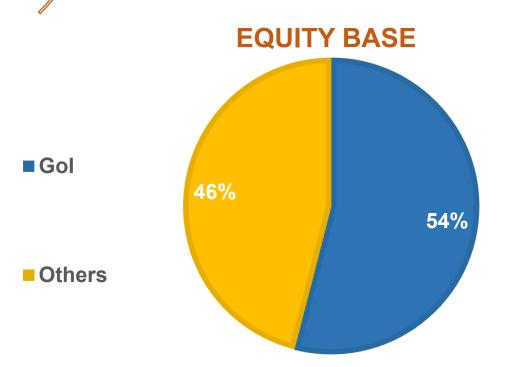
Incorporated: 11th May 1964



A Mini Ratna 'Category 1' Company under the Ministry of Defence, Govt. of India.



Serves to Core Sectors of Economy: Defence & Aerospace, Coal, Mining, Steel, Cement, Power, Irrigation, Construction, Infrastructure, Railways and Metro Transportation System.









Major Products manufactured by BEML Limited



DEFENCE & AEROSPACE

MINING & CONSTRUCTION

RAIL & METRO

> Metro Cars - Delhi, Bengaluru,

Maintenance Vehicles – Diesel

Electric Tower Car, Rail Grinding

Machine, Catenary Maintenance

Jaipur, Kolkata, Mumbai

- High Mobility Vehicles (HMV)
 - Bridge Systems
 - **❖** Missile Launchers
 - Radar Systems
- Combat Mobility Vehicles
 - **❖** Armoured Recovery Vehicle
 - **❖** Armoured Repair & Recovery vehicle
 - Mine Ploughs
- > Aggregates
 - **❖** BMP Transmission
 - ***** Ejector & Air Cleaner
 - **❖** Hull for T-72
- > Aircraft Towing tractors
- > Aircraft Weapon Loader
- > Ground Support & Handling Equp.
- > Tank Transportation Trailers
- **→ Milrail Wagons**
- > Rocket Motor Casings for Missile
- > Airborne Structure & Assemblies
- Construction eqpt to E-in-C, DGBR



> Bull Dozers (90 − 860 FHP)



➤ Dumpers (35 Ton–205 Ton)



> Electrical Multiple Units

(Driverless)



> Excavators (0.3 - 12 Cu.m)



> Shovels / Walking Dragline



> Water Sprinklers (28000 - 70000 Litres)



(137, 145 & 285 HP)



- > Front End Loaders
- Backhoe Loader



Passenger Coaches

> Treasury Vans

Vehicle





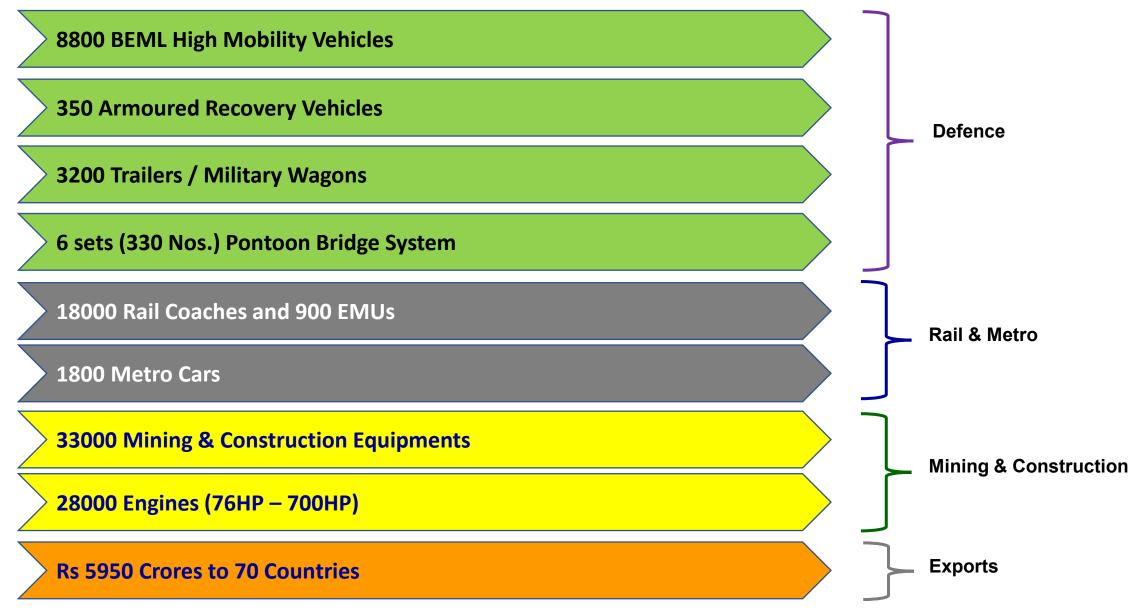
- > Motor Graders

 - Pipe Layers / Wheeled Dozers / Tyre Handlers / **Under Ground Mining Equipment**



MAJOR ACCOMPLISHMENTS







GLOBAL MARKET

Latin America

No. of Equipment: **71**

No. of Countries: **04**

North America

No. of Equipment: **02**

No. of Countries: 02

▽ Exported

1200 + Equipment to 70 countries

□ Defence:

Israel, Suriname, Honduras & Bhutan

Sri Lanka & Bangladesh

✓ Mining & Construction :

Across the Globe

✓ MoD identified BEML to set-up office in Kenya - Registered Jan. 2021

Africa

No. of Equipment: **409**

No. of Countries : **24**

Europe

No. of Equipment: 37

No. of Countries: 10

Middle East

No. of Equipment: **453**

No. of Countries: 11

CIS

No. of Equipment: **03**

No. of Countries: **02**

SAARC

No. of Equipment: **213**

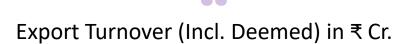
No. of Countries: 05

Asian

No. of Equipment: **102**

बी ई एम एल

No. of Countries: 11

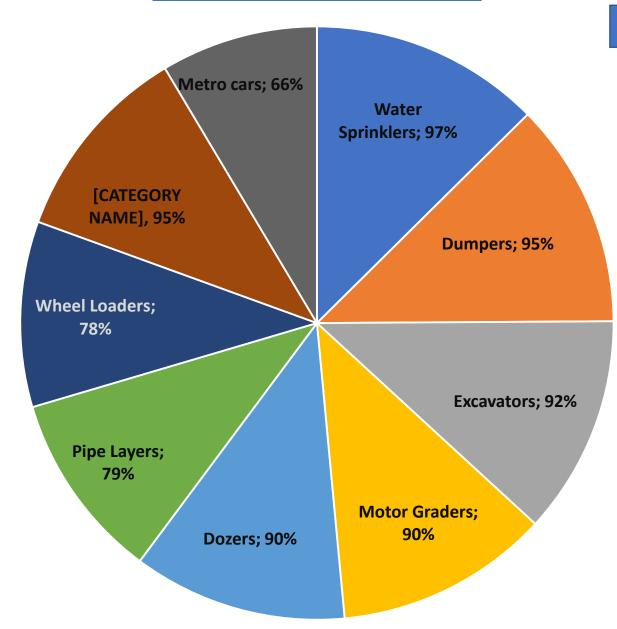


2019-20	2020-21	2021-22	2022-23
62	463	565	830



INDIGENISATION





INDIGENOUSLY DESIGNED & DEVELOPED



190 Ton and 150 Ton Dump Truck



180 Ton Electrical / Diesel Excavator



117 hp Heli portable Dozer & Dozer with PAT



Medium Bullet Proof Vehicle 'Gaur'



Unmanned Train Operation (Driverless) Metro Rolling Stock

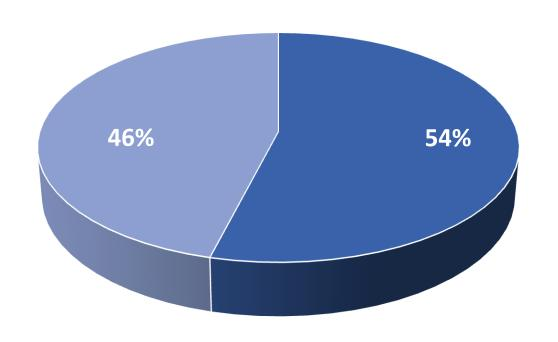


Mechanical Minefield Marking Equipment (MMME – MKII)



SHARE HOLDING PATTERN





■ Gol ■ Others

Category	As on 31.03.2023			
Government of India	54.03%			
Mutual Funds	17.75%			
Resident Individuals	15.95%			
Foreign Portfolio - CORP	5.45%			
Bodies Corporates	2.42%			
Qualified Institutional Buyer	1.45%			
Non-Resident Indians	0.89%			
HUF	0.54%			
Alternative Investment Fund	0.52%			
Trusts	0.45%			
Non Resident Indian Non Repartriable	0.35%			
IEPF	0.17%			
Clearing Members	0.04%			
Total	100.00%			



KEY HIGHLIGHTS



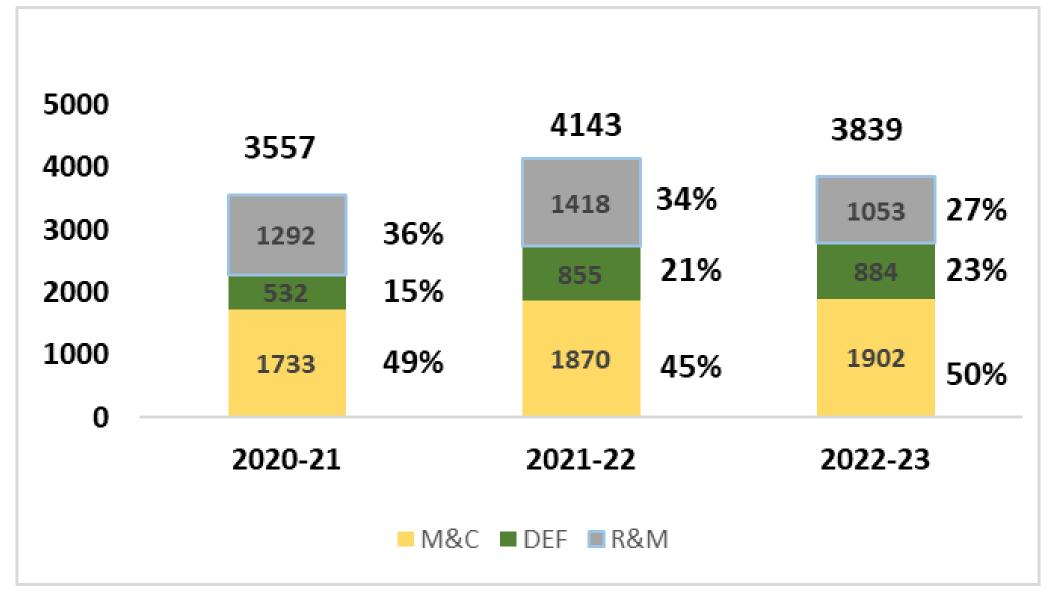
PARTICULARS	Units	2019-20	2020-21	2021-22	2022-23
Market Capitalization	Rs. Crs	1886	5228	7566	5235
Share Price (as on end period)	Rs.	453	1255	1817	1257
Net Worth	Rs. Crs	2257	2224	2307	2395
Working Capital	Rs. Crs	2730	2774	2822	2480
Manpower	No	6602	6053	5573	5197
Gross Margin (EBITDA)	%	4.49	5.70	7.75	10.13
R&D Exp	Rs. Crs	104	133	103	75
R&D Exp as % of Sales	%	3.42	3.73	2.48	1.95
Sales from R&D Developed products	%	68	69	88	76
Sales on Competition Mode	%	85	74	71	73
Outsourcing as % of VOP	%	42	49	51	48
Procurement from MSME to total domestic procurement	%	25	30	32	32
CSR as % of Average 3 Years PBT	%	3	4	7	4
Green Energy for Captive Consumption	%	87	94	85	91



SALES OF PRODUCTS & SERVICES





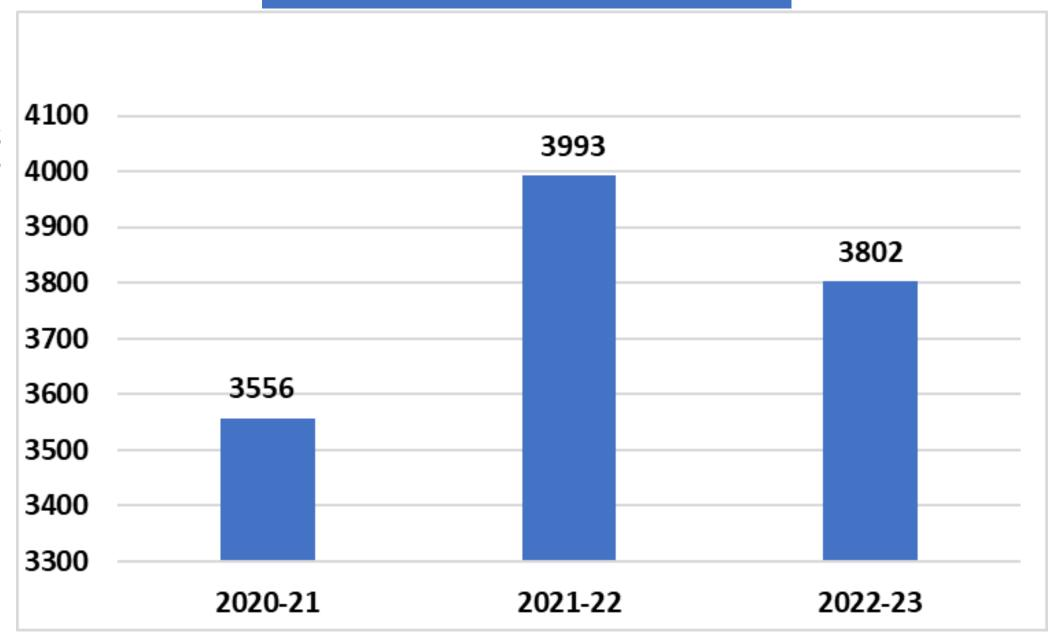




VALUE OF PRODUCTION





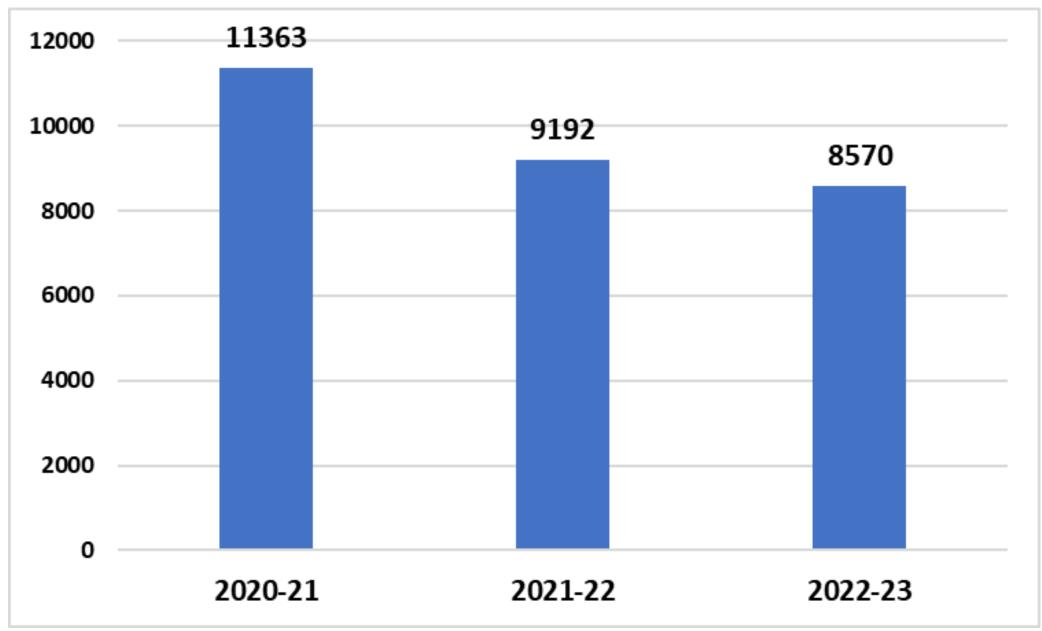




ORDER BOOK





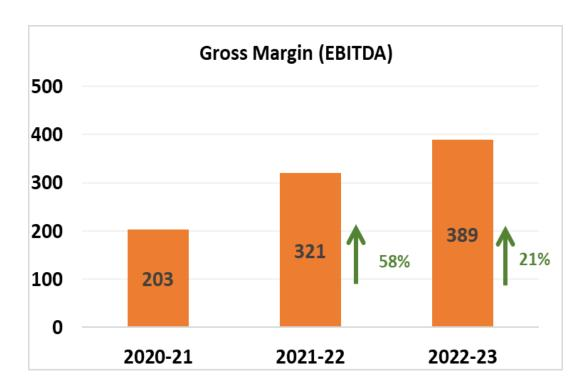




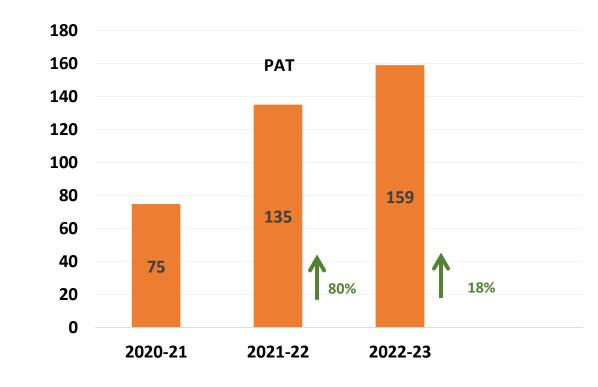
GROSS MARGIN & PAT



r Crs.





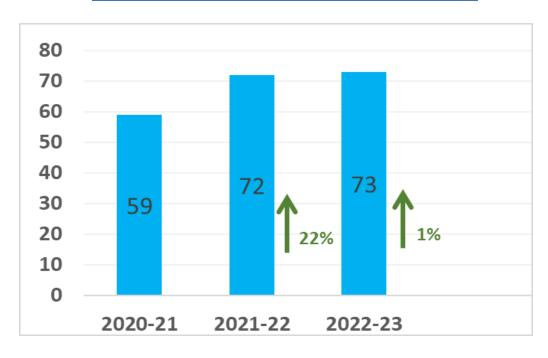




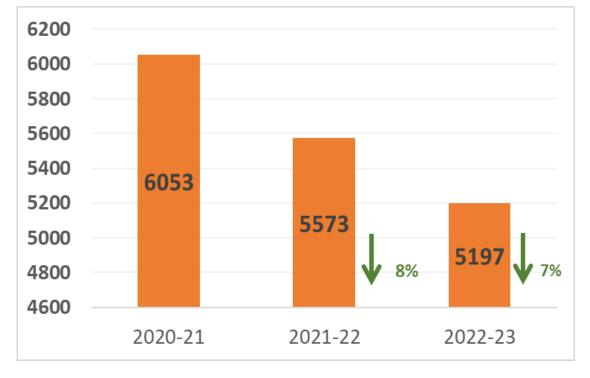
VoP per Employee & Manpower Strength



VoP per Employee (₹ in Lakh)



Manpower

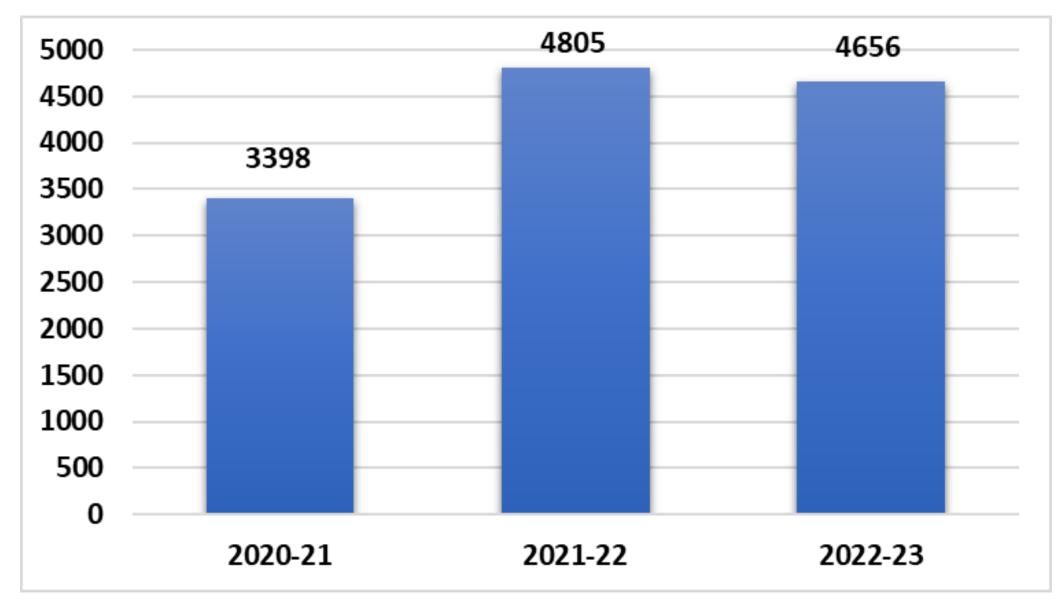




COLLECTION



₹ Crs

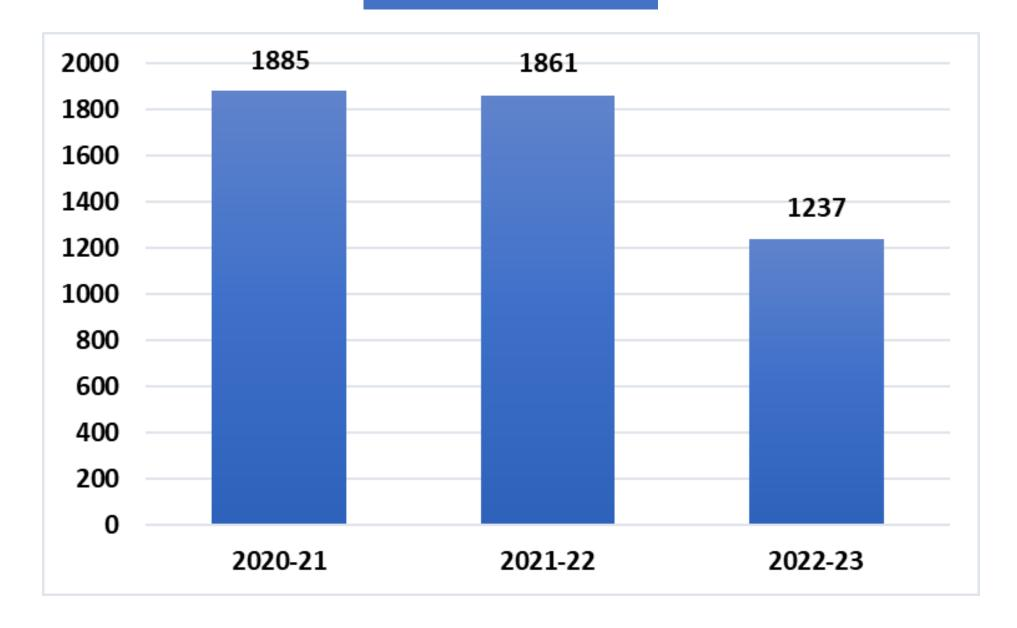




DEBTORS









Inventory, Employee & Finance Cost



₹ Crs

Inventory	2020-21	2021-22	2022-23
Value	1971	2073	2061
No. of days of VoP	202	189	198
Employee Cost	2020-21	2021-22	2022-23
Value	849	858	840
% to VoP	24%	21%	22%
Finance Cost	2020-21	2021-22	2022-23
Value	39	49	46











Azadi _{Ka} ^{Amrit} Mahotsav





बी ई एम एल