



May 8, 2019

The Manager, Listing Department, National Stock Exchange of India Ltd., 'Exchange Plaza', C-1, Block G, Bandra- Kurla Complex, Bandra (East), MUMBAI - 400 051 The Listing Department BSE Limited, Phiroze Jeejeebhoy Towers, Dalal Street, MUMBAI - 400 001 The Calcutta Stock Exchange Limited, 7, Lyons Range, KOLKATA - 700 001

Scrip Code: 017177

Sub.: Earnings Presentation and Corporate Presentation

Dear Sir/ Madam,

Symbol: SAREGAMA EQ

Please find enclosed the Q4 / FY19 Earnings Presentation and Corporate Presentation for the year 2019.

Scrip Code: 532163

Kindly take the same on record and acknowledge the receipt.

Thanking You.

Yours Faithfully, For Saregama India Limited

Kamana Khetan Company Secretary and Compliance Officer

Encl. As above







### **SAREGAMA INDIA LIMITED**

Q4 / FY19 EARNINGS PRESENTATION





# Snapshot





India's oldest music label and youngest film production house



High Dividend Yield and a Zero Debt Company



Strong and professional management team with experienced stalwarts from the entertainment industry





Owning Intellectual Property (IP) rights for more than 120,000 songs, 5,700+ hours of television serials and 20 movies



India's first song was recorded in 1902 under the company's erstwhile label - HMV



Digital licensing agreements across global OTT platforms, TV channels, radio stations, telcos



Revolutionary product Carvaan: Digital Music Player with 5000 preloaded songs, easy UI and high quality speakers



Leading producer in terms of number of hours of content produced for Tamil television serials

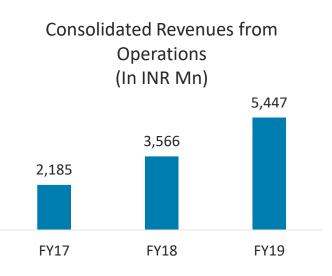


Producing digital thematic films targeted at the youth segment

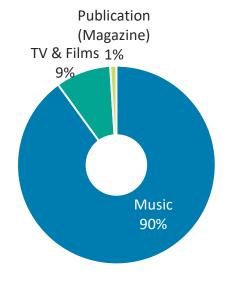
## **Company Overview**



- Saregama India Ltd., an RP Sanjiv Goenka Group Company, is India's oldest music label, youngest film studio and a multi-language TV content producer. Over the years, the Company has expanded its business from audio to home video, publishing, digital, events, films production and distribution and audio visuals.
- The Company has a music library of 1.2 lakh songs, covers 18 languages spread across eight music categories Bollywood, regional films, ghazals, devotional classical, Indian pop and kids music.
- Since 2017, Saregama has been making headlines again owing to the launch of two unique initiatives, Saregama Carvaan and Yoodlee Films.
- Carvaan is a perfect blend of digital technology and a retro form factor, in less than a year from its launch, it is now Saregama's flagship product.
  - Saregama Carvaan, Carvaan Premium, Carvaan Gold and Carvaan mini are portable digital music players that come with features such as Bluetooth, USB, FM/AM and a collection of in-built songs.
- Yoodlee Films, Saregama's film production arm is positions as writers studio. The films produced by the studio are driven by the powerful stories targeted at young audiences across the words who primarily consume content on personal devices
- 5,700+ hours of Tamil serial programming telecast on Sun TV and features in top 3 slots of afternoon prime time.



Segmental Revenue Breakup Consolidate FY19



## Strategic Overview





Rising Smartphone
Ownership
450-500M







#### **Content Consumption thru Legal means Going Up**

- Indians spent 30% of their phone time on entertainment
- 325M people viewed video online in 2018 growing @25%
- Avg. data consumption went from 4 to 8 GB/pm

#### **Greater Monetisation opportunities for Premium Content IP Owners**

## Advantage Saregama

120k songs IP across 18 Indian languages

20% Market Share in New Film Music in next 3 yrs

20 Films IP

50 New Films over next 3 years

5700+ hrs of Tamil serial content IP

1800 hours of new content over next 3 yrs

## Strategic Overview



Saregama's long term strategy is to be a pure play content company capitalising on the global data boom

Diversified monetisation of Existing IP to fund IP Creation for Future



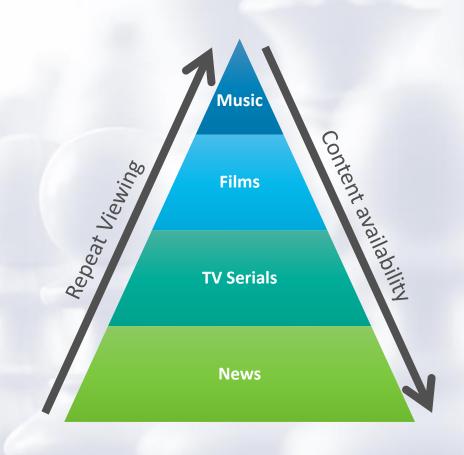
#### **IP Monetisation**

Higher monetisation of existing content through:

- Greater presence on 3rd party digital and TV platforms globally
- 2 Launch of Saregama Branded physical products with embedded music

#### **IP Creation**

- New film music acquisition across Hindi, Tamil, Marathi and other languages
- 2 Production of thematic films/series targeted at youth consuming on digital Platform
- TV programs in South Indian Language.



Company focus on top 2 tiers

## **Business Verticals**



Saregama is the pioneer of the Indian music industry and has evolved into a premier diversified content player with Intellectual property rights of songs, TV serials, movies having presence across platforms like television, radio, digital, telecom, etc.

#### **Business Verticals**



- Includes intellectual property monetisation of music content.
- The Company owns global and perpetual rights for over 120,000 songs.
- The revenue is driven from various B2B partners like streaming online platforms, radio, television, caller ring tone, Youtube, brand advertisements, films, etc.
- The Company launched its revolutionary product 'Carvaan' in 2017, an innovative audio player with preloaded songs and other features like USB and FM radio which has been highly acclaimed and has taken the market by storm.



- This segment has leadership in Tamil Sun Network channels and has been producing content for Sun TV for last 17 years and broadcast 3-4 serials on Sun TV at any given time
- Company owns rights to 5,700+ hours of Tamil Series
- Yoodlee Films is the production division which focuses on thematic digital films in all languages with tightly controlled budgets

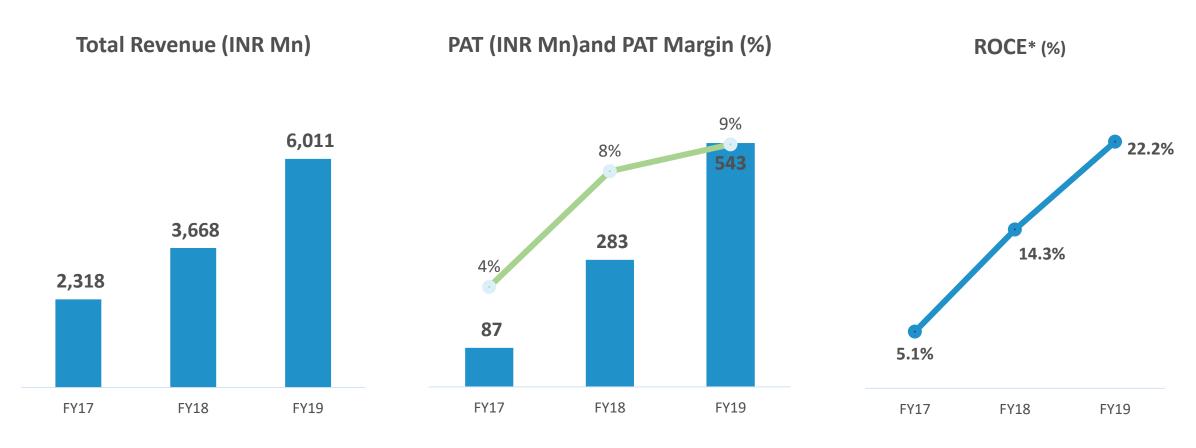


- This segment includes the publication of Open Magazine and a weekly current affairs and features magazine.
- Open has sustained circulation and ad revenues with an association of premium brands including Audi, Omega, Volkswagen, Toyota, Honda, Samsung, Airtel, IBM, HP, TAJ, ITC, Skoda, etc.



## Last 3 years Track Record





\*Capital Employed = share capita. security premium & free reserves

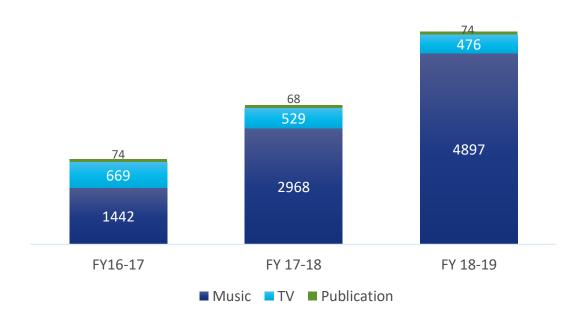
Total Revenue grown by 160% PAT grown by 524%

## Financial Summary – Consolidated

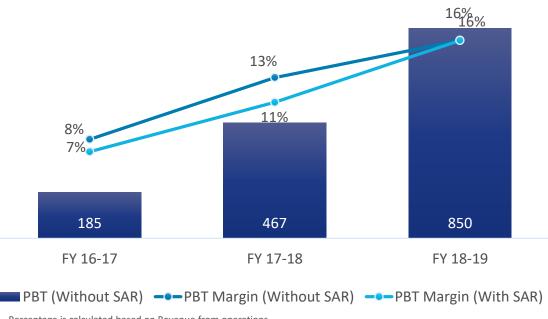


Particulars (INR Mn)	FY 18-19	FY 17-18	Y-o-Y Growth	FY 16-17
Revenues from Operations				
• Music	4897	2968	65%	1442
TV & Films	476	529	-10%	669
<ul> <li>Publication</li> </ul>	74	68	8%	74
Revenue from Operations Total	5447	3566	53%	2185
PBT without SAR Provision	850	467	82%	185
PBT after SAR Provision	847	389	118%	159
PAT	543	283	92%	87

#### Revenue (INR Mn)



#### PBT (INR Mn) & PBT Margin



## Financial Performance – Consolidated



Particulars (INR Mn)	FY19	FY18	Y-o-Y Growth
Revenue from Operations	5,447	3,556	53%
Other Income#	564	102	454%
Total Revenue	6,011	3,668	64%
Total Expenses	5,062	3,125	62%
EBITDA*	949	543	75%
EBITDA Margin (%)	16%	15%	7%
Depreciation	33	42	-21%
Finance Cost	66	34	94%
PBT without SAR	850	467	82%
SAR Charge	3	78	-96%
PBT with SAR	847	389	118%
Tax	304	106	187%
PAT	543	283	92%
PAT Margin (%)	9%	8%	13%
Comprehensive Income	-13	164	
Total Profit including Comprehensive Income( Net of tax)	530	447	19%
Diluted EPS	31.2	16.2	93%

<sup>\*</sup>EBITDA without SAR

#In FY2018-19 other income includes Rs. 322 Mn estimated Insurance claim receivable & Total Expense includes Rs. 376Mn towards cost of damaged stocks because of fire in the warehouse.

## Balance Sheet – Consolidated



Equity and Liabilities (INR Mn)	FY19	FY18
Shareholders Fund		
(a) Equity Share Capital	174	174
(b) Other Equity	4107	3,643
Net worth	4,281	3,817
(c) Non Controlling Interest	26	23
Non Current Liabilities		
(a) Employee Benefit Obligations	28	24
(b) Deferred tax liabilities (Net)	581	479
Current Liabilities		
(a) Financial Liabilities		
(i)Borrowings	638	159
(ii)Trade Payables	564	404
(iii)Other Financial Liabilities	421	359
(b) Other Current Liabilities	183	149
(c) Provisions	357	361
(d) Employee Benefit Obligation	9	8
Total	7088	5,783

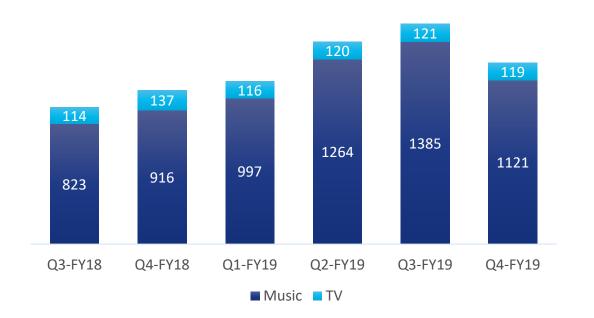
Assets (INR Mn)	FY19	FY18
Non Current Fixed Assets		
(a) Property, Plant and Equipment	2057	1,884
(b) Investment Properties	24	24
(c) Intangible assets	71	65
(d) Investments in subsidiaries and Joint Venture	-	-
(e) Financial Assets		
(i) Investments	1483	1,510
(ii)Loans	49	40
(iii)Other Financial Assets	-	-
(f) Other Non Current Assets	16	112
<b>Current Assets</b>		
(a) Inventories	963	493
(b) Financial Assets		
(i) Trade Receivables	1098	730
(ii) Cash and cash equivalents	50	92
(iii) Bank Balances other than (ii) above	18	16
(iv)Loans	2	2
(v)Other Financial Assets	0	0
(c) Current Tax Assets (Net)	349	423
(d) Other Current Assets	908	392
Total	7088	5,783

# Financial Summary – Standalone Quarterly

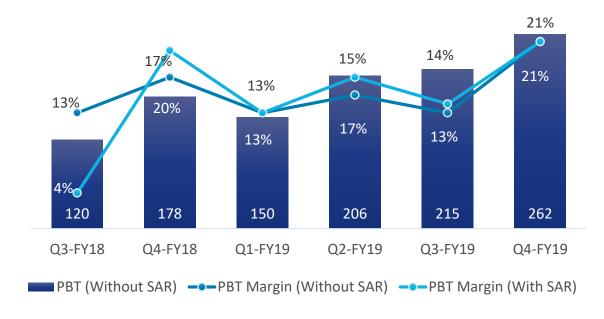


Particulars (INR Mn)	Q4-FY19	Q3-FY19	Q-o-Q Growth	Q4-FY18	Y-o-Y Growth
<b>Revenues from Operations</b>					
• Music	1121	1385	-19%	916	22%
TV & Films	119	121	-2%	137	-13%
Revenue from Operations Total	1240	1506	-18%	1053	18%
PBT without SAR Provision	262	215	22%	178	47%
PBT after SAR Provision	259	193	34%	211	23%
PAT	161	123	31%	214	-25%

#### Revenue (INR Mn)



#### PBT (INR Mn) & PBT Margin



# Financial Performance- Standalone Quarterly



Particulars (INR Mn)	Q4-FY19	Q3-FY19	Q-o-Q Growth	Q4-FY18	Y-o-Y Growth
Revenue from Operations	1240	1,506	-18%	1,054	18%
Other Income	119	23	417%	74	61%
Total Revenue	1359	1,529	-11%	1,128	20%
Total Expenses	1074	1,290	-17%	930	15%
EBITDA*	285	239	19%	198	44%
EBITDA Margin (%)	23%	16%		20%	
Depreciation	4	9	56%	9	-56%
Finance Cost	19	15	26%	10	90%
PBT without SAR	262	215	22%	178	47%
SAR Charge	3	22	-86%	-33	-109%
PBT with SAR	259	193	34%	211	22%
Tax	98	70	39%	-3	-3353%
PAT	161	123	31%	214	-25%
PAT Margin (%)	13%	8%	62%	18%	
Comprehensive Income	96	46	110%	-90	-207%
Total Profit including Comprehensive Income( Net of tax)	257	169	52%	124	107%
Diluted EPS	9.2	7.1	31%	12.3	-25%

# Financial Performance – Standalone Yearly



Particulars (INR Mn)	FY19	FY18	Y-o-Y Growth
Revenue from Operations	5244	3456	52%
Other Income#	595	142	319%
Total Revenue	5839	3598	62%
Total Expenses	4917	3037	62%
EBITDA*	922	561	64%
EBITDA Margin (%)	16%	16%	
Depreciation	30	38	-21%
Finance Cost	66	34	94%
PBT without SAR	826	489	69%
SAR Charge	3	78	-96%
PBT with SAR	823	411	100%
Тах	304	106	187%
РАТ	519	305	70%
PAT Margin (%)	9%	8%	
Comprehensive Income	-17	136	-112%
Total Profit including Comprehensive Income( Net of tax)	503	441	14%
Diluted EPS	29.8	17.5	70%

<sup>\*</sup>EBITDA without SAR

<sup>#</sup> In FY2018-19 other income includes Rs. 322Mn Insurance claim receivable & Total Expense includes Rs. 376Mn towards cost of damaged stocks because of fire in the warehouse.

## Standalone Balance Sheet



Equity and Liabilities (INR Mn)	FY19	FY18
Shareholders Fund		
(a) Equity Share Capital	174	174
(b) Other Equity	4087	3,647
Net worth	4261	3,821
(c) Non Controlling Interest	-	-
Non Current Liabilities		
(a) Employee Benefit Obligations	25	21
(b) Deferred tax liabilities (Net)	557	456
Current Liabilities		
(a) Financial Liabilities		
(i)Borrowings	608	129
(ii)Trade Payables	526	386
(iii)Other Financial Liabilities	411	347
(b) Other Current Liabilities	166	116
(c) Provisions	356	359
(d) Employee Benefit Obligation	8	7
Total	6918	5,642

Assets (INR Mn)	FY19	FY18
Non Current Fixed Assets		
(a) Property, Plant and Equipment	2056	1,881
(b) Investment Properties	24	24
(c) Intangible assets	69	61
(d) Investments in subsidiaries and Joint Venture	158	155
(e) Financial Assets		
(i) Investments	1,212	1,234
(ii)Loans	46	34
(iii)Other Financial Assets	-	-
(f) Other Non Current Assets	15	112
<b>Current Assets</b>		
(a) Inventories	924	473
(b) Financial Assets		
(i) Trade Receivables	1129	781
(ii) Cash and cash equivalents	15	64
(iii) Bank Balances other than above	18	16
(iv)Loans	13	5
(v)Other Financial Assets	1	1
(c) Current Tax Assets (Net)	336	414
(d) Other Current Assets	902	387
Total	6918	5,642



FY19 Operational Highlights



## Music Segment Operational Highlights



#### **Q4-FY19 Operational Highlights:**







2.9K new billing dealers added in Q4 total 22.5K dealers

Gross margin improved to 25% from 22% in Q4 of last year.

Carvaan Mini Bhakti and Telugu legends were launched.

#### **Future Outlook:**

Carvaan Go launched in Apr'19, Carvaan 2.0 to be launched in Next Quarter

Annual Estimates for FY 20: 1200K units

Carvaan continues to win awards for Innovation & Marketing

#### Carvaan Sales (units '000s)



#### **Carvaan Gross Margin (%)**




## Music Segment Operational Highlights



#### Hindi



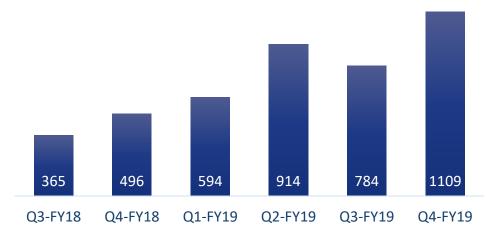
#### Regional



#### **OTT Streams (Mn) per Quarter**



#### YouTube Views (Mn) per Quarter



## Films & TV Segment Operational Highlights



#### **Q4-FY19 Operational Highlights:**

#### Films (Yoodlee)

Only studio in India to give
 3 Netflix Original.

#### **Hamid:**

- The film was featured in 13 film festivals
- The film won 4 awards at International Film Festival.

#### **Television Business**

- Serial Roja (2 Year old)
   moved to evening Prime
   Time slot from noon
- IP of Tamil TV Serial Roja is Monetised through remaking it in Telegu, Malyalam and Kanada

# AMETELIX FILM BRU MOHAN AMAR RAHE! TILL BEST TEASS YOU APART 3 AUG | METTLIX





#### **Future Outlook:**

#### Films (Yoodlee)

- 12 movie output deal with leading Indian broadcaster/ Digital platform.
- Another deal on the cards

#### **Television Business**

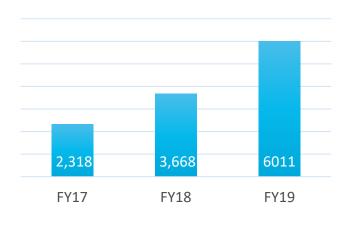
Another show on the cards



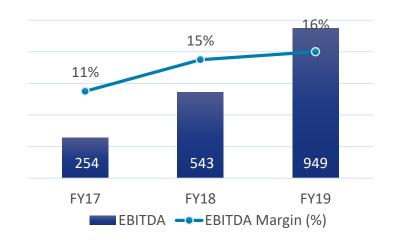
## Financial Charts (Consolidated)



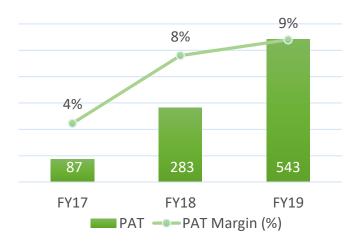
Total Revenue (INR Mn)



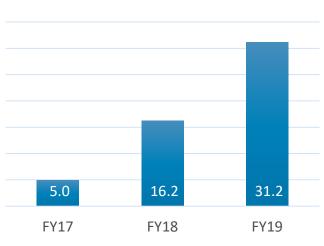
**EBITDA and EBITDA Margin (%)** 



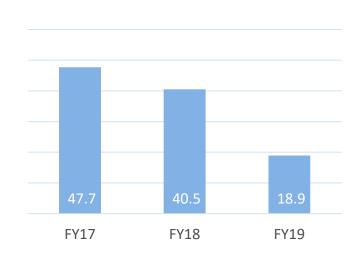
PAT and PAT Margin (%)



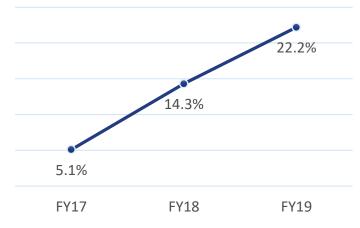
**Diluted EPS** 



**PE Ratio** 



**ROCE\*** 



\*Capital Employed = share capita. security premium & free reserves

## Disclaimer



#### Saregama India Ltd. Disclaimer:

No representation or warranty, express or implied, is made as to, and no reliance should be placed on, the fairness, accuracy, completeness or correctness of the information or opinions contained in this presentation. Such information and opinions are in all events not current after the date of this presentation. Certain statements made in this presentation may not be based on historical information or facts and may be "forward looking statements" based on the currently held beliefs and assumptions of the management of Saregama India Ltd., which are expressed in good faith and in their opinion reasonable, including those relating to the Company's general business plans and strategy, its future financial condition and growth prospects and future developments in its industry and its competitive and regulatory environment.

Forward-looking statements involve known and unknown risks, uncertainties and other factors, which may cause the actual results, financial condition, performance or achievements of the Company or industry results to differ materially from the results, financial condition, performance or achievements expressed or implied by such forward-looking statements, including future changes or developments in the Company's business, its competitive environment and political, economic, legal and social conditions. Further, past performance is not necessarily indicative of future results. Given these risks, uncertainties and other factors, viewers of this presentation are cautioned not to place undue reliance on these forward-looking statements. The Company disclaims any obligation to update these forward-looking statements to reflect future events or developments.

This presentation is for general information purposes only, without regard to any specific objectives, financial situations or informational needs of any particular person. This presentation does not constitute an offer or invitation to purchase or subscribe for any securities in any jurisdiction, including the United States. No part of it should form the basis of or be relied upon in connection with any investment decision or any contract or commitment to purchase or subscribe for any securities. None of our securities may be offered or sold in the United States, without registration under the U.S. Securities Act of 1933, as amended, or pursuant to an exemption from registration there from.

This presentation is confidential and may not be copied or disseminated, in whole or in part, and in any manner.



Thank you







#### **SAREGAMA INDIA LIMITED**

CORPORATE PRESENTATION | MAY 2019











# Snapshot





India's oldest music label and youngest film production house



High Dividend Yield and a Zero Debt Company



Strong and professional management team with experienced stalwarts from the entertainment industry





Owning Intellectual Property (IP) rights for more than 120,000 songs, 5,700+ hours of television serials and 20 movies



India's first song was recorded in 1902 under the company's erstwhile label - HMV



Digital licensing agreements across global OTT platforms, TV channels, radio stations, telcos



Revolutionary product Carvaan: Digital Music Player with 5000 preloaded songs, easy UI and high quality speakers



Leading producer in terms of number of hours of content produced for Tamil television serials



Producing digital thematic films targeted at the youth segment

## Strategic Overview





Rising Smartphone Ownership 450-500M







#### **Content Consumption thru Legal means Going Up**

- Indians spent 30% of their phone time on entertainment
- 325M people viewed video online in 2018 growing @25%
- Avg. data consumption went from 4 to 8 GB/pm

#### **Greater Monetisation opportunities for Premium Content IP Owners**

## Advantage Saregama

120k songs IP across 18 Indian languages

20% Market Share in New Film Music in next 3 yrs

20 Films IP

50 New Films over next 3 years

5700+ hrs of Tamil serial content IP

1800 hours of new content over next 3 yrs

## Strategic Overview



Saregama's long term strategy: To be a Pure Play Content Company capitalising on the global data driven entertainment boom

Diversified monetisation of Existing IP to fund IP Creation for Future

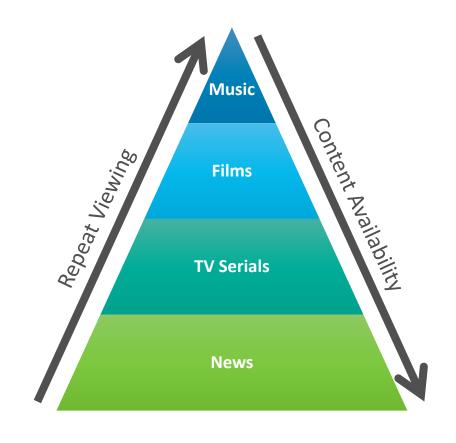
#### **IP Monetisation**

#### Higher monetisation of existing content through:

- Greater presence on 3rd party digital and TV platforms globally
- 2 launch of Saregama branded physical products with embedded music

#### **IP Creation**


- New film music acquisition across Hindi, Tamil, Marathi and other languages
- 2 Production of thematic films / series targeted at youth consuming on digital platforms
- 3 TV programs in South Indian languages



Company Focus on Top 2 tiers

## Last 3 years Track Record





\*Capital Employed = share capita. security premium & free reserves

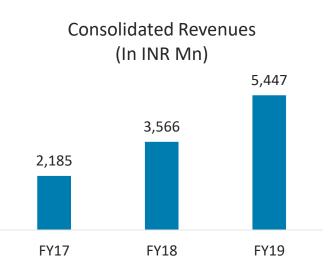
Total Revenue grown by 160% PAT grown by 524%



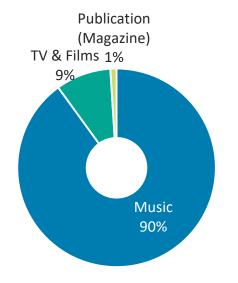
## **Company Overview**



- Saregama India Ltd., an RP Sanjiv Goenka Group Company, is India's oldest music label, youngest film studio and a multi-language TV content producer. Over the years, the Company has expanded its business from audio to home video, publishing, digital, events, films production and distribution and audio visuals.
- The Company has a music library of 1.2 lakh songs, covers 18 languages spread across eight music categories Bollywood, regional films, ghazals, devotional classical, Indian pop and kids music.
- Since 2017, Saregama has been making headlines again owing to the launch of two unique initiatives, Saregama Carvaan and Yoodlee Films.
- Carvaan is a perfect blend of digital technology and a retro form factor, in less than a year from its launch, it is now Saregama's flagship product.
  - Saregama Carvaan, Carvaan Premium, Carvaan Gold and Carvaan mini are portable digital music players that come with features such as Bluetooth, USB, FM/AM and a collection of in-built songs.
- Yoodlee Films, Saregama's film production arm is positions as writers studio. The films produced by the studio are driven by the powerful stories targeted at young audiences across the words who primarily consume content on personal devices
- 5,700+ hours of Tamil serial programming telecast on Sun TV and features in top 3 slots of afternoon prime time.



Segmental Revenue Breakup Consolidate FY19




# The Saregama Heritage



- Saregama, the erstwhile HMV India, has been in the entertainment business for 114 years and was initially established as a branch of Electrical & Musical Industries Limited, London (EMI) in 1901
- The first HMV-branded store was opened by the Gramophone Company on Oxford Street in 1921, and the HMV name was also used for television and radio sets manufactured from the 1930s onwards
- As a music label, the Company's repertoire includes the first song ever recorded in India by 'Gauhar Jaan' in 1902 and the first film made in Bollywood 'Alaam Ara' in 1931. These gems were under the music label along with the most contemporary of offerings.

- In 1946, it was incorporated as a Private Limited company with the name of 'The Gramophone Co. (India) Limited'
- The company retailed its products (vinyls, cassettes, CDs) under the brand name HMV, which was synonymous with film music in India. From 2000 onwards, it started retailing its products under the brand name, Saregama
- Saregama started its TV serial production in 2001



## Management Team



#### **Board of Directors**

Sanjiv Goenka

**Group Chairman** 

Preeti Goenka

Non-Executive Director

**Arindam Sarkar** 

Non-Executive and Independent Director

**Umang Kanoria** 

Non-Executive and Independent Director Santanu Bhattacharya

Non-Executive and Independent Director

**Noshir Naval Framjee** 

Non-Executive Independent Director Avarna Jain

Non-Executive Director

#### **Management Team**

#### **Vikram Mehra - Managing Director**

- Joined in 2014. Earlier worked as Chief Marketing Officer and Chief Commercial Officer at Tata Sky for 14 years. Also worked with Star TV, Tata Motors, TCS.
- 23 years of experience. Holds an MBA from IIM Lucknow and a B.Tech in Computer Science from IIT Roorkee; Part of Tata Administrative Services (TAS).



#### **Vineet Garg - Chief Financial Officer**

- Joins Saregama recently having wide experience in Telecom and Media Industry in various field namely Revenue Assurance, Systems and Process, Corporate Structuring, Funding, Investor Relation and Financial Reporting etc.
- CA by profession having rich experience of 17 years' in telcom Industry and 4
  years in Media distribution; worked with companies like Reliance Communication,
  Tata Teleservices and BPL mobile (Vodafone), Escotel (Idea) and Hathway Cable
  and Datacom



- Joined Company in 2017. Has worked in all facets of sales, marketing, analytics, product, customer service, churn management, and revenue enhancement.
- Post Graduate in Business Management in Marketing & Finance from ICFAI Business School, Hyderabad. Worked more then 20 years with companies like Onida, LG Electronics, Tata Sky etc.



#### Rashna Pochkhanwala - Vice President, B2B Music

- Media Sales and Licensing experience of 16 years across Music & TV industry.
   Times Group, Network 18, Hungama, UTV
- Headed branded content and large format event monetisation for Times Global.
   Responsible for monetisation of Network 18 digital brands.



#### Siddharth Anand Kumar - Vice President, Yoodlee Films

- Hampshire College (MA, USA) alumina been a cinematographer, editor, writer, director and producer in the Indian Film and TV industry since last 18 years.
- Has directed multiple TV series across channels, including for Saregama in the past. Has been spearheading Yoodlee from day1

#### B. R. Vijayalakshmi - Senior VP. South TV

- Started her career as a Director of Photography, receiving recognition in Limca Book of Records as Asia's First Woman Cinematographer producing approximately 4,000 hours of TV content from 2001, in all genres and in all South Indian languages.
  - Managing south TV vertical for the company since 2001 and delivered multiple mega successful progams



## Awards & Accolades





**Inovation Awards 2019**The Economic Times



WAARC Innovation Awards
Special Award for Category
Innovation and Silver for
Effective Innovation



**Brand Equity Marketing Awards 2018**'Innovation of the Year'
Award



IndIAA Awards 2018
The Perfect Gift



Apac Effies
One Gold and Two silvers:
'Let's create viral products'
for Saregama



✓ Marquees 2018
✓ Reimagining for the Better



**Spikes Awards 2018**Tangrams Effectiveness



Advertising Club's Effies India

Carvaan wins 4 Gold, 2 Silver, 2 Bronze



Hamid











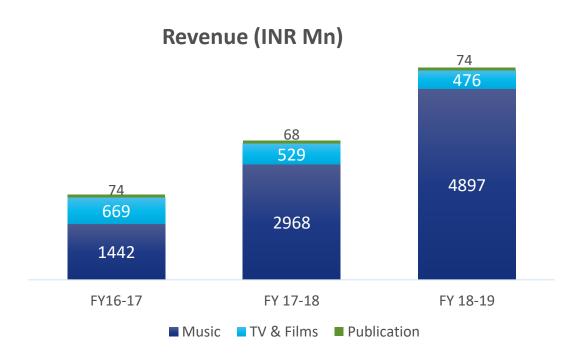


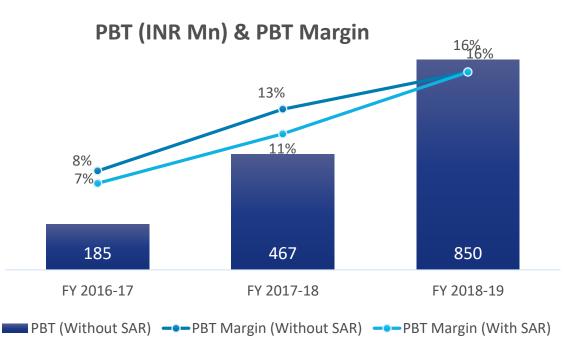


## Financial Summary – Consolidated



Particulars (INR Mn)	FY 18-19	FY 17-18	Y-o-Y Growth	FY 16-17
Revenues from Operations				
• Music	4897	2968	65%	1442
• TV & Films	476	529	-10%	669
• Publication	74	68	8%	74
Revenue from Operations Total	5447	3566	53%	2185
PBT without SAR Provision	850	467	82%	185
PBT after SAR Provision	847	389	118%	159
PAT	543	283	92%	87





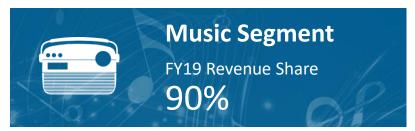


### **Business Verticals**



Saregama is the pioneer of the Indian music industry and has evolved into a premier diversified content player with Intellectual property rights of songs, TV serials, movies having presence across platforms like television, radio, digital, telecom, etc.

#### **Business Verticals**



- Includes intellectual property monetisation of music content.
- The Company owns global and perpetual rights for over 120,000 songs.
- The revenue is driven from various B2B partners like streaming online platforms, radio, television, caller ring tone, Youtube, brand advertisements, films, etc.
- The Company launched its revolutionary product 'Carvaan' in 2017, an innovative audio player with preloaded songs and other features like USB and FM radio which has been highly acclaimed and has taken the market by storm.



- This segment has leadership in Tamil Sun Network channels and has been producing content for Sun TV for last 17 years and broadcast 3-4 serials on Sun TV at any given time
- Company owns rights to 5,700+ hours of Tamil
   Series
- Yoodlee Films is the production division which focuses on thematic digital films in all languages with tightly controlled budgets



- This segment includes the publication of Open Magazine and a weekly current affairs and features magazine.
- Open has sustained circulation and ad revenues with an association of premium brands including Audi, Omega, Volkswagen, Toyota, Honda, Samsung, Airtel, IBM, HP, TAJ, ITC, Skoda, etc.



## Music Industry

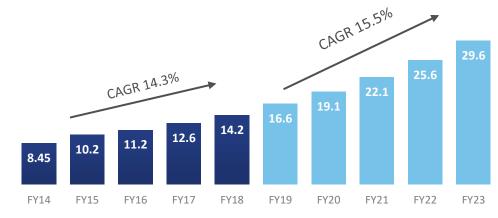


- Indian Music industry was estimated at INR 14.4 Bn in FY18, having grown at a CAGR of 14.3% between FY14 and FY18 (KPMG)
- The growth in India has come on the back of digital consumption led by smartphone popularity. Contrary to the popular belief, it's the audio streaming (OTT) platforms and not the video platforms that are igniting this growth.
- The success of audio streaming services is fuelled by the ease of accessibility, free tiers, cheaper data and efficient distribution models.
- While India-based streaming services may have gathered over 100 Mn users, the overall paid subscribers are estimated to be less than 1%, thus offering a huge headroom for growth. Spotify alone has 83 Mn paid subscribers
- Ancillary benefit of streaming services is the rising popularity of Regional music namely, Tamil, Malayalam, Punjabi, Marathi, Bengali
- Retro music in making a comeback, fuelled by remixes in new films, retro based radio stations

The average user spent
21.5 hours
listening to music each week

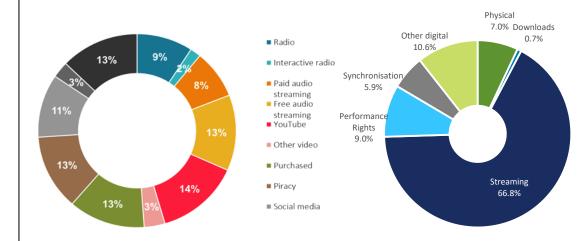
Indian Music Industry is expected to grow CAGR of @ 15.5% and expected double in less than 5 years

# Indian Music Industry size (INR Bn)



#### Share of Listening in India

#### **Industry Revenue by source**

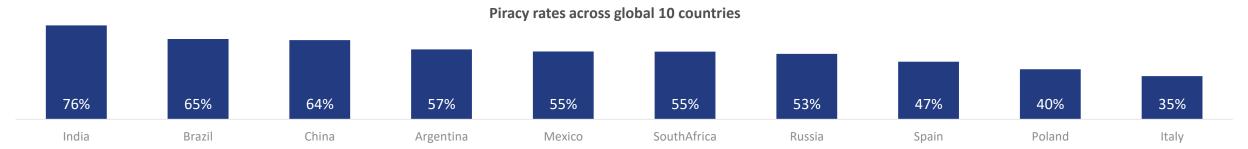


Source: KPMG, 2018 and IFPI 2018

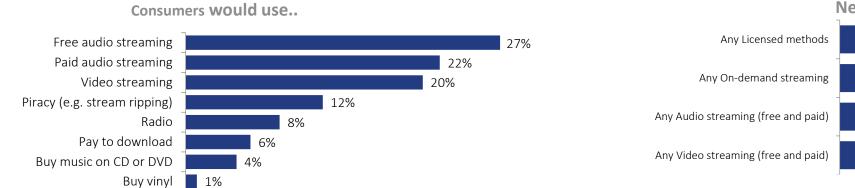
# **Piracy**



- Piracy continues to be one of the major issues affecting the Indian film & Music industry with annual loss of revenues to around INR 180 Bn.
- Pirated content continues to be the most popular source of music. Indians visited websites providing unlicensed music 9 Bn times in 2017, according data shared by analytics firm MUSO to Bloomberg Quint.
- The Indian courts have started to act to support legitimate digital and creative industries.
- As piracy declines to the levels of other developing countries, the potential upside for legal reveues are huge



But there is hope. As per IFPI survey If users had to choose only one way to listen to music, half would pick audio streaming services



Any Licensed methods

Any On-demand streaming

Any Audio streaming (free and paid)

Any Video streaming (free and paid)

20%

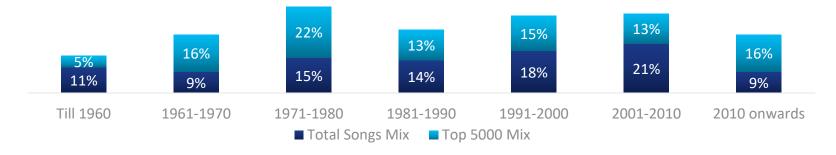
Industry action, Govt. initiative and growth in streaming with curb the piracy in near future, offering a huge headroom for growth

Source: IFPI, 2018

# Saregama Music IP

Sa re ga ma

- Saregama is the oldest music label in India, with the largest library of songs under its bouquet. A typical movie has 5 songs. Assuming a music label acquires 1000 movies in an year, it will get 5,000 songs. By comparison Saregama owns 120,000 songs, each digitised with rich meta data behind it, giving it a big competitive advantage
- Since inception, the company has continued to expand its catalogue to become the largest perpetual owner of Indian music sound recording and publishing (underlying music and lyrics) copyrights across 18 different languages & Classical Music. Saregama not only has the best Retro collection across languages, but also owns a lot of new music. Infact post 90s catalogue constitutes 48% of Saregama's overall library, and 29% of its top 5,000 songs.



### Retro music popularity growing

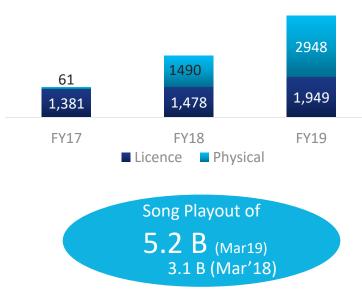
Saregama's Overall Catalogue Usage (B)



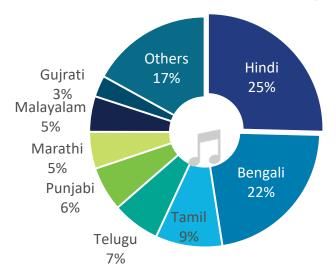
# Retro also coming back as a Remix (3300 songs remixes/covers)



### Music Revenue (INR Mn)



### **Diversified Library**



# Film Music IP...best of 20<sup>th</sup> Century



Iconic Late 90s & Early 200s













Iconic 90s













Iconic 80s













Iconic 70s













Iconic 60s













Iconic 50s







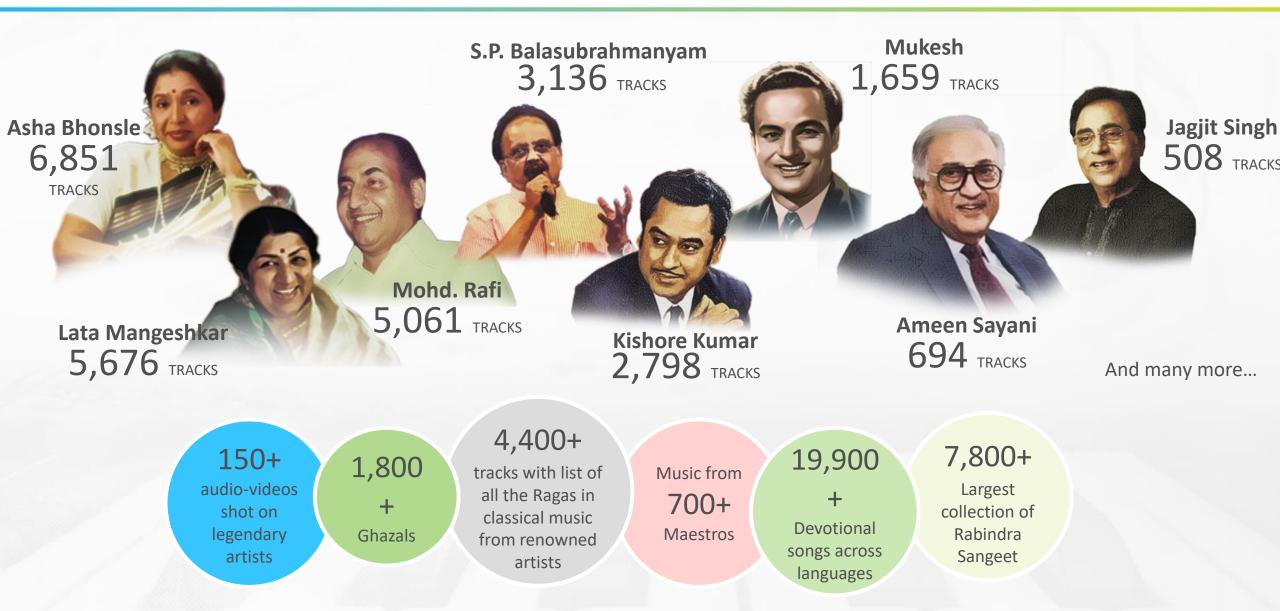






# Biggest IP collection – Films, Classical & Devotional





80% - 90% of Content ever recorded by the legendary singers, ghazals artists and music directors belongs to Saregama.

# Diversified Music Monetising Platforms



### **Saregama's Music Intellectual Property**

### **PHYSICAL**

(handled directly by Company)















MUSIC CARDS

### **DIGITAL**

(handled through 3<sup>rd</sup> party licensing)

### **Digital**

- OTT
- YouTube
- Telecom

### **Publishing**

- TV Channels
- Radio
- Brand Advertisements
- Digital Content
- In-Films

#### **Societies**

PPL: Public Performance of Sound recordings

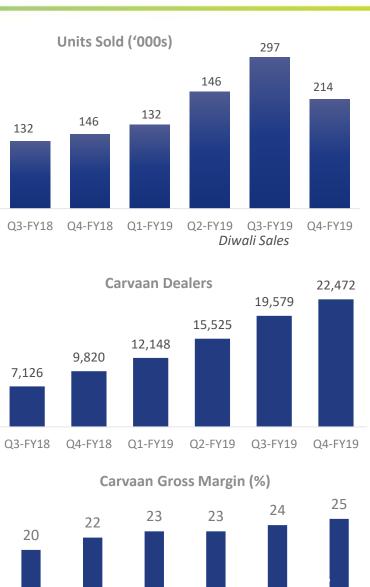
IPRS: Underlying works for all media

### Music IP Monetisation - Carvaan



- The Company launched a breakthrough product called 'Carvaan', which
  is a portable digital music player with inbuilt stereo speakers and
  preloaded music.
- Carvaan has multiple variants across languages (Hindi, Tamil, Bengali, Marathi) and price points (Mini, Base, Premium, Gold). It is retailed through ecommerce and a pan India dealer network of 22.5K outlets.
- The product has also been recently launched in UK, USA, Canada and UAE.
- Company has applied for trademark registration for Carvaan. There
  isn't any threat of competition for the product as no one else has the
  rights to offer retro music in a physical format.
- Strategic partnership with Harman Kardon
- Potential Market Sizing: 25M homes





Q3-FY18 Q4-FY18 Q1-FY19 Q2-FY19 Q3-FY19 Q4-FY19

### Variants of Carvaan



- Songs in Carvaan have been selected through data analytics and and classified based on singers, lyricists, music composers, actors, moods etc.
- With a simple turn of the knob, one can switch between Kishore Kumar classics, to R.D Burman's pulsating hits, to timeless love songs or to soulful Sufi tracks all in their original versions, back-to-back without any ads in between.











	Carvaan Gold	Carvaan Premium	Carvaan	Carvaan Mini	Carvaan Go
Pricing	INR 14,990	INR 7,390	INR 6,390 / 5,990	INR 2,490	INR 3,990
No of Songs	5000	5000	5000	351	3000
No of Stations	130+	130+	80+	X	80+
Speaker	Harman Kardon (2x5W)	In-house (2x3W)	In-house (2x3W)	In-house (1x5W)	In-house (1x1W)
Body	Metallic	Plastic	Plastic	Plastic	Metallic
Radio	FM/AM	FM/AM	FM	FM/AM	FM/AM
Bluetooth	Yes	Yes	Yes	Yes	Yes
External Port	USB	USB	USB	USB	MicroSD
Companion App support	Yes	Yes	Х	Х	Yes
Physical Remote	Yes	Yes	Yes	Х	Х
Aux in/Out Support	Aux In/Out	Aux In/Out	Aux Out	Aux In/Out	Aux Out

## Music IP Monetisation: Digital Licensing



The company's evergreen catalogue remains the preferred choice for digital platforms, brand advertisements and general entertainment TV channels.

#### OTT

- Saregama licenses its music to various OTT platforms for online streaming. This segment has seen over 40% yoy growth, and is expected to grow even faster with Spotify's entry into India.
- The growth is driven by both increasing number of users (growth in smartphones) and higher usage (cheaper data)
- Saregama Music is licensed to 45 OTT Platforms including 9 in India

#### Youtube

- The Company has a 23 channels with subscriber base of 10 Mn users. Monthly views have grown from 0.5 Mn to 300 Mn in just 4 years
- Over 9k videos have been uploaded in the last 36 months on various YouTube channels of Saregama with over 36k videos in totality

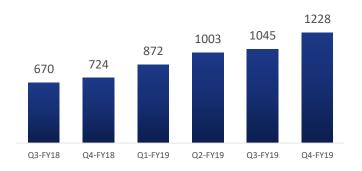
#### Licensing

- License is given to Television Channels to sync Saregama's music in various TV serials, reality shows, promotions etc.
- License is given to Production houses to use our music in ads running on TV, Radio, digital including social media

#### **Societies**

- Licenses for Public Performance and broadcasting songs on AIR/FM Radio are issued by the society PPL on behalf of Saregama
- With performing rights society (IPRS) getting copyright registration, newer sources of revenues are getting opened up

### Number of OTT Streams (Mn)



### **TV Channels License Issued**



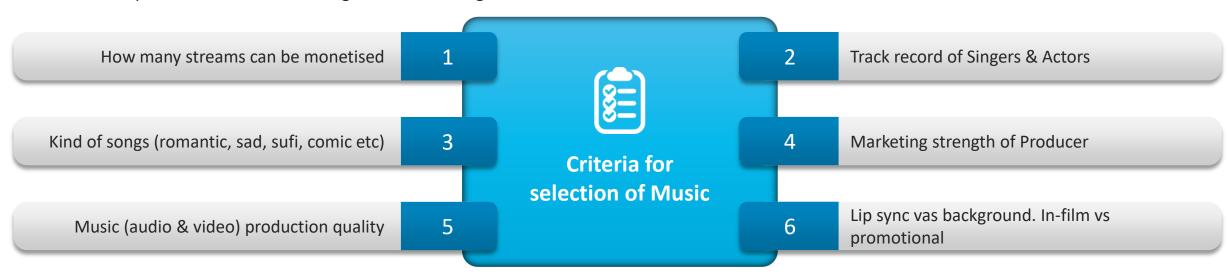




### Music IP Creation: Process



- The Music IP will be built through new film music acquisition across Hindi, Tamil and Marathi with a clear strategy to start slowly, vet assumptions and start building up the slate over time
- The company is additionally creating fresh content for classical and devotional music as well as recreating its catalogue tracks into new recordings along with videos
- The vetting process is both scientific and intuitive in nature with a focus on the certain criteria such as track record of the singer, lyricist, popularity of the mix of music genre in a particular movie, as well as the production house and movie cast. This is done based on our own past data and publicly available sources like Youtube and select OTT platforms
- The company spends 20% of the cost of the rights towards marketing the music, to ensure a higher success rate during the monetisation cycle.
- One of Saregama's initiative is to recreate Old Songs for new movies eg. song Badan pe Sitare in the movie Fanney Khan, song Raat baaki baat baki from the movie Ittefaq. IP of these recreated songs vests with Saregama.



## Music IP Creation: Last 18 months































































































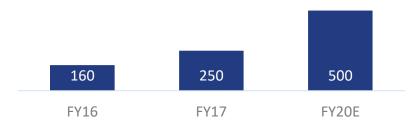
# Film Industry



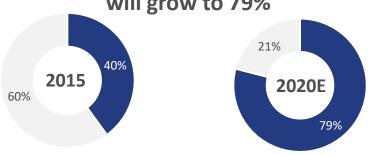
27

- The films business has witnessed growth courtesy expansion of overseas markets, increase in regional content and a rise in acquisitions of the digital content by Over The Top (OTT) platforms.
- The global OTT players are making huge investments to build their Indian content libraries; benefiting small to medium budget films. As per the KPMG India FICCI Indian Media and Entertainment Industry Report 2017, the Indian film industry is expected to grow to INR 206.6 Bn by 2021, at a CAGR of 7.7%. Entry of new players across TV and OTT is creating demand for differentiated content.
- Falling data costs and digital micro payments ecosystem, both across urban and rural markets, are also supporting this video consumption trend.
- Social changes are resulting in individual members of family watching content of their choice on their personal devices, thus making niche content a viable proposition.

# Online Video Audience in India will double by 2020 (Mn)



# Video as a % of Total Mobile Traffic will grow to 79%



■ Video as a % of Total Mobile Traffic will grow to 79%

Increase in Digital Media Consumption







Source: KPMG, FICCI

### Video IP Creation & Monetisation: Yoodlee Films





- Yoodlee Films is Saregama's production house with a focus on thematic films in all languages, with controlled budgets and a nucleus on an audience segment of 18 to 35 years.
- Yoodlee films, as a brand, will be seen as a serious player that will help to
  - encash catalogue value;
  - opening a possibility of leveraging stronger films to create revenue;
  - Films will be driven by powerful stories, and not by stars.
- The Company plans on building a catalogue of 40-50 films in three years.
- The Intellectual Property Rights will always remain with the company for all the films launched.
- The Company follows a unique business model of hedging the risk by keeping upfront talent cost low by offering assured profit sharing.
- Films will be made available to audiences on any screen they wish to view on, with some releasing in theatres while others made available on digital platforms.
- Focus on output deals to generate assured revenues upfront but with the IP remaining with Saregama.

Films made for global younger audience De-risk by producing against output deals

Made in all Indian languages. Next step: Web Series

#### **Straight to Digital**







#### Theatrical release followed by Digital / TV







### Video IP Creation & Monetisation: TV Serials



Saregama continues its leadership in Tamil (Sun Network) in the after noon prime time with highest TRP.

- Saregama is the leading TV content producer for Southern channels. In the past it also produced shows for Hindi GECs, but due to IP owner ship, it was decided to focus on business where company can retain the IP, TV content in 4 South Indian languages
- It has created approximately 5,700+ hours of content for Sun TV over the last 17 years. Currently, it provides around 15-16 hours of content per week across 4 serials
- The Company intends to only invest in the shows with full creative control going ahead, owing to higher upside from air time in those cases
- The IP of all these serials is owned by Saregama



The revenue stream is through advertising slot sales. The Company also markets third party serials for a revenue share.



Sun TV is planning to launch a second GEC Channel called SUN LIFE, which would provide opportunities to content makers like Saregama to get more slot in new channels.





## **Publications Segment**





- The Publications segment includes the publication of Open Magazine, a weekly current affairs and features magazine through a 100% owned subsidiary.
- Open Magazine was launched on 2<sup>nd</sup> April 2009, and was originally available in 12 Indian cities.
- Written and edited for the sophisticated minds of modern India, Open, every week, captures the political, economic and cultural spirit of the current times and tries to stay faithful to its promise of not dishing up recycled news or opinions.
- Open has sustained circulation and advertisement revenues with an association of luxury and premium brands including Audi, Omega, Longines, Rado, Volkswagen, Honda, Hitachi, Rolex, Skoda, Air India, Emirates, Franklin Templeton, Hyundai, IOCL, Kotak, LIC, Mahindra & Mahindra, Maruti etc.
- It has since expanded its reach and is now available across the country as well as globally, through digital means. It continues to have sustained circulation and ad revenues and aims to achieve break-even.
- The Magazine publication business, which is a segment of print media industry, faces challenges of not only scaling up circulation and advertising volumes but also increasing the revenue yields in a highly competitive market; and also, at the same time, gear-up for the digital transformation to be future ready.









The focus of 'Open' magazine continues to target the top strata of the society as the market is fast evolving with top-notch brands wanting to reach out to such highly intellectual readers, and consumers as such; providing a strong opportunity for the business, and the brand 'OPEN' alike.



### OUTLOOK



Music
Digital
B2B



Saregama's overall B2B revenues will grow at 25% yoy. This will be driven by growth in OTT platforms (40%-42%) and Publishing(18-20%)



Acquisition of new music content will boost digital licensing businesses



Industry organizations like PPL and IPRS will get strengthened and will start contributing higher revenues.





Programming will continue to grow at the current pace

Come... Fall in Love

FY 19-20 Estimated Licensing Growth **Music** 



**B2C** 

The potential market sizing over next few years is 25M; Estimated sales for next 3 yrs: 5M cumulative



Growth to be fuelled by newer variants, larger scale marketing activities, word-of-mouth, expansion of towns and distribution channels.





Films will primarily be made under guaranteed output deals



Continue differentiating by being a Writer's Studio



Focus on Cost will continue



25%



## Standalone Income Statement



Particulars (INR Mn)	FY19	FY18	FY17
Revenue from Operations	5,244	3,456	2,081
Other Income	595	142	159
Total Revenue	5,839	3,598	2,240
Total Expenses	4,917	3,037	1,977
EBITDA*	922	561	263
EBITDA Margin (%)	16%	16%	13%
Depreciation	30	38	41
Finance Cost	66	34	23
PBT without SAR	826	489	199
SAR Charge	3	78	26
PBT with SAR	823	411	173
Tax	304	106	73
PAT	519	305	100
PAT Margins	9%	8%	5%
Other Comprehensive Income	-17	136	1,301
Total Comprehensive Income (After Tax)	503	441	1,401
Diluted EPS (INR)	29.8	17.5	5.7

<sup>\*</sup>EBITDA without SAR

# Standalone Balance Sheet



Equity and Liabilities (INR Mn)	FY19	FY18	FY17
Shareholders Fund			
(a) Equity Share Capital	174	174	174
(b) Other Equity	4087	3,647	3,236
Net worth	4261	3,821	3,410
(c) Non Controlling Interest	-	-	-
Non Current Liabilities			
(a) Employee Benefit Obligations	25	21	19
(b) Deferred tax liabilities (Net)	557	456	424
Current Liabilities (a) Financial Liabilities			
(i)Borrowings	608	129	-
(ii)Trade Payables	526	386	371
(iii)Other Financial Liabilities	411	347	115
(b) Other Current Liabilities	166	116	68
(c) Provisions	356	359	262
(d) Employee Benefit Obligation	8	7	16
Total	6,918	5,642	4,685

Assets (INR Mn)	FY19	FY18	FY17
Non Current Fixed Assets			
(a) Property, Plant and Equipment	2056	1,881	1,893
(b) Investment Properties	24	24	25
(c) Intangible assets	69	61	62
(d) Investments in subsidiaries and Joint Venture	158	155	155
(e) Financial Assets			
(i) Investments	1,212	1,234	1,076
(ii)Loans	46	34	42
(iii)Other Financial Assets	-	-	-
(f) Other Non Current Assets	15	112	19
<b>Current Assets</b>			
(a) Inventories	924	473	99
(b) Financial Assets			
(i) Trade Receivables	1129	781	556
(ii) Cash and cash equivalents	15	64	156
(iii) Bank Balances other than above	18	16	1
(iv)Loans	13	5	28
(v)Other Financial Assets	1	1	1
(c) Current Tax Assets (Net)	336	414	413
(d) Other Current Assets	902	387	159
Total	6,918	5,642	4,685

# **Consolidated Income Statement**



Particulars (INR Mn)	FY19	FY18	FY17
Revenue from Operations	5447	3,566	2,185
Other Income #	564	102	133
Total Revenue	6,011	3,668	2,318
Total Expenses	5,062	3,125	2,064
EBITDA *	949	543	254
EBITDA Margin (%)	16%	15%	7%
Depreciation	33	42	44
Finance Cost	66	34	24
PBT without SAR	850	467	186
SAR Charge	3	78	26
PBT with SAR	847	389	160
Tax	304	106	73
PAT	543	283	87
PAT Margins	9%	8%	4%
Other Comprehensive Income	-13	164	1,402
Total Comprehensive Income (After Tax)	530	447	1,488
Diluted EPS (INR)	31.2	16.2	4.9
	-	t e e e e e e e e e e e e e e e e e e e	

<sup>\*</sup>EBITDA without SAR

<sup>#</sup> In FY2018-19 other income includes Rs. 322 Mn estimated Insurance claim receivable & Total Expense includes Rs. 376Mn towards cost of damaged stocks because of fire in the warehouse.

# Consolidated Balance Sheet



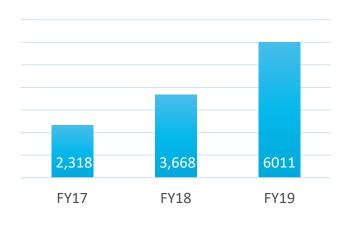
Equity and Liabilities (INR Mn)	FY19	FY18	FY17
Shareholders Fund			
(a) Equity Share Capital	174	174	174
(b) Other Equity	4107	3,643	3,223
Net worth	4281	3817	3397
(c) Non Controlling Interest	26	23	25
Non Current Liabilities			
(a) Employee Benefit Obligations	28	24	22
(b) Deferred tax liabilities (Net)	581	479	444
Current Liabilities			
(a) Financial Liabilities			
(i)Borrowings	638	159	30
(ii)Trade Payables	564	404	384
(iii)Other Financial Liabilities	421	359	125
(b) Other Current Liabilities	183	149	91
(c) Provisions	357	361	263
(d) Employee Benefit Obligation	9	8	16
Total	7,088	5783	4,797

Assets (INR Mn)	FY19	FY18	FY17
Non Current Fixed Assets			
(a) Property, Plant and Equipment	2057	1884	1897
(b) Investment Properties	24	24	25
(c) Intangible assets	71	65	67
(d) Investments in subsidiaries and Joint Venture	-	-	-
(e) Financial Assets			
(i) Investments	1483	1510	1316
(ii)Loans	49	40	47
(iii)Other Financial Assets	-	-	-
(f) Other Non Current Assets	16	112	20
<b>Current Assets</b>			
(a) Inventories	963	493	103
(b) Financial Assets			
(i) Trade Receivables	1098	730	523
(ii) Cash and cash equivalents	50	92	190
(iii) Bank Balances other than (ii) above	18	16	1
(iv)Loans	2	2	27
(v)Other Financial Assets	0	0	-
(c) Current Tax Assets (Net)	349	423	419
(d) Other Current Assets	908	392	162
Total	7,088	5783	4,797

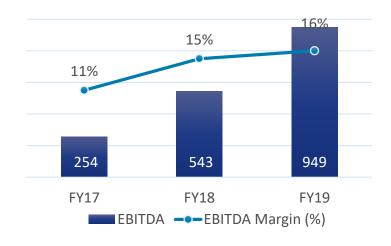
# Financial Charts (Consolidated)



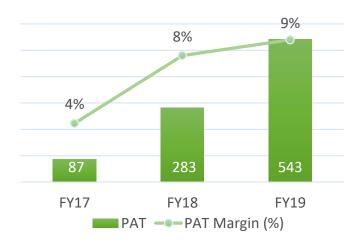
Total Revenue (INR Mn)



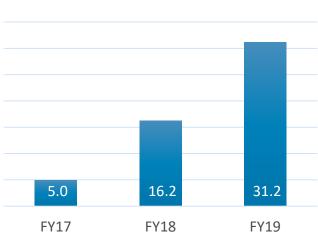
**EBITDA and EBITDA Margin (%)** 



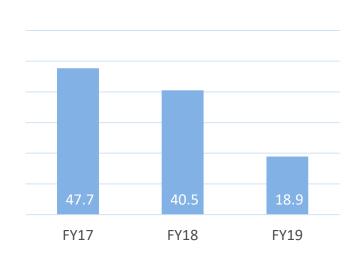
PAT and PAT Margin (%)




**Diluted EPS** 



**PE Ratio** 



**ROCE\*** 



\*Capital Employed = share capita. security premium & free reserves

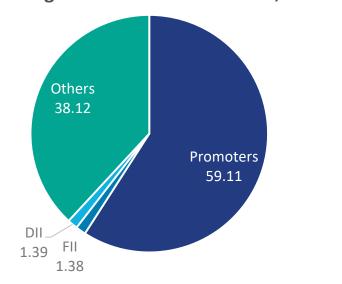
# Capital Market Data





Price Data (As of 31st March, 2019)	INR
Face Value	10
Market Price	592.3
52 Week H/L	871.0/461.5
Market Cap (INR Mn)	10,311
Equity Shares Outstanding (Mn)	174
1 Year Avg. Trading Volume ('000)	67.38

### Shareholding Pattern as on 31st March, 2019



### Disclaimer



#### Saregama India Ltd. Disclaimer:

No representation or warranty, express or implied, is made as to, and no reliance should be placed on, the fairness, accuracy, completeness or correctness of the information or opinions contained in this presentation. Such information and opinions are in all events not current after the date of this presentation. Certain statements made in this presentation may not be based on historical information or facts and may be "forward looking statements" based on the currently held beliefs and assumptions of the management of Saregama India Ltd., which are expressed in good faith and in their opinion reasonable, including those relating to the Company's general business plans and strategy, its future financial condition and growth prospects and future developments in its industry and its competitive and regulatory environment.

Forward-looking statements involve known and unknown risks, uncertainties and other factors, which may cause the actual results, financial condition, performance or achievements of the Company or industry results to differ materially from the results, financial condition, performance or achievements expressed or implied by such forward-looking statements, including future changes or developments in the Company's business, its competitive environment and political, economic, legal and social conditions. Further, past performance is not necessarily indicative of future results. Given these risks, uncertainties and other factors, viewers of this presentation are cautioned not to place undue reliance on these forward-looking statements. The Company disclaims any obligation to update these forward-looking statements to reflect future events or developments.

This presentation is for general information purposes only, without regard to any specific objectives, financial situations or informational needs of any particular person. This presentation does not constitute an offer or invitation to purchase or subscribe for any securities in any jurisdiction, including the United States. No part of it should form the basis of or be relied upon in connection with any investment decision or any contract or commitment to purchase or subscribe for any securities. None of our securities may be offered or sold in the United States, without registration under the U.S. Securities Act of 1933, as amended, or pursuant to an exemption from registration there from.

This presentation is confidential and may not be copied or disseminated, in whole or in part, and in any manner.

