Date: June 12th, 2023



Ref. No.: LIC/SE/2023-24/37 To.

The Manager, Listing Department, BSE Limited, Phiroze Jeejeebhoy Tower, Dalal Street, Mumbai—400001

Scrip Code: 543526

The Manager, Listing Department, The National Stock Exchange of India Ltd., Exchange Plaza, 5th Floor, Plot C/1, G Block, Bandra Kurla Complex, Mumbai-400051

Scrip Code: LICI

Dear Sir/Madam,

Sub: Schedule of Investors Meet - Intimation under Regulation 30 of the Securities and Exchange Board of India (Listing Obligations and Disclosure Requirements) Regulations, 2015.

Pursuant to Regulation 30 of SEBI (Listing Obligations and Disclosure Requirements) Regulations, 2015, we wish to inform that the Corporation will be participating in prospective investors meetings in different geographies from 14th to 30th June, 2023.

Please note that no unpublished price sensitive information is proposed to be shared during the said meeting(s).

A copy of the presentation is enclosed and the same is also available on the Corporation's website at <u>www.licindia.in</u>. A corporate film about the Corporation is also uploaded on the website at <u>https://licindia.in/web/guest/2023-24</u> and will be used alongside the presentation.

This is for your information and dissemination.

Yours faithfully,

For Life Insurance Corporation of India

(Pawan Agrawal) Company Secretary & Compliance Officer

केंद्रीय कार्यालय, ''योगक्षेम'', जीवन बीमा मार्ग, मुंबई - 400 021.



Investor Presentation

June 12, 2023

Table of Contents





India: Strong Potential to Lead Next Decade of Global Growth



USD 3.3 tn ¹	1.4 k	1.4 bn² Large population and productive workforce		0% ³	USD 3.1 tn⁴ India's Equity Market Cap Top 10 globally	
5th largest economy by ominal GDP, ~11% CAGR fo next 5 years⁵	.			on - increasing able income		
GDP on upward trend; among the fastest growing globally			Demographic dividend play → next 25 years			
ninal GDP (USD bn), GDP growth (YoY)	6 ¹	3,330	% Population ⁶	100/		
2,305 10.6%	2,886 2,415 19.5%	15.4%		10% 37%	India has young population with low median age of ~30 years and ~65%	
6.2%	-1.4%			26% 27%	population between 1 to 64 years → strong demographic dividen	
FY19 FY20	FY21 FY22	FY23E	·	2021P		
Nominal GDPYoY				■ 0-14 ■ 15-29 ■ 30-59 ■ 6	60+	

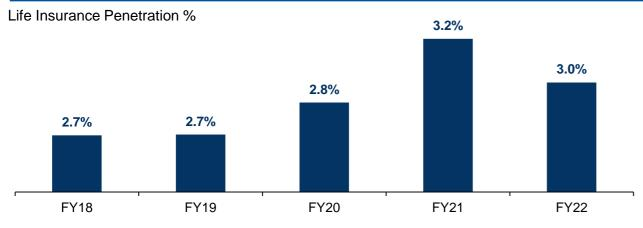
The right levers in place to help India lead global economic growth and become USD 5 th economy by 2027

Note 1.As per Ministry of Statistics and Program Implementation (MoSPI); 2. Economic Survey 2023; 3. Urbanization % by 2036, as per report by World Bank "Financing India's urban infrastructure needs"; 4. As per Census and Economic Information Center (CEIC) as of Mar, 2023; 5. As per World Economic Outlook, April 2023; 6. As per United Nations Department of Economic and Social Affairs

Life insurance: An Underpenetrated Industry in Growing Economy

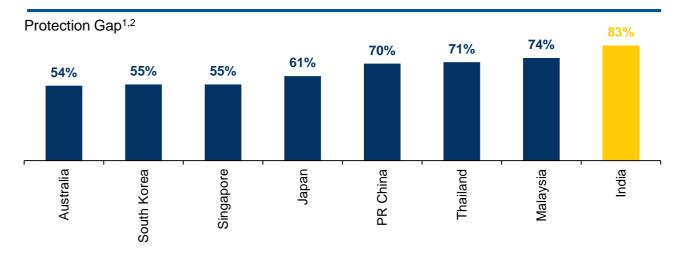


Life Premium as % of GDP increasing over the years

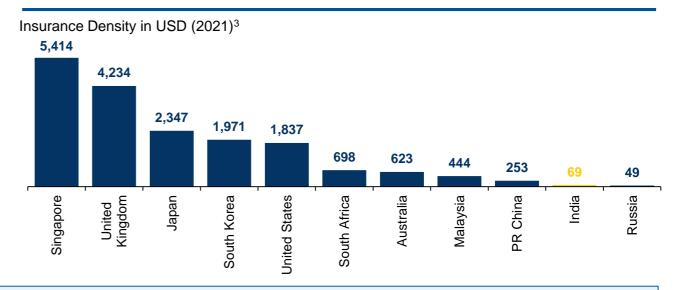


Low Life Insurance Penetration (%) Life Insurance Penetration % (2021)³ 10.0% 8.9% 7.5% 6.1% 5.8% 3.9% 3.0% 2.6% 2.1% 2.1% 0.4% United Kingdom World Germany Russia Japan China Brazil India South Africa Singapore South Korea Malaysia

Highly under-covered market -> Significant need for protection products



Huge scope for growth → Amongst lowest Insurance Density

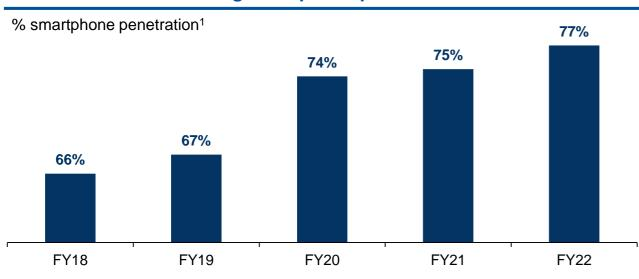


Well positioned to ride the growth in a highly underinsured market both in terms of penetration and density

Source: Corporation data; Exchange rate: 1 USD = INR 82; Note 1. Swiss Re - Closing Asia's Mortality Protection Gap- July 2020; 2. Protection Gap is defined as the difference between economic losses and insurance coverage; 3. As per Swiss Re, Sigma 2022 Report; 4. Insurance Density is defined as Premiums per Capita

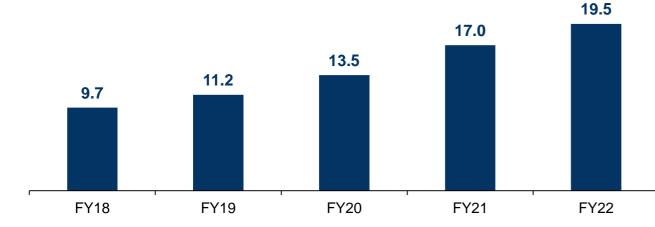
Rising Mobile Penetration and Easy Internet Access paving way for Digital Revolution





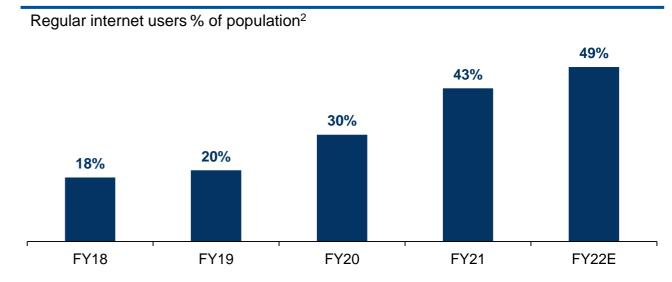
Rising smartphone penetration

And increasing data consumption

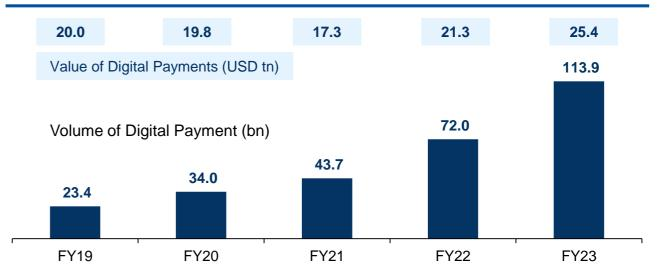


Avg. data consumption per user per month (in gigabytes)³

With internet users on the rise



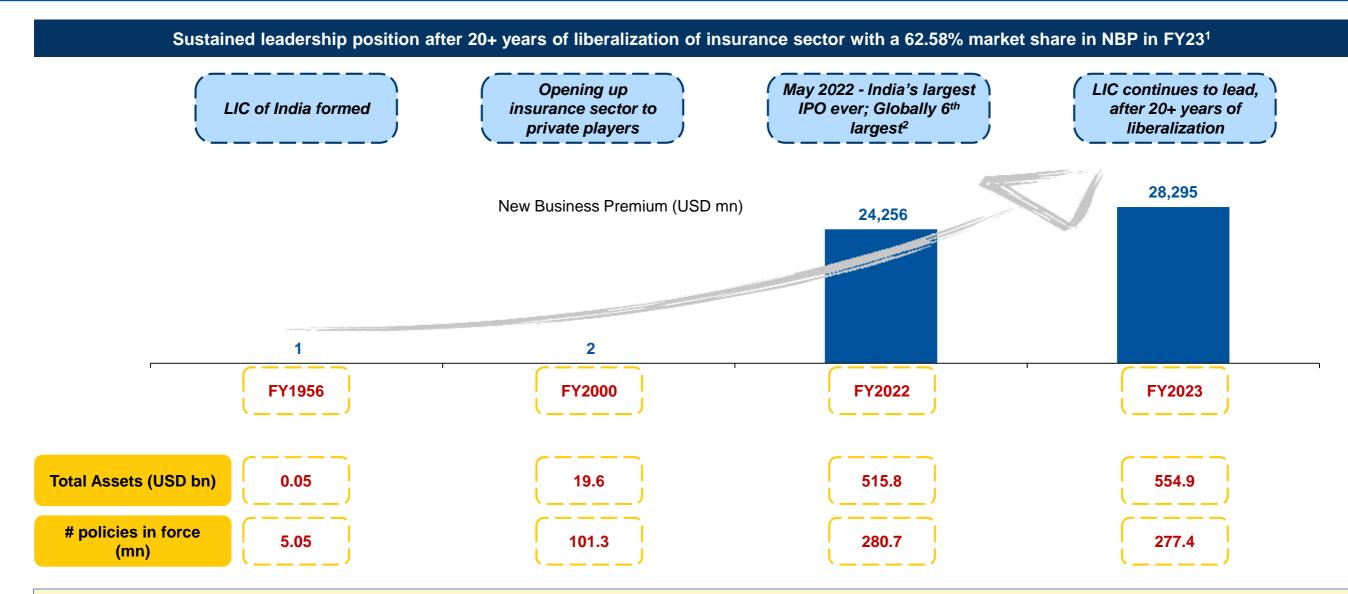
Leading to digital payments⁴ economy booming



Note 1. % of population with access to smartphone; as per Statista; 2. % population who have used internet from any location in last three months as per World Bank; 3. As per Statista; 4. RBI Data - Digital Payment includes RTGS, Credit & Debit Transfers (AePS, APBS, ECS, IMPS, NACH, NEFT, UPI), Card Payment instruments

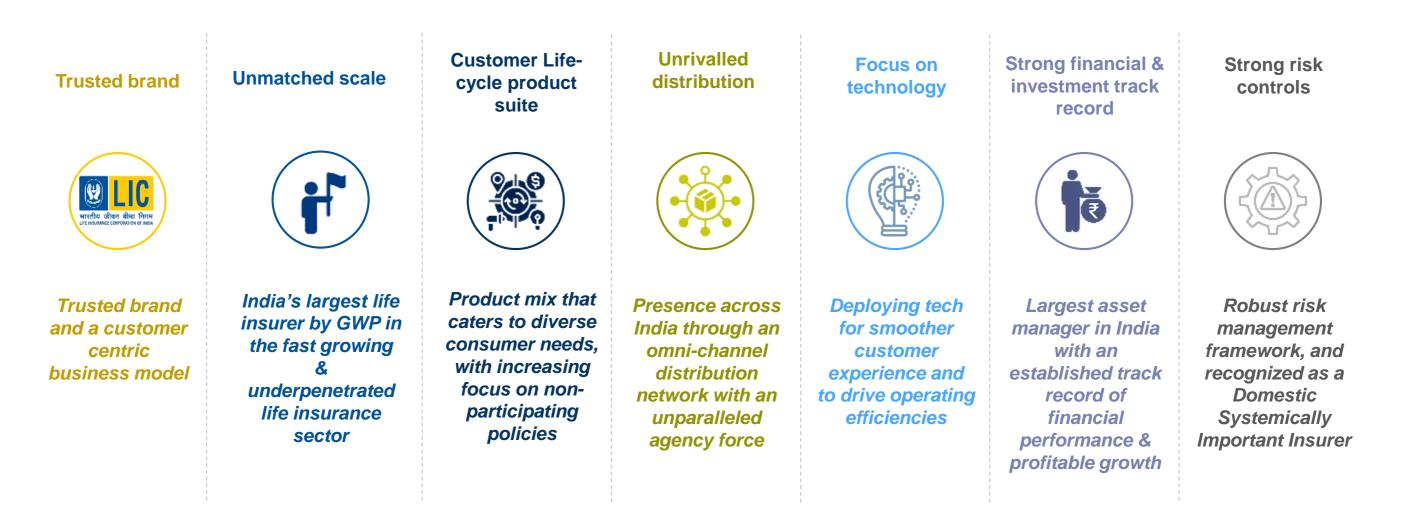
An Illustrious Journey of 67 Years





Given its scale, LIC plays a strategic role in inculcating a culture of insurance and savings across India

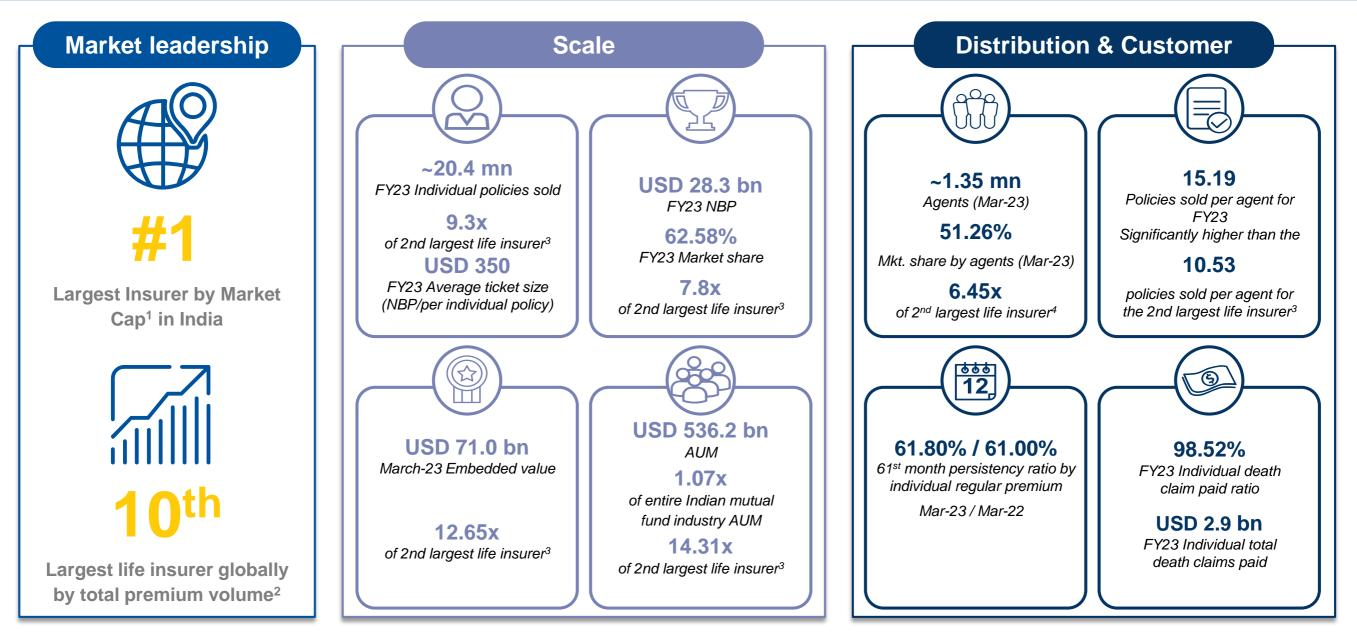




Brand LIC is the 14th strongest global insurance brand¹, with ~277.4 mn Individual policies being serviced², 88 mn lives covered under Group insurance

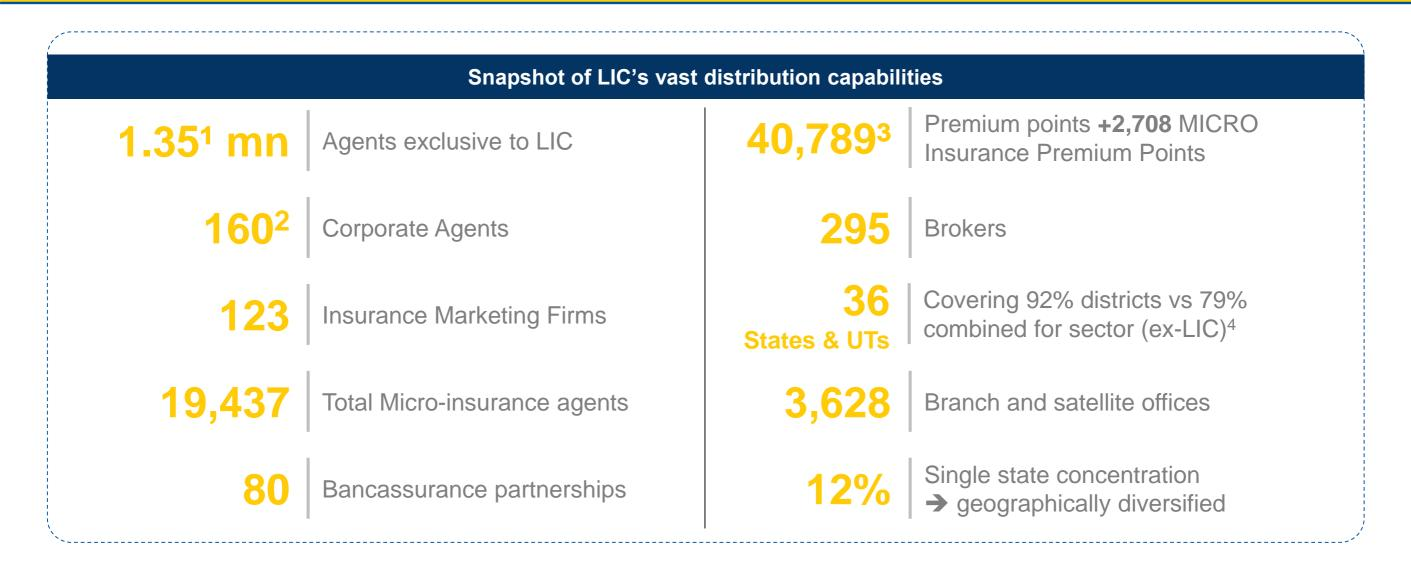
Unmatched Scale - Largest Life Insurer in India





Source: Corporation data; Standalone data for FY23 unless otherwise mentioned; Exchange rate: 1 USD = INR 82; Note 1. As of 12 Jun, 2023; 2 Swiss Re Sigma Apr 2022 Report; 3. Relative to the 2nd largest life insurer by FY23 NBP, AUM; 4. Relative to the 2nd largest life insurer by number of individual agents as of 31 Mar, 2023





Massive Distribution Network spread across India capable of delivering multi-fold growth

Highly Experienced Management, Distinguished Board and Strong Corporate Governance framework





5 full time Directors and 9 Independent Directors ensuring a strong governance framework







Create optimum mix of distribution channels while retaining leadership for agency channel



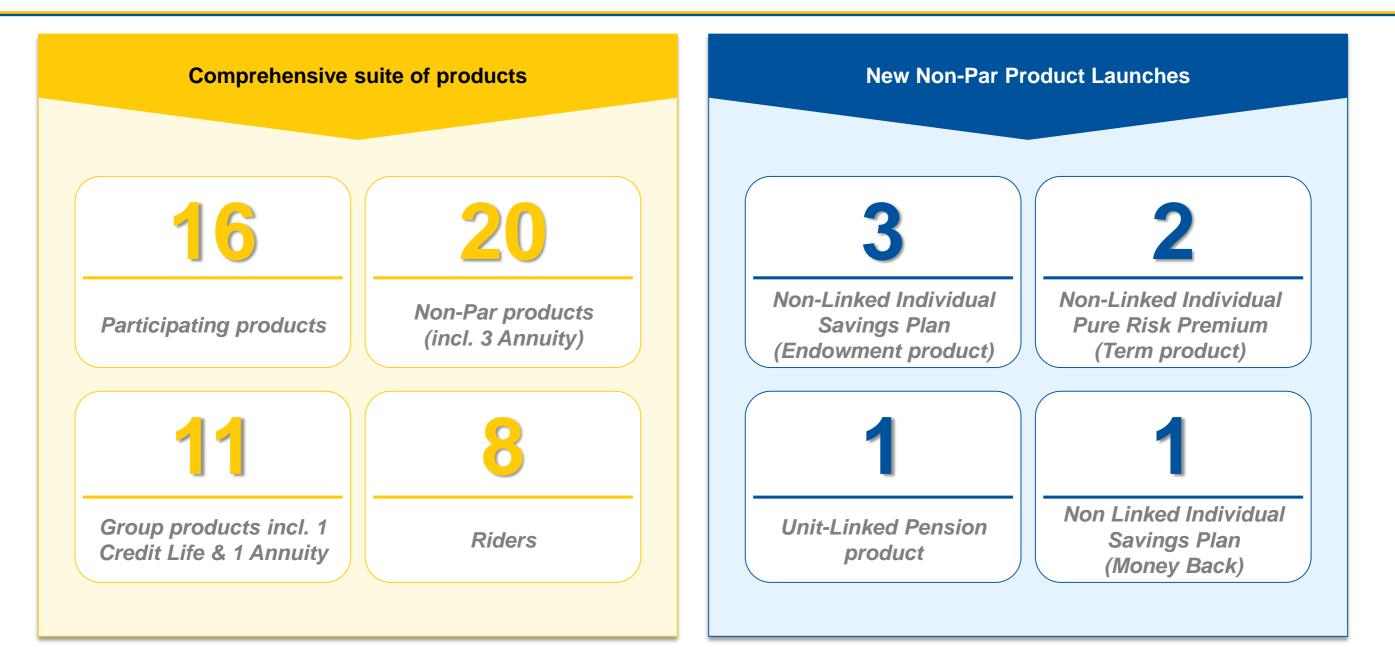
Strengthen digital processes to empower agents, policyholders and drive higher operating efficiency



Enhance yields on investment portfolio without compromising on risk and quality

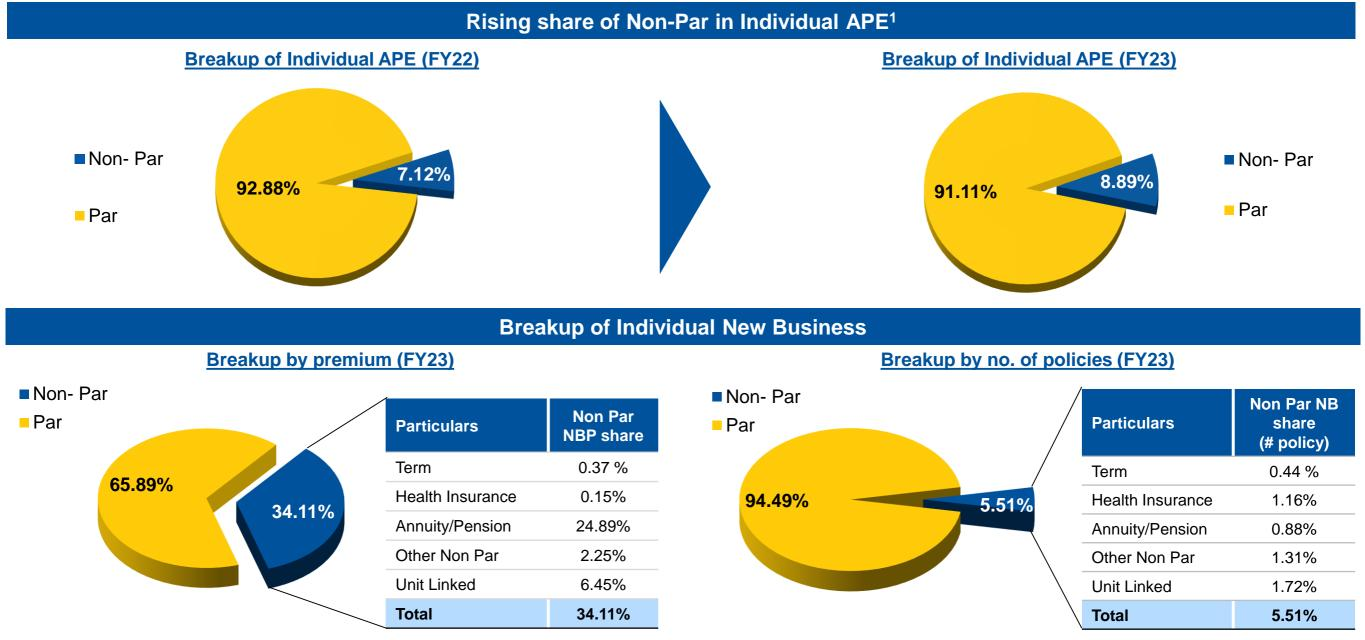
#1 Wide Bouquet of Products with New Product Launches





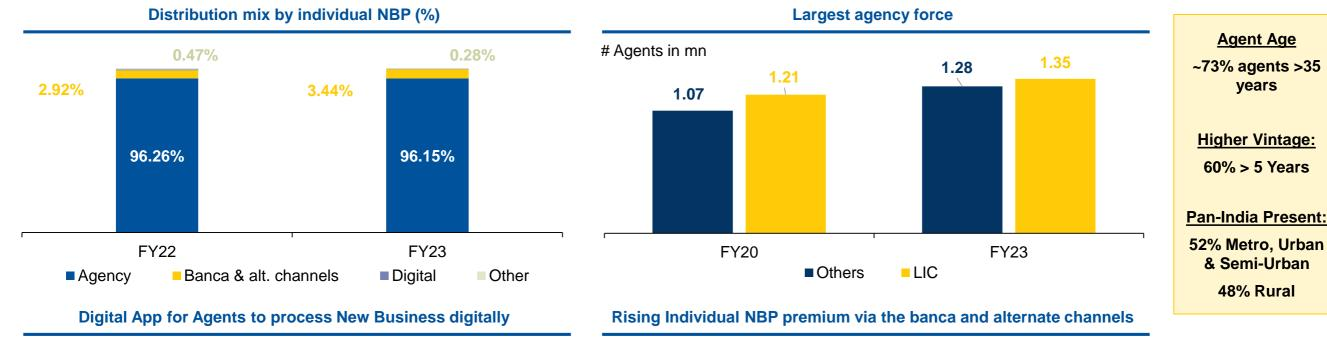
#2 Focus on Increasing Share of Non-Par Products





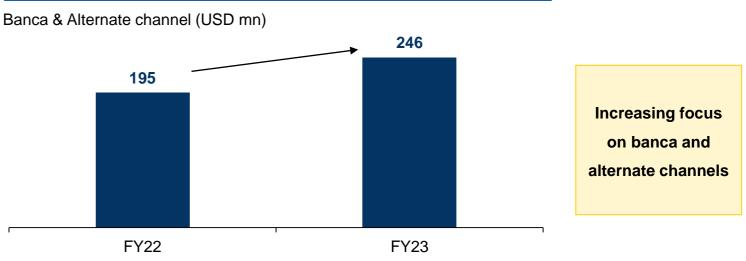
#3 Distribution led by Agency whilst Expanding other Channels






Key stats (in '000)	FY21	FY22	FY23			
Total policies completed under ANANDA	41.2	274.4	811.3			
Number of agents activated in ANANDA	15.6	78.6	156.1			
Time to Policy conclusion is less than 10 minutes. Now ANANDA app						

is integrated with WhatsApp



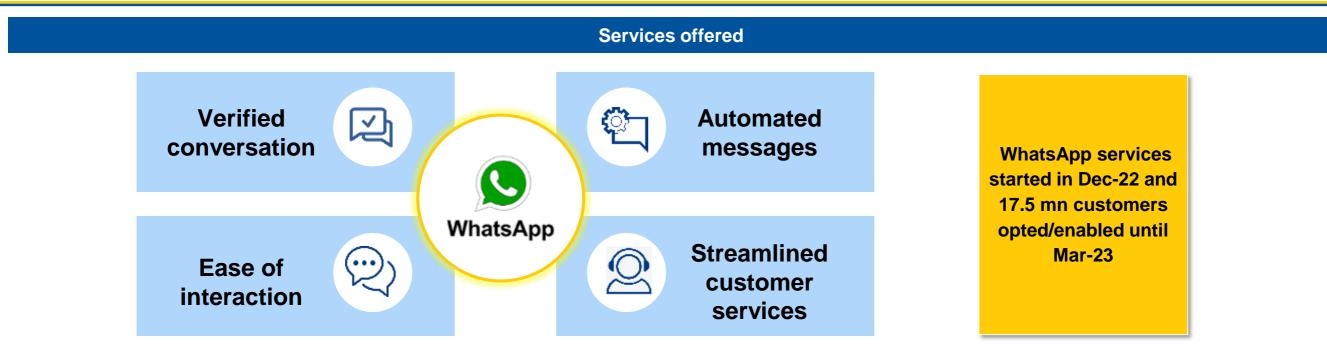
#4 Strengthening Digital Process – Empowering Policyholders





#4 Strengthening Digital Process – Customer Service

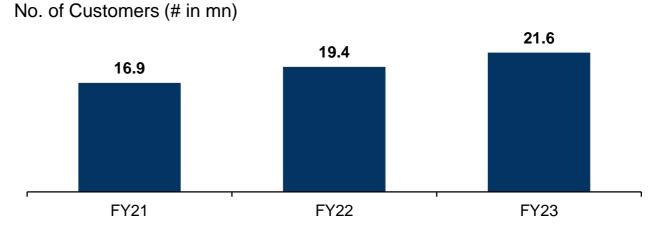




Uptrend in LIC customer APP users

App rating 4.1/ 5.0¹ (# users in mn) 5.8 6.1 4.5 FY21 FY22 FY23


Rising website registered customers



Source Corporation data; Note 1. App Rating as on 31 Mar, 2023

Financial Performance (1/2)

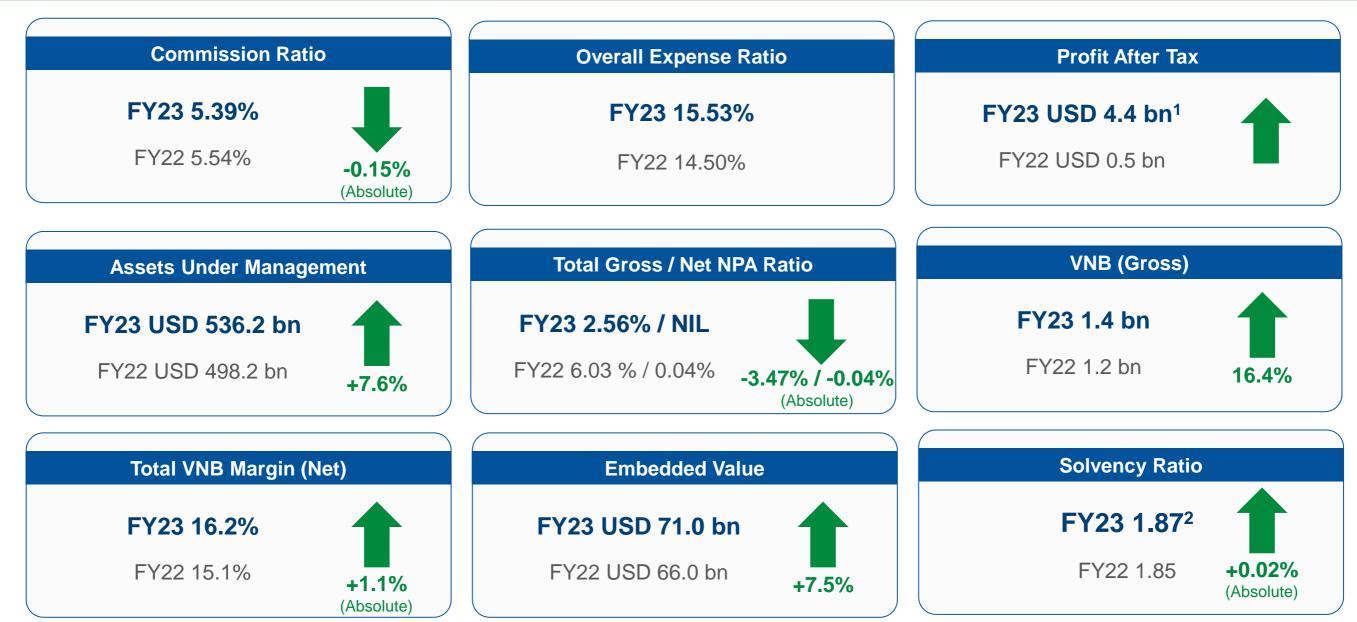




Source Corporation data; Exchange rate: 1 USD = INR 82; % arrows represent change over FY22 to FY23 unless stated otherwise

Financial Performance (2/2)





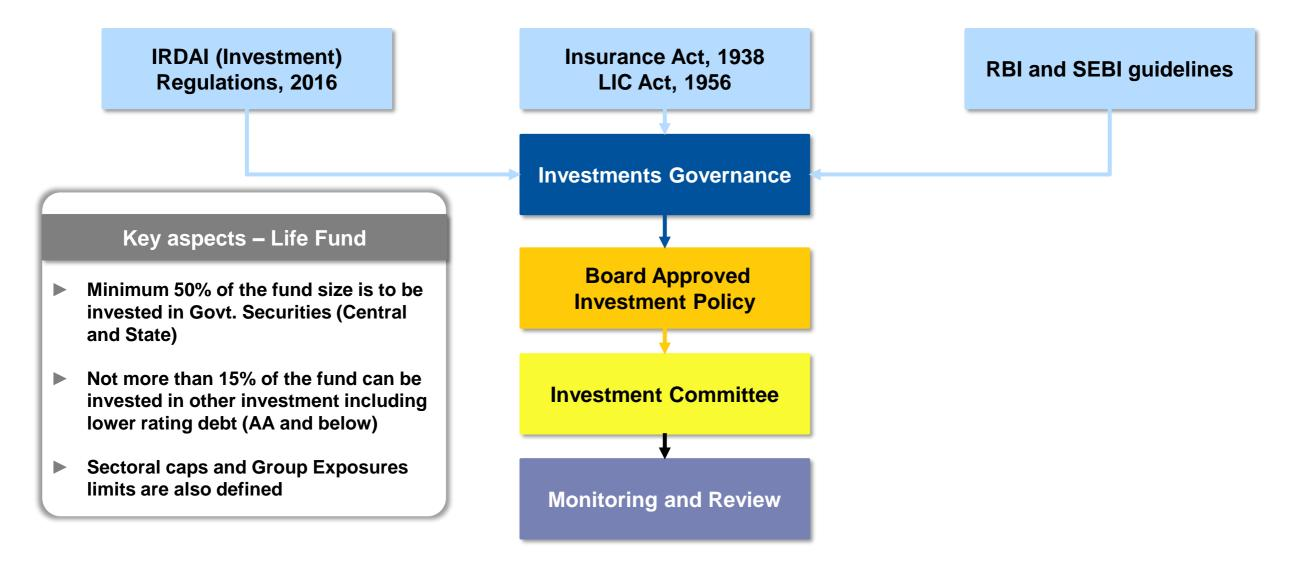
Source: Corporation data; Exchange rate: 1 USD = INR 82; % arrows represent change over FY22 to FY23 unless stated otherwise; Note 1. The Corporation has changed its accounting policy during the current year and accordingly has transferred an amount of USD 3.3 bn (Net of Tax) pertaining to the accretion on the Available Solvency Margin from Non Par to Shareholder's Account due to which the Profit for the financial year ended as on 31 Mar, 2023 has increased to that extent. The said amount comprises of USD 0.9 bn (Net of Tax) of quarter ended 31 Mar, 2023, USD 1.9 bn (Net of Tax) up to 9 months ended 31 Dec, 2022 and USD 0.6 bn (Net of Tax) of quarter ended 31 Mar, 2022. 2. Before considering the proposed final dividend for FY23

Investment Philosophy and Framework



LIC's overall investment policy is governed by the principles of:

- Selection of quality assets matching the liabilities
- > Optimizing the return to the Policyholders and other stakeholders ensuring risk management and compliances



Indian Embedded Value (IEV)

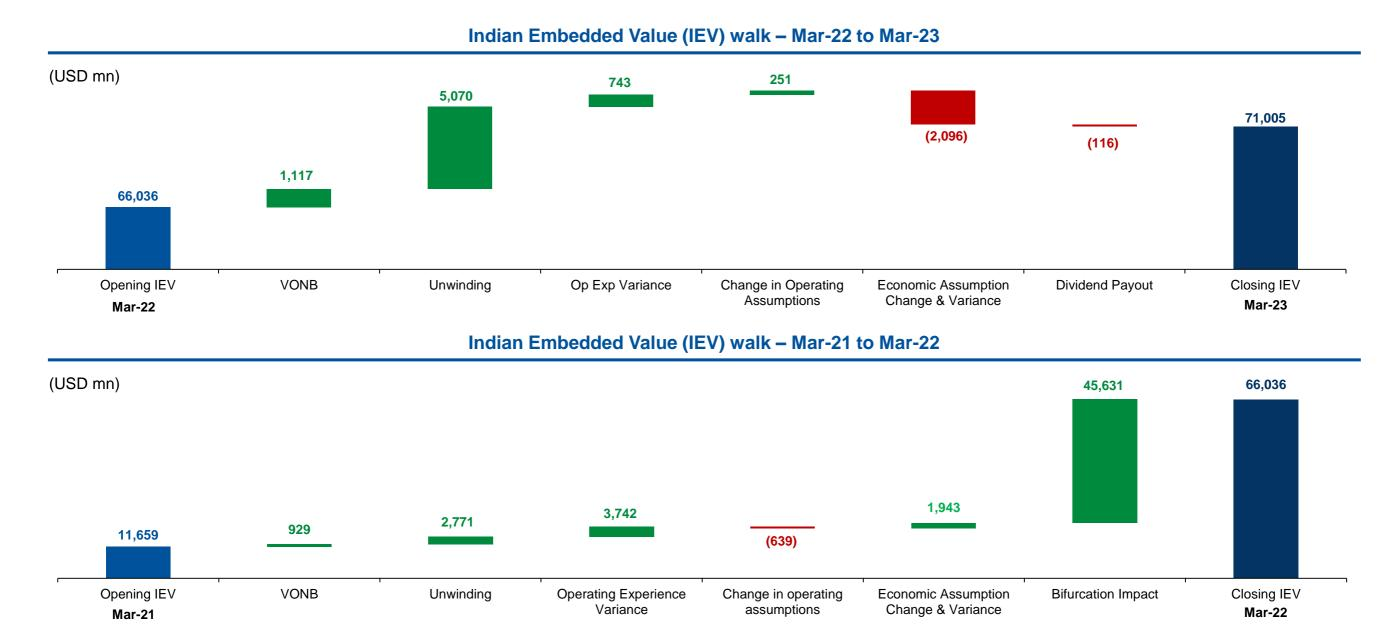


Embedded Value (USD bn) 71.01 66.38 66.04 65.82 30th Sept 22 30th Sept 21¹ 31st Mar 23 31st Mar 22

Source: Corporation data, Exchange rate: 1 USD = INR 82; Note 1. Milliman Report, IEV as on 30 Sep 2021 includes bifurcation impact of USD 45.63 bn

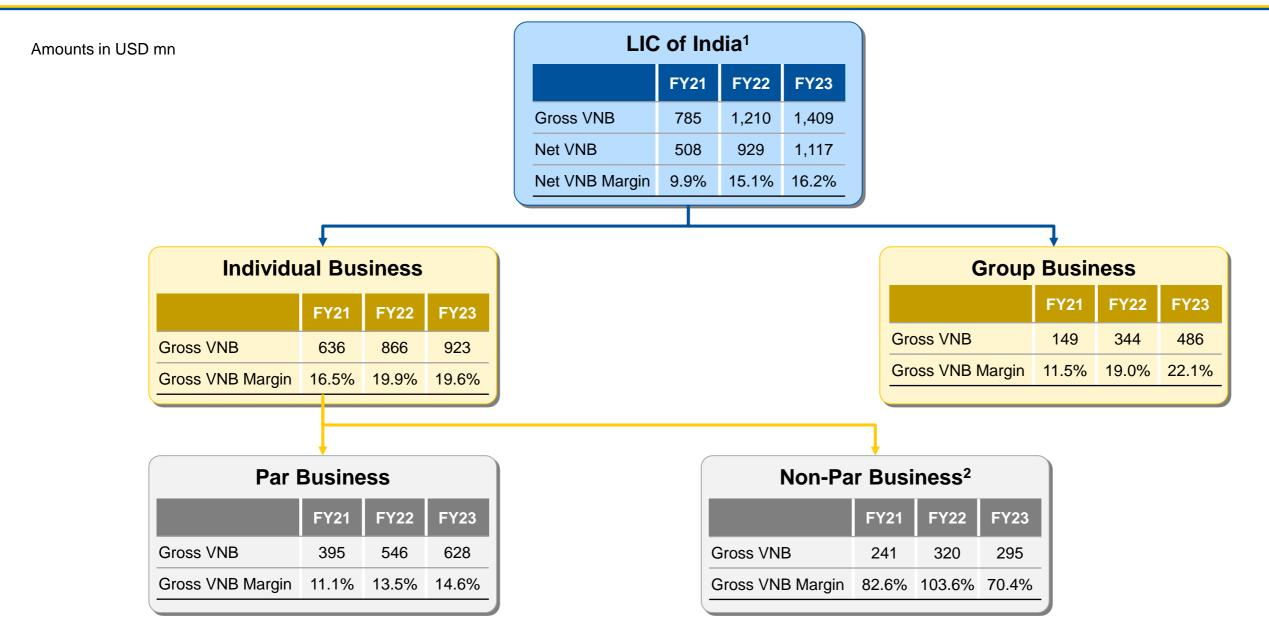
Movement of Indian Embedded Value over the years





Value of New Business (VNB)

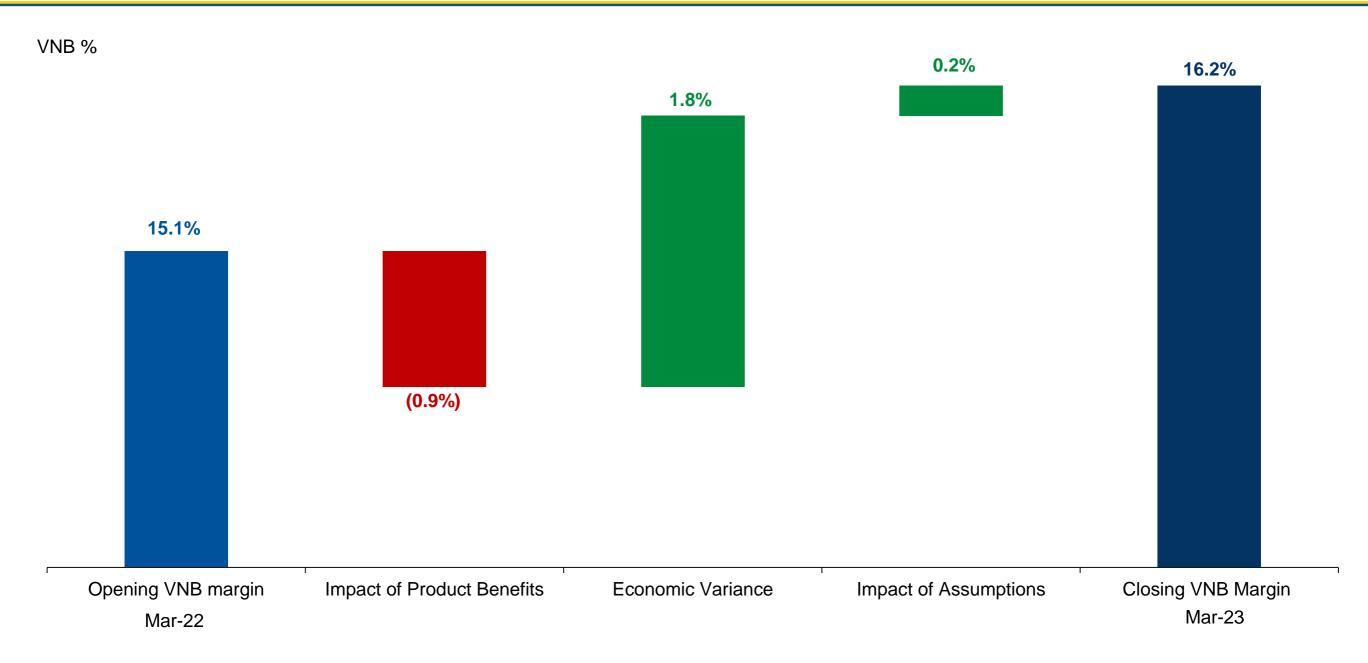




Source: Corporation data; Exchange rate: 1 USD = INR 82; Note 1. Gross VNB before Time Value of financial options and guarantees (TVFOG), Frictional Cost of required capital (FC), Cost of residual non-hedgeable risks (CRNHR) 2. Including Unit Linked

VNB Walk





Embedding ESG in our business



LIC Golden Jubilee Foundation (LIC GJF) collaborates with NGOs to serve marginalized communities & underprivileged people across India As at Mar-23, LIC GJF has sanctioned funding for 723 projects in relevant fields across the country

LIC has integrated the SDGs with key areas of their business operations and have ensured a positive contribution to 12 SDGs



Source: Corporation data; Exchange rate: 1 USD = INR 82; Note: Data for FY23 unless otherwise mentioned; LIC GJF - LIC Golden Jubilee Foundation; SDG – Sustainable Development Goals; PWD – Persons with benchmark disabilities; EW – Economically weaker sections of society



LIC remains committed towards retaining its leadership position, in terms of profitable overall market share, through

Dynamic product mix shift with focus on increasing share of non-par products

Leveraging its vast footprint and customer base to diversify its channel mix to non-agency channels

Increase in VNB and IEV growth - optimization of micro and macro opportunities and strategic interventions

Expansion of digital footprint for superior customer experience to build greater level of customer trust & loyalty

Enhanced returns to policyholders, solvency and risk management practices

Continued focus on ESG initiatives

Creating value for all stakeholders through profitable growth

Awards & Accolades





Disclaimer



Except for the historical information contained herein, statements in this presentation which contain words or phrases such as 'will', 'would', 'indicating', 'expected to' etc., and similar expressions or variations of such expressions may constitute 'forward-looking statements'. These forward-looking statements involve a number of risks, uncertainties and other factors that could cause actual results to differ materially from those suggested by the forward-looking statements.

These risks and uncertainties include, but are not limited to our ability to successfully implement our strategy, our growth and expansion in business, the impact of any acquisitions, technological implementation and changes, the actual growth in demand for insurance products and services, investment income, cash flow projections, our exposure to market risks, policies and actions of regulatory authorities; impact of competition; experience with regard to mortality and morbidity trends, lapse rates and policy renewal rates; the impact of changes in capital solvency or accounting standards, tax and other legislations and regulations in the jurisdictions as well as other risks detailed in the reports filed L.I.C. of India, out holding company. We undertake no obligation to update forward-looking statements to reflect events or circumstances after the date thereof.

The assumptions, estimates and judgments used in the calculations are evaluated internally where applicable and have been externally reviewed. They represent the best estimate based on the Corporation's experience and knowledge of relevant facts and circumstances. While the management believes that such assumptions, estimates and judgments to be reasonable; the actual experience could differ from those assumed whereby the results may be materially different from those shown herein.



THANK YOU

Investor Relations Contact: Life Insurance Corporation of India Yogakshema, Seventh Floor, East Wing, Jeevan Bima Marg, Nariman Point, Mumbai- 400021 Contact # +91 22 66599479 Email - investorrelations @licindia.com

Website – www.licindia.in