



Regd. Office: JSW Centre, Bandra Kurla Complex, Bandra (East)

Mumbai – 400 051.

Phone : 022-42861000

Fax : 022-42863000

CIN: U45200MH2006PLC161268

Website: www.jsw.in

Email id: infra.mumbai@jsw.in

November 3, 2023

To.

BSE Limited	National Stock Exchange of India Limited			
Phiroze Jeejebhoy Towers	"Exchange Plaza"			
Dalal Street Bandra-Kurla Complex, Bandra (East)				
Mumbai - 400 001	Mumbai - 400051			
Scrip Code (BSE): 543994	Symbol: JSWINFRA			

Sub: Results Presentation in connection with the unaudited Standalone and Consolidated Financial Results of the Company for the Second Quarter and Half Year ended 30th September, 2023

Ref: Regulation 30 of the Securities and Exchange Board of India (Listing Obligations and Disclosure Requirements) Regulations, 2015 ('Listing Regulations')

Dear Sir/Ma'am,

Further to our letter dated November 3, 2023, please find attached the Results Presentation in connection with the unaudited Standalone and Consolidated Financial Results of the Company for the Second Quarter and Half Year ended 30th September, 2023.

Thanking you,

Yours sincerely,

For JSW Infrastructure Limited

Gazal Qureshi
Company Secretary and Compliance Officer

Cc:

India International Exchange (IFSC) Limited

Unit No. 101, 1st Floor, Signature Building No. 13B, Road 1C Zone 1, Gift SEZ, Gift City Gandhinagar- 382355

Scrip code (India INX): 1100026



Forward Looking and Cautionary Statement



This presentation has been prepared by JSW Infrastructure (the "Company") based upon information available in the public domain solely for information purposes without regard to any specific objectives, financial situations or informational needs of any particular person. This presentation should not be construed as legal, tax, investment or other advice. This presentation is strictly confidential, being given solely for your information and for your use, and may not be copied, distributed or disseminated, directly or indirectly, in any manner. Furthermore, no person is authorized to give any information or make any representation which is not contained in, or is inconsistent with, this presentation. Any such extraneous or inconsistent information or representation, if given or made, should not be relied upon as having been authorized by or on behalf of the Company.

This presentation contains statements that constitute forward-looking statements that represent the intent, belief or current expectations of the Company or its directors and officers with respect to the results of operations and financial condition of the Company. These forward-looking statements can be recognized by the use of words such as "expects," "plans," "will," "estimates," "projects," or other words of similar meaning. These statements are necessarily subjective and involve known and unknown risks, uncertainties and other important factors that could cause our actual results, performance or achievements or industry results to differ materially from any future results, performance or achievement described in or implied by such statements; and are not guarantees of future performance and actual results may differ from those specified in such forward-looking statements as a result of various factors and assumptions. The risks and uncertainties relating to these statements include, but are not limited to, (i) fluctuations in earnings, (ii) the Company's ability to manage growth, (iii) competition, (iv) government policies and regulations, and (v) political, economic, legal and social conditions in India. The Company does not undertake any obligation to revise or update any forward-looking statement to reflect events or circumstances after the date such statements were made, or to reflect the occurrence of unanticipated events. Given these risks, uncertainties and other factors, viewers of this presentation are cautioned not to place undue reliance on these forward-looking statements.

The information contained in this presentation is only current as of its date and has not been independently verified. The Company may alter, modify or otherwise change in any manner the contents of this presentation, without obligation to notify any person of such revision or changes. No representation, warranty, guarantee or undertaking, express or implied, is or will be made as to, and no reliance should be placed on, the accuracy, completeness, correctness or fairness of the information, estimates, projections and opinions contained in this presentation. None of the Company or any of its affiliates, advisers or representatives accept any liability whatsoever for any loss howsoever arising from any information presented or contained in this presentation. Please note that the past performance of the Company is not, and should not be considered as, indicative of future results. Potential investors must make their own assessment of the relevance, accuracy and adequacy of the information contained in this presentation and must make such independent investigation as they may consider necessary or appropriate for such purpose. Such information and opinions are in all events not current after the date of this presentation.

The Potential investors shall be in compliance with the applicable Insider Trading Regulations, with respect to the Company in reference to the information provided under this presentation.



Historic Listing on BSE and NSE

- October 3, 2023 -





Agenda

JSW Infrastructure- An Overview

Q2 & H1 FY24 Operational & Financial Performance

Growth Strategy and Business Update

Sustainability

Appendix



JSW Group Overview



Amongst India's leading Conglomerates with a turnover of US\$23 Bn¹



Infrastructure

- Second largest port operator in India with 158.4 mtpa capacity
- Operates environment-friendly seaports & terminals
- Equity listing in Oct 2023, current market cap of ~US\$ 4.3 Bn



JSW Energy

- Power producer with 9.8 GW of generation portfolio
- Growing to 20 GW by 2030 along with 40 GWh/5GW of Energy Storage capacity
- Market Cap: ~US\$ 7.6 Bn



Paints

- Capacity of 160,000 klpa
- India's new age Paints company offering a path-breaking Any Colour at One Price
- State-of-the-art Facilities in Maharashtra and Karnataka



Sports

- Supporting Indian sports ecosystem
- Teams Owned: Bengaluru FC, Delhi Capitals, Haryana Steelers





- India's leading integrated steel producer
- Installed crude steel capacity of 29.7mtpa, growing to 38.5 mtpa by FY25 and targeting 50mtpa by FY31
- Market Cap: ~US\$ 21.3 Bn



Cement

- Capacity of 18.6 mtpa, growing to 25 mtpa
- World's #1 Eco friendly cement company
- Targeting 50mtpa capacity by FY30



Ventures

 Early-stage institutional venture capital fund investing in technology—led startups at pre-series A and series A stages

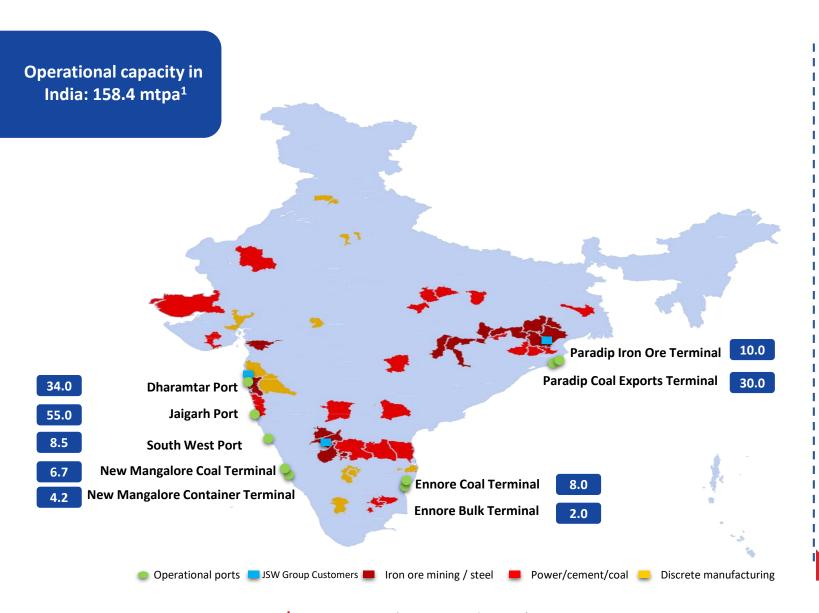


Foundation

- Social development arm of JSW Group
- Footprint across 11 states and 15 districts
- Positively impacts more than a million lives across India

Strategically located assets, mainly located in close proximity to JSW Group Customers and industrial clusters





Locational advantage enhances sticky cargo profile that leads to lower transportation costs

Strategic presence on West and East coasts of India

Diversified presence ensures good connectivity to industrial hinterlands and mineral rich belts

Well equipped ports and terminals with multi-modal evacuation channels



Majority of the ports have the natural advantage of a deep draft, permitting direct berthing of larger vessels like cape size and post panamax vessels, and multi modal evacuation channels enabling us to provide customized supply chain solutions

West Coast

Jaigarh Port



- Berth Length: 2,319 meters
- Draft: 17.5 meters
- Capacity: 55.00 MTPA

Dharamtar Port



- Berth Length: 771 meters
- Draft: 5.0 mt. at berth pocket, 3.5 mt. at Amba river channel
- Capacity: 34.00 MTPA

South West Port



- Berth Length: 450 meters
- Draft: 14 meters
- Capacity: 8.50 MTPA

East Coast

Paradip Iron Ore Terminal



- Berth Length: 370 meters
- · Draft: 16 meters
- Capacity: 10.00 MTPA



- Berth Length: 686 meters
- Draft: 15 meters
- Capacity: 30.00 MTPA

New Mangalore Container Terminal



- Berth Length: 350 meters
- Draft: 14 meters
- Capacity: 4.20 MTPA¹

New Mangalore Coal Terminal



- Berth Length: 315 meters
- Draft: 14 meters
- Capacity: 6.73 MTPA

Ennore Coal Terminal



- Berth Length: 348 meters
- Draft: 16 meters
- Capacity: 8.00 MTPA

Ennore Bulk Terminal



- · Berth Length: 270 meters
- Draft: 14.5 meters
- Capacity: 2.00 MTPA



Q2 FY24 & H1 FY24 Highlights





- Total Cargo Handled of 23.7 MT in Q2 FY24 and 49.1 MT in H1 FY24
 - Strong growth of 27% YoY in Q2 FY24 and 17% YoY in H1 FY24
 - Third-party customer share of 36% in H1 FY24



Q2 FY24

- Total Revenue of of ₹895 Crore up 29% YoY
- EBITDA of ₹499 Crore up 33% YoY
- PAT of ₹256 Crore up 85% YoY

H1 FY24

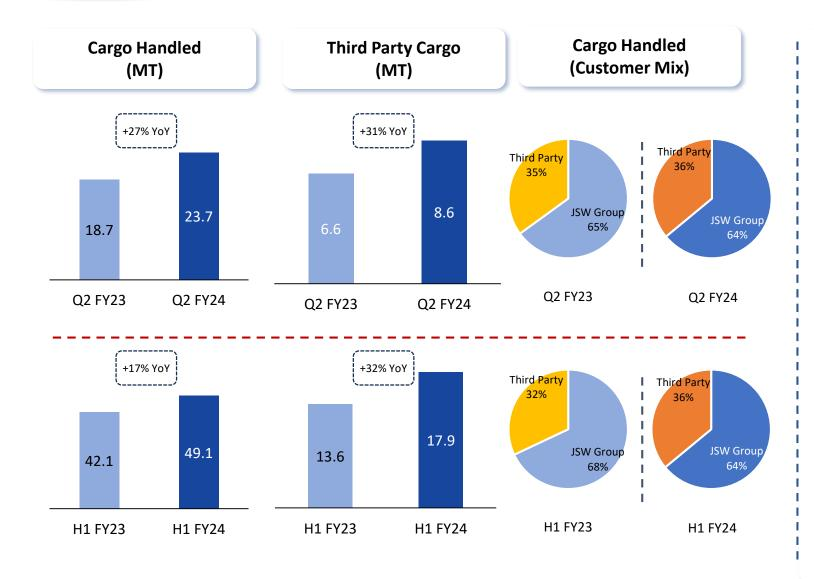
- Total Revenue of of ₹1,814 Crore up 16% YoY
- EBITDA of ₹ 991 Crore up 17% YoY
- PAT of ₹ 578 Crore up 75% YoY
- Strong Balance Sheet, net debt-free company, well-positioned to pursue growth
 - o Cash and Cash equivalents of f ₹5,333 Crore and Gross Debt of ₹4,261 Crore (as of 30th Sep 2023)



- South West Port Limited: Winner of the Greentech Quality and Innovation Award in the Quality Improvement category for the year 2023
- Jaigarh Port: "National Awards for Excellence in Ports & Shipping"- For Outstanding Achievements in Bulk Port Operations, Business Leadership, Coastal Shipping, and Corporate Social Responsibility
- JSW Paradip Terminal: Operational excellence in the Maritime Excellent Achievers 2023

Q2 & H1 FY24: Operational Performance





Key Drivers

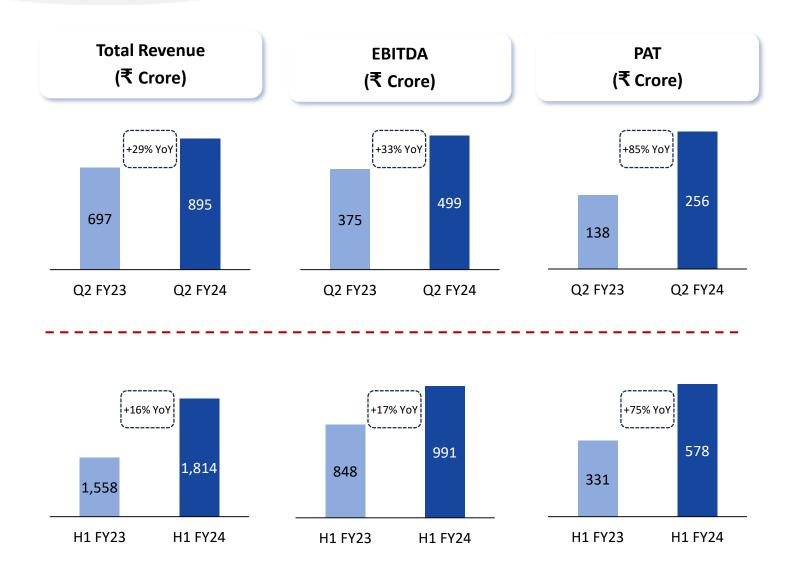
- YoY increase in Q2 FY24 cargo is mainly attributable to
 - Increase in capacity utilization at the Paradip Iron
 Ore terminal as well as Paradip Coal terminal
 - Increased offtake by JSW Steel at Dharamtar and Jaigarh Port

- In H1 FY 24 Mangalore Container terminal handled close to 102,497 TEU, which is 16% higher YoY.
- Increase in the share of the third-party cargo in the overall customer mix, the third-party cargo volume stood at 36% in H1 FY23 vs 32% a year ago

Q2 & H1 FY24: Consolidated Financial Performance



12



Key Drivers

- Revenue growth is primarily driven by an increase in volume offtake
- EBITDA growth on the back of increased revenue and cost control

Consolidated Financial – Q2 & H1 FY24



Figures in ₹ Crore

H1 FY23	H1 FY24	Particulars	Q2 FY23	Q2 FY24
1,558	1,814	Total Revenue	697	895
710	823	Total Expenses	321	396
848	991	EBITDA	375	499
54.4%	54.6%	EBITDA Margin(%)	53.9%	55.8%
331	578	Profit After Tax	138	256
1.79	3.09	Diluted EPS* (INR/sh)	0.74	1.37



Our growth strategy – Four Pillars





- Increasing capacity at Jaigarh Port by developing a 2 MTPA terminal for handling LPG, propane, butane etc.
- Undertaking expansion at container terminals at New Mangalore terminal



Increase third party customer base

- Bid for concession in existing major ports primarily catering to third-party customers
- Engage with third-parties through long-term arrangements



Pursue acquisition opportunities

- Acquisitions targeting varied product portfolios
- Geographical advantage remains primary focus
- Specific focus on liquid, gas & containers



Pursue greenfield opportunities with a focus on Non-Major Ports

- Development of non-major port at Jatadhar (Odisha)
- Development of all-weather deep water greenfield port at Keni (Karnataka)

Acquisition of 465,000 Cubic Meter Liquid Storage Facility at Fujairah, UAE



Value Accretive Acquisition

JSW Infrastructure through its wholly owned subsidiary **JSW Terminal Middle East FZE**, has executed a Share Purchase agreement with MPT Commodities Ltd (part of the Mercuria Group) to acquire the 465,000 Cubic Meter Liquid Storage Facility.

Transaction details

- Total Enterprise Value of \$187m
- Implied EV/EBITDA valuation of 8.5x-9.5x (FY 24 EBITDA)





Foray into the lucrative liquid storage business at Fujairah Port Hub



Increase in non-bulk Portfolio



Operational & Value Accretive Assets



Increase of Third- party revenue

About the Asset-Liquid Storage Facility at Fujairah



Terminal Linked to main berth Infrastructure OT1 & OT2 having draft of -18m



Class I to III products including fuel oil, gas **Product Portfolio** oil, diesel & naphtha 465,000 CBM (Cubic meters), Operation commenced in 2015) **Capacity** 15 Tanks (6 tanks of Heavy Fuel Oil, 9 Tanks of Light Fuel Oil) Draft -18m **Berthing Capacity** Vessels upto 180,000 DWT **Capacity Utilization** • Current Capacity utilization of around 95%



Sustainability Strategy



16 Focus Areas



Climate Change:

- Aligned with India's Nationally Determined Contributions targets for reduction in Emission Intensity as per Paris Accord
- 35% reduction in CO₂e emission intensity by 2030-31 (vs. base year 2020-21)



Biodiversity: No Net Loss for Biodiversity



Waste Water: Strive for Zero Liquid Discharge




Water Resources: Reduction in fresh water consumption



Waste: Strive for 100% solid waste utilization







Social Sustainability



Local Considerations



Indigenous People



Human Rights



Labour Practices & **Employment**



Employee Health, Safety & Wellbeing



Emissions



Business Ethics



Cultural Heritage



Aligned to **National &** International **Frameworks**













Governance and Oversight By Board-level Business Responsibility and Sustainability Committee

Independent **Directors**

Mrs. Ameeta Chatterjee



Mr. Nirmal Kumar Jain



Executive Directors

Mr. Arun Maheshwari



Mr. Lalit Singhvi



Reporting









FY 2020

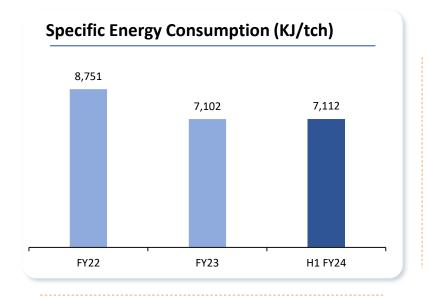
FY 2021

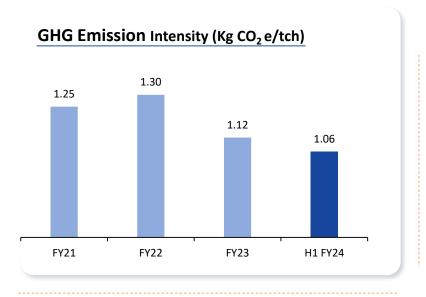
FY 2022

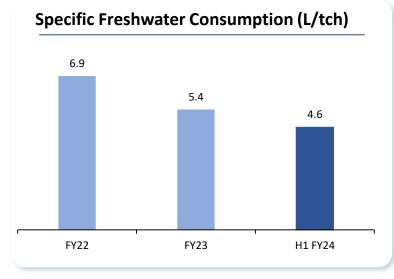
FY 2023

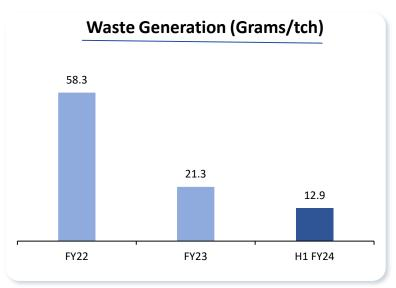
Sustainability - Key Performance Indicators

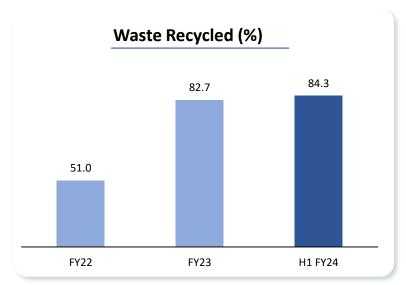


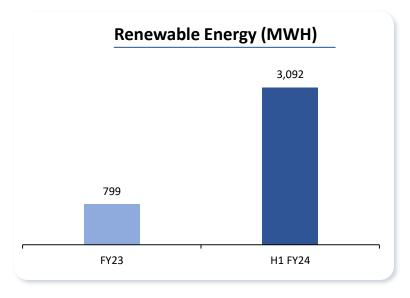












Sustainability: Empowering Our Communities



Livelihood

 Free, clean and functional e-twin toilet facility for truckers set up in Odisha generating Rs. 30,000/- average monthly income for Women Food Producer Group





Education

- Computer lab set up in a school in Ennore for 125 students
- Students mobilized to apply for the JSW Foundation Udaan Scholarship in Ennore and Goa



Sanitation

- Toilet installed using a scrap bus at the beach in Paradip, 200+ women and girls benefitted
- Construction of specially-abled friendly community toilet underway for way side passengers and local residents in Odisha
- Cleanliness drives conducted in Goa under the Swacch Bharat Abhiyaan

Skilling

Training and placement provided to **24 youth** in the direct impact zone (DIZ) areas with exposure to cargo handling, and port operations (Paradip, Odisha)



Environment

- Development of green cover at Vasco City, Goa
- Miyawaki forests developed at the coastline near the Paradip port DIZ area (5600 local spices planted) and in Menjur Village, Ennore (1600 saplings to be planted)
- 1200 saplings planted in government schools in Ennore and near by villages





Community Development

Paradip Odisha

- Government primary school buildings were refurbished facilitating safe, quality education for 79 children
- Installation of 69 solar lights in DIZ areas benefitting 3500 households









Education





Skill Development







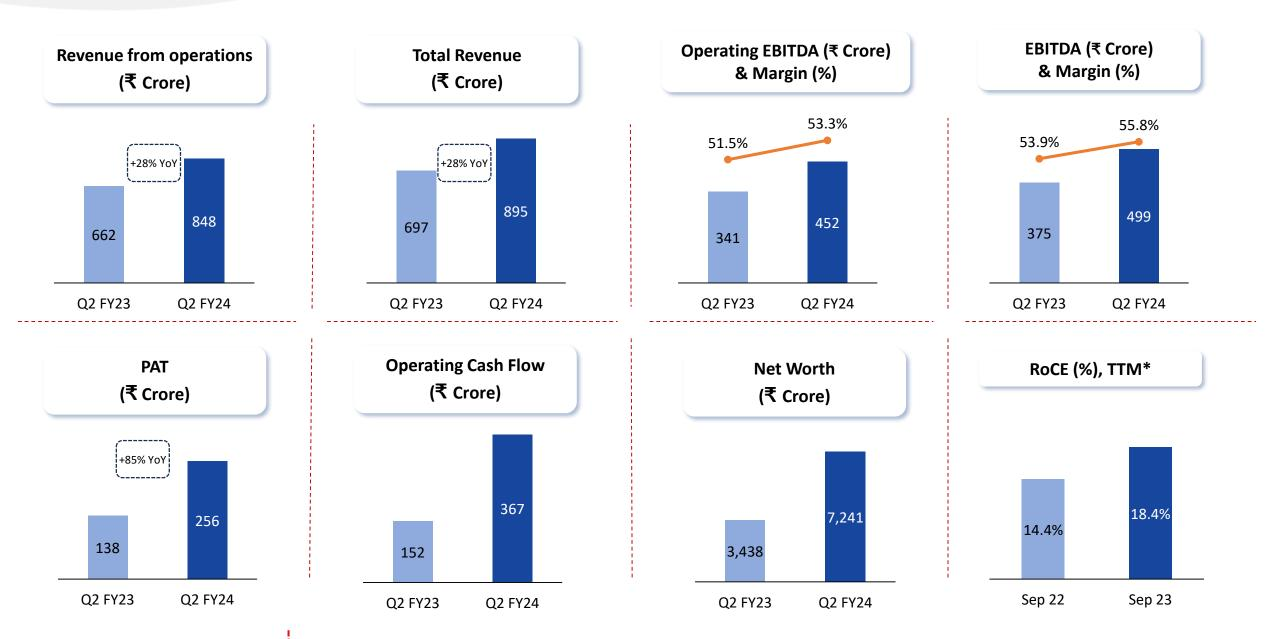
Key information- Cargo Handled



Legal Entity	Particulars	Cargo Handled (MT)				
		JSW Infrastructure Limited	Standalone	0.5	0.4	1.1
JSW Jaigarh Port Limited	Jaigarh Port	3.8	5.1	9.5	11.0	
JSW Dharamtar Port Private Limited	Dahramtar Port	4.6	6.1	10.4	12.7	
South West Port Limited	Goa	1.8	1.6	3.6	3.4	
JSW Paradip Terminal Private Limited	Paradip, Iron Ore	1.3	2.9	4.0	5.1	
Paradip East Quay Coal Terminal Limited	Paradip, Coal Exports	2.8	3.6	4.8	7.5	
Ennore Coal Terminal Private Limited	Ennore Coal	1.9	2.2	4.4	4.5	
Ennore Bulk Terminal Private Limited	Ennore Bulk	0.6	0.3	1.1	0.7	
Mangalore Coal Terminal Private Limited	Mangalore Coal	0.8	0.6	2	1.8	
JSW Mangalore Container Terminal Private Limited	Mangalore Container	0.6	0.7	1.1	1.3	
Total Cargo Handled		18.7	23.7	42.1	49.1	

Key Performance Indicators





^{*} The RoCE for the period Sep 23 (TTM) is calculated after considering the IPO receipts of ₹ 2800 Crore (allotment date is Sep 28, 2023). If the IPO receipts were ignored, the resultant RoCE would have been 24.0%.

Consolidated Financial Performance- SEBI format





JSW INFRASTRUCTURE LIMITED

(CIN: U45200MH2006PLC161268)

Registered Office: JSW Centre, BKC, Bandra (East), Mumbai-400051

Phone: 022-4286 1000, Fax: 022-4286 3000, Email: ir.infra@jsw.in, Website: https://www.jsw.in/infrastructure Unaudited Consolidated Financial Results for the quarter and half year ended 30 September, 2023

-	T T		0		11-16-2	F-1-1	(₹ in Crores
		20.0	Quarter Ended	20.0	Half Yea		Year Ended
Sr. No.	Particulars	30 September 2023	30 June , 2023	30 September 2022	30 September 2023	September 30, 2022	31 March, 2023
NO.		(Unaudited)	(Unaudited)	(Unaudited)	(Unaudited)	(Unaudited)	(Audited)
	Income	(Unaudited)	(Unaudited)	(Unaudited)	(Unaudited)	(Unaudited)	(Audited)
1	Revenue from Operations	848.31	878.10	662.00	1,726,41	1.481.70	3,194,74
	Other Income	47.17	40.14	34.51	87.30	75.93	178.11
	Total Income	895.48	918.24	696.51	1,813.71	1,557.63	3,372.85
2	Expenses				_		-
	Operational Expenses	294.17	321.21	240.35	615.37	552.17	1,206.57
	Employee Benefits Expense	70.71	72.66	43.13	143.38	88.54	229.96
	Finance Costs						
	- Interest and Bank Charges	75.17	71.43	68.91	146.60	139.61	281.86
	- Exchange (gain)/loss including ineffective portion of cash flow hedge	(4.50)	(87.18)	40.25	(91.68)	109.39	314.22
	Depreciation & Amortisation Expense	100.51	94.74	99.27	195.25	190.94	391.22
	Other Expenses	31.26	32.89	37.56	64.15	69.04	138.02
3	Total Expenses Profit before Tax	567.32 328.16	505.75 412.49	529.47 167.04	1,073.07 740.64	1,149.69 407.94	2,561.85 811.00
4	Tax Expense (net)	328.16	412.49	167.04	740.64	407.94	811.00
7	Current Tax	78.46	61.24	10.33	139.70	51.61	161.08
	Deferred Tax	(6.17)	29.05	33.86	22.88	40.93	(108.13)
	Taxes of earlier years	(0.17)	20.00	(15.44)	22.00	(15.44)	8.53
	Total Tax Expense	72.29	90.29	28.75	162.58	77.10	61.48
5	Profit for the period/year	255.87	322.20	138.29	578.06	330.84	749.52
6	Other Comprehensive Income						
	(a) Items that will not be reclassified to Profit or loss						
	i Remeasurements of defined benefit plans	0.03	(0.38)	(0.04)	(0.35)	0.12	(0.01)
	ii Equity instruments through other comprehensive income	1.73	0.33	0.97	2.06	0.24	(0.38)
	Income Tax relating to items that will not be reclassified to profit or	(0.61)	(0.01)	(0.22)	(0.62)	(0.02)	0.12
	" loss	, ,	` '		` '	, ,	
	(b) Items that will be reclassified to Profit or loss						
	i Foreign currency translation reserve (FCTR)	0.37	(0.04)	0.57	0.33	(0.38)	(0.29)
	Effective portion of loss on designated portion of cash flow hedge	(55.50)	(77.98)	(92.23)	(133.47)	(185.63)	(20.23)
	" (Refer note 6)	40.00			****		
	iii Income Tax relating to items that will be reclassified to profit or loss	19.39	27.25	22.55	46.64	55.16	6.90
	Total Other Comprehensive Income/(loss) for the period/year	(34.59)	(50.83)	(68.40)	(85.41)	(130.51)	(13.89)
7	Total Comprehensive Income for the period/year	221.28	271.37	69.89	492.65	200.33	735.63
8	Profit for the year attributable to:	221.20	211.01	00.00	402.00	200.00	700.00
_	- Owners of the company	254.40	320.89	134.64	575.27	324.46	739.84
	- Non-controlling interest	1.47	1.31	3.65	2.79	6.38	9.68
9	Other comprehensive income / (loss) for the year attributable to:						
	- Owners of the company	(34.59)	(50.82)	(68.39)	(85.40)	(130.47)	(13.87)
	- Non-controlling interest	0.00	(0.01)	(0.01)	(0.01)	(0.04)	(0.02)
10	Total comprehensive income for the year attributable to:						
	- Owners of the company	219.80	270.06	66.24	489.87	193.99	725.97
	- Non-controlling interest	1.48	1.31	3.65	2.78	6.34	9.66
	Dail or Frank Ober Control (Frank of TO) and (400.00	050.55	50.00	400.00	50.00	050 55
11	Paid up Equity Share Capital (Face value of ₹ 2/- each)	406.63	359.57	59.93	406.63	59.93	359.57
40	Others Facility analystics Bassalvatics Bassalva						2 025 25
12	Other Equity excluding Revaluation Reserve						3,635.05
	Earnings per equity share (Face Value of ₹ 2/-)						
13	(Not Annualised for the quarter/half year)						
	Basic EPS in ₹	1.41	1.78	0.75	3.19	1.80	4.42
	Basic EPS in ₹	1.41	1./8	U./ O	3.18	1.80	4.12

