



(Formerly Known as Khazanchi Jewellers Private Limited)

Date: March 06, 2024

To, The Deputy Gen. Manager, Dept. Of Corporate Services, BSE Ltd, P.J. Towers, Dalal Street, Mumbai-400 001.

Subject: Investor Presentation

Ref: SCRIP Code: 543953, Khazanchi, ISIN: INEOOWC01011

Dear Sir/Madam,

With reference to above captioned subject, please find attached herewith Investor Presentation

The same will also be available on the website of the Company at www.khazanchi.co.in.

This is for your information and record.

Thanking you

For and on behalf of

Khazanchi Jewellers Limited

Sakshi Jain (Company Secretary and Compliance Officer)









Company Overview



→ Key Facts 🖖 •••

Founded by Mr. Tarachand Mehta in 1971 and later incorporated in 1996, Khazanchi Jewellers Limited, based in Tamil Nadu, Chennai, India, specializes in a wide array of jewelry products and offers a range that includes gold, diamonds, and precious stones, as well as exquisite fancy jewelry. The offerings also encompass sought-after bullion items like coins and bars. Serving as a pivotal player in both wholesale and retail markets.

The central focus is on crafting, producing, and delivering high-quality jewelry, spanning a broad spectrum from necklaces, chains, rings, earrings, bangles, bracelets, pendants, nose pins, mangalsutras, kadas and many more. The dedication lies in the creation of exquisite wedding jewelry and festive pieces, capturing the essence of special occasions.

Holding a BIS Hallmark Certificate to validate jewelry purity, the company is a qualified jeweler authorized for transactions on the IIBX (India International Bullion Exchange IFSC Limited) platform, facilitating gold imports, supported by an Import Export Certificate.

The Company got listed on the BSE SME platform in the month of August 2023.



A Timeline Of Khazanchi Jewellers



1971

Entered In Jewellery Hub Of Chennai 1982

Entered New Wholesale Unit

1996

Shifted To A Larger Showroom & Converted From a Properitory Concern To Pvt Ltd 2000

Initiated B2B Supplies to Major Corporates

2023

Company got listed on BSE SME

Open Retail Outlet In The Name & Style Of "Vijay Jewellers"

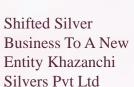
1981

Formed Porperitory Concern "Khazanchi Jewellers"

1991

Started With Silver Store

1998




2018





Embrace the Gold Symphony









A Glimpse Of Showroom





Welcome To A World Where Every Adornment Is A Testament To Unrivaled Craftsmanship And Timeless Elegance.

Embark on a journey of opulence with Khazanchi Jewellers, where a treasury showcases an opulent collection. Featuring Temple, Antique, Calcutta, Bombay, and Bengali Jewelry, explore a lavish spectrum of necklaces, harams, chains, bangles, pendants, rings, earrings, bracelets, and more. This ensures a personalized selection for discerning clientele. Beyond this, bespoke services are offered, crafting unique pieces tailored to individual preferences.

Specializing in customized jewelry, the company engages independent third-party artisans to bring customer visions to life, ensuring unique designs and tailored requirements are met with precision.

Leveraging a network of contract manufacturers, mainly localized jewelry producers from various parts of India, allows the company to offer a wide-ranging product selection.

Operated by the company's dedicated design team, the primary focus is on creating products that cater to the diverse needs of customers.







Elegance Embodied, Expertise Ensured: Distinctive Strengths





Huge Ready Collections Available In Store



Experienced Promoters And Senior Management Team



Quality assurance



Cordial Relationship With Customers



Strategic Location



Competitive Pricing Than Other Stores In Vicinity & Elsewhere



Certified Quality, True Value Price







Business Overview



Product Profile Encompasses Traditional, Contemporary, And Combination Designs Across Various Jewelry Lines



Temple Jewellery



Gold Chains

Mangalsutra



Gold Bangles



Kundan Jewellery



Gold Earrings



Kerela Jewellery



Gold Necklace



Calcutta Jewellery



Gold Rings





From Classic To Contemporary























Management Overview



Brief Profile Of The Management





Mr. Tarachand Mehta Promoter & Managing Director

He has 5 decades of experience in jewellery industry.

His knowledge of the jewellery industry has contributed to the growth of our Company.

Currently, he looks after the overall operations and gives strategic directions furthering the growth of our Company.

He is also involved in strengthening the sales, implementing the marketing strategy and involved in the business development of the Company.



Mr. Goutham
Promoter & Executive Director

He has 30+ years of experience in jewellery industry, having been associated with the Company since 1997.

He has completed Bachelors of Commerce (B.com) from the University of Madras.

He spearheaded the expansion of the company's retail and wholesale reach, diversifying jewelry offerings for a wider customer base.

Entrusted with financial oversight, he oversees the company's expansion, overall management, and operations.



Mr. Aashish Mehta Chief Executive Officer

He has already accumulated over 4 years of experience in the jewellery industry.

His passion for the field and dedication to excellence have allowed him to quickly establish a reputation for his keen business acumen and innovative thinking.

His ability to analyze market trends and make informed decisions helps guide our company's financial strategy, ensuring its stability and sustainable growth.

With his passion for the jewellery business, he is well-equipped to lead us towards a future of growth, success, and innovation.



Mr. Vikas MehtaChief Financial Officer

He holds a Commerce degree from the University of Madras.

With over 20 years of experience in the field of jewellery, he has honed his skills and developed a deep understanding of the industry.

His finance expertise is remarkable, with comprehensive knowledge in management and analysis.

His strategic planning ensures financial stability, navigating industry challenges effectively for business growth.

Key Managerial Personnel





Mrs. Bijal DurgavaleNon-Executive Independent Director

She is a member of the Institute of Company Secretaries of India.

At present, she is working as a Company Secretary of AVI Products India Limited.

She also holds a Master of Commerce (M. Com) degree from Mumbai University in Accounts.

She has eleven Years' Experience in Secretarial and Compliance related activities



Mr. Naressh Jain
Non-Executive Independent Director

With a Bachelor of Commerce from the University of Madras, he brings over 15 years of finance expertise.

His impartial perspective and analytical skills enhance decision-making, ensuring company's financial stability and growth.

Dedicated to excellence, he's known for keen business acumen, innovative thinking, and understanding customer preferences, steering our company to offer captivating jewelry collections that resonate with our audience.



Mrs. Rithika
Non-Executive Director

She is a Chartered Accountant, highly qualified and accomplished professional and has a knowledge in the field of accounting and finance.

Her appointment as a Non-Executive Director brings a wealth of financial knowledge and a strong commitment to corporate governance to the company.

Her contributions are expected to play a vital role in guiding the company towards continued success and sustainable growth.



Mrs. Sakshi JainCompany Secretary & Compliance Officer

She has been appointed as Company Secretary and Compliance Officer w.e.f April 01, 2023.

She holds Bachelor of Commerce degree from University of Madras and is an Associate Member of the Institute of Company Secretaries of India.







Indian Jewellery Landscape: Gold's Dominance & Market Dynamics



High Gold Demand In India Acts As A Major Driver For Growth And Opportunity

India is the second largest gold jewellery consumer in the world. In 2021, India bought 611 tonnes of gold jewellery, second only to China (673 tonnes), but comfortably ahead of all other gold-consuming markets, according to the 'Jewellery Demand and Trade' report released by the World Gold Council on January 19, 2023.

Plain gold jewellery accounts for 80-85 per cent of the market share, the majority of which is 22-carat gold, although the market for 18-carat gold jewellery is also growing. Jewellery used in daily wear accounts for 40-45 per cent of the market, the report added.

Demand for gold jewellery has remained steady at 700-800 tonnes over CY2017-2021, as people buy gold to mark new beginnings, birth, festivals and weddings

Majority of gold demand in India is linked to weddings, as buying gold jewellery for an Indian bride is based on the concept of Streedhan

Additionally, Indian temples own significant quantity of gold, which is offered to the temple deities by devotees

According to a CRISIL Ratings study, revenue of organised gold jewellers is expected to rise 16-18 percent in FY24, however volume growth could be minimal - upto 5 percent.





Source: cnbctv18, gold.org

Gems and Jewellery Landscape: Market Dynamics & Government Initiatives



India's total gems and jewellery exports reached US\$ 37.73 billion in 2022-23. From April-December 2022, India's gems and jewellery exports were at US\$ 28.6 billion, a 6.28% rise compared to the previous year's period.

India's gems and jewellery exports are expected to reach US\$ 100 billion by 2027. Globally, India was the top exporter of diamonds with a share of 33% in 2021. India is the second largest gold jewellery consumer in the world and India's gold demand will witness a sharp upswing to top 800 tonnes in 2023.



Government Initiatives

- o Permitted 100% FDI in the sector under automatic route, requiring no prior approval from the Reserve Bank or the Government of India.
- o Signed a Comprehensive Economic Partnership Agreement (CEPA) with the United Arab Emirates (UAE) in March 2022, boosting exports for the Indian Gems and Jewellery industry.
- o Signed an FTA with the UAE, expected to reach a target of US\$ 52 billion.
- Reduced custom duty on cut and polished diamond and coloured gemstones from 7.5% to 5% and NIL.
- Revised SEZ Act expected to boost gems and jewellery exports.
- o Reduction in import duty for Gold & Silver (from 12.5% to 7.5%) and Platinum & Pallidum (from 12.5% to 10%) to bring down local market prices.
- o Made hallmarking mandatory for Gold Jewellery and Artefacts, with a period of one year from January 2021.
- Hallmarking of gold jewellery set to begin on June 15, 2021.

Soruce: ibef, stockgro

Significant Demand Originates From South Region And Rural India



About 40% of the demand for gold comes from South India, where value-conscious consumers and economy goods account for the majority of the jewelry sector.

After harvest season, the rural community chooses to invest in gold due to its high liquidity and lack of faith in financial goods.

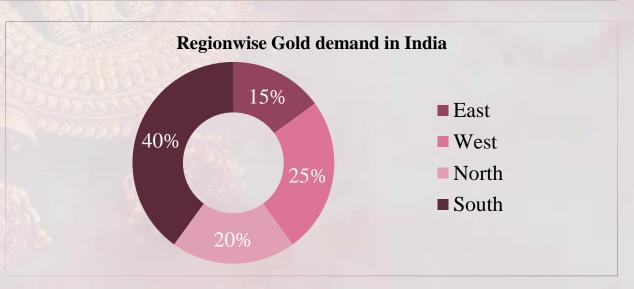
The demand for jewelry is still skewed toward certain months due to the wedding and festival seasons as well as the harvest of crops.

Seasonality In Jewellery Buying - Done

Month	Jan	Feb	Mar	Apr	May	Jun	Jul	Aug	Sep	Oct	Nov	Dec
Festival	✓								✓	✓	✓	
Harvest	✓	✓	✓	✓					✓	✓	✓	✓
Marriage	✓				✓	✓			✓	✓	✓	✓

Urban vs Rural: Gold Ownership (%) based on Income Level

Income Level	Urban	Rural
40,000 - 1,00,000	49	74
1,00,001 - 4,00,000	60	76
4,00,000+	80	93



Source: WGC



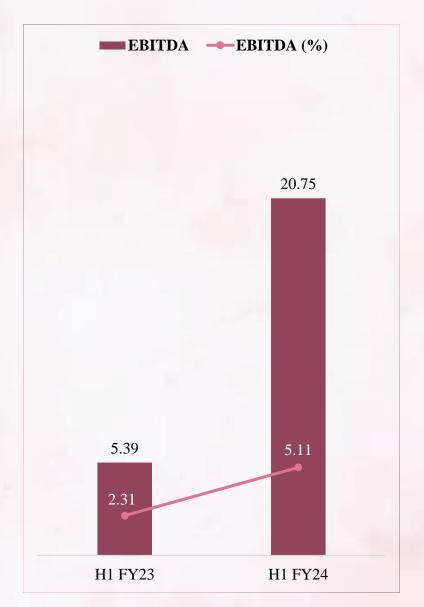
Financial Overview

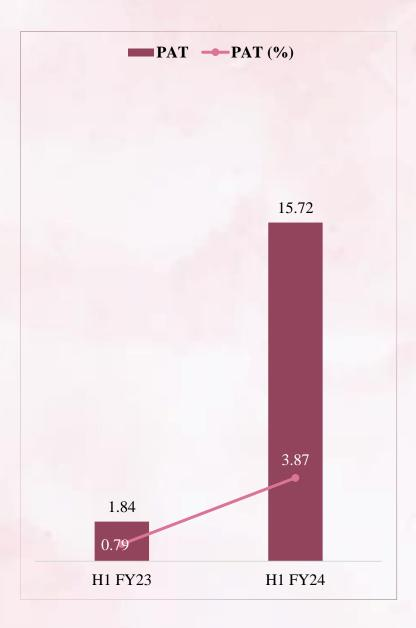


H1 FY24 Key Financial Highlights









All Figures In ₹ Cr & Margin In %

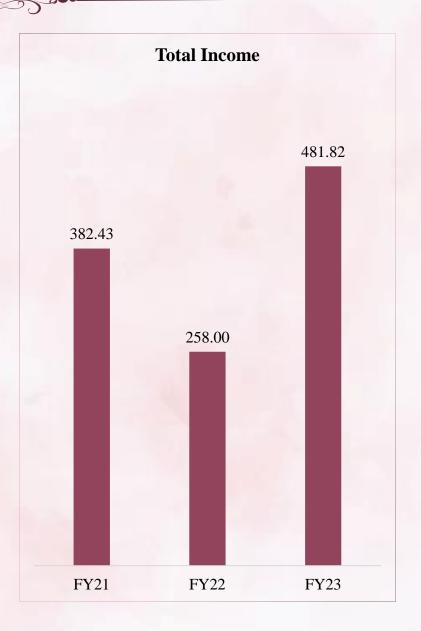
H1 FY24 Profit & Loss Statement

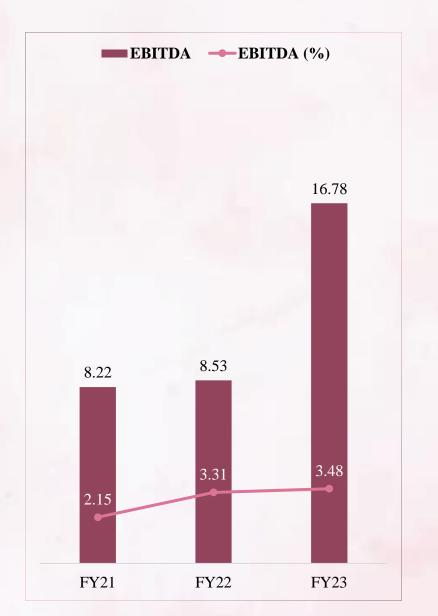


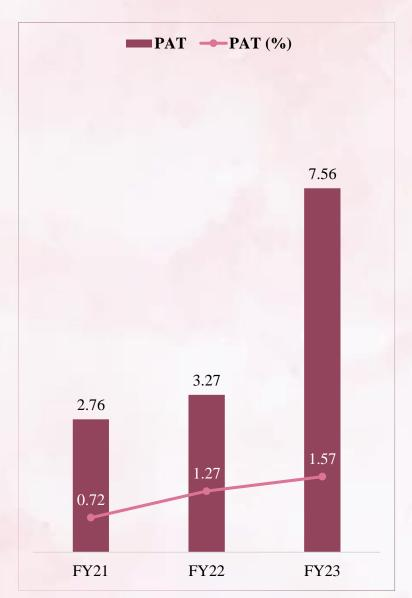
		In ₹ C
H1 FY24	H1 FY23	Y-O-Y Growth
405.77	233.22	
0.38	0.43	
406.15	233.65	73.83 %
383.39	227.36	
0.55	0.32	
1.46	0.58	
385.40	228.26	
20.75	5.39	284.97 %
2.41	2.86	
0.11	0.04	
18.23	2.50	
2.51	0.66	
15.72	1.84	754.35 %
6.35	1.85	450 Bps
	405.77 0.38 406.15 383.39 0.55 1.46 385.40 20.75 2.41 0.11 18.23 2.51 15.72	405.77 233.22 0.38 0.43 406.15 233.65 383.39 227.36 0.55 0.32 1.46 0.58 385.40 228.26 20.75 5.39 2.41 2.86 0.11 0.04 18.23 2.50 2.51 0.66 15.72 1.84

Key Financial Highlights









All Figures In ₹ Cr & Margin In %

Profit & Loss Statement



				In ₹ Cr
Particulars	H1 FY24	FY23	FY22	FY21
Revenues	405.77	480.66	256.94	381.81
Other Income	0.38	1.16	1.05	0.62
Total Income	406.15	481.82	258.00	382.43
Raw Material Expenses	383.39	462.63	245.21	367.20
Employee costs	0.55	1.09	0.76	0.71
Other expenses	1.46	1.31	3.50	6.31
Total Expenditure	385.40	465.04	249.47	374.21
EBITDA	20.75	16.78	8.53	8.22
Finance Costs	2.41	6.44	4.23	4.51
Depreciation	0.11	0.07	0.09	0.06
PBT	18.23	10.27	4.21	3.64
Tax	2.51	2.71	0.95	0.88
PAT	15.72	7.56	3.27	2.76

Balance Sheet Statement



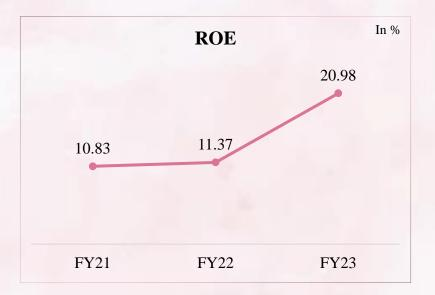
In	₹	Cr
----	---	----

Equities & Liabilities	H1 FY24	FY23	FY22	FY21
Equity	24.75	9.93	9.93	9.93
Reserves & Surplus	151.41	26.12	18.78	15.52
Net Worth	176.16	36.05	28.72	25.45
Non Current Liabilities				
Non Current Borrowings	18.56	52.30	53.52	45.77
Lease Liabilities	0.00	0.00	0.00	0.00
Deferred Tax Liability	0.00	0.00	0.00	0.00
Long Term Provision	0.21	0.21	0.00	0.00
Total Non Current Liabilities	18.78	52.51	53.52	45.77
Current Liabilities				
Current Borrowings	27.67	32.33	30.61	29.03
Lease Liabilities	0.00	0.00	0.00	0.00
Trade Payables	-1.69	22.84	11.01	12.26
Current Tax Liabilities (Net)	0.00	0.00	0.00	0.00
Short Term Provisions	2.62	0.95	-0.23	-0.04
Other Current Liabilities	-0.20	0.39	0.74	0.72
Total Current Liabilities	28.41	56.51	42.13	41.98
Total Liabilities	223.35	145.07	124.36	113.20

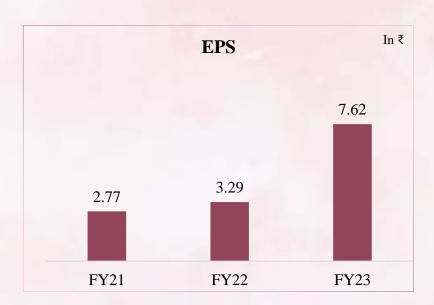
			In ₹ Cr		
Assets	H1 FY24	FY23	FY22	FY21	
Non Current Assets					
Fixed assets	13.69	12.81	12.66	8.85	
Non Current Investments	0.00	0.00	0.00	0.00	
Other Non Current Financial Assets	0.01	0.01	0.01	0.01	
Deferred Tax Assets (Net)	0.04	0.03	0.03	0.02	
Other Non Current Assets	1.87	1.03	0.00	0.00	
Total Non Current Assets	16.60	13.88	12.70	8.88	
Current Assets					
Inventories	172.94	128.07	106.01	101.30	
Trade receivables	29.36	2.02	3.31	0.69	
Cash & Bank Balance	1.46	0.27	1.62	1.56	
Other Current Financial Assets	0.71	0.71	0.71	0.77	
Current Tax Assets (Net)	0.00	0.00	0.00	0.00	
Other Current Assets	2.28	0.12	0.00	0.00	
Total Current Assets	206.75	131.19	111.66	104.31	
Total Assets	223.35	145.07	124.36	113.20	

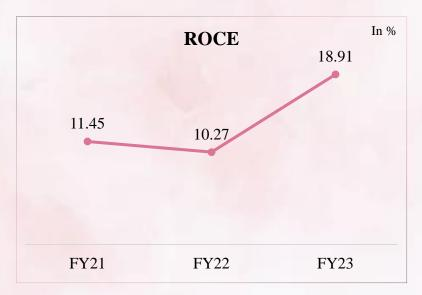
Key Ratios

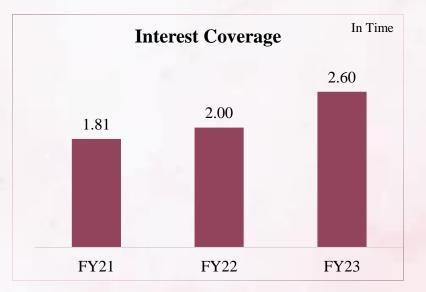


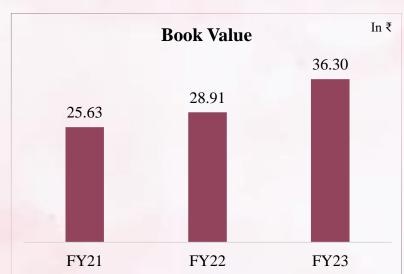






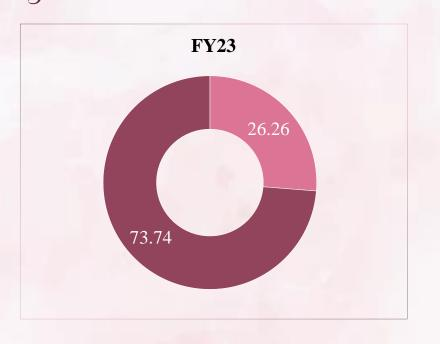


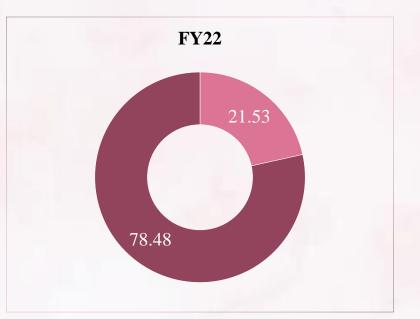


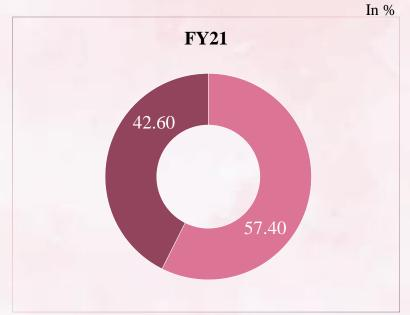


Product Wise Revenue Bifurcation









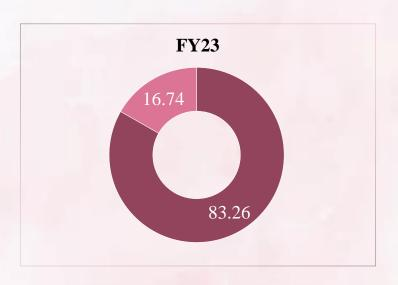
Ornaments Bullions

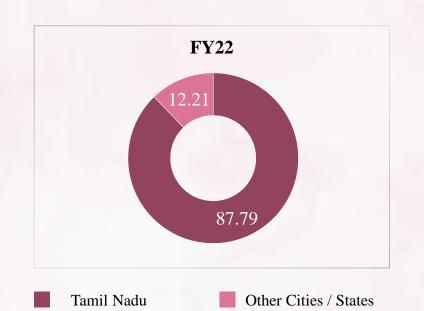
			In ₹ Cr
Particulars	FY23	FY22	FY21
Ornaments	354.42	201.64	162.64
Bullions	126.24	55.31	219.18
Total	480.66	256.94	381.81

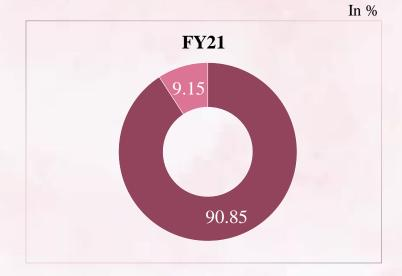
State Wise Revenue Bifurcation



Operating From Chennai, The Products Reach Customers Nationwide Through Bulk Buyers (Institutional Sales)







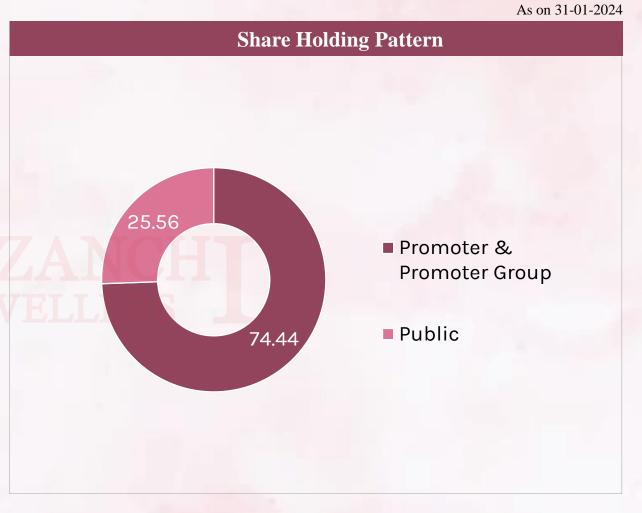
			In ₹ Cr
Particulars	FY23	FY22	FY21
Tamil Nadu	400.22	225.56	346.89
Other Cities / States	80.44	31.38	34.92
Total	480.66	256.94	381.81





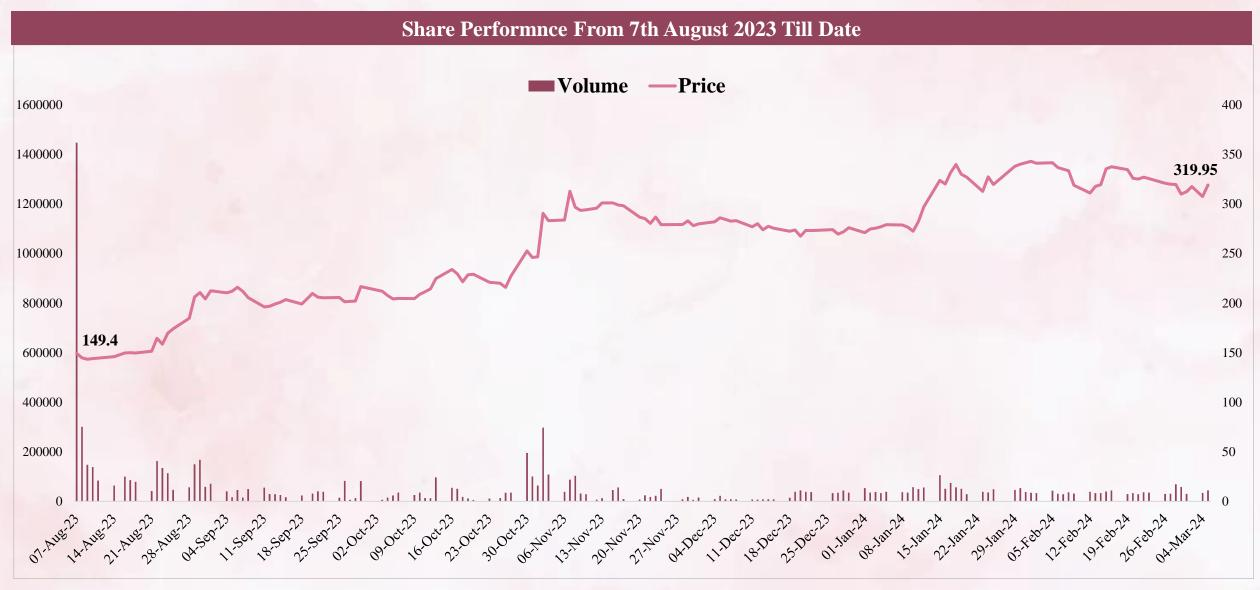
As on 06-03-2024

	As on 06-03-2024
BSE: INE0OWC01011	
Share Price (₹)	319.95
Market Capitalization (₹ Cr)	791.77
No. of Shares Outstanding	2,47,46,900
Face Value (₹)	10.00
52 Week High (adjusted) - (30/01/2024)	362.00
52 Week Low (adjusted) - (07/08/2023)	142.30
Month H/L	344.95 / 302.00
Week H/L	327.00 / 302.00



Stock Information





Source – <u>BSE</u>



The Way Forward



Jewels of Business Strategies




Setting up new showroom to widen the product portfolio and enhance capacity

Expanding customer network in existing markets and enter new geographical markets

Reinforcing Inventory Management Practices

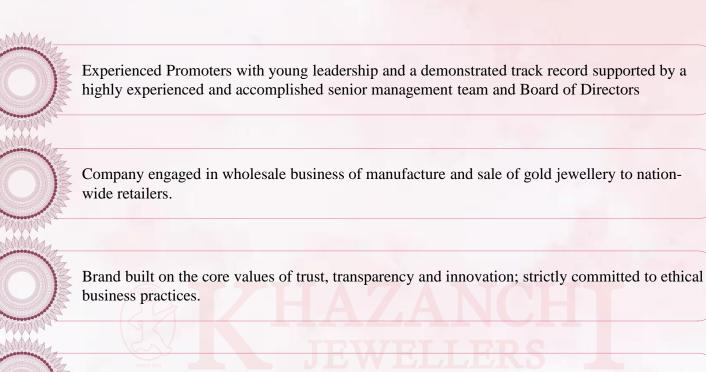
Customer Centric Operations



Embracing Competitive Advantages For Excellence







Integrated Quality Manufacturers From All Parts Of Indis For Manufacturing Unique Designs For Retail & Wholesale Demands

Established systems and procedure to mitigate risk. Quality Control by strictly observing hallmarking norms

Design and Innovation in product range

Expansion Plan - New Proposed Showroom





New showroom planned at 286, NSC Bose Road, Sowcarpet, Chennai 600079, a 3-floor building, covering 10,000 square feet



Acquired 304.50 sqm land at NSC Bose Road, initiating preliminary construction stages for the showroom



New showroom expected to open by May 2025, funded by Issue's Net Proceeds.











Large-format model adopted for showroom



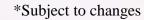
Financial and operational analyses conducted for strategic location selection



Company has obtained approvals for trade licenses and registrations







Safe Harbour Statement



This presentation and the accompanying slides (the "Presentation"), which have been prepared by Khazanchi Jewellers Limited (the "Company") solely for information purposes and do not constitute any offer, recommendation or invitation to purchase or subscribe for any securities, and shall not form the basis or be relied on in connection with any contract or binding commitment what so ever. No offering of securities of the Company will be made except by means of a statutory offering document containing detailed information about the Company.

This Presentation has been prepared by the Company based on information and data which the Company considers reliable, but the Company makes no representation or warranty, express or implied, whatsoever, and no reliance shall be placed on, the truth, accuracy, completeness, fairness and reasonableness of the contents of this Presentation. This Presentation may not be all inclusive and may not contain all of the information that you may consider material. Any liability in respect of the contents of, or any omission from, this Presentation is expressly excluded.

Certain matters discussed in this Presentation may contain statements regarding the Company's market opportunity and business prospects that are individually and collectively forward-looking statements. Such forward-looking statements are not guarantee of future performance and are subject to known and unknown risks, uncertainties and assumptions that are difficult to predict.

These risks and uncertainties include, but are not limited to, the performance of the Indian economy and of the economies of various international markets, the performance of the industry in India and world-wide, competition, the company's ability to successfully implement its strategy, the Company's future levels of growth and expansion, technological implementation, changes and advancements, changes in revenue, income or cash flows, the Company's market preferences and its exposure to market risks, as well as other risks.

The Company's actual results, levels of activity, performance or achievements could differ materially and adversely from results expressed in or implied by this Presentation. The Company assumes no obligation to update any forward-looking information contained in this Presentation. Any forward-looking statements and projections made by third parties included in this Presentation are not adopted by the Company and the Company is not responsible for such third party statements and projections.



Thank You



Khazanchi Jewellers Limited

130, NSC Bose Road, Dhanalakshmi Complex Sowcarpet, Chennai- 01.

E-mail: info@khazanchi.co.in Phone: +91 44 4201 5915 Website: www.khazanchi.co.in



Kirin Advisors Private Limited

713-B, Lodha Supremus II, Wagle Estate, Thane West – 400 604

E-mail: info@kirinadvisors.com

Phone: 022 4100 2455

Website: www.kirinadvisors.com

