

#### Kotak Mahindra Bank

14th May 2020

The Manager The Manager

Corporate Relationship, National Stock Exchange of India Ltd.

BSE Limited, Exchange Plaza,

1<sup>st</sup> Floor, New Trading Ring, 5<sup>th</sup> Floor,

Rotunda Building, Plot No.C/1, G Block,

Phiroze Jeejeebhoy Towers, Bandra-Kurla Complex,

Dalal Street, Bandra (East),

Mumbai 400 001. Mumbai 400 051.

Dear Sir,

Sub: Investor Presentation – year ended 31st March 2020

Pursuant to Regulation 29 of the Securities and Exchange Board of India (Listing Obligations and Disclosure Requirements) Regulations, 2015, we attach herewith the Investor Presentation for the year ended 31st March 2020, which is also being posted on our website <a href="https://www.kotak.com">www.kotak.com</a>.

Kindly acknowledge receipt.

Yours faithfully, Kotak Mahindra Bank Limited

Bina Chandarana Joint President & Company Secretary

Encl: as above.

Kotak Mahindra Bank Ltd. CIN: L65110MH1985PLC038137

Registered Office: 27 BKC, C 27, G Block, Bandra Kurla Complex, Bandra (E), Mumbai 400051, Maharashtra, India.

# Kotak Mahindra Group Investor Presentation FY20

14th May, 2020



# Kotak - Diversified & Integrated Financial Services kotak



#### KOTAK MAHINDRA BANK

Commercial Bank & Parent Company

Kotak Mahindra Prime

- Other Lending

Kotak Mahindra Investments

- Investments
- Lending

**Kotak Investment Advisors** 

Alternate Assets

Kotak Mahindra **Capital Company** 

Banking

**Kotak Securities** 

- Stock Broking
- Commodity Broking
- □ Distribution

Kotak Mahindra Life Insurance

▶ Life Insurance

Kotak Mahindra Financial Services

 Advisory Services for Middle East

Kotak Mahindra General Insurance

General Insurance

Kotak Mahindra **International** 

- Advisory Services
- Investments

Kotak Mahindra **AMC** 

Mutual Fund

Kotak Mahindra UK

□ Distribution

Kotak Mahindra **Pension Fund** 

Kotak Mahindra **Asset Management** (Singapore)

Kotak Mahindra **Trustee Company** 

▼ Trustee Company

Kotak Mahindra Inc

Kotak Mahindra **Trusteeship** Services

▼ Trustee Company

Kotak Infrastructure **Debt Fund** 

Finance for infra projects

**BSS Microfinance** 

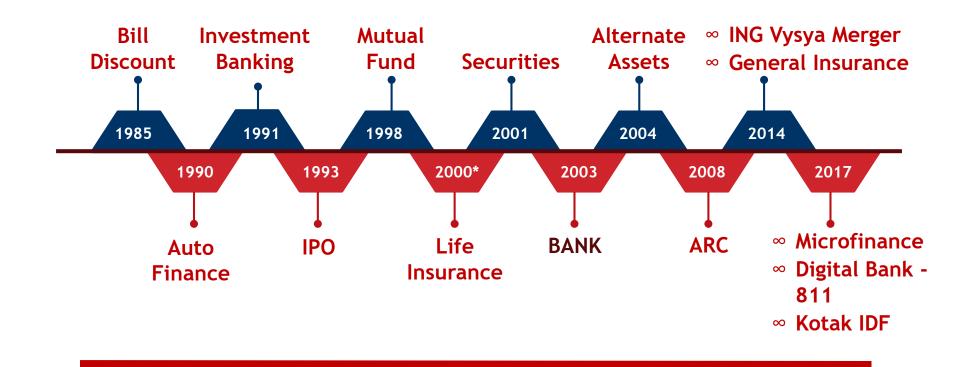
 Banking Correspondent


**IVY Product Intermediaries** 

# The Journey So far...



#### Ability to Identify and Capitalize on Opportunities





#### Present Across the Entire Value Chain



#### Platform with Wide Product Portfolio

#### Wholesale Banking

- Corporate Loans
- ▼ Trade Finance
- Business Banking
- ▼ Forex/ Treasury

- Off-shore Lending

#### Commercial Banking

- Agriculture Finance
- Tractor Finance
- Commercial Vehicles
- Construction Equipment
- Microfinance

#### **Consumer Banking**

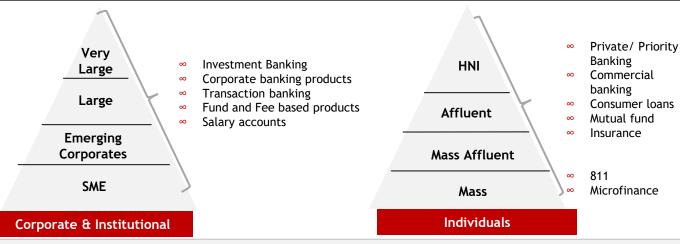
- Branch Banking
- 811
- Home loans, LAP
- Personal Loans
- Consumer Durable Finance
- Priority Banking
- Small Business Loans
- Private Banking
- Gold Loans
- Rural Housing & Business Loans
- ▼ Forex Cards

#### **Other Financial Services**

- Wealth Management
- Car and 2W Loans
- Mutual Funds
- Off-shore Funds
- ▶ Life Insurance
- General Insurance
- Investment Banking / DCM
- Broking
- Infra Debt Finance
- Asset Reconstruction

#### Deposits across all customer segments

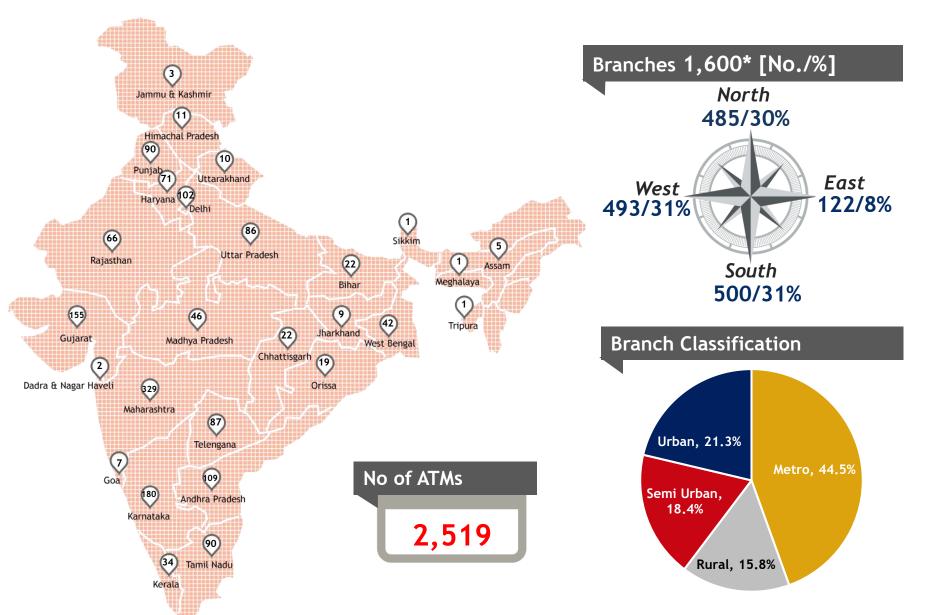
#### Wide Customer Coverage



Organisation structure and culture drives cross-sell and customer cross-buying across various products

# **Geographical Presence**





#### **Our Strengths**





An integrated financial services conglomerate with a diversified business model

- Balance Sheet, Market & Knowledge driven businesses encompassing all customer & geographic segments
- Wide spectrum of financial products and services help to balance against market cycles, hedge against downturns in specific segments and access multiple growth avenues
- Broad product spectrum helps meet our customers' diverse financial and investment requirements, enhancing overall customer experience



Healthy asset quality & prudent risk management capabilities

- Ability to assess opportunities with a focus on rewards that are commensurate with risk
- Prudent risk management, while not being averse to taking risk so long as the risk is priced to provide attractive risk-based returns
- Detailed & extensive policies covering capital adequacy, portfolio concentration limits & stress testing



Digital & technological capabilities

- Focused on customer acquisition, enhancement of customer experience, making internal operations efficient and enhancing our cybersecurity and data protection framework
- Investment in technology and analytics enabling cross-sell of a wide range of products on digital platforms, thereby deepening customer relationships



Ability to identify and capitalize on opportunities

- Ability to identify and capitalize on profitable business opportunities, create niche and differentiated business segments and offer new products and services
- Culture of innovation has allowed us to build profitable business models, and has enabled us to enter into and maintain partnerships



Strong brand and leadership in various businesses

- Numerous industry awards and accolades for various aspects of our business, reflect the talent of our senior management and employees as well as trust in the quality of our products and services
- Strong position across various segments of our businesses



Strong governance culture and an experienced management team

- ∞ 11/ 13 Group Management Council ('GMC') members have spent 20+ years with the Group & helped create various businesses since inception
- 56 members (as on Mar 31, 2020) in the 'Kotak Leadership Team' (incl. GMC) strong succession pipeline for senior leadership positions and nurture our culture of growth, innovation & high quality governance

### **Our Strategy**



Enhance Customer Experience and Trust

- ∞ To be amongst the most trusted financial services conglomerates in India
- Enhance customer experience backed by wide spectrum of products, and using cost efficient, convenient delivery channels including digital and technological initiatives
- Strengthen data, analytics capability, for higher cross-sell, and thereby contribute to future growth and profitability

Expansion of market share in all segments of financial services in India

- Bank to continue to be the main customer acquisition engine, and leverage such customer growth by cross selling products and services offered by the Group
- Measured, value focused growth of branch network and digital banking initiatives to expand customer reach
- Comprehensive digital strategy to deepen customer relationships

Continuously expand access to low cost liabilities

- Increase retail deposit base and current deposits
- Expand retail banking business by growing distribution network, optimizing digital channels and offering differentiated products
- Expand current deposits by providing lending solutions and range of customized products including wealth, cash management and liquidity management solutions

Attract, retain and build a team of talented, engaged and motivated employees

Continue to focus on the recruitment and cultivation of a high-quality, professional and empowered workforce

Disciplined risk management leading to strong asset quality

- Continually improve risk management, risk evaluation, rating methodology, and monitoring and control to maintain high quality asset portfolio
- Provide risk adjusted returns and continue to identify, assess & manage risks well in time and allocate capital amongst businesses appropriately

Pursue inorganic opportunities

Actively seek inorganic growth opportunities to expand market share, access new geography, customer segment or acquire new capabilities

# **Strong and Committed Leadership Team**



#### Senior Leadership Team with Long Vintage



Jt. MD

28 Years

Compliance, IT,

HR & Marketing,

Digital, Customer

experience, Audit

& Vigilance

Gaurang Shah WTD

23 Years
Credit, ARD, Asset
Mgmt, Alternate
Assets, Insurance
& International
Business



KVS Manian WTD

25 Years
Corporate,
Institutional
Equities,
Investment Bank
& Wealth



D Kannan

24 Years

Commercial Banking



Shanti Ekambaram

29 Years

Consumer Banking



Narayan SA

28 Years

Car Finance , Treasury & Retail brokerage



Jaimin Bhatt

24 Years

Group CFO, Operations



Nilesh shah

5 Years

Asset Management



G. Murlidhar

19 Years

Life and General Insurance



Jaideep Hansraj

26 Years

Retail Brokerage



Virat Diwanji

16 Years

Retail Liabilities & Branch Banking



Venkattu Srinivasan

26 Years

Asset Reconstruction & Structured Credit

### **Key Awards**



Best mid-size bank

Business World Magna Awards 2019 Fastest growing midsize bank

Business World Magna Awards 2019 India's best bank and World's best bank in the emerging markets

Euromoney Awards for Excellence 2018 Best domestic bank

Asiamoney Best Bank Awards 2019

Most innovative bank
India Fintech Awards 2019

Best Cash Management Bank India

Asian Banker Transaction Banking Awards 2019 Kotak 811 & Biometric Most innovative product

IBAs Banking Technology Awards 2018 Icon of Indigenous
Excellence Award at
2nd Annual Economic
Times Iconic Brand
Summit 2018

Best securities house in India

Asiamoney Best Securities Houses Awards 2019, India Best Corporate & Investment Bank

Asiamoney Best Bank Awards 2020, 2018 - India Mr. Uday Kotak Lifetime Achievement Award

Magna Awards 2019 by Business World Mr. Uday Kotak

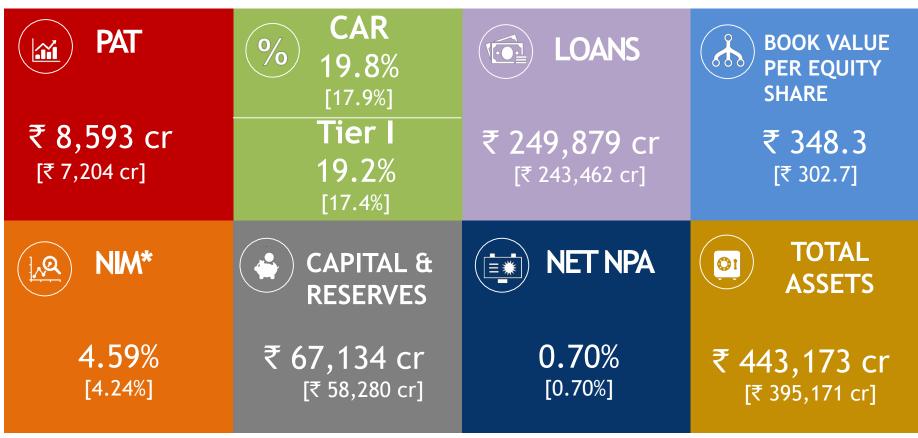
'E&Y World Entrepreneur of the Year, 2014'



# **Business Performance**Consolidated

# Consolidated Highlights - FY20





Figures in [brackets] are FY19 numbers

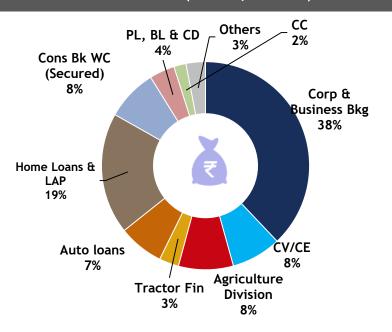
Financial results have been prepared under Indian Generally Accepted Accounting Principles

<sup>\*</sup> Doesn't include dividend income and interest on income-tax refund

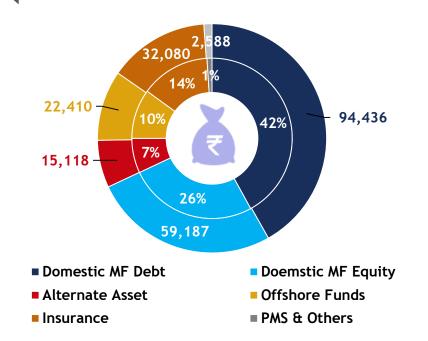
# Consolidated Advances, AUM & Investments







#### **AUM - 31-Mar-20 (₹ 225,819 cr)**



₹cr	FY20	FY19	FY18
Total Advances	249,879	243,462	205,997
Total AUM	225,819	226,059	183,055
Total Investments *	81,334	76,858	68,741

<sup>\*</sup> Does not include policy holders' investments

# **PAT**



₹cr	FY20	FY19	FY18
Kotak Mahindra Bank	5,947	4,865	4,084
Kotak Mahindra Prime	673	599	590
Kotak Mahindra Investments	270	207	245
Kotak Securities	550	452	531
Kotak Mahindra Life Insurance	608	507	413

Kotak Mahindra Group - Consolidated PAT					
FY20	FY19	FY18			
8,593	7,204	6,201			

# Capital and Reserves & Surplus



₹cr	31-Mar-20	31-Mar-19	31-Mar-18
Kotak Mahindra Bank	49,015	42,898	37,482
Kotak Mahindra Prime	6,088	5,416	4,816
Kotak Mahindra Investments	1,860	1,590	1,382
Kotak Securities	4,529	3,979	3,527
Kotak Mahindra Life Insurance	3,354	2,745	2,238

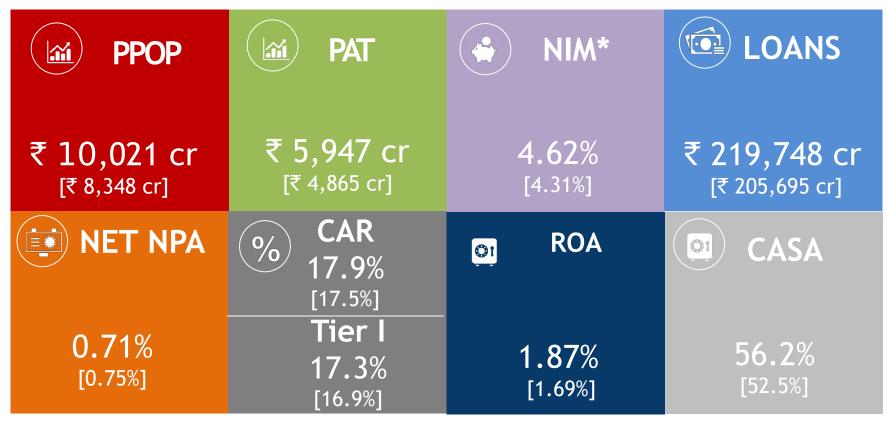
Kotak Mahindra Group- Consolidated Capital and Reserves & Surplus				
31-Mar-20	31-Mar-19	31-Mar-18		
67,134	58,280	50,486		



# **Business Performance**Standalone

# Standalone Highlights - FY20





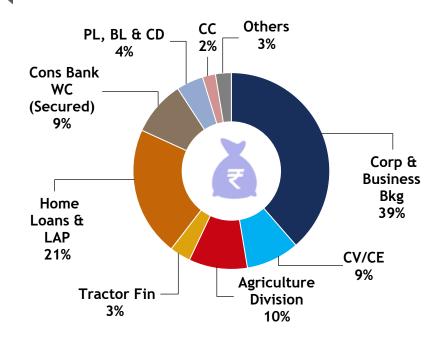
Figures in [brackets] are Y19 numbers

<sup>\*</sup> Doesn't include dividend income and interest on income-tax refund

# **Advances**



#### 31-Mar-20 (₹ 219,748 cr)

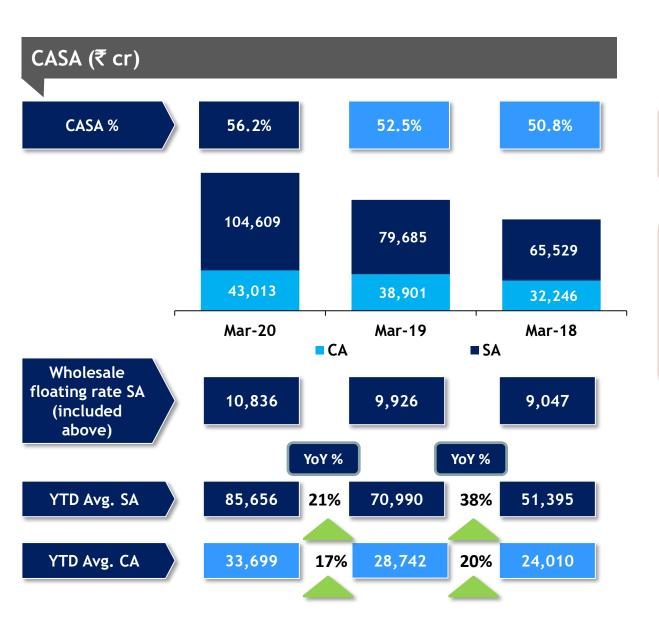


#### **Advances**

₹cr	31-Mar-20	31-Mar-19	31-Mar-18
Corp & Business Bkg	84,855	80,104	70,402
CV/CE	19,253	19,706	15,202
Agriculture Division	21,188	20,625	17,861
Tractor Finance	7,569	6,367	5,054
Home Loans & LAP	46,881	40,722	32,429
Consumer Bank WC (Secured)	19,839	19,350	15,126
PL, BL and Consumer Durables	9,754	9,001	6,759
Credit Cards	4,701	4,103	2,473
Others	5,708	5,717	4,412
Total Advances	219,748	205,695	169,718

# **Deposits - CASA**





- Savings Deposit crossed₹ 1 lakh crore in FY20
- 811 Accounts opened in FY20: ~44 lakh
   Continuing to open in April 20 and May 20, during lockdown.
   Current run rate in May ~14,000 per day

# **Deposits - FY20 Highlights**



- Total Deposits (excl. CDs) grew 20% YoY to ₹ 258,409 crore
- Total Deposits grew 16% YoY to ₹ 262,821 crore
- Term deposits (excl. CDs) grew 14% YoY to ₹ 110,788 crore
- CDs decreased 55% YoY to ₹ 4,412 crore

- CASA, and TDs below ₹ 5 cr constitute 86% (PY: 81%) of total deposits
- TDs below ₹ 1 cr were ₹ 63,549 cr (PY: ₹ 55,279 cr)
- TD Sweep: 6.6% (PY: 6.5%) of total deposits
- Cost of SA for Q4FY20: 5.23% (Q4FY19: 5.66%)
- 1,600 branches (excl. GIFT & DIFC) as on 31st Mar, 2020

### **Asset Quality**



#### **Asset Quality**

₹cr	31-Mar-20	31-Mar-19	31-Mar-18
GNPA	5,027	4,468	3,825
NNPA	1,558	1,544	1,665
GNPA (%)	2.25%	2.14%	2.22%
NNPA (%)	0.71%	0.75%	0.98%
SMA2 (Amt. & % of Net Advances)	96/0.04%	138/0.07%	72/0.04%
PCR (excl. standard and COVID provision)*	69.0%	65.4%	56.5%

Total provisioning towards advances (including specific, standard, COVID provisions) higher than the GNPA of the Bank as of 31-Mar-20

- COVID provisioning of INR 650 cr higher than required by RBI
- Amounts overdue on 29-Feb-20 and moratorium availed upto 30-Apr-20 considered
- COVID Provisioning at ~10% at account level
- ∞ ~26% of borrowers by value at account level have availed moratorium upto 30-Apr-20

<sup>\*</sup> excl technical write-off

If the benefit of RBI circular dated 17<sup>th</sup> Apr, 2020 not taken, GNPA as of 31-Mar-20 would be higher by ~ ₹660 crore

# **Specific Sector Exposure**



#### Specific Sectors as per Basel III

Outstanding* (₹ cr)	31-Mar-20	%	31-Mar-19	%	31-Mar-18	%
NBFCs	11,294	4.0%	11,081	4.0%	12,033	5.1%
Of which HFC	4,548	1.6%	3,037	1.1%	3,071	1.3%
CRE (excl. LRD)	6,251	2.2%	4,666	1.7%	4,581	1.9%
LRD	4,457	1.6%	4,574	1.6%	2,904	1.2%
Total including above	285,585		278,421		2,36,166	

<sup>\*</sup>Above outstanding includes Loans, non-SLR investments, bank balances, current exposure and non-fund

# **Profit and Loss Account**



₹cr	FY20	FY19	FY18
Net Interest Income	13,500	11,206	9,472
Other Income	5,372	4,657	4,112
Net Total Income	18,872	15,863	13,584
Employee Cost	3,878	3,159	2,930
Other Operating Expenses	4,973	4,356	3,496
Operating Expenditure	8,851	7,515	6,426
Pre Provisions Operating Profit (PPOP)	10,021	8,348	7,158
Provision On Adv/Receivables (net)	1,476	976	743
General provision - COVID related	650	-	-
Provision On Investments	90	(14)	197
Provision & Contingencies	2,216	962	940
PBT	7,805	7,386	6,218
Provision For Tax	1,858	2,521	2,134
PAT	5,947	4,865	4,084

# **Balance Sheet**



₹cr	31-Mar-20	31-Mar-19	31-Mar-18
Capital and Reserves & Surplus	49,015	42,898	37,482
Deposits	262,821	225,880	192,643
CA	43,013	38,901	32,246
SA	104,609	79,685	65,529
Term Deposits	115,199	107,294	94,868
Of which: TD Sweep	17,467	14,777	11,910
Borrowings	37,993	32,249	25,154
Other Liabilities and Provisions	10,423	11,145	9,654
Total Liabilities	360,252	312,172	264,933

₹cr	31-Mar-20	31-Mar-19	31-Mar-18
Cash, Bank and Call	53,292	24,676	19,620
Investments	75,052	71,189	64,562
Government Securities	61,906	58,063	51,758
Others	13,146	13,126	12,804
Advances	219,748	205,695	169,718
Fixed Assets and Other Assets	12,160	10,612	11,033
Total Assets	360,252	312,172	264,933



# **Business Performance**Key Subsidiaries

#### Kotak Mahindra Life Insurance



₹cr	FY20
Indian Embedded Value (IEV)*	8,388
Value of New Business (VNB)	643
VNB Margin (%)	28.8%

Individual New Business Product Mix#	FY20
Participating Products	40.5%
Non-Participating Products	39.0%
ULIP	20.5%

#### Highlights

■ Individual Conservation ratio: 88.9%

 Share of Risk Premium~ as percentage of Total New Business Premium: 28.7%

Claims settlement ratio FY20: 99.2%

Individual New Business Channel Mix	FY20
Bancassurance	44%
Agency & Others	56%

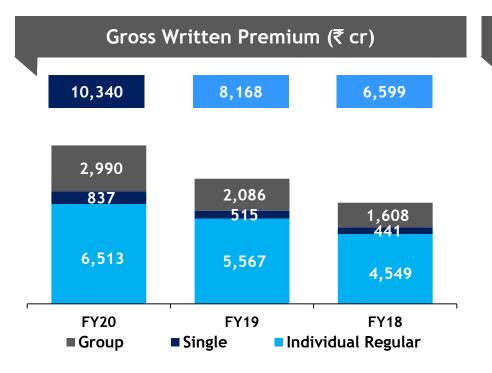
<sup>\*</sup> Computed based on the principles prescribed by APS10. The methodology, assumptions and results have been reviewed by Willis Towers Watson Actuarial Advisory LLP.

<sup>\*</sup>Based on Individual New Business Premium APE: Annualised Regular Premium + 1/10th Single Premium

<sup>~</sup> Total Group OYRT (One Year Renewable Term) business is part of Risk New Business Premium

# **Kotak Mahindra Life Insurance (Continued)**





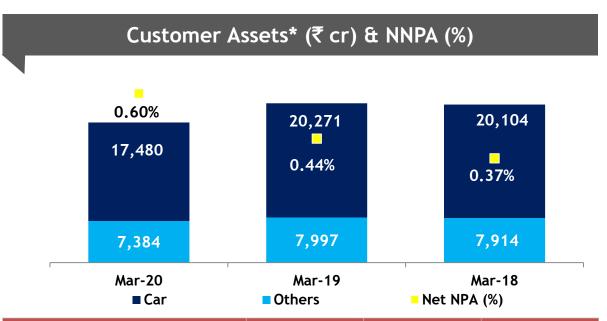
#### Highlights

- Gross Written Premium growth 26.6% YoY
- Ranked 6<sup>th</sup> (PY: 6<sup>th</sup>) on New Business Premium, 28.4%
   YoY growth at INR 5,106 cr in FY20
- ∞ Renewal Premium growth 24.9% over FY20
- AUM (Policyholders') as on 31st Mar, 2020: ₹ 32,080 cr, growth of 14.6% YoY

₹cr	FY20	FY19	FY18
Capital	562	562	562
Other Reserves & Surplus	2,791	2,183	1,676
Total Premium	10,340	8,168	6,599
Profit After Tax (Shareholders')	608	507	413
Solvency Ratio (x)	2.90	3.02	3.05

#### Kotak Mahindra Prime





₹cr	FY20	FY19	FY18
NII	1,229	1,104	1,115
Other Income	291	288	256
NII & Other Income	1,520	1,392	1,371
Profit Before Tax	923	905	902
Profit After Tax	673	599	590
CAR (%)	24.3	19.4	17.7
ROA (%)	2.3	2.0	2.0

COVID

provision

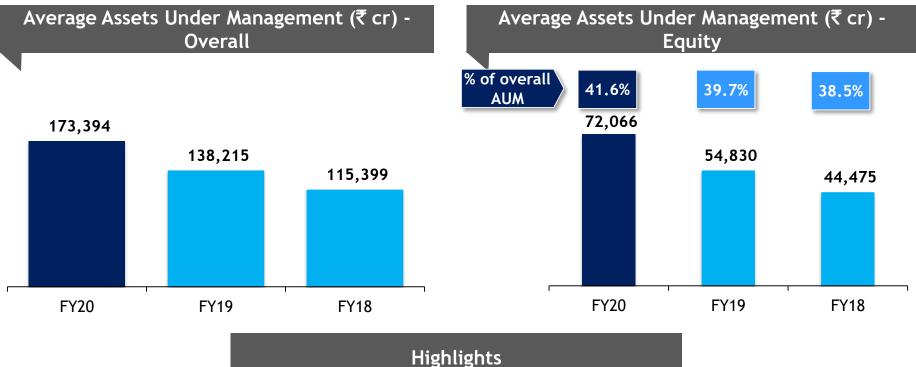
₹ 50 cr

during FY20

<sup>\*</sup> Includes loans and credit substitutes

# Kotak Mahindra AMC & Trustee Company





- ∞ Overall Ranking on AAUM improved to 6th in Q4FY20 (Q4FY19: 7th)
- ∞ Overall Market share on AAUM rose to 6.9% in Q4FY20 (Q4FY19: 6.1%)
- Equity AAUM market share rose to 6.1% in Q4FY20 (Q4FY19: 5.2%)

# **Kotak Securities**

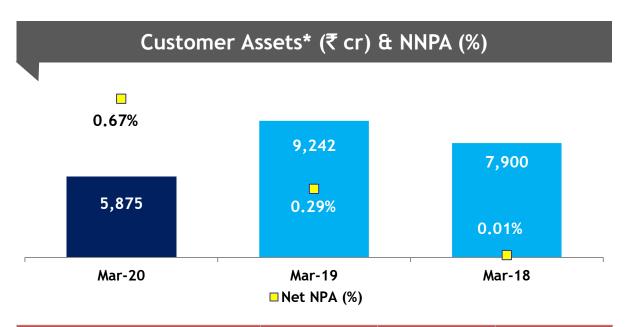


₹cr	FY20	FY19	FY18
Total Income	1,690	1,582	1,655
Profit Before Tax	738	680	796
Profit After Tax	550	452	531

- Market share in Cash Segment FY20: 9.1% (PY: 9.1%)
- 1,315 branches, franchises and referral co-ordinators

#### **Kotak Mahindra Investments**





₹cr	FY20	FY19	FY18
NII	362	290	298
Other Income	92	97	128
NII & Other Income	454	387	426
Profit Before Tax	368	316	367
Profit After Tax	270	207	245
CAR (%)	29.4	18.4	18.9
ROA (%)	2.9	2.3	3.0

COVID

provision

₹ 14 cr

during FY20

<sup>\*</sup> Includes loans and credit substitutes



# **Focus on Digital**

# **Digital Platforms**





#### **New Features**

#### **Q4FY20**

~93%

Recurring Deposit sourced digitally

~80%

Fixed Deposit sourced digitally

~61%

 Mobile Banking growth YoY\*^ (Volume)



Google Assistant integration (1st Bank in India)
Customers can view balance through Google assistant



**UPI 2.0** 

Customers can create, approve, revoke mandates



My policies

Customers can view details of Group insurance polices and renew



- 811 Account opening platform
  - Extended to Branch, Corporate salary & other channels
  - Web push & WhatsApp deployed

~47%

 YoY<sup>^</sup> growth in monthly active users on Mobile Banking ~83%

 Mobile banking customers are ONLY on mobile app (Mar20) ~24X

 Logins on mobile banking compared to Net Banking (Mar20) ~0.95mn

 Monthly Service Requests processed thru Keya Chatbot (Mar20) 37%

 Salaried personal loans contribution through digital in Q4FY20

<sup>\* (</sup>RBI Report) Mobile Banking Transaction includes UPI transactions from other app where debit account is Kotak account

<sup>^</sup> Mar 20 vs Mar 19

# Digital Payments, Lending, API Banking & Partnerships



#### **Key Highlights**



1.74X growth of consumer volumes in Q4FY20 over Q4FY19



39X growth of registered UPI merchant base in Q4FY20 over Q4FY19

**20X** growth of UPI transactions acquired in **Q4FY20** over **Q4FY19** 



~1.3X GMV Growth for KayMall in Q4FY20 over Q4FY19 (mCommerce & eCommerce)

#### **Key Trends**



Open Banking has enabled
91 API relationships
YTD FY20 with ~15.9X
transaction growth in Q4FY20
over Q4FY19



Consumer UPI P2M
(Peer to Merchant) Checkouts
have grown ~4X in
O4FY20 over O4FY19



% Share of P2M Merchant checkout transactions have grown 2X i.e. 45% of UPI transactions in Q4FY20 over Q4FY19

# **Digital Update - Subsidiaries**









\*Q4FY20 v/s Q4FY19



#### **Kotak Life Insurance**

Individual Policies sourced in Q4FY20 through Genie (Tablet based end to end sales solution)

96% Business (sales in Q4FY20) comes through Genie for BANCA channel

Applications shared via digital medium in Q4FY20 (On-board advisors provided with Mobility solution digitally)

Active Life Advisors till YTD Mar 20 uses Smart sell (Pre Marketing, engagement and productivity app)



Increasing its digital footprint within the bank, more than 60% of KGI business in retail liabilities was sourced digitally

#### **Disclaimer**



By attending the meeting where this Presentation or accompanying slides ("Presentation") is made, or by reading the Presentation materials, you agree to be bound by the limitations contained herein and to maintain absolute confidentiality regarding the information disclosed in this Presentation. Any failure to comply with these terms and conditions may constitute a violation of applicable securities laws.

This Presentation is for information purposes only and is not intended to be an advertisement, or a solicitation of any offer, or an offer document to purchase or sell any securities under the Companies Act, 2013, as amended, the Securities and Exchange Board of India (Issue of Capital and Disclosure Requirements) Regulations, 2018, as amended, or any other applicable law in India and does not constitute or form part of and should not be construed as any offer or invitation for sale or subscription of or solicitation or invitation of any offer to buy or subscribe for any securities, nor shall it or any part of it form the basis of or be relied on in connection with or act as an inducement to enter into any contract, commitment or investment decision in relation thereto in India, the United States or any other jurisdiction.

The information set out herein may be subject to update, completion, revision, verification and amendment and such information may change materially. This Presentation is based on the economic, regulatory, market and other conditions as in effect on the date hereof. Neither Kotak Mahindra Bank Limited (the "Bank"), nor any of its affiliates, shareholders, directors, employees, agents, officers, advisors or representatives (together, "Representatives") make any express or implied representations or warranties as to, and no reliance should be placed on, the fairness, accuracy, completeness or correctness of the information, or opinions contained herein, and none of them shall have any responsibility or liability whatsoever (for negligence or otherwise, including any third party liability) for any loss or damage (including consequential loss or damage) howsoever arising from any use, reliance or distribution of this Presentation or its contents or otherwise arising in connection with this Presentation. The information set out herein is provided only as at the date of this document (unless stated otherwise), its accuracy is not guaranteed, and it is subject to updating, completion, revision, verification and amendment without notice and such information may change materially. The information contained in this Presentation has not been, and will not be, updated to reflect material developments which may occur after the date of the information contained in the Presentation. It should be understood that subsequent developments may affect the information contained in this Presentation, which neither the Bank nor its advisors or representatives are under an obligation to update, revise or affirm. This document is a summary only and it is not the intention to provide, and you may not rely on these materials as providing, a complete or comprehensive analysis of the financial or trading position or rospects of the Bank. This Presentation has not been and will not be reviewed or approved by any statutory or regulatory autho

This Presentation contains certain "forward looking statements." All such forward looking statements are subject to certain risks and uncertainties that could cause actual results to differ materially from those contemplated by the relevant forward-looking statement. Such forward looking statements are made based on management's current expectations or beliefs as well as assumptions made by, and information currently available to, management. By their nature forward looking statements involve risk and uncertainty because they relate to events and depend on circumstances that will occur in the future. Any investment in securities issued by the Bank will also involve certain risks. There may be additional material risks that are currently not considered to be material or of which the Bank and any of its Representatives are unaware. Against the background of these uncertainties, readers should not rely on these forward-looking statements. Neither the Bank nor any of its Representatives assume any responsibility to update forward-looking statements or to adapt them to future events or developments.

The information contained in this Presentation is not to be taken as any recommendation made by the Bank or any other person to enter into any agreement with regard to any investment. You will be solely responsible for your own assessment of the market and the market position of the Bank and you will conduct your own analysis and be solely responsible for forming your own view of the potential future performance of the business of the Bank. It should be understood that subsequent developments may affect information contained in this Presentation, which neither the Bank, nor its affiliates, advisors or representatives are under an obligation to confirm.

This Presentation is based on information regarding the Bank and the economic, regulatory, market and other conditions as in effect on the date hereof. Subsequent developments may affect the information contained in this Presentation, which neither the Bank nor any of its Representatives are under an obligation to update, revise or affirm. This Presentation and its contents are confidential and may not be copied or disseminated, in whole or in part, and in any manner.

This Presentation and the information contained herein does not constitute or form part of any offer for sale or subscription of or solicitation or invitation of any offer to buy or subscribe for any securities of the Bank. The securities of the Bank have not been and will not be registered under the U.S. Securities Act of 1933, as amended (the "U.S. Securities Act") and may not be offered or sold within the United States or to, or for the account or benefit of, U.S. persons (as defined in Regulation S ("Regulation S") under the Securities Act), except pursuant to an exemption from, or in a transaction not subject to, the registration requirements of the Securities Act and applicable state securities laws. Accordingly, any offer or sale of securities of the Bank will be made (a) in the United States only to persons who are qualified institutional buyers (as defined in Regulation S) in reliance on Regulation S. The securities of the Bank have not been and will not be registered, listed or otherwise qualified in any other jurisdiction outside India and may not be offered or sold, and bids may not be made by persons in any such jurisdiction, except in compliance with the applicable laws of such jurisdiction.

By attending this Presentation, you agree to be bound by the foregoing limitations and conditions and, in particular, will be taken to have represented, warranted and undertaken that: (i) you have read and agree to comply with the contents of this notice including, without limitation, the obligation to keep this document and its contents confidential; (ii) you will not at any time have any discussion, correspondence or contact concerning the information in this document with any of the directors or employees of the Bank or its subsidiaries nor with any of their customers or suppliers, or any governmental or regulatory body without the prior written consent of the Bank; and (iii) you agree not to remove or copy this document, or any materials provided in connection herewith.

Contact
Jaimin Bhatt/ Abhiram Bhattacharjee
Kotak Mahindra Bank Limited
Tel: +91 22 61660000
E-mail: investor.relations@kotak.com



# Thank You