February 2, 2022

BSE Limited

Corporate Relationship Department, 1st Floor, New Trading Ring, Rotunda Building, P. J. Towers, Dalal Street, Fort, Mumbai – 400 001

Scrip Code: 543277

National Stock Exchange of India Limited

Exchange Plaza, Bandra Kurla Complex, Bandra (E), Mumbai – 400 051

Trading Symbol: LXCHEM

Dear Sir / Madam,

<u>Sub: Presentation for Analyst / Institutional Investors' meeting for the quarter ended</u> <u>December 31, 2021</u>

Pursuant to Regulation 30 of SEBI (Listing Obligations and Disclosure Requirements) Regulations, 2015, the Company had informed that it will hold Investor & Analyst Meet to discuss performance for the quarter ended December 31, 2021, on Wednesday, February 2, 2022, at 15:00 hours (IST).

In this regard, please see enclosed investors presentation for the aforementioned meet.

Further, we have also enclosed press release for the quarter ended December 31, 2021.

We request you to take this intimation on record.

For Laxmi Organic Industries Limited

Aniket Hirpara

Company Secretary and Compliance Officer

Encl.: A/a



LAXMI ORGANIC INDUSTRIES REPORTS Q3FY22 RESULTS

Standalone Operating Revenue of ₹ 8,742 Mn Profit After Tax at ₹ 811 Mn

Mumbai, February 1, 2022: Laxmi Organic Industries Limited (NSE: LXCHEM|BSE:543277|ISIN: INE57600102), one of India's leading specialty chemical manufacturers, has announced its financial results for the quarter ended December 31st, 2021.

Commenting on the strong financial performance Mr. Ravi Goenka, Chairman & Managing Director, said, "I am pleased to provide you with an update on our performance in Q3FY22. Operating revenues for Q3FY22 came in at INR 8,742 million as against INR 3,936 million in Q3FY21. The strong top-line growth was fuelled by a 144% growth in Acetyl Intermediates (AI) and a 113% growth in Specialty Intermediates (SI) on a Y-o-Y basis, respectively.

The strong performance of Acetyl Intermediates (AI) is largely a result of increased realisations and higher volumes. With the anticipated completion of the Yellowstone Chemicals Private Limited (YCPL) merger, we expect these volumes to be sustainable and even increase going forward. The robust performance in Speciality Intermediates (SI) is attributable to ramped up production following the flood restoration and optimising the product portfolio towards higher value-added derivatives. The SI business returned to the growth trajectory of Q1 and continued to see buoyant demand from export markets. This resulted in corresponding growth of 71% and 100% Y-o-Y basis in EBITDA and PAT respectively."

Additionally, he stated, "We remain on track to commercialise our SI CAPEX which will start clocking revenues in Q1FY23."

The fluoro platform remains an exciting opportunity for Laxmi. The Indian and international markets offer a large opportunity for companies like ourselves to play in. The project is facing a delay and cost escalations on account of covid, escalations in the prices of construction materials and logistics challenges. As a matter of strategy, we have decided to launch phase II of the Capex to add incremental capacities simultaneously. The commercial production is expected to start in Q3FY22"

Standalone Financial Highlights for Nine Months Year Ended December 31st, 2021:

- Operating Revenues at ₹ 20,902 Mn in 9M FY22 as compared to ₹ 11,387 Mn in 9M FY21; a growth of 84% Y-o-Y
- EBITDA at ₹ 2,626 Mn in 9M FY22 as compared to ₹ 1,469 Mn in 9M FY21; a growth of 79% Y-o-Y
- EBITDA Margins stood at 13% in 9M FY22, in line with 9M FY21
- Profit After Tax at ₹ 1,901 Mn in 9M FY22 as compared to ₹ 913 Mn in 9M FY21; a growth of 108% Y-o-Y
- EPS for 9M FY22 was 7.21 as compared to 4.06 in 9M FY21

Standalone Financial Highlights for Quarter Ended December 31st, 2021:

- Operating Revenues at ₹ 8,742 Mn in Q3FY22 as compared to ₹ 3,936 Mn in Q3FY21; a growth of 122% Y-o-Y; growth of 66% Q-o-Q
- EBITDA at ₹ 1,019 Mn in Q3 FY22 as compared to ₹ 597 Mn in Q3 FY21; a growth of 71% Y-o-Y and 324% Q-o-Q
- EBITDA margin stood at 12% in Q3 FY22 and contracted by 350 bps Y-o-Y; increase of over 700 bps Q-o-Q
- Profit After Tax at ₹811 Mn in Q3 FY22 as compared to ₹406 Mn in Q3 FY21; a growth of 100% Y-o-Y and around 690% Q-o-Q
- EPS for Q3FY22 was 3.08 as compared to 1.80 in Q3FY21 and 0.39 in Q2FY22

Consolidated Financial Highlights for Nine Months Year Ended December 31st, 2021:

- Operating Revenues at ₹ 22,043 Mn in 9M FY22 as compared to ₹ 12,489 Mn in 9M FY21; a growth of 76% Y-o-Y
- EBITDA at ₹ 2,948 Mn in 9M FY22 as compared to ₹ 1,530 Mn in 9M FY21; a growth of 93% Y-o-Y
- EBITDA Margins stood at 13% in 9M FY22 as compared to 12% in 9M FY21
- Profit After Tax at ₹ 1,990 Mn in 9M FY22 as compared to ₹ 907 Mn in 9M FY21; a growth of 119% Y-o-Y
- EPS for 9M FY22 was 7.55 as compared to 4.03 in 9M FY21

Consolidated Financial Highlights for Quarter Ended December 31st, 2021:

- Operating Revenues at ₹ 8,599 Mn in Q3FY22 as compared to ₹ 4,355 Mn in Q3FY21; a growth of 97% Y-o-Y; growth
 of 41% Q-o-Q
- EBITDA at ₹ 1,187 Mn in Q3FY22 as compared to ₹ 677 Mn in Q3FY21; a growth of 75% Y-o-Y and a growth of 284% Q-o-Q
- EBITDA Margins stood at 14% in Q3FY22 and contracted by 173 bps Y-o-Y; and expanded by 872 bps Q-o-Q
- Profit After Tax at ₹821 Mn in Q3FY22 as compared to ₹452 Mn in Q3FY21; a growth of 82% Y-o-Y and of 464% Q-o-Q
- EPS for Q3FY22 was 3.11 as compared to 2.01 in Q3FY21 and 0.55 in Q2FY22



About Laxmi Organic Industries Ltd. (LXCHEM):

Laxmi Organic Industries Ltd (LXCHEM) is a leading manufacturer of Acetyl Intermediates and Specialty Intermediates with almost three decades of experience in large scale manufacturing of chemicals. It is currently among the largest manufacturers of ethyl acetate in India with a market share of approximately 30% of the Indian ethyl acetate market. It is the only manufacturer of diketene derivatives in India with a market share of approximately 55 % of the Indian diketene derivatives market. LXCHEM's products are currently divided into two broad categories, namely the Acetyl Intermediates and the Specialty Intermediates. The Acetyl Intermediates include ethyl acetate, acetaldehyde, fuel-grade ethanol and other proprietary solvents, while the Specialty Intermediates comprises of ketene, diketene derivatives namely esters, acetic anhydride, amides, arylides and other chemicals. Its products find application in various high-growth industries, including pharmaceuticals, agrochemicals, dyes & pigments, inks & coatings, paints, printing & packaging, flavours & fragrances, adhesives and other industrial applications. It also propose to diversify into manufacturing of specialty fluorochemicals to which end, it has recently acquired assets including plant & machinery, design and operating paperwork, REACH registrations and patents of Miteni, a manufacturer of organic fluorospecialties and electrochemical fluorination.

For more information, please visit: https://www.laxmi.com/

FOR FURTHER DETAILS PLEASE GET IN TOUCH WITH:

LAXMI ORGANIC INDUSTRIES Email: investors@laxmi.com **DIWAKAR PINGLE / KANAV KHANNA**

CHRISTENSEN ADVISORY

Email: dpingle@christensenir.comkkhanna@christensenir.com<a href="mailto:kkh

LAXMI ORGANIC INDUSTRIES LTD





Investor Presentation – Q3 FY22 | February, 2022


Disclaimer



Certain statements and opinions with respect to the anticipated future performance of Laxmi Organics Ltd (Laxmi) in the presentation ("forward - looking statements"), which reflect various assumptions concerning the strategies, objectives and anticipated results may or may not prove to be correct. Such forward -looking statements involve a number of risks, uncertainties and assumptions which could cause actual results or events to differ materially from those expressed or implied by the forward -looking statements. These include, among other factors, changes in economic, political, regulatory, business or other market conditions. Such forward - looking statements only speak as at the date the presentation is provided to the recipient and Laxmi is not under any obligation to update or revise such forward -looking statements to reflect new events or circumstances. No representation or warranty (whether express or implied) is given in respect of any information in this presentation or that this presentation is suitable for the recipient's purposes. The delivery of this presentation does not imply that the information herein is correct as at any time subsequent to the date hereof and Laxmi has no obligation whatsoever to update any of the information or the conclusions contained herein or to correct any inaccuracies which may become apparent subsequent to the date hereof.

Agenda

Company overview Business Strategy **Financials**







Company overview





Large scale organic chemical manufacturing for **more than three decades**



Combined with YCPL the Company becomes the largest manufacturer of Ethyl Acetate (ETAC) in India and among the top 7 in the world



Only manufacturer of Diketene derivatives in India with ~55% market share



Forayed into **high margin specialty fluorochemicals** by acquisition of Miteni, Italy



Diversified portfolio of more than 50 products catering to pharma, agro, paints & coatings, printing & packaging, dyes & pigments industry segments



Global footprint with offices in Europe, China, Middle-East with stock points in Europe



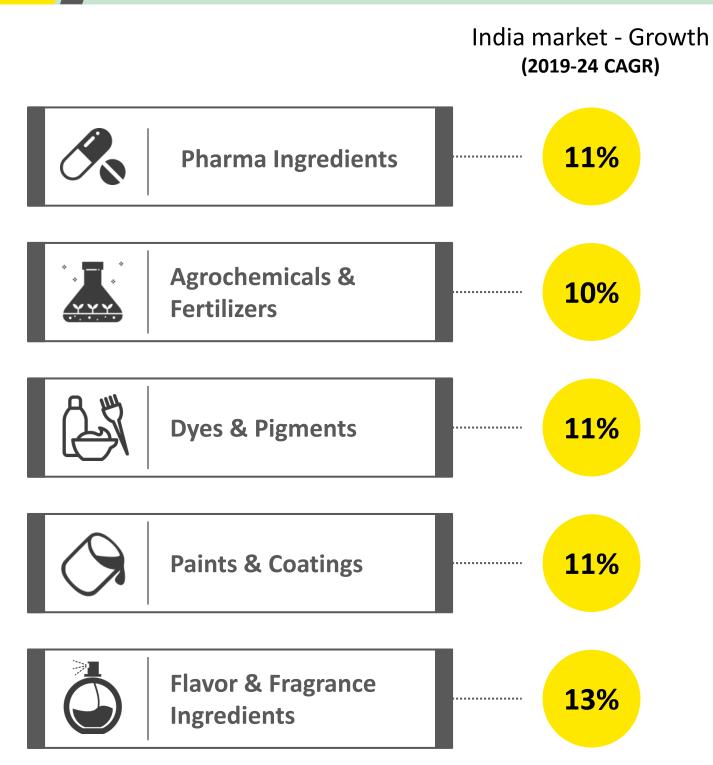
Marque customers in high growth applications in **35** countries



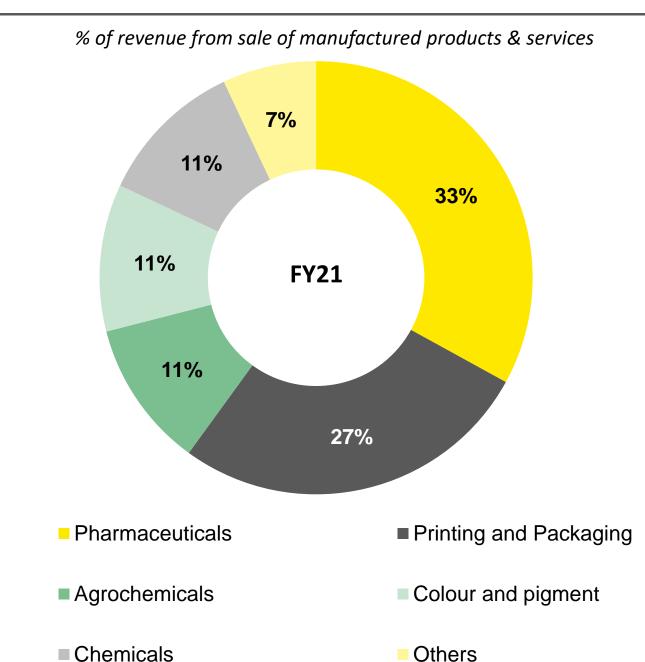
DSIR approved 2 R&D facilities with state-of-the-art infrastructure

De-risked business model with diversified customer base





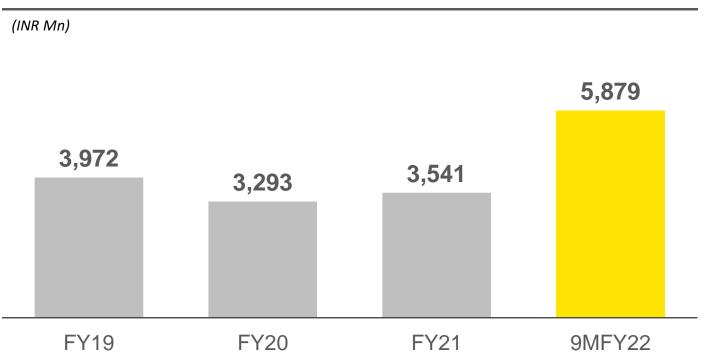
Diversified customer base



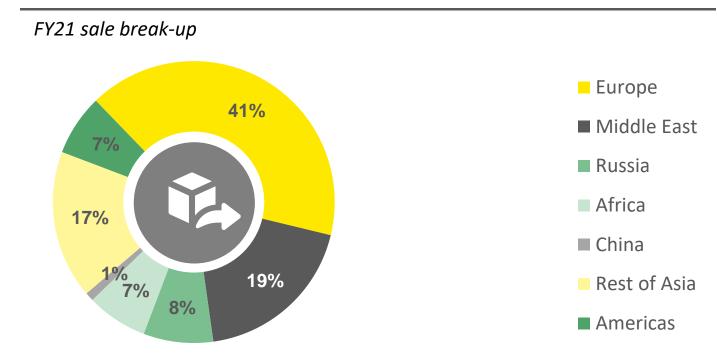
De-risking through presence in different geographies



Robust export earnings



Low dependence on a single export market





Customers in 30+
countries,
including UK, USA and UAE
among others



Local presence & International offices facilitate in sales & market insights



Arrangements for storage of finished products in key markets ensures delivery on short notice

In-house Research & Development capabilities







- Developed five different chemistry platforms on commercial scale
- Addition of 34 New Products to the SI Platform in the last 8 years
- 2 molecules have been successfully piloted in SI which will generate revenues in FY23



R&D – Key growth driver of business

- Two DSIR recognised R&D facilities working on ketene, diketene & other complex chemistries
- Dedicated team of 70 employees focused on innovations in chemistry & engineering
- Unlocked value in various complex chemistries, resulting in higher margins & revenues
- Patent in European countries and USA

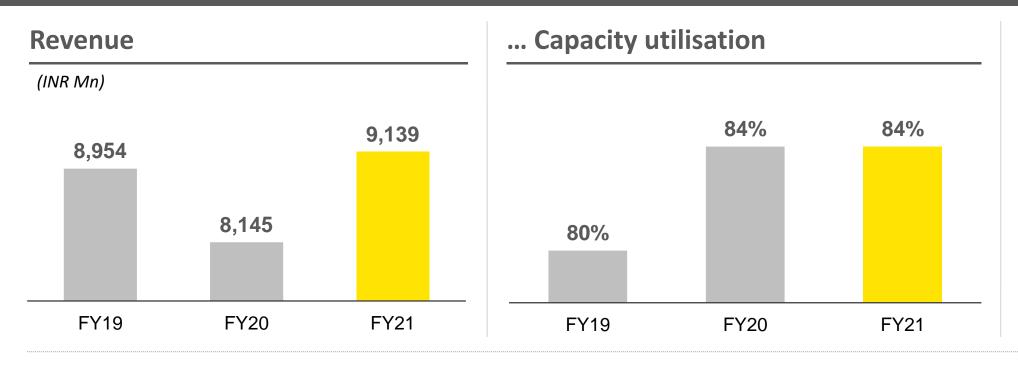




Overview of Acetyl Intermediates (AI) business



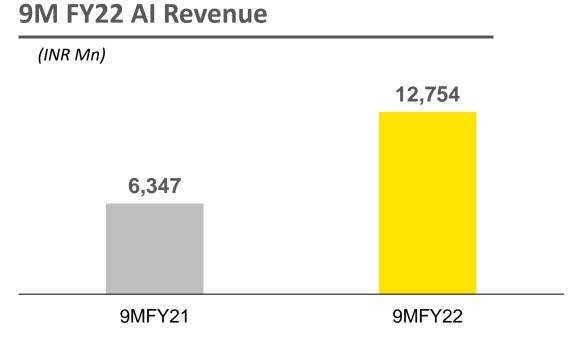
Comprising of Ethyl Acetate, acetaldehyde, ethanol & other customised solvents

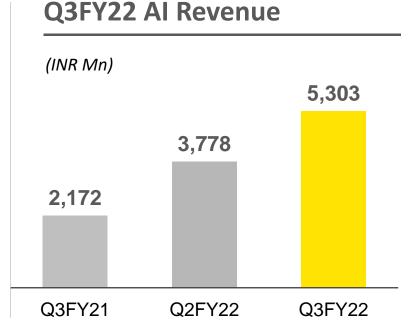


Expanding manufacturing capabilities

201,000 MTPA

Acquisition of Yellowstone has been completed. The trade channels have now been combined to improve the supply chain efficiencies





Competitive edge

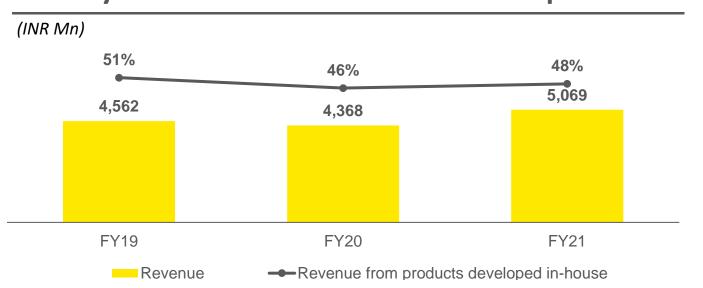
- Strong conversion efficiencies provide the moat around contribution margin across business cycles
- Strategic location, backward integration, large storage capabilities help achieve economies of scale

Overview of Specialty Intermediates (SI) business

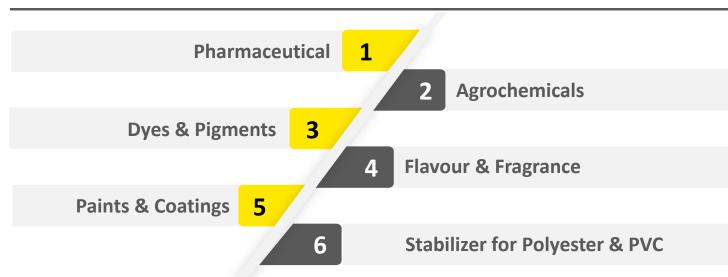


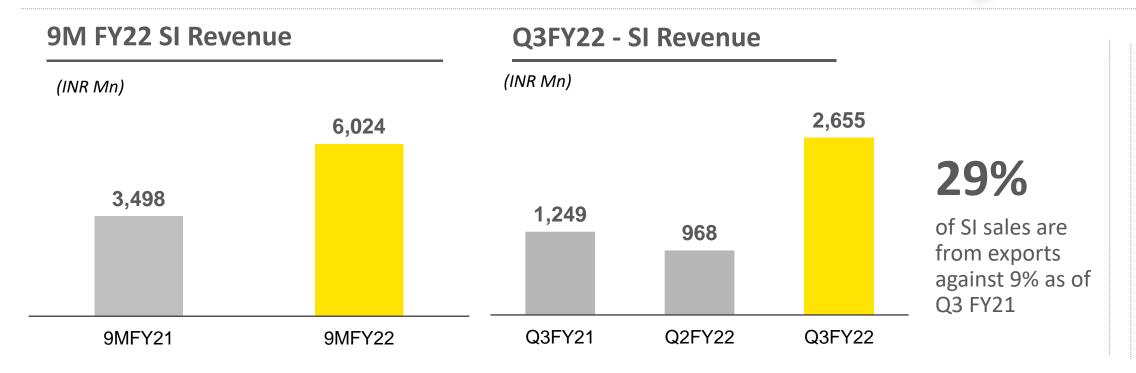
Basket of 34+ products - ketene, diketene derivatives (esters, acetic anhydride, amides, arylides & others)

Healthy revenue contribution from new products



Highly versatile products





Broad based growth

- Product mix optimization improving profitability
- Acquisition of significant international accounts

Fluorospecialty- Differentiated position in chemical manufacturing



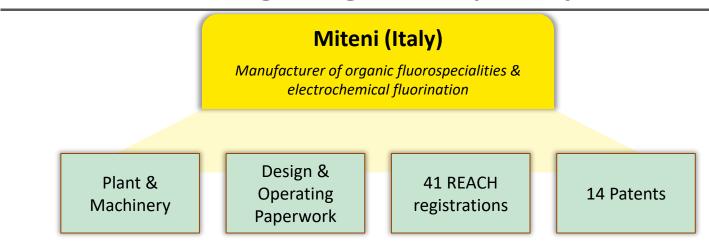
Growth drivers of fluorochemicals

- One in every 3 new APIs will be based on fluorine chemistry
- Upto 20% of pharma molecules contain Fluorine atom
- 50% of agrochemical molecules developed recently have fluorine



Laxmi well poised to leverage the opportunity with its experience in complex chemistries

Diversification into high margin fluorospeciality chemicals...



World-class technology, library of 100+ products in R&D and scale-up stages, multi-purpose facility

Progress

- Total spend till 31st December 2021 Rs. 1700 million
- Plans to expand the product profile and capacities, in addition to the original plan
- R&D in India Kilo Lab operations have started. R&D and Kilo Lab samples have been approved by multiple customers
- Civil and infrastructure work at Lote, India is progressing well
- Expected to begin commercial production in Q3FY23





Strategy





Increasing global footprint

- Creation of subsidiary in USA with an aim of having a stock point in the US
- Operationalise Chinese subsidiary and have stock point in China to supports exports to China



Continuing focus on innovation

- Leverage know-how in complex chemistries to add downstream & value-added products
- New products in AI & SI segment to have synergies in raw materials & processes with existing products
- Dedicated R&D unit for fluorospecialty for long term growth opportunity
- Acquired 30000 sq ft of R&D floor space near Mumbai



Establishing the fluorospecialty business

- Capture market share of Miteni, utilising existing chemistries & past customer base
- Dismantle & relocate assets to India,
 with marketing support in Europe
- Leverage existing relationships in pharma & agro sector to boost market entry





Financial performance





Management Commentary





Mr. Ravi Goenka Chairman & Managing Director

"I am pleased to provide you with an update on our performance in Q3FY22. Operating revenues for Q3FY22 came in at INR 8,742 million as against INR 3,936 million in Q3FY21. The strong top-line growth was fuelled by a 144% growth in Acetyl Intermediates (AI) and a 113% growth in Specialty Intermediates (SI) on a Y-o-Y basis, respectively.

The strong performance of Acetyl Intermediates (AI) is largely a result of increased realisations and higher volumes. With the anticipated completion of the Yellowstone Chemicals Private Limited (YCPL) merger, we expect these volumes to be sustainable and even increase going forward. The robust performance in Speciality Intermediates (SI) is attributable to ramped up production following the flood restoration and optimising the product portfolio towards higher value-added derivatives. The SI business returned to the growth trajectory of Q1 and continued to see buoyant demand from export markets. This resulted in corresponding growth of 71% and 100% Y-o-Y basis in EBITDA and PAT respectively."

Additionally, he stated, "We remain on track to commercialise our SI CAPEX which will start clocking revenues in Q1FY23."

The fluoro platform remains an exciting opportunity for Laxmi. The Indian and international markets offer a large opportunity for companies like ourselves to play in. The project is facing a delay and cost escalations on account of covid, escalations in the prices of construction materials and logistics challenges. As a matter of strategy we have decided to launch phase II of the Capex to add incremental capacities simultaneously. The commercial production is expected to start in Q3FY22".

Nine Months Profit and Loss Statement



Standalone

PARTICULARS (in INR Millions)	9M FY22	9M FY21
Revenue From Operations	20,902	11,387
Other Income	163	61
Total Income	21,065	11,447
Total Operating Expenses	18,276	9,918
EBITDA	2,626	1,469
EBITDA Margins	13%	13%
PBT	2,368	1,088
PAT	1,901	913
EPS	7.21	4.06

Consolidated

PARTICULARS (in INR Millions)	9M FY22	9M FY21
Revenue From Operations	22,043	12,489
Other Income	130	29
Total Income	22,173	12,518
Total Operating Expenses	19,096	10,959
EBITDA	2,948	1,530
EBITDA Margins	13%	12%
PBT	2,614	1,097
PAT	1,990	907
EPS	7.55	4.03

9M'22 Total Income Split

(in INR Mn) (Standalone)

12,754

ΑI

101% Y-o-Y

6,024

SI.

↑ **72%** Y-o-Y

2,288

Others

1 43% Y-o-Y

Quarterly Profit and Loss Statement



Standalone

PARTICULARS (in INR Millions)	Q3FY22	Q2FY22	Q3FY21	Q-o-Q	Y-O-Y
Revenue From Operations	8,742	5,263	3,936	66%	122%
Other Income	19	90	28	-80%	-36%
Total Income	8,761	5,353	3,963	64%	121%
Total Operating Expenses	7,723	5,022	3,339	54%	131%
EBITDA	1,019	240	597	324%	71%
EBITDA Margins	12%	5%	15%	708 bps	-350 bps
PBT	865	212	471	308%	84%
PAT	811	103	406	687%	100%
EPS	3.08	0.39	1.80	690%	71%

Q3'22 Total Income Split

(in INR Mn) (Standalone)

5,303

ΑI

2,655

SI

803

Others



Quarterly Profit and Loss Statement



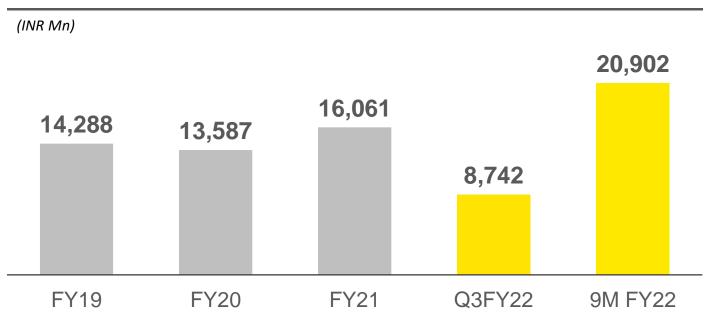
Consolidated

PARTICULARS (in INR Millions)	Q3FY22	Q2FY22	Q3FY21	Q-o-Q	Y-o-Y
Revenue From Operations	8,599	6,081	4,355	41%	97%
Other Income	20	67	19	-70%	5%
Total Income	8,619	6,148	4,374	40%	97%
Total Operating Expenses	7,412	5,772	3,679	28%	102%
Operating EBITDA	1,187	309	677	284%	75 %
EBITDA Margins	14%	5%	16%	872 bps	-173 bps
PBT	1,004	252	535	298%	88%
PAT	821	146	452	464%	82%
EPS	3.11	0.55	2.01	465%	55%

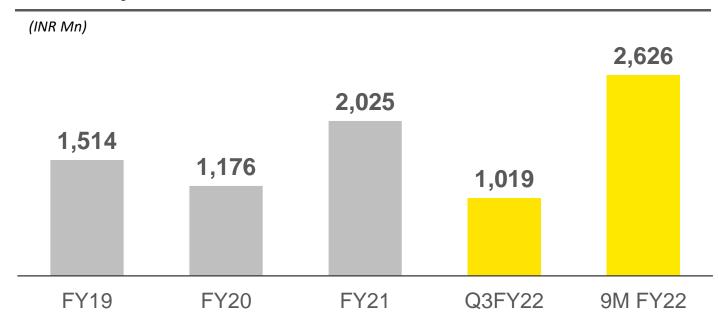
Financial performance trend



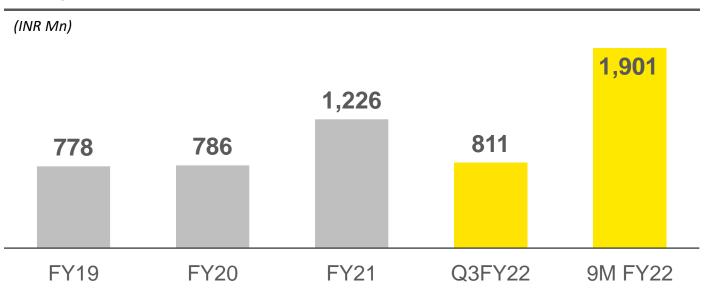




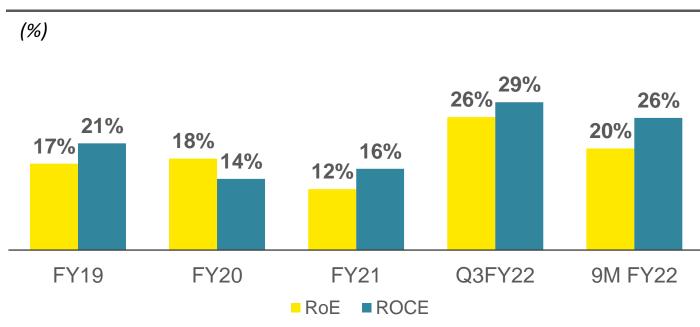
EBITDA profile



PAT profile



Return ratios

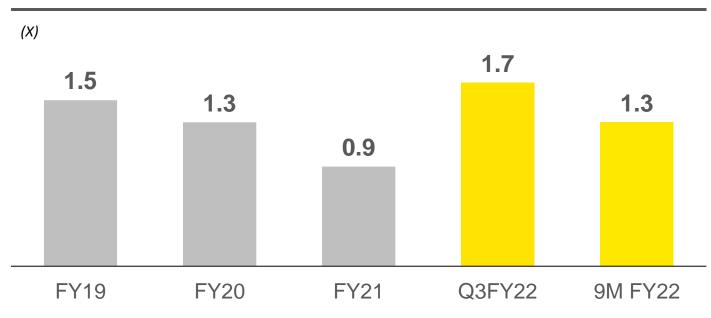


Figures on standalone basis; RoE = PAT / Net worth; ROCE = EBIT / Capital Employed; Q1FY22 RoE and ROCE on an annualised basis.

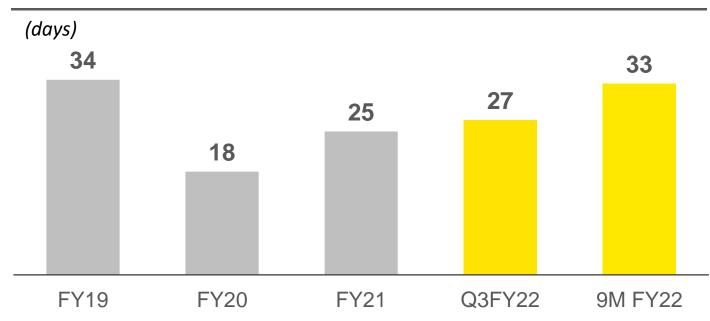
Financial performance trend







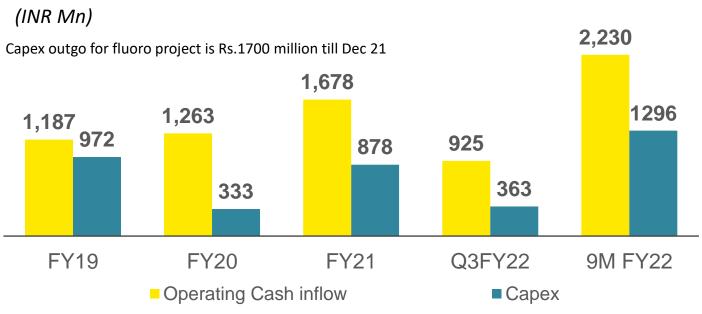
Working capital days



Leverage profile



Cash Inflow from Operations before WC changes and CAPEX outgo



Figures on standalone basis; Asset Turnover = Sales / Total Assets; Working Capital Days = 365 * (Inventories + Receivables - Payables) / Sales; Cash Flow from Operations = PAT + Depreciation; 9M FY22 Asset Turnover, Working Capital Days on annualised basis. Capex outgo doesn't include investment in Fluorospeciality chemicals

Glossary



- ETAC Ethyl Acetate
- AI Acetyl Intermediates
- SI Specialty Intermediates
- DSIR Department of Scientific and Industrial Research
- IFC International Finance Corporation
- LOIL Laxmi Organic Industries Ltd
- YCPL Yellowstone Chemicals Pvt Ltd
- YFCPL Yellowstone Fine Chemicals Pvt Ltd
- AHPL Acetyls Holdings Pvt Ltd
- R&D Research and Development
- WC Working Capital
- REACH Registration, Evaluation, Authorisation, and Restriction of Chemicals

THANK YOU



Email: dpingle@christensenir.com