

CEAT Ltd. RPG House 463 Dr. Annie Besant Road, Worli, Mumbai 400030, India +91 22 24930621 CIN: L25100MH1958PLC011041 www.ceat.com

September 1, 2021

BSE Limited

Phiroze Jeejeebhoy Towers, Dalal Street, Mumbai 400 001

Security Code: 500878

National Stock Exchange of India Limited

Exchange Plaza, Bandra Kurla Complex, Bandra (East), Mumbai 400 051

Symbol: CEATLTD

NCD symbol: CL23, CL25

CP Listed ISIN: INE482A14AH0, INE482A14AI8, INE482A14AJ6, INE482A14AK4, INE482A14AL2,

INE482A14AM0

Sub: Investor Conference- Reg. 30

Dear Sir/Madam,

Pursuant to Regulation 30 of the SEBI (Listing Obligations and Disclosure Requirements) Regulations, 2015, please find below the details of the Analyst/ Institutional Investors meet which will be participated by the Company along with the presentation to be made at the same:

Date	Host	Venue/Mode		
September 1 and 2, 2021	Elara India Dialogue 2021	Audio / Video conference		
	Motilal Oswal 17 th Annual Global Investor Conference, 2021	Audio / Video conference		

You are requested to kindly take the same on record and disseminate appropriately.

Thanking you,

Yours faithfully,

For **CEAT Limited**

Vallari Gupte


Company Secretary and Compliance Officer

Encl: As above

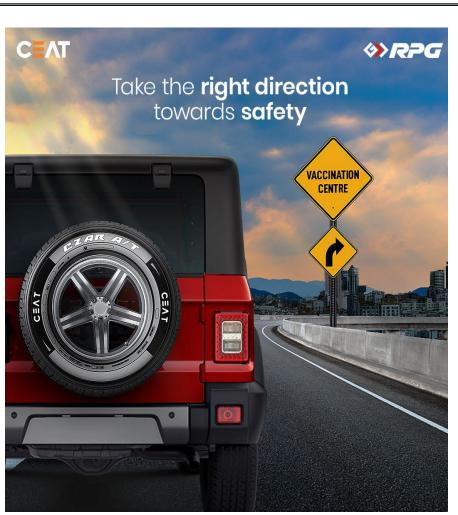












Q1 FY22 – Investor Presentation | 21st July 2021





This presentation may include statements which may constitute forward-looking statements. All statements that address expectations or projections about the future, including, but not limited to, statements about the strategy for growth, business development, market position, expenditures, and financial results, are forward looking statements. Forward looking statements are based on certain assumptions and expectations of future events. The Company cannot guarantee that these assumptions and expectations are accurate or will be realized. The actual results, performance or achievements, could thus differ materially from those projected in any such forward-looking statements.

The information contained in these materials has not been independently verified. None of the Company, its Directors, Promoter or affiliates, nor any of its or their respective employees, advisers or representatives or any other person accepts any responsibility or liability whatsoever, whether arising in tort, contract or otherwise, for any errors, omissions or inaccuracies in such information or opinions or for any loss, cost or damage suffered or incurred howsoever arising, directly or indirectly, from any use of this document or its contents or otherwise in connection with this document, and makes no representation or warranty, express or implied, for the contents of this document including its accuracy, fairness, completeness or verification or for any other statement made or purported to be made by any of them, or on behalf of them, and nothing in this document or at this presentation shall be relied upon as a promise or representation in this respect, whether as to the past or the future. The information and opinions contained in this presentation are current, and if not stated otherwise, as of the date of this presentation. The Company undertake no obligation to update or revise any information or the opinions expressed in this presentation are subject to change without notice.

This presentation does not constitute or form part of any offer or invitation or inducement to sell or issue, or any solicitation of any offer to purchase or subscribe for, any securities of CEAT Limited (the "Company"), nor shall it or any part of it or the fact of its distribution form the basis of, or be relied on in connection with, any contract or commitment therefore. Any person/ party intending to provide finance / invest in the shares/businesses of the Company shall do so after seeking their own professional advice and after carrying out their own due diligence procedure to ensure that they are making an informed decision. This presentation is strictly confidential and may not be copied or disseminated, in whole or in part, and in any manner or for any purpose. No person is authorized to give any information or to make any representation not contained in or inconsistent with this presentation and if given or made, such information or representation must not be relied upon as having been authorized by any person. Failure to comply with this restriction may constitute a violation of the applicable securities laws. The distribution of this document in certain jurisdictions may be restricted by law and persons into whose possession this presentation comes should inform themselves about and observe any such restrictions. By participating in this presentation or by accepting any copy of the slides presented, you agree to be bound by the foregoing limitations.





Section 1: RPG Group Overview	4-6
Section 2: Business Overview	7-17
Section 3: Operational & Financial Overview	18-26
Section 4: Environment, Social and Governance (ESG) Overview	27-29





Section 1: RPG Group Overview





RPG Group: Powered by Passion, Driven by Ethics

UNLEASHTALENT TOUCHLIVES OUTPERFORM AND©

RPG Enterprises was founded in 1979. The group currently operates in various industries - Infrastructure, Technology, Life Sciences, Plantations and Tyre Manufacturing. The group has a history of business dating back to 1820 AD in banking, textiles, jute and tea. The Group grew in size and strength with several acquisitions in the 1980s and 1990s. CEAT became a part of the RPG Group in 1982, which is now one of India's fastest growing conglomerates with 30,000+ employees, presence in 100+ countries and annual gross revenues of ~\$4 Bn.













KEC International

World leader in Power Transmission EPC space



One of India's leading manufacturer of automobile tyres

Zensar Technologies

Software services provider spread across 20 countries, 400+ customers.

RPG Life Sciences

Pharma company with wide range medicines in global generics and synthetic APIs.

Raychem RPG

Engineering products and services catering to infrastructure segment of the economy.

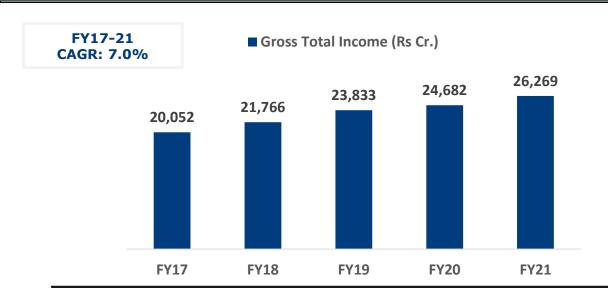
Harrisons Malayalam

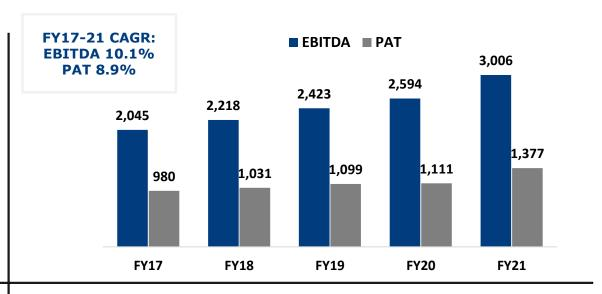
One of India's largest plantation companies with tea, rubber and other agro products.

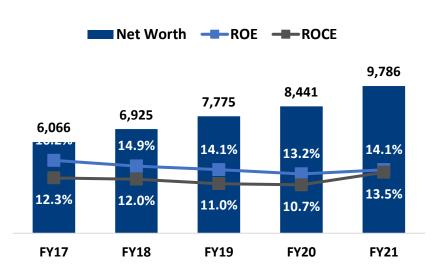




RPG Group: Key Financials









Note:

- 1) ROCE is calculated by taking EBIT*(1-ETR) divided by Capital Employed
- ROE is calculated by taking PAT divided by Net-worth
- 3) Market Cap updated till 19th July 2021





Section 2: Business Overview



Board of Directors





Harsh Vardhan Goenka Chairman, Non Executive Director



Anant Goenka Managing Director



Arnab BanerjeeCOO and Whole Time Director



Atul C. ChokseyNon Executive Independent Director



Pierre E. Cohade

Non Executive

Non Independent Director



Haigreve Khaitan Non Executive Independent Director



Mahesh S. Gupta
Non Executive
Independent Director



Paras K. Chowdhary
Non Executive
Independent Director



Ranjit Pandit Non Executive Independent Director



Vinay Bansal Non Executive Independent Director



Priya Nair Non Executive Independent Director





Anant Goenka



Managing Director

Kumar Subbiah



Chief Financial Officer

Arnab Banerjee



Chief Operating Officer

Milind Apte



Senior Vice President
- Human Resources

Dilip Modak



Senior Vice President
- Manufacturing

Saurav Mukherjee



Senior Vice President
- Global Sales

Peter Becker



Senior Vice President
- R&D and Technology



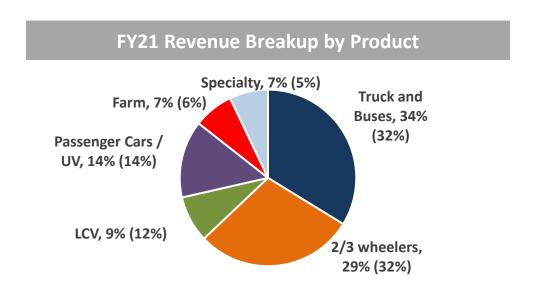


India's leading tyre company with over **60** yrs of presence

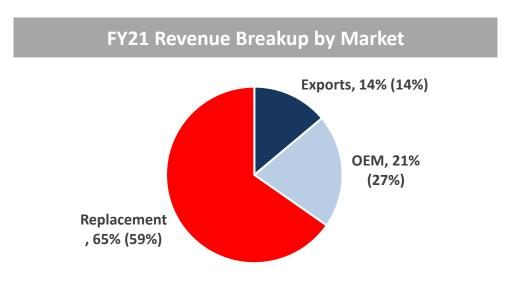
Distribution Network: 4,100+ dealers, 300+ exclusive CEAT franchisees

7 Manufacturing facilities - Bhandup, Nasik, Halol, Nagpur, Ambernath, Chennai & Sri Lanka

100+ countries where products are sold with strong brand recall



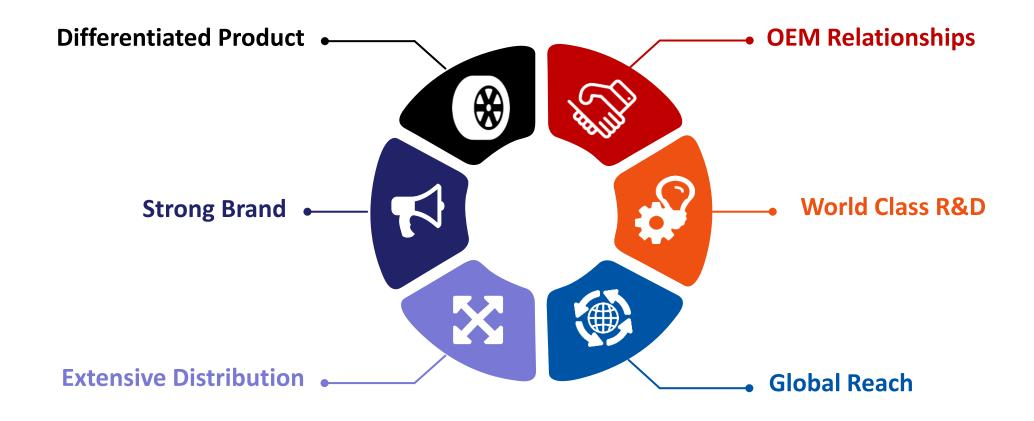
#No 1 player in Sri Lanka in terms of market share



- 1. Consolidated revenue breakup
- 2. Corresponding figures in investor presentations till Q4 FY19 had standalone revenue break-up
- 3. Figures in parenthesis denote FY20 consolidated Revenue (post CSTL merger) break-up











Differentiated Products

₩RPG

Strengthening OEM Relationships























Key developments


- Focus on OEM, recent entries in new models Ashok Leyland Ecomet, Okaya EV Scooter, Hero MotoCorp Splendor iSmart (BSVI), Hero MotoCorp HF Deluxe (BSVI), Hero Glamour Refresh, Mahindra Jeeto Z Series, Nissan Magnite, Renault Kiger, Mahindra Perak, Mahindra Thar
- Recent entries into OEM's existing models Honda Bikes till 125 CC, Yamaha FZ 150 CC, Suzuki Gixxer 150 CC, Ashok Leyland Truck 1618, Daimler BSVI Trucks, Piaggio Aprilia 150 CC, Hyundai i20
- Platforms like Fuelsmart, Gripp,
 Mileage X3, SecuraDrive, Vardhan etc.



Strong Brand



Launch of New Range of Tyres for Compact SUVs



Secura Drive
DESIGNED FOR CITY POADS SUV

Warranty Extension in wake of Covid 2nd wave / lockdowns



CEAT Blog – Tyre Tips and Advice





Monsoon Campaigns











Extensive Distribution

CEAT Shoppe



Shop in Shop (SIS)



CEAT Bike Shoppe



CEAT Truck Service Hub



4,100+

Dealers & Channel Partners

290+

Distributors

580+

Districts

300+

CEAT Shoppes

40,000+

Sub-dealers

180+

Shop In Shops





Deep OEM Partnerships





World Class R&D





State-of-the-Art R&D Center, Halol

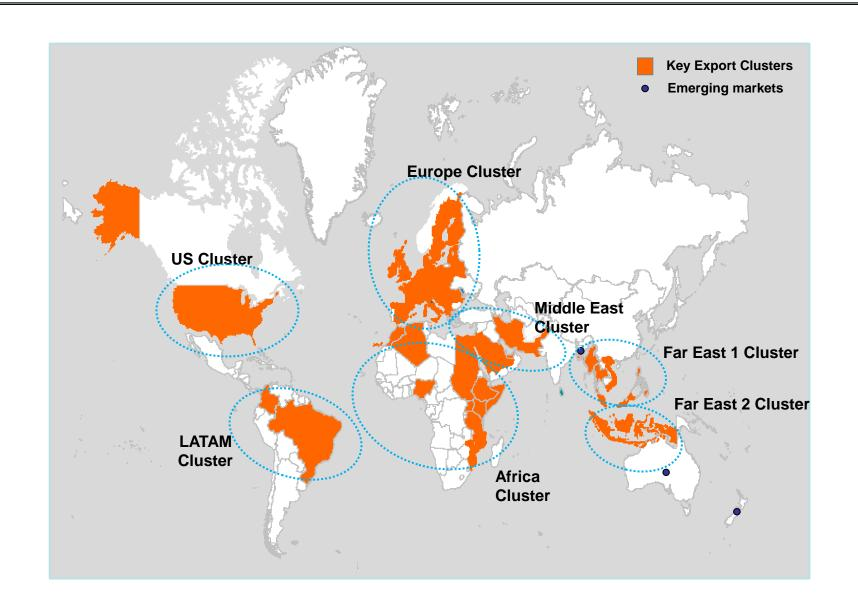
R&D Office, Germany

- Significant investment on tyre testing infrastructure like Anechoic Chamber, Flat Track Test Machine
- Focus on upcoming technologies like Electric Vehicle, Sustainability and Smart Tyres
- 100+ patent filings till date









Exports to 90+ Countries in 7 clusters

 Sri Lanka: Manufacturing facility and Leadership position in the market and with 50+% market share

 Focused product and distribution strategy for select clusters and countries





Section 3: Operational & Financial Overview







New Initiatives

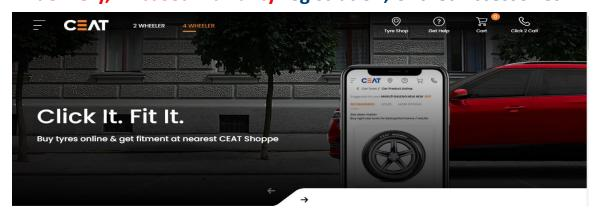
Tyre Stop, a premium and futuristic retail format for Tier 2&3 cities



Approval for Olectra EV
Bus



Revamped website with new features - Pick up at store, Home delivery, AI based warranty registration, Cricket Accessories



Awards and Recognition

Mint Business Transformation Award for CEAT Fleet Solutions



Recognized among India's top 35 best companies to work for by GPTW institute







Consolidated: Q1 FY22 Financial Highlights

Q1 FY22 v/s Q4 FY21 (Q-o-Q)

- Net revenue from declined by 16.7% to INR 1,906 Crs
 from INR 2,290 Crs
- Gross margin contracted to 38.9% from 42.0%
- EBITDA stood at INR 173 Crs compared to INR 269 Crs;
 margins at 9.1% from 11.7%
- PAT stood at INR 23 Crs compared to INR 153 Crs
- Debt / equity at 0.53x compared to 0.42x

Q1 FY22 v/s Q1 FY21 (Y-o-Y)

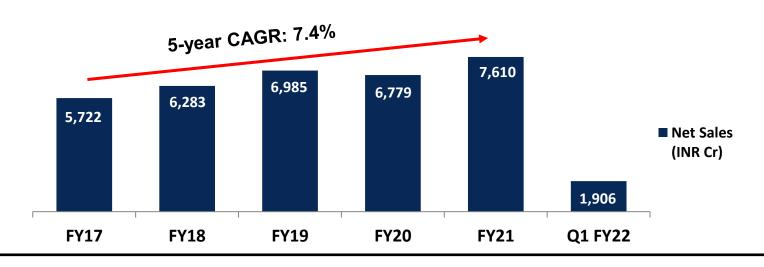
- Net revenue from operations grew by 70.2% to INR 1,906
 Crs from INR 1,120 Crs
- Gross margin contracted to 38.9% from 40.3%
- EBITDA stood at INR 173 Crs compared to INR 105 Crs;
 margins at 9.1% from 9.4%
- PAT stood at INR 23 Crs compared to -ve INR 35 Crs
- Debt / equity at 0.53x compared to 0.69x



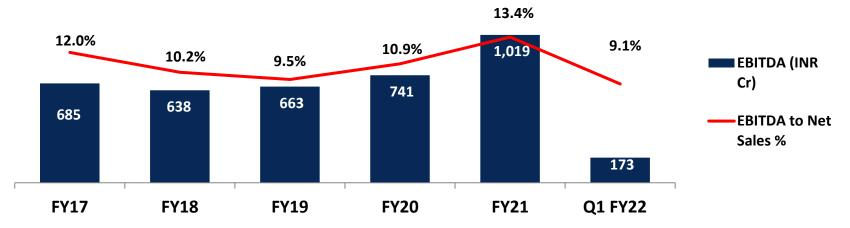


Consolidated: Financial Trends

Revenue growth



Margin trends



Note

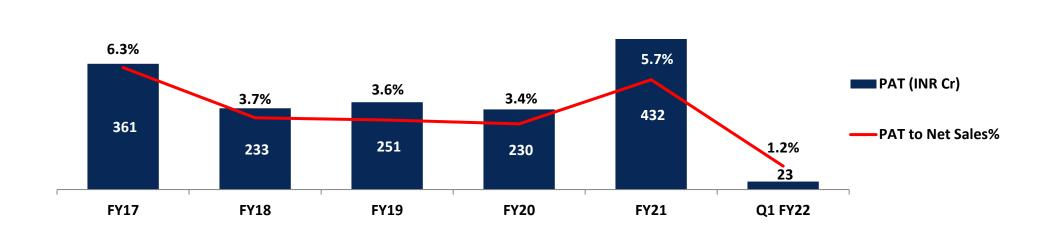
All figures are per IND AS Company's investment in Sri Lanka JV is accounted using Equity method EBITDA includes profit from Sri Lanka JV; EBITDA does not include Non-operating income





Consolidated: Financial Trends









Consolidated: Q1 FY22 Financials

Parameter	Q1 FY21	Q4 FY21	Q1 FY22	QoQ	YoY	All figures in INR Cr
Net Revenue from operations	1,120.2	2,289.7	1,906.4	-17%	70%	
Raw Material	669.3	1,328.3	1,164.3	-12%	74%	
Gross margin	450.9	961.5	742.1	-23%	65%	
Gross margin %	40.3%	42.0%	38.9%	(306) bps	(132) bps	
Employee Cost	151.3	182.6	177.9	-3%	18%	
Other Expenses	197.6	518.0	398.1	-23%	101%	
EBITDA	105.5	268.7	173.2	-36%	64%	
EBITDA %	9.4%	11.7%	9.1%	(265) bps	(33) bps	
Finance Cost	48.8	39.9	46.0	15%	-6%	
Depreciation	78.5	89.9	96.5	7%	23%	
Operating PBT	(21.8)	138.9	30.7	-78%	NA	
Exceptional expense	21.8	-	-	NA	-100%	
Non-Operating income	2.8	3.2	3.9	23%	38%	
PBT	(40.8)	142.1	34.6	-76%	NA	
PAT	(35.2)	153.0	23.1	-85%	NA	

Notes

Figures are as per IND AS

Company's investment in Sri Lanka JV is accounted using Equity method under IND AS which was earlier consolidated using proportionate consolidation method Gross margin includes impact of non-material cost movement of inventory (FG + SFG)

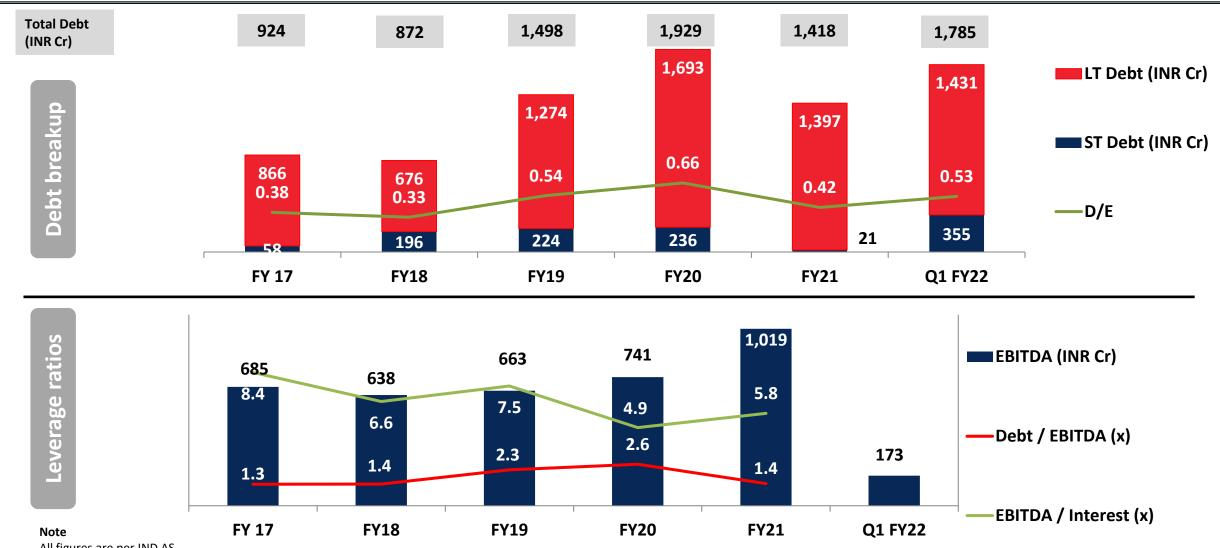
EBITDA includes profit from Sri Lanka JV

EBITDA does not include Non-operating income





Consolidated: Leverage / coverage Profile



All figures are per IND AS

Debt numbers are on Gross basis

Company's investment in Sri Lanka JV is accounted using Equity method EBITDA includes profit from Sri Lanka JV; EBITDA does not include Non- operating income Long Term debt also includes the 'Current Maturities' component of the long-term debt





Standalone: Q1 FY22 Financials

Parameter	Q1 FY21	Q4 FY21	Q1 FY22	QoQ	YoY	All figures in INR Cr
Net Revenue from operations	1,116.2	2,279.0	1,897.8	-17%	70%	
Raw Material	669.6	1,325.9	1,163.8	-12%	74%	
Gross margin	446.5	953.1	733.9	-23%	64%	
Gross margin %	40.0%	41.8%	38.7%	(315) bps	(133) bps	
Employee Cost	149.2	180.6	175.3	-3%	17%	
Other Expenses	195.6	517.2	393.2	-24%	101%	
EBITDA	101.7	255.3	165.5	-35%	63%	
EBITDA %	9.1%	11.2%	8.7%	(248) bps	(39) bps	
Finance Cost	48.3	39.2	45.3	15%	-6%	
Depreciation	78.5	89.9	96.5	7%	23%	
Operating PBT	(25.1)	126.2	23.8	-81%	NA	
Exceptional expense	21.8	-	-	NA	NA	
Non-Operating income	14.9	3.1	3.9	23%	-74%	
PBT	(32.0)	129.4	27.7	-79%	NA	
PAT	(25.9)	141.8	20.0	-86%	NA	

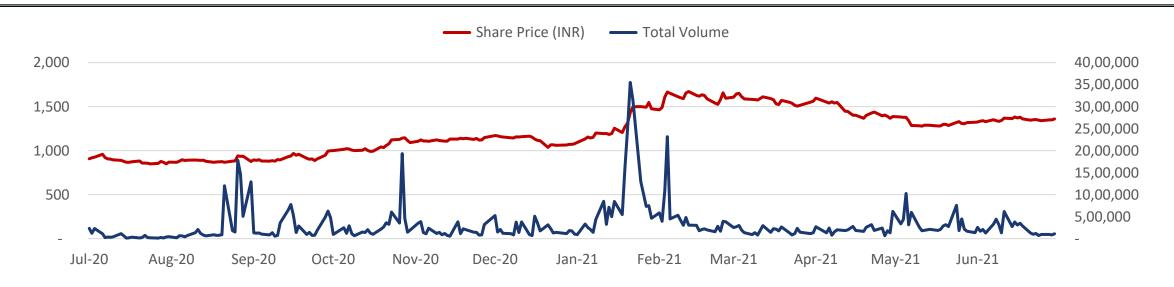
Notes

Financials are as per IND AS
Gross margin includes impact of non-material cost movement of inventory (FG + SFG)
EBITDA does not include Non-operating income





Equity Shareholding & Price trends



Source : Stock Exchange. The above data is updated till 31st December 2020



Market Information

- Market Price (20 July, 2021): INR 1,399.70/share
- Face Value : INR 10/share
- Market Cap (20 July, 2021): INR 5,662 Cr





Section 4: Environment, Social, Governance (ESG) Overview



CEAT's Sustainability Goal



Manufacturing

- ✓ Using briquette as fuel
- ✓ Plant electricity through rooftop / captive solar plants

Materials

- ✓ Greener raw materials; recycled crumb rubber
- ESG compliant vendors

Reduce Carbon Footprint by 50% by 2030

Transportation

✓ Network optimization

End of Life

✓ High recycling and recovery rates

Product Use

- ✓ Light weight tyres
- ✓ Low rolling resistance
- ✓ Increased retreadability





Commitment to Environment



- ✓ Rooftop solar commissioned at Nagpur and Ambernath factories
- ✓ IGBC (Indian Green Building Council) Green Building Platinum Certification received for Nagpur and Chennai plant buildings
- ✓ Tied-up with TATA Power to setup a 10 MW solar plant in Maharashtra for our Bhandup plant energy requirement

Diversity and Inclusion



- ✓ Promoting diversity and inclusion across roles and demographics
- ✓ 28% female workforce at Chennai facility. Target to reach 40%
- ✓ CEAT Swayam program for training Women Drivers

Commitment to Society



- ✓ Donated 8 Fever Clinics (fully functional cabins with consultation, testing/collection, medicine dispensing facilities) across Rural and Semi Urban Maharashtra. Overall, 25 Fever clinics planned
- ✓ Several other initiatives around supply of oxygen tanks, concentrators and other healthcare equipment

