

November 10, 2020

DCS-CRD
BSE Limited
Phiroze Jeejeebhoy Towers
Dalal Street
Mumbai - 400 001

Scrip Code: 519183 Symbol: ADFFOODS

Sub: Investor Presentation

Enclose please find Corporate Presentation of the Company for the Second Quarter and Half Year ended September 30, 2020.

DCS-CRD

Exchange Plaza Bandra-Kurla Complex

National Stock Exchange of India Ltd.

Bandra (E), Mumbai - 400 051

The aforementioned Presentation has been uploaded on the Company's website viz., www.adf-foods.com

You are requested to the take the above on your records.

Yours faithfully,

For ADF Foods Limited

Shalaka Ovalekar Company Secretary

Encl: As above



Investor Presentation Q2 & H1FY21



Disclaimer



This presentation and the accompanying slides (the "Presentation"), which have been prepared by ADF Foods Limited (the "Company"), have been prepared solely for information purposes and do not constitute any offer, recommendation or invitation to purchase or subscribe for any securities, and shall not form the basis or be relied on in connection with any contract or binding commitment whatsoever. No offering of securities of the Company will be made except by means of a statutory offering document containing detailed information about the Company.

This Presentation has been prepared by the Company based on information and data which the Company considers reliable, but the Company makes no representation or warranty, express or implied, whatsoever, and no reliance shall be placed on, the truth, accuracy, completeness, fairness and reasonableness of the contents of this Presentation. This Presentation may not be all inclusive and may not contain all of the information that you may consider material. Any liability in respect of the contents of, or any omission from, this Presentation is expressly excluded.

Certain matters discussed in this Presentation may contain statements regarding the Company's market opportunity and business prospects that are individually and collectively forward-looking statements. Such forward-looking statements are not guaranteeing of future performance and are subject to known and unknown risks, uncertainties and assumptions that are difficult to predict. These risks and uncertainties include, but are not limited to, the performance of the Indian economy and of the economies of various international markets, the performance of the industry in India and world-wide, competition, the company's ability to successfully implement its strategy, the Company's future levels of growth and expansion, technological implementation, changes and advancements, changes in revenue, income or cash flows, the Company's market preferences and its exposure to market risks, as well as other risks. The Company's actual results, levels of activity, performance or achievements could differ materially and adversely from results expressed in or implied by this Presentation. The Company assumes no obligation to update any forward-looking information contained in this Presentation. Any forward-looking statements and projections made by third parties included in this Presentation are not adopted by the Company and the Company is not responsible for such third-party statements and projections.



Q2 & H1FY21 Highlights









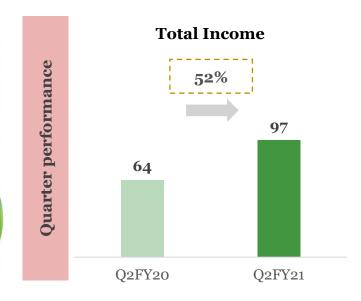


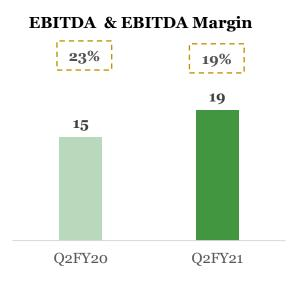


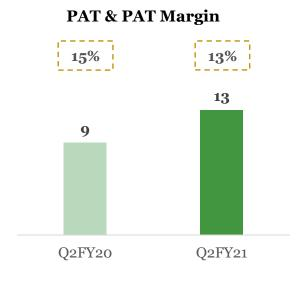


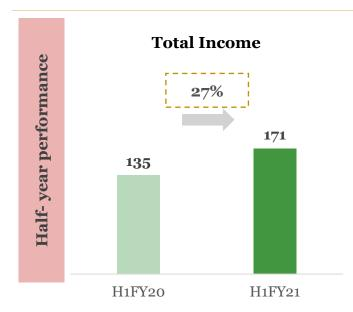
Q2 & H1FY21 result highlights

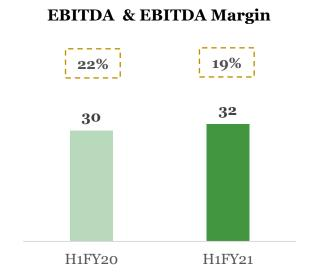


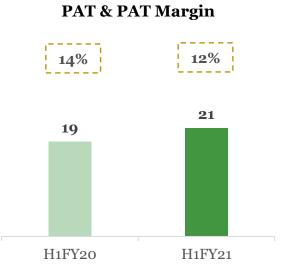












Consolidated profit & loss statement



(Rs Cr)	Q2FY21	Q2FY20	YoY	H1FY21	H1FY20	YoY
Revenue from operations	94.3	60.2	57%	168.2	129.1	30%
Other income	2.5	3.5		3.1	5.5	
Total Income	96.8	63. 7	52%	171.3	134.6	27%
Cost of material consumed	27.4	16.1		49.5	38.6	
Purchase of stock-in-trade	23.6	12.2		46.4	33.0	
Changes in inventories	4.9	2.0		5.0	-5.2	
Employee expenses	3.5	3.9		7.4	9.5	
Other expenses	18.8	14.7		31.3	28.7	
Total Operating expenses	78.2	48.9		139.6	104.6	
EBITDA	18.6	14.8	26%	31.7	30.0	6%
EBITDA margin	19.2%	23.2%		18.5%	22.3%	
Finance cost	0.2	0.3		0.6	0.5	
Depreciation	1.5	1.3		2.9	2.7	
PBT	16.9	13.1	29%	28.2	26.8	5%
PBT margin	17.4%	20.6%		16.5%	19.9%	
Exceptional items	0.0	0.2		0.0	-0.4	
Tax Expenses (Credits)	4.3	4.0		7.0	7.9	
PAT	12.6	9.3	35%	21.2	18.5	15%
PAT margin	13.0%	14.6%		12.4%	13.7%	

Post the quarter, the Company has allotted 19.5L warrants to promoters, Board members and company officials at Rs 362 per warrant, aggregating to Rs 70.6 crores

Consolidated balance sheet



(Rs Cr)	Sept'20	Mar'20
Share Capital	20.4	20.4
Reserves	206.8	184.0
Shareholders' Funds	227.2	204.4
Other liabilities	0.7	1.6
Deferred tax liability	7.6	7.1
Total Non-Current Liabilities	8.3	8. 7
Trade Payables	20.5	21.2
Other Current Liabilities	11.1	11.0
Current Tax Liabilities	0.3	0.3
Other Financial Liabilities	2.1	3.1
Short Term Borrowings	13.0	23.2
Total Current Liabilities	47.0	58.8
Total Liabilities	282.5	271.9

(Rs Cr)	Sept'20	Mar'20
Fixed Assets incl. CWIP	57.2	58.2
Intangible Assets	21.3	21.4
Income Tax Asset (Net)	4.7	4.6
Other Non Current Assets	6.5	10.2
Total Non-Current Assets	89.7	94.4
Inventories	51.2	54.7
Sundry Debtors	55.8	53.1
Cash and Bank	60.1	36.7
Investments	13.9	18.0
Other Financial Assets	5.1	7.3
Other Current Assets	6.7	7.7
Total Current Assets	192.8	177.5
Total Assets	282.5	271.9

Recent development



Capacity expansion by taking new unit on lease

- The Company has taken a manufacturing unit in Gujarat on lease
- The facility, with a production capacity of 1,950 MTPA, will enable to increase the capacity for ready-to-eat and frozen food products to cater to the growing demand in the export markets
- The expansion would entail a capex of Rs 2 crore and is expected to be operational in the next 4 months
- This leasing option saves time and building construction costs, allowing the Company to move forward with its expansion plans more effectively and timely

About the Company

" At ADF we believe in maintaining high quality standards, introducing new and innovative products while remaining customer centric "















Company highlights



Operational strengths

7
Brands

55+
Countries

180+

Distributors

2

State-of-the-art Facilities

400+

SKU

26,000

MTPA Capacity

Financial strengths

Zero

Long Term Debt

21%

EBITDA Margin

14%

PAT Margin

23%

Return on Equity

29%

Return on Capital Employed

Rs **51** cr

Returned to shareholders in last 4 years

Our businesses – presence across all categories



Core business

Export of wide range of Indian ethnic products - ready-to-cook, ready-to-eat, frozen, pickles, condiments, etc. - to over 55 countries with significant presence across US, UK and GCC markets

US subsidiary

Dealing in organic & natural foods in the US in a wide range of hand rolled organic burritos with authentic Mexican flavors

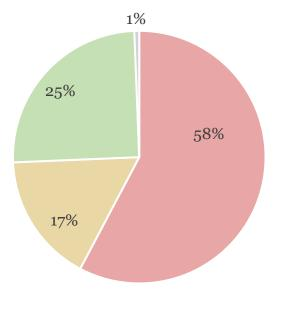
Agency distribution business

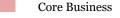
Distribution of consumer products for a Fortune 500 FMCG, in the US and UK markets; the products are synegistic to own products and enables to offer a wide range to distributors

India business

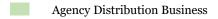
Healthy & tasty products under the brand 'SOUL' for the urban India; pioneer in some product categories such as olive oil based pickles

Contribution to Revenue H1FY21









Indian Business

Core business





- Flagship brand primarily targeted to the Indian diaspora worldwide
- 300+ products in different categories under shelf stable and frozen range





- Primarily targeted at the mainstream (Non-Indian) consumers
- Offers a range of condiments, chutney, sauces and snacks
- Available in supermarkets in Europe; organic range available in the US





- Premium brand catering to customers in the Middle East market
- Range of pickles and spices targeted primarily at the Arabic diaspora







- A leader in the economy category
- Offers a range of pickles, chutneys, etc., which are marketed primarily in the Middle East



US subsidiary





- Organic hand rolled burritos
- Made with USDA certified organic ingredients
- Available in a wide range of classic burritos and breakfast burritos





- Meatless meatballs: Made from protein-packed Non-GMO soy, offer the same taste, texture and versatility of traditional meatballs. All natural, vegan, vegetarian, good source of protein & no cholesterol
- Authentic Indian Roti Wraps and Chaats: Non-GMO, vegetarian, ready in minutes

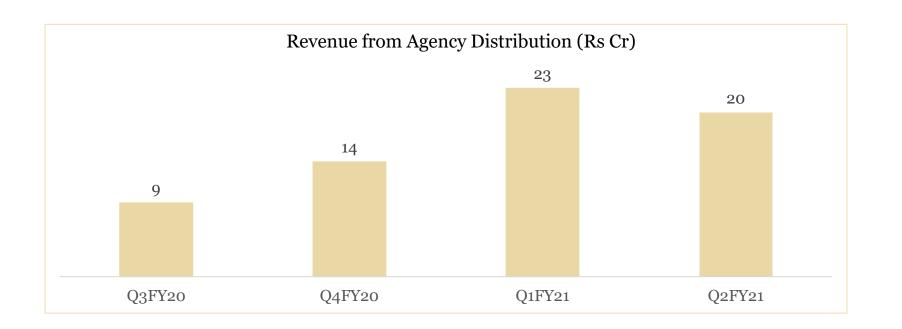




Agency distribution business



- Distribution of some products of a global Fortune 500 FMCG in USA and UK markets
- Products are complimentary to existing range of ADF products and offers wide range of products to the distributors
- Focusing on adding more complimentary products of similar nature in product basket as well as adding products of few more companies in newer markets
- Enables the company access to a wider product portfolio to offer the retailers who stock the company's products



India business





- Wide range of products pickles, sauces, cooking paste, ready to cook instant masala mix, etc.
- Sold and marketed in Mumbai, India
- Available in Reliance Retail, Sahakari Bhandar & Haiko; Online Presence in Big Basket and Flipkart











State of the art manufacturing units



Facility at Nadiad, Gujarat

- Total Built up factory area 15,000 Sqm
- Frozen Foods (Samosas, Vegetables, Snacks, Parathas, etc)
- Meal Accompaniments (Pickles, Chutneys, Pastes, Sauces)
- Ready to Eat Curries & Canned Vegetables



Facility at Nasik, Maharashtra

- Total Built up factory area 10,100
 Sqm
- Totally automated spice processing unit by Buhler, Germany
- Meal Accompaniments (Pickles, Chutneys, Pastes, Sauces)
- Ready to Eat Curries & Spices





The facility at Nasik is USDA Organic accredited, ensuring stringent production norms and sound farming practises



Bureau Veritas accreditation which demonstrates that products, processes and services meet the highest levels of safety, quality and regulatory standards



Accreditations

U K A S
PRODUCT
CERTIFICATION

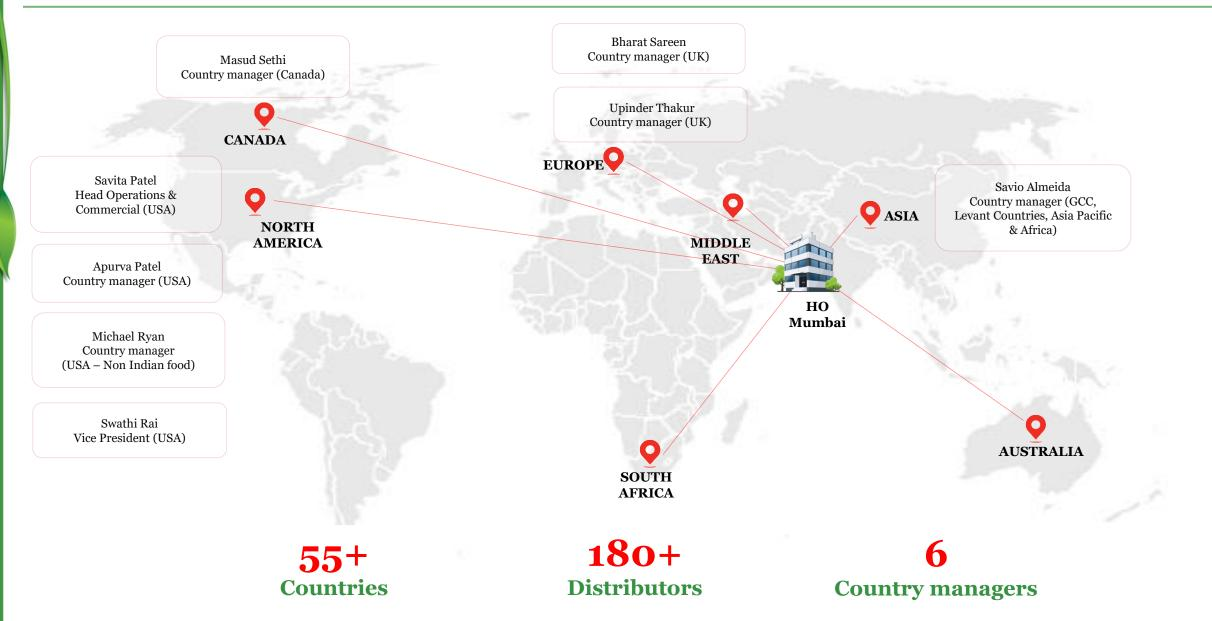
UKAS accreditation which ensures high standards for managing occupational health and safety



BRC accreditation ensuring both food safety & quality standard best practices are being maintained

Strong distribution network





Experienced management



Bimal Thakkar

Chairman, Managing Director and CEO

- 30+ years of experience in domestic and export management
- Instrumental role in development of Brands and new products, tapping new markets, international acquisitions, setting up of subsidiary companies in U.K. and U.S.A.

Devang Gandhi

COO

- 30+ years of experience in business management
- Hold a bachelor's degree in commerce

Maneck Katpitia

VP, International Operations

- 30+ years of experience in international operations
- Holds bachelor's degree in commerce and postgraduate in marketing and sales management

Shardul Doshi

CFO

- 20+ years of experience in finance, IR and accounting
- Is a CA, CWA and CS and holds a bachelor's degree in commerce

R. R. Singh

VP, Manufacturing

- 30+ years of experience in food industry
- Holds a master's degree in Chemistry and PDG in F&F Technology

Shalaka Ovalekar

CS & Legal Head

- 15+ years of experience in secretarial and legal functions
- Is a CS, CWA, LLB and holds a bachelor's degree in commerce

Deepak Nachane

GM, Purchase

- 25+ years of experience in procurement, vendor development, inventory control
- Holds engineering degree in production technology & diploma in business & materials management

Board of Directors



Deepa Harris

Independent Director

- 30+ years of expertise in high-end luxury hospitality category
- Currently Independent Director of PVR Limited, Jubilant Foodworks Ltd., Prozone Intu Properties Ltd, Taj Safaris, Concept Hospitality Ltd. and TCPL Packaging Limited.

Ravinder Jain

Independent Director

- 45+ years of experience in business management
- Has held various management position like MD of Shaw Wallace, MD of Millennium Alcobev and head of McDowell and Co.
- Has been instrumental in developing several green field businesses in alcohol and beverage industry as well as many well-known brands like McDowells Whisky, Bagpiper Whisky etc.

Chandir Gidwani

Independent Director

- 45+ years of experience in financial services
- Chairman Emeritus & Founder of Centrum Capital Ltd; also runs a proprietary investing business focused on mid-sized Indian companies. Member of industry associations e.g. FICCI, CII, etc.

Viren Merchant

Independent Director

- 30+ years of experience and expertise in business management and pharmaceutical and healthcare industry
- Currently CEO of Encore Healthcare Pvt Ltd.

Naresh Kothari

Independent Director

- 25+ years of experience in business building and capital markets
- Has held various management roles including President of Edelweiss Capital, Co-Head of Edelweiss Alternative Asset Advisors, Head of Coverage & ECM, and Co-Head of Institutional Equities

Jay Mehta

Non-Executive Director

- 35+ years of rich industrial experience
- Executive Vice Chairman of Gujarat Sidhee Cement Ltd and Saurashtra Cement Ltd and is on the Board of various other private and public limited companies

Industry Drivers & Our Growth Strategy















Paradigm shift in preference over ethnic food



Global Ethnic Food Market

- The global ethnic food market was valued at \$36.48 billion in 2018, and is projected to grow at 11.8% (CAGR), to reach \$70.10 billion in 2024
- A paradigm shift in taste preference over ethnic food due to increased diaspora, the
 willingness to experiment with international cuisines and increasing migration
 among the world population for personal and professional purposes are pioneering
 the demand
- The consumers are looking for more innovative and experimental food choices which are authentic, convenient, ready to eat as well as healthy
- Amongst the international cuisines, Asian (Indian, Chinese), Middle Eastern and Mexican cuisines are the most preferred ones which are growing faster than market average.
- Indian food remains the largest segment ahead of Chinese in the UK ethnic food market



The global ethnic food market (\$billion)(1)

Evolving consumer tastes and preferences driving demand



Evolving Industry Trends

- Evolving consumer tastes and preferences offering opportunities for innovations: Consumers demand healthy and authentic food alternatives with fewer artificial ingredients
- Strong preference of convenience RTE food by millennials The largest living generation, having higher disposable income spend on RTE food products due the ease of consumption
- Emerging importance of a balanced healthy diet Gluten free, lactose free, veganism, vegetarianism and nutritional food are gaining market share as consumers are becoming more health conscious

COVID Impacting Consumer Behaviour

- The COVID outbreak has affected the consumer patterns leading to unprecedented changes in the RTE & RTC foods business
- On the demand side, there has been a rise of people stocking up on food with long shelf-life and preferring to eat home cooked meals are precautionary measures
- With most restaurants being closed and a large number of people working from home, the ready-to-eat market has been witnessing accelerated growth amid the pandemic
- This shift in consumer behavior and preferences is expected to become the new normal

ADF - Strongly positioned for next phase of growth



Journey So Far

- Established strong brands in various segments
- Strong global distribution network

- Robust Balance sheet with zero debt
- Strong margins and return ratios

Distribution of products of a Fortune 500 company

Journey Ahead

Broadening Distribution

- Enhancing capacities to cater to
- Acquiring a manufacturing facility on lease to drive near-time growth

Increasing Capacities

Investing in greenfield expansion to improve capacities

increasing demand

Network

- Building own depots in the US to increase direct reach, thereby cutting down intermediary costs and improving margins
- Continuous expansion of network by adding more distributors

- Strengthening 'Agency **Distribution' Business**
- Increasing product offerings in distribution business, thereby enhancing product basket
- Targeting more strategic tie-ups for complementary products across geographies

While generating value for shareholders



Our continued focus lies on improving cash generation and maintaining a robust balance sheet, thereby enabling us to generate strong returns and reward shareholders

FY17 Rs 9.6 crore

Buyback

FY18 Rs 5.5 crore

Dividend Payout

FY19 Rs 30 crore

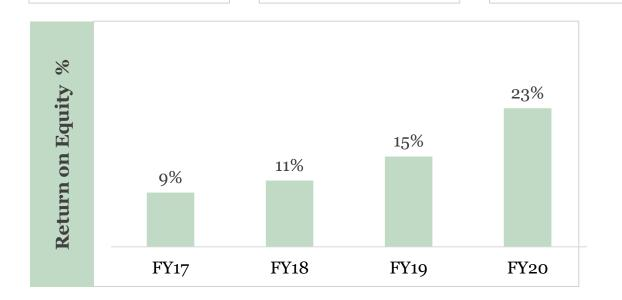
Buyback

FY20 Rs 6 crore

Dividend Payout

Rs 51 crores

Returned to shareholders in the last 4 years





Historical Financial Overview









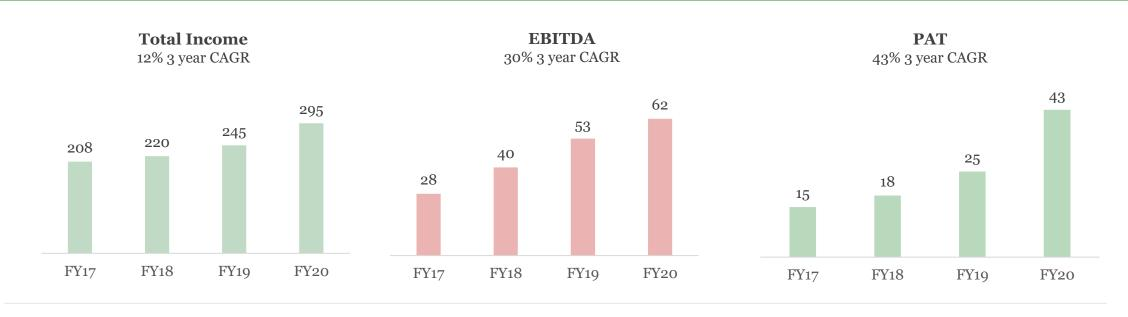


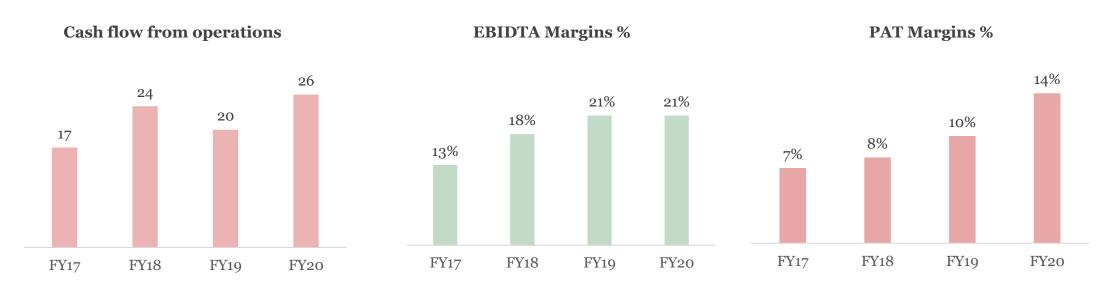




Consolidated financial performance







Historical profit and loss statement



(Rs Cr)		Standalone	
(RS CF)	FY18	FY19	FY20
Revenue from operations	163.8	187.5	182.1
Other income	18.6	14.1	21.8
Total Income	182.4	201.6	203.8
Cost of material consumed	78.2	89.33	81.81
Changes in inventories	2.8	-4.2	-0.5
Purchase of stock-in-trade	11.4	6.6	7.5
Employee expenses	13.9	13.4	15.1
Other expenses	39.7	47.3	52.2
Гotal Operating expenses	146.0	152.4	156.1
EBITDA	36.4	49.2	47.7
EBITDA margin	20.0%	24.4%	23.4%
Finance cost	1.1	0.9	1.3
Depreciation and Amortization	4.4	4.3	5.5
PBT	30.9	44.0	40.9
PBT margin	17.0%	21.8%	20.0%
Tax Expenses (Credits)	8.6	13.5	9.1
Exceptional Items	-	-	-0.3
PAT	22.3	31.5	30.5
PAT Margin	12.3%	15.4%	15.1%

Depreciation and Amortization expense in consolidated financials for FY19 includes an amount of Rs. 9.9 cr s on account of impairment of certain brands held in US subsidiary

Thank You



Shardul Doshi (CFO)/ Shalaka Ovalekar (CS)

ADF Foods Limited

shardul@adf-foods.com

co_secretary@adf-foods.com

Marathon Innova B2 — G01, G. K. Road

Lower Parel, Mumbai 400 013



Pooja Dokania/ Rishav Das
Pareto Capital (Investor Relations)
pooja.dokania@paretocapital.in
rishav.das@paretocapital.in
210, B Wing, Kanakia Wall Street
Andheri East, Mumbai - 400069

