



May 18, 2023

| The National Stock Exchange of India Ltd. | BSE Limited |
|---|--------------------------------------|
| Listing Department | Department of Corporate Services |
| Exchange Plaza, | Floor 25, Phiroze Jeejeebhoy Towers, |
| Bandra Kurla Complex, Bandra (East), | Dalal Street, |
| Mumbai - 400 051 | Mumbai – 400 001 |
| | |
| Company Symbol: DMCC | Scrip Code : 506405 |

Sub: Investor Presentation for Q4FY23

Dear Sir/Madam,

Pursuant to Regulation 30(6) of the SEBI (Listing Obligation and Disclosure Requirements) Regulation 2015, we are enclosing herewith Investor Presentation on the Company's Financial Performance of Q4FY23.

The said presentation will also be made available at the website of the Company at <u>https://www.dmcc.com \rightarrow Investor \rightarrow Announcements \rightarrow Analyst-Investor-Meets \rightarrow Investor Presentations</u>

You are requested to kindly take the same on your record.

Thanking you,

For DMCC Speciality Chemicals Limited (Formerly known as "The Dharamsi Morarji Chemical Company Ltd)

Omkar Mhamunkar Company Secretary & Compliance Officer ICSI Membership No. ACS 26645 Encl: As Above

(Formerly known as "The Dharamsi Morarji Chemical Company Limited")



DMCC Speciality Chemicals Limited

Formerly known as Dharamsi Morarji Chemical Company Limited



Investor Presentation May 2023 Navigating Uncertainty with Resilience and Purpose **BSE** - 506405 **NSE** - DMCC

Safe Harbour

This investor presentation has been prepared by DMCC Speciality Chemicals Limited ("DMCC") and does not constitute a prospectus or placement memorandum or an offer to acquire any securities. This presentation or any other documentation or information (or any part thereof) delivered or supplied should not be deemed to constitute an offer. No representation or warranty, express or implied is made as to, and no reliance should be placed on, the fairness, accuracy, completeness or correctness of such information or opinions contained herein. The information contained in this presentation is only current as of its date. Certain statements made in this presentation may not be based on historical information or facts and may be "forward looking statements", including those relating to the general business plans and strategy of DMCC, its future financial condition and growth prospects, future developments in its industry and its competitive and regulatory environment, and statements which contain words or phrases such as 'will', 'expected to', 'horizons of growth', 'strong growth prospects', etc., or similar expressions or variations of such expressions. These forward-looking statements involve a number of risks, uncertainties and other factors that could cause actual results, opportunities and growth potential to differ materially from those suggested by the forward-looking statements. DMCC may alter, modify or otherwise change in any manner the content of this presentation, without obligation to notify any person of such revision or changes. This presentation cannot be copied and disseminated in any manner.





pg25 Sustainability





pg28 Investment Merits



- **05** Summary of Profit and Loss Statement
- **07** Summary of Balance Sheet
- 08 Summary of Cash Flow Statement
- 09 Management Remarks

Q4 & FY23 Highlights

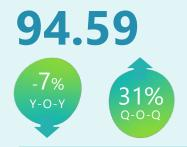


Financial Statement Summary

(Consolidated Profit and Loss Statement)

| Particular | Q4 FY22 | Q3 FY23 | Q4 FY23 | Q-o-Q | Ү-о-Ү |
|-------------------------------|---------|---------|---------|----------|---------|
| Revenue from Operations | 101.64 | 72.04 | 94.59 | 31.30% | -6.94% |
| Total Income | 104.82 | 72.98 | 97.29 | 33.31% | -7.18% |
| Total Operating Expense | 90.54 | 70.85 | 80.22 | 13.23% | -11.40% |
| EBITDA (Including OI) | 14.28 | 2.13 | 17.07 | 701.41% | 19.54% |
| EBITDA Margin % | 14.05% | 2.96% | 18.05% | 1509 bps | 400 bps |
| Interest Cost | 2.46 | 3.16 | 3.29 | 4.11% | 33.74% |
| Depreciation and Amortisation | 2.64 | 4.81 | 4.54 | -5.61% | 71.97% |
| Profit Before Taxes | 9.18 | -5.84 | 9.24 | 258.22% | 0.65% |
| Profit After Taxes | 3.70 | -3.16 | 6.69 | 311.71% | 80.81% |

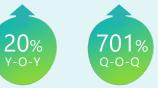
Consolidated Revenue ₹ In Crore



₹ In Crore

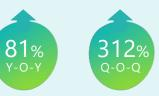
Consolidated EBITDA ₹ In Crore

17.07



Consolidated PAT ₹ In Crore

6.69



Click Here to view the financial Results

Financial Statement Summary

(Consolidated Profit and Loss Statement)

| | | | ₹ In Crore |
|-------------------------------|--------|--------|------------|
| Particular | FY22 | FY23 | Ү-о-Ү |
| Revenue from Operations | 326.30 | 384.74 | 17.91% |
| Total Income | 332.36 | 389.59 | 17.22% |
| Total Operating Expense | 286.27 | 350.80 | 22.54% |
| EBITDA (Including OI) | 46.09 | 38.79 | -15.84% |
| EBITDA Margin % | 14.13% | 10.08% | (405) bps |
| Interest Cost | 3.89 | 10.58 | 171.98% |
| Depreciation and Amortisation | 8.06 | 17.61 | 118.49% |
| Profit Before Taxes | 34.14 | 10.60 | -68.95% |
| Profit After Taxes | 21.34 | 6.93 | -67.53% |

Consolidated Revenue ₹ In Crore




Consolidated EBITDA ₹ In Crore

38.79



Consolidated PAT ₹ In Crore



Click Here to view the financial Results

Financial Statement Summary (Consolidated Balance Sheet)

| Particular | As on 31 st March 2022 | As on 31 st March 2023 | |
|-----------------------|-----------------------------------|-----------------------------------|--|
| Shareholders Fund | 193.62 | 198.25 | |
| Non-Current Liability | 63.01 | 70.27 | |
| Current Liability | 127.16 | 132.46 | |
| Total | 383.79 | 400.98 | |
| Non-Current Assets | 258.10 | 263.70 | |
| Current Assets | 125.70 | 137.28 | |
| Total | 383.79 | 400.98 | |



Financial Statement Summary (Consolidated Cash Flow Statement)

| rticular As on 31 st March 2022 | | As on 31 st March 2023 |
|---|--------|-----------------------------------|
| Cash Flow from Operating Activities | 51.13 | 29.88 |
| Cash Flow from Investing Activities | -98.28 | -20.56 |
| Cash Flow from Financing Activities | 45.48 | -9.99 |
| Net Increase/ decrease in cash and cash equivalents | -1.67 | -0.67 |
| Cash and cash Equivalents at the beginning of year | 3.92 | 2.25 |
| Cash and cash equivalents at the end of the year | 2.25 | 1.58 |



Management Remarks



Dear Shareholders,

I am pleased to provide you with an update on the financial performance of DMCC Speciality Chemicals Limited for the fourth quarter of FY23. Against the backdrop of an exceptionally challenging operating environment, our company has delivered a strong performance.

Slowdown in Europe and high interest rates in various economies have affected the demand at the global level. In addition to these challenges, we have been confronted with intensified competition due to China operating at full capacity. This has led to the dumping of certain products at remarkably low prices. China's optimal production levels, coupled with relatively lower consumption, pose a potential threat to select segments of our speciality chemical products. As a result, we anticipate increased competition in the near future.

While we had previously guided that the destocking phase had come to an end, it is mportant to note that the revival of demand to previous normal levels has been hindered by prevailing macro conditions.

On the domestic front, industries such as bigments and dyes continued to suffer. However, we witnessed a recovery in demand from the agrochemicals, pharmaceuticals, and select bolymer industries. Both our plants operated at optimum capacity utilization during the quarter. However, it is important to acknowledge that our financial performance may not accurately reflect this achievement, given the significant drop in realizations compared to the historical highs recorded last year.

While our Q4FY23 top-line figures may appear lower than Q4FY22, it is essential to highlight that we have recorded robust volumetric growth.

During the quarter, we observed stability in raw material pricing within our bulk chemicals business, which contributed to consistent end realizations. However, the volumes remained muted in the speciality chemicals business, largely due to the unstable macro environment globally.

With the recent decrease in freight rates, we have witnessed an improvement in the availability of raw materials for our boron business. Consequently, we expect this segment to gain traction and contribute positively to our performance in the current financial year.

In conclusion, we are confident in our ability to stage a strong comeback with new capacities in place. However, we will remain cautious until the macro environment demonstrates significant improvement.

Best wishes, **Mr. Bimal L Goculdas** MD & CEO Q4FY23 Export Revenues

Q4FY23 Domestic Revenues

Q4FY23 Sale of Speciality Chemicals

60%

Q4FY23 Sale of Bulk Chemicals

40%

- **11** Company at a Glance
- **12** Journey
- **13** Management Team
- **15** Board of Directors
- **17** Product Portfolio
- 18 Clientele
- **19** Global Footprint
- **20** Manufacturing Infrastructure
- 22 Focus on R&D
- 24 Awards and Accolades

About the Company



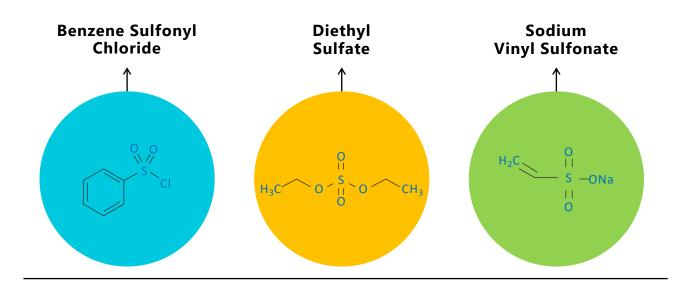
Company at a Glance

Incorporated in 1919, DMCC was the first producer of <u>Sulphuric Acid &</u> <u>Phosphate Fertilizers</u> in the country. Predominantly known for Single Superphosphate (fertilizer) for almost entirety of its life, DMCC currently is a fully-integrated Speciality chemical player in Sulphur, Boron and Ethanol chemistry.



Countries exported to

Globally Relevant Manufacturers of





32 Products manufactured

48% Share of bulk chemicals in FY23 52% Share of speciality chemicals in FY23

Evolution of DMCC

Focus on Fertilizer Business

- Incorporated in the year 1919, commenced operations as a manufacturer of Sulphuric Acid and Single Superphosphate Fertilizers.
- For majority of its existence, the company focused on the fertilizer business, which at point contributed ~ 75% of the revenues.
- From year 2000 onwards, the company started incurring losses in the fertilizer segment and soon ran into financial trouble.

2

Restructuring and Transition Timeframe 2007-2011

- In 2009 the company decided to exit the fertilizer business (highly dependent on Govt. policy) and undergo restructuring.
- The company decided to shift its focus to the Sulphur chemicals business, and its downstream products.
- A shift in vision and strategy focus on Speciality chemicals with low competition and become a globally relevant manufacturer for the same.
- Decided to deploy incremental funds only towards expanding Speciality chemicals segment.

Focus on Speciality Chemicals

3

- With a strong focus on research and development, the company is actively working to expand its product portfolio in the Speciality chemicals segment.
- Focusing only on Chemicals where the company envisages an operating margin of 30% + and a payback period of no more than 3 years.
- To expand its capacity in the Speciality chemicals segment the company has completed a capital expenditure at the available land parcel in Dahej.

Management Team (1/2)



Mr. Bimal L Goculdas Managing Director and Chief Executive Officer

Mr. Bimal Goculdas heads the management team and is responsible for overall performance. He is a Chemical Engineer with postgraduate qualifications from the USA and has two decades of work experience in India and the USA. He has been associated with the Company, holding various senior management positions, for over 31+ years and has handled production, technology, supply chain management, marketing both domestic & export and finance.



Mr. Dilip T. Gokhale Executive Director

Mr. Dilip T. Gokhale is a B. Com, LLB, CAIIB, FCS and has work experience of more than 34 years. Mr. Gokahle is handling various diversified activities like. Secretarial, legal, Corporate Governance, Finance, HR & Administration, Insurance and Internal Audit etc.

He is ably supported by Mr. Anilkumar Pillai, Manager Internal Audit & Corporate Affairs.



Mr. Ashok R. Nagarch, Technical Advisor to MD and CEO, heads the Research & Development team. He has nearly four decades of experience in Sulphur chemistry.



Mr. Shirish Pandit Sr. Vice President – Projects

Mr. Shirish Pandit, heads the engineering services segment at DMCC. A B.sc in, He has 44 years of experience in plant operation management, factory operation management and project management. He is also an Associate Menber of Indian Institute of Chemical Engineers.

Management Team (2/2)



Mr. S. N. Jadhav Sr. Vice President – Operations

Mr. S. N. Jadhav heads the Roha unit. He is a postgraduate in Inorganic Chemistry with nearly three decades of experience in chemical industries with main focus on sulphur–based chemicals.



Mr. Kuldeep Kumar Tiwari Vice President - Operations

Mr. Kuldeep Kumar Tiwari heads the Dahej Unit. He is a Science Graduate with nearly 25 years experience of project and operations in sulphuric Acid Industry in India and Abroad.



Mr. Sunil Kumar Goyal Chief Finance Officer

Shri Sunil Kumar Goyal is a Bachelor of Business Administration (BBA) and Qualified Chartered Accountant and Company Secretary. He has over 14+ years of experience in various companies and has exposure in Corporate Finance, Project Finance, Treasury, Forex, Banking, Taxation, Audits etc. and other allied areas. He is familiar with the Computerised System of Accounting such as SAP HANA, SAP B1, Tally etc.



Mr. Omkar Mhamunkar Company Secretary and Compliance Officer

Mr. Omkar Mhamunkar is a Commence and Law graduate and Associate Member of the Institute of Company Secretaries of India, New Delhi. He has got over 12 years of experience in various listed companies and has handled Secretarial, Legal and Compliance functions. He is ably supported by Ms. Reshma Shetty -Executive Secretarial. Mr. Jitesh Doshi Heads the Chemicals Business

Mr. Srinivas Rao

Heads the Speciality Chemicals Business

Board of Directors (1/2)



Mr. Laxmikumar N. Goculdas Chairman

Mr. Laxmikumar Narottam Goculdas, Chairman of the Company has wide knowledge and experience in industry, trade, finance, commerce, corporate affairs, and international trade.



Ms. Mitika L. Goculdas Vice Chairperson

Ms. Mitika Laxmikumar Goculdas, is an MBA (Finance) from Pennsylvania State University, USA. She has total work experience of 26 years including her stint as Vice President with Merrill Lynch, both in the USA and Dubai. She has experience in Finance, Industry, and International Trade.



Mrs. Dr. Janaki Patwardhan Non-Executive, Independent

Dr. Janaki Ashwin Patwardhan is a doctorate chemical engineer from Mumbai University Institute of Chemical Technology. She holds an Advanced Diploma in Industrial Safety. Since 2009, she has served as an independent Consultant for various spans of time, to companies such as Lupin Ltd., Embio Ltd., India Glycols Ltd., Hindustan Polyamides& Fibres Limited (now Eternis Fine Chemicals Limited), Kevin Enterprises, Basell Polyolefins India Pvt. Ltd. amongst others.



Mr. Mukul M. Taly Non-Executive, Independent

Mr. Mukul Manoharlal Taly is B.Sc., L.L.M practicing over 37 years as Senior in S. Mahomedbhai & Co., Advocate & Solicitors, High Court, Mumbai. He has been a Gold Medallist (1st in the University of Mumbai in LLB) in the year 1983. He has an LL.M. degree from the University of Mumbai in Commercial Law and Constitutional Law during the year 1983-85.

Board of Directors (2/2)



Mr. Madhu T. Ankleshwaria Non-Executive, Independent

Mr. Madhu Thakorlal Ankleshwaria is a B.Com.(Hons), F.C.A. practicing Chartered Accountant for over three decades and was Head of the Department of "Accountancy" at N.M. College of Commerce & Economics, Mumbai. He has indepth knowledge in Finance and Accounting and has been practicing as a Chartered Accountant.



Mr. Sanjeev V. Joshi Non-Executive, Independent

Mr. Sanjeev Vishwanath Joshi is a B.Com, practicing Chartered Accountant for over 36 years. Shri Sanjeev Vishwanath Joshi has in-depth knowledge in finance and accounting and taxation.



Mr. Dilip T. Gokhale Executive Director

Mr. Dilip T. Gokhale is a B. Com, LLB, CAIIB, FCS and has work experience of more than 34 years. Mr. Gokahle is handling various diversified activities like. Secretarial, legal, Corporate Governance, Finance, HR & Administration, Insurance and Internal Audit etc. He is ably supported by Mr. Anilkumar Pillai, Manager Internal Audit & Corporate Affairs.



Mr. Bimal Goculdas Managing Director and Chief Executive Officer

Mr. Bimal Goculdas heads the management team and is responsible for overall performance. He is a Chemical Engineer with postgraduate. Qualifications from the USA and has two decades of work experience in India and the USA. He has been associated with the Company, holding various senior management positions, for over 31+ years and has handled production, technology, supply chain management, marketing both domestic & export and finance.

Product Portfolio

| 0 |
|------------|
| . <u> </u> |
| - |
| σ |
| - |
| |
| d) |
| S. |
| 0 |
| Ľ |
| 0 |
| _ |
| <u> </u> |
| 0 |
| ÷ |
| S |
| Φ |
| > |
| |
| - |
| |
| |

| | Bulk Chemicals | Speciality Chemicals | Product from Boron Chemistry |
|-----------------|--|---|--|
| About | The company is one of the oldest manufacturers of Sulphuric acid in the country. These products are sold domestically, within a limited radius from the manufacturing site. Almost 50% of the production is sold off in the markets and rest is consumed captively. | The sulfonating agents manufactured by the company are reacted with organic substrates like Phenol, Benzene, and Methanol to get down stream products. 65-70% of these products are exported. The company is backward integrated into this process. | Boron Chemistry is handled by Borax Morarji. The company is working to add downstream products in Boron Chemistry as well. |
| Key Products | Sulphuric Acid Sulphuric Anhydride Oleum Chloro Sulphonic Acid | BENZENE SULFONYL CHLORIDE Benzene Sulfonic Acid Phenol Sulfonic Acid Sodium Benzene Sulfonate Sodium Phenol Sulfonate Menthyl Lactate Methane Sulfonic Anhydride Diphenyl Disulfide Diethyl Sulfate Sodium Vinyl Sulfonate | Boric Acid Borax Pentahydrate Borax Decahydrate Trimethyl Borate Zinc Borate |
| Application | Detergents Dyes Fertilizers, etc. | Agro-chemicals Detergents Dyes Pigments Pharmaceuticals Cosmetics, etc. | Thermal Power Stations Detergents Ceramic & Tiles Industries Steel Industries Electroplating, etc. |

Our Clientele





Global Footprint

37.0%

Total Revenue derived from Exports

North America Revenue from Exports

30.16%

South America Revenue from Exports

0.21%

Europe Revenue from Exports 63.54%



Asia Revenue from Exports 6.09%





Manufacturing Facility - Roha Site



| | Setup in 1978 | Situated on a 88,355 sq. mt. plot | | |
|-------------------------|---|--|--|--|
| | In-house R&D center at site | Product category Sulphur Chemistry | | |
| R&D Center | Equipped with 10 dedicated as well as 3 multi-purpose plants | | | |
| Team strength | | 10+3 | | |
| 249 | 249 | Capacity to produce sulphuric acid 300 MT/day | | |
| | 25% of total area available for expansion 25% | Waste affluent treatment facility available ZLD + STP | | |

Manufacturing Facility - Dahej Site



Dahej Manufacturing Facility

Gujarat

^{Setup in} 2013

Acquired through amalgamation of Borax Morarji Limited

strength **156**

Situated on a **1,03,327** sq. mt. plot

With unutilized land available for further development

Product category Boron and Sulphur Chemistry

Equipped with 8 dedicated as well as 2 multi-purpose plants

8+2

50% of total area available for further expansion after completing of upcoming capex

50%

Waste effluent treatment facility available with plans for ZLD

Focus on R&D (1/2)


The company has in-house R&D centre at its manufacturing facility in Roha, with key focus on process improvement (for existing products) and new process development (for product additions).

In house engineering services team

R&D team is strongly supported by in house engineering services team to ensure timely implementation of new products on commercial scale.

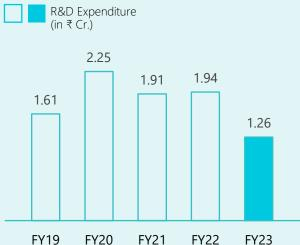
All products are based on

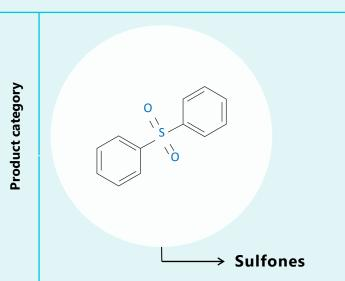
Internally developed processes





R&D expenditure as a % of Revenue ₹ In Crore





Focus on R&D(2/2)



Awards and Recognition

Responsible Care Certification





Chemical Award



This Certificate of MERIT is presented to The Dharamsi Morarii Chemical Co. Ltd. Dhatav, Roha, Raigad

MERITORIOUS PERFORMANCE IN INDUSTRIAL SAFETY DURING THE YEAR - 2020 in **Chemicals & Fertilizers** Industrial Group

Mumbai, This Twenty-Third Day of April. 2022 ARVIND POOSH SHRI P.R. MASURKAR



24[®] July 2019

an

TALLY KAT

DO NO EPC/EXPORT AWARD 2017-18

teerson descriticunat N gouildes

I have great pleasure to inform you that your Esterned Company has been apply selected for the 'Centificate of Merit' manuacity the 'Council under the calegory of 'Panel - It: BASIC INDRGANC AND ORGANIC CEMEMCALS INCLUDING AGRO CHEMICALS (LSM) for the outplanding export performance for the year

Myself and my peers and colleagues in the Committee of Administration join me in extending our warm teins and heartiest congratulations to you on being conferred this Prestigious Award.

In the magnetrile, may I take this opportunity and pleasure to inform you that CHEMEXCIL will be inverse the Nonthe lines Minaser of Raiways & Commerce and industry. Government of India Stati Pyvash Goyat as Chell Guest to distribute the Awards at a Special Gifteeing Function to be relativities memorinoi d'Spatiamber, 2019

As a first saip members and in order to commence, the preparatory work related to compliation of Ostation book, we request you to kindly humain to use the following details by a mail (<u>parademicroil@prepi com</u>), together with the hard copy by courser

1. About your Company in brief - (not more than 100 words)

2. 2 Paseport size colour photographs, name and designation of the person, receiving the Award. data to market I are any not applicable that this Astrony of standard other who will control too that that

Fonce again convey my Heartiest Congratulations.

With kind repards.

MR. LAXMIKUMAR N. GOCULDAS The Obaramai Morarii Chemical Co Ltd

Mail infollitions room

CHARGENAN'S OFFICE - 56% Viol Exports Put Ltd. 3.4. Dhennie Brig. 3rd Pierr, Br PM, Road, Furt Martini 400.001 bette Man. 401 002 (20000) 7 and 10 percent per

Certificate of Merit for Water Resource Management



sol arrester to be find to bage you.
 in miciganeous to select and contract Control to the society on an insignated all results and approach the empirication on an insignated and approach the empirication and approach the empiricati

INT. TORS. BECALTAR. COL., THE DIALASHE MOTOR AND DATE IN CONTINUES OF MOTOR AND I

26 Sustainability Initiatives

Sustainability

25 DMCC SPECIALITY CHEMICALS LIMITED



Sustainability

Sustainability Approach

The company takes pride in maintaining a healthy relationship with the environment. It extends its responsibility to society with an increasing focus on sustainable development. **The company strongly believes** –

> being environmentally conscious is the only long-term winning strategy.

Sustainable Sites

- Green Cover at all factory sites
- Zero liquid Discharge
- 25% of energy requirement met through renewable resources

Sustainable Suppliers

TOGETHER FOR SUSTAINABILITY

Joint initiative of International chemical companies for sustainable supply chains



A voluntary commitment by global chemical industry to drive improvement in environment health and safety

Sustainable Product Portfolio

 Systematic evaluation of the sustainability of entire product portfolio by applying sustainability criteria in the development of products and processes

Sustainability Approach




Green cover at our factory



Zero Liquid Discharge



Solar Panels at Roha



Waste heat recovery system

- 29 Competitive Advantages
- 30 Growth Drivers

Investment Merits



Competitive Advantages

Focus on Speciality Chemicals

The company through its strong research and development department has been working on products that are individually small in market size but have little or no competition. The company aims to become a globally relevant manufacturer of a variety of these Speciality chemicals.

Strategic Locations

The company has its manufacturing facilities in Gujarat and Maharashtra which are the biggest domestic markets for the company's products. The recently commissioned capacity at Dahej brings the company closer to its suppliers leading to savings in logistical costs.

Backward Integrated Manufacturing Operations

The company is backward integrated for its Speciality chemicals, which makes it a lowcost manufacturer of these products, thus realizing higher margins.

High lead time

Because of the technical and complex nature of the products, the customer approvals take long periods. However, once the relationship is established, it becomes difficult for the other players to take the market share. Due to its long track record and presence in the markets DMCC enjoys a long-standing relationship with majority of its customers.

R&D led Innovation

Increasing investments for development of new products and processes.

Strong Regulatory Compliances

Also the Company has been working diligently towards the goals set for reducing carbon emissions, replacing traditional fuel sources with non- conventional sources, and managing water and waste responsibly, to become carbon negative.

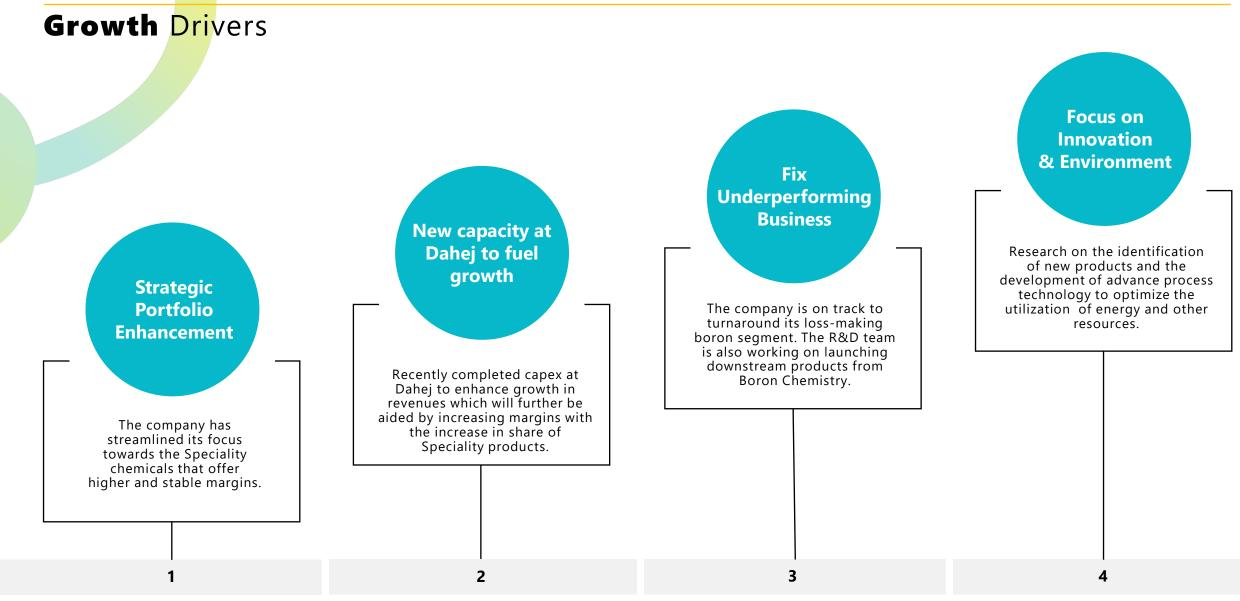
Handling of Hazardous Chemicals

Sulphuric acid is a hazardous chemical, the manufacturing and handling of the same requires high levels of technical know-how and skill set. DMCC has created along standing track record in sulphur chemistry over its 100-year journey.

Long-term Sales contracts

Majority of the Speciality chemicals sales are under long-term sales contracts, with pass-through clauses (for RM fluctuations) with a lag of one quarter.

Investment Merits



- **32** Summary of Profit and Loss Statement
- **33** Summary of Balance Sheet
- 34 Summary of Cash Flow Statement

Financial Highlights



Financial Statement Summary (Consolidated Profit & Loss Statement)

| Particular | FY19 | FY20 | FY21 | FY22 | FY23 |
|-------------------------------|--------|--------|--------|----------------------|--------|
| Revenue from Operations | 227.57 | 187.66 | 200.15 | <mark>3</mark> 26.30 | 384.74 |
| Total Income | 228.57 | 193.90 | 207.93 | <mark>332.</mark> 36 | 389.59 |
| Total operating expense | 175.07 | 159.85 | 164.65 | 286.27 | 350.80 |
| EBITDA | 54.5 | 34.05 | 43.27 | 46.09 | 38.79 |
| EBITDA margin % | 23.95% | 18.14% | 21.62% | 14.13% | 10.08% |
| Interest Cost | 2.77 | 2.03 | 2.40 | 3.89 | 10.58 |
| Depreciation and amortisation | 4.51 | 6.16 | 6.83 | 8.06 | 17.61 |
| Profit Before Taxes | 47.22 | 25.85 | 34.04 | 34.14 | 10.60 |
| Profit After Taxes | 46.14 | 31.46 | 32.58 | 21.34 | 6.93 |

Financial Statement Summary (Consolidated Balance Sheet)

| Particular | FY19 | FY20 | FY21 | FY22 | FY23 |
|-------------------------|--------|--------|--------|-----------------------|--------|
| Shareholders Fund | 115.78 | 144.88 | 173.18 | 1 <mark>9</mark> 3.62 | 198.25 |
| Non-Current Liabilities | 19.53 | 20.22 | 21.85 | <mark>63</mark> .01 | 70.27 |
| Current Liabilities | 52.96 | 46.78 | 68.67 | 127.16 | 132.46 |
| Total | 188.27 | 211.88 | 263.71 | 383.79 | 400.98 |
| Non-Current Assets | 101.63 | 112.48 | 148.56 | 258.10 | 263.70 |
| Current Assets | 86.64 | 99.40 | 115.15 | 125.70 | 137.28 |
| Total | 188.27 | 211.88 | 263.71 | 383.79 | 400.98 |

Financial Statement Summary (Consolidated Cash Flow Statement)

| Particular | FY19 | FY20 | FY21 | FY22 | FY23 |
|--|---------|---------|---------|-----------------------|--------|
| Cash flow from operating Activities | 20.85 | 27 | 32.25 | <mark>5</mark> 1.13 | 29.88 |
| Cash flow from Investing Activities | (12.69) | (16.84) | (39.66) | - <mark>98</mark> .28 | -20.56 |
| Cash flow from Financing Activities | (8.13) | (5.66) | 3.02 | <mark>45.4</mark> 8 | -9.99 |
| Net Increase/Decrease in cash and cash Equivalents | 0.03 | 4.50 | (4.39) | -1.67 | -0.67 |
| Cash and Cash equivalents at the beginning of year | 3.78 | 3.82 | 8.31 | 3.92 | 2.25 |
| Cash and Cash equivalents at the end of year | 3.81 | 8.31 | 3.92 | 2.25 | 1.58 |



Get in Touch

>

Mr. Omkar Mhamunkar Company Secretary and Compliance

Officer

DMCC Speciality Chemicals Limited omhamunkar@dmcc.com

Mr. Abhishek Mehra Investor Relations Advisor +91 9558814500

> TIL Advisors Private Limited abhishek@theinvestmentlab.in