







Safe Harbor



This presentation and the accompanying slides (the "Presentation"), which have been prepared by Shree Pushkar Chemicals & Fertilisers Limited Limited (the "Company"), have been prepared solely for information purposes and do not constitute any offer, recommendation or invitation to purchase or subscribe for any securities, and shall not form the basis or be relied on in connection with any contract or binding commitment whatsoever. No offering of securities of the Company will be made except by means of a statutory offering document containing detailed information about the Company.

This Presentation has been prepared by the Company based on information and data which the Company considers reliable, but the Company makes no representation or warranty, express or implied, whatsoever, and no reliance shall be placed on, the truth, accuracy, completeness, fairness and reasonableness of the contents of this Presentation. This Presentation may not be all inclusive and may not contain all of the information that you may consider material. Any liability in respect of the contents of, or any omission from, this Presentation is expressly excluded.


This presentation contains certain forward looking statements concerning the Company's future business prospects and business profitability, which are subject to a number of risks and uncertainties and the actual results could materially differ from those in such forward looking statements. The risks and uncertainties relating to these statements include, but are not limited to, risks and uncertainties regarding fluctuations in earnings, our ability to manage growth, competition (both domestic and international), economic growth in India and abroad, ability to attract and retain highly skilled professionals, time and cost over runs on contracts, our ability to manage our international operations, government policies and actions regulations, interest and other fiscal costs generally prevailing in the economy. The company does not undertake to make any announcement in case any of these forward looking statements become materially incorrect in future or update any forward looking statements made from time to time by or on behalf of the company.

Q3FY17 Highlights









Consistently Improving Performance

- Dyestuff contribution of 10% in revenue
- Robust revenue growth in Dye Intermediates

Better operating leverage

Improved Product Mix

Performance in Line

 Lower Tax provisioning in base quarter due to capitalization of Dyestuff Plant

Strong Dyestuff performance continues

9M FY17 Segmental Highlights



- Steady increase in contribution from Dyestuff segment to our revenues
- Acid Complex Division had higher captive utilization

Dye Intermediates

18% Volume growth

38% Revenue growth

Cattle Feed

-10% Volume degrowth

-7% Revenue degrowth

Acid Complex

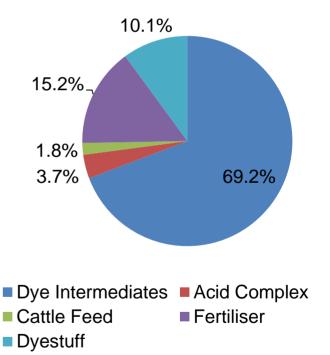
35% Revenue degrowth

Fertiliser

40% Volume growth

24% Revenue growth

Revenue Break up 9MFY17



^{*}Volumes represent production volumes

Financial Highlights



Particulars (Rs. In Crs)	Q3FY17	Q3FY16	Y-o-Y	Q2FY17	Q-o-Q	9MFY17	9MFY16	Y-o-Y
Net Sales	75.65	49.61		80.37		219.27	170.02	
Other Income	0.83	1.00		0.78		2.78	1.94	
Total Revenue from Operations	76.48	50.61	51.1%	81.15	-5.8%	222.05	171.96	29.1%
Cost of Material Consumed	50.38	34.08		52.22		146.18	118.87	
Employee Expenses	3.44	2.67		3.60		9.82	7.64	
Other Expenses	9.81	6.42		9.45		26.38	20.31	
EBITDA	12.84	7.44	72.5 %	15.88	-19.1%	39.67	25.13	57.9%
EBITDA (%)	16.8%	14.7%		19.6%		17.9%	14.6%	
Depreciation	1.37	0.85		1.28		3.85	2.64	
EBIT	11.48	6.59	74.2%	14.60	-21.4%	35.83	22.49	59.3%
EBIT (%)	15.0%	13.0%		18.0%		16.1%	13.1%	
Finance Cost	0.40	0.63		0.74		1.38	1.43	
Profit before Tax	11.07	5.96		13.86		34.45	21.07	
Tax	3.84	0.00		4.81		12.14	4.48	
Profit after Tax	7.23	5.96	21.4%	9.05	-20.1%	22.31	16.58	34.5%
PAT %	9.5%	11.8%		11.1%		10.0%	9.6%	


Product launches pipeline



Description	Products	Current Capacity	New Capacity/ Expansion	Status
Forward Integration	Reactive Dyes	3000 MTA (On stream in Jan 2016)	3000 MTA	Marginal Capex of ~Rs 5Cr expected by Q4FY17
Captive	H – Acid	2,400 MTA	750 MTA	Expected by Q4FY17
Consumption in Dyes Plant	Vinyl Sulphone	2,700 MTA	1000 MTA	Commissioned in May 2016
Expanding	NPK (Nitrogen, Phosphorus and Potassium)	20,000 MTA	-	Commissioned in Feb 2016
Fertiliser portfolio	Sulphate of Potash (SOP)	10,000 MTA	-	Commissioned in August 2016
To use effluents generated in SOP	Granular Calcium Chloride		6,500 MTA	Commissioned in September 2016

Our New Reactive Dyes Plant





Capacity of 3000 MTA

At Lote Parshuram, Maharashtra

New Quality Control Laboratory

Sales commenced in May 2016

Reactive Dyes... A Forward Integration



Reactive Dyes: a class of highly coloured organic substances, primarily used for dyeing textiles, for cellulosic fibers like cotton/flax & also wool that attach themselves to their substrates by a chemical reaction that forms a covalent bond between the molecule of dye and that of the fibre.

New Manufacturing Capacity

- New Manufacturing Division for manufacture of Reactive Dyes at Lote Parshuram, Maharashtra
 - Installed capacity of 3,000 MTA
 - The plant is a Zero effluent Discharge Plant
- > To meet the captive requirement
 - 2 additional plants for Dye Intermediates
 - H-Acid, Capacity of 750 MTA expected to be commissioned by the end of FY17
 - Additional Vinyl Sulphone, Capacity of 1000 MTA commissioned in May 16



Reactive Dyes	In-house Inputs
Black	Vinyl Sulphone + H- Acid
Red	Gamma Acid + Vinyl Sulphone + H- Acid
Yellow	K- Acid + Meta Ureido Aniline + Vinyl Sulphone + H- Acid

One Stop Shop for Dyestuff Manufacturers catering to Textile Sector

Fertiliser - NPK



- NPK fertilizer is primarily composed of three main elements: Nitrogen (N), Phosphorus (P), and Potassium (K)
- Company has received a license for manufacture of Mixed Fertilizer NPK in the state of Maharashtra
- Sold under Marketing tie-up with DCM Shriram
- Launched under the brand 'Shriram Urja Mix' in the state of Maharashtra
- Commenced operations of NPK under its existing Fertiliser Division



NPK

Capacity
20,000 MTA
launched
on February 2016

Fertiliser - Sulphate Of Potash (SOP)



- As Fertiliser
 - SOP is a preferred form of potassium in saline or sodic soil conditions and where irrigation water may have high chloride levels
- Commercial Production at SOP plant commenced in the end of September 2016
 - Commissioned on 1st August, 2016
- Continuing Zero Waste status
 - Commissioned a Granular Calcium Chloride plant with capacity 6500
 MTA. Commercial Production commenced in February 2017
 - Calcium Chloride is designed for snow removal and deicing operations
 - To utilize HCL generated in SOP

SOP

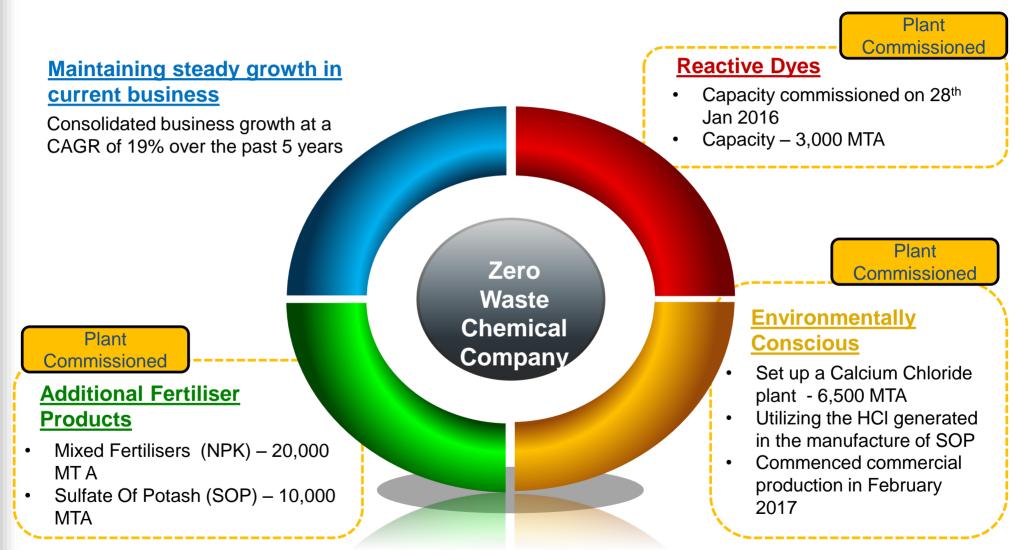
Capacity
10,000 MTA
Commercial
Production started
in September, 2016





Future Growth Indicators





"Continue the Zero Waste status"

Utilization of IPO Proceeds



Particulars (Rs Crs)	Objects of the issue as per prospectus	Total Spent/Utilisation upto December 31 th 2016	Amount Pending Utilisation
Acquisition of Existing Factory at B-97, Lote Parshuram	2.29	2.29	-
Construction of Godown at unit II	2.38	2.38	-
Amount Spent for setting up the facilities at B-97, Lote Parshuram for Dyes & Allied Products	41.59	40.70	0.89
Setting Up the ETP at Existing Unit I	4.88	3.39	1.49
Preliminary & Pre-operative expenses / Issue Expenses	7.00	5.51	1.49
General Corporate	4.00	1.68	2.32
Total	62.14	55.95	6.19

All the unspent Amount are kept with Bank in Fixed Deposit Accounts







The Chemistry Behind Colours



India's largest manufacturer of K Acid

Established in 1993 as a Chemical Trading company

Single location plant at Lote Parshuram

Products across Dyes, Dye Intermediates, Acid Complex, Cattle Feed Supplement & Fertilizers

Marketing through +300 dealers across Maharashtra, Gujarat and Karnataka

Exports to world's leading dye manufacturers such as Archroma and Bezema

Moving up the product value chain with manufacturing of Dyes

2 Key Marketing tie - up's for Cattle Feed & Soil Conditioner

Key Milestones





Single Location Plants in Lote Parshuram, Maharashtra





Unit 1 – Dye Intermediates



Sulphuric Acid Plant



Unit 2- Granulation Plant



New Quality Testing Lab for Dyes



New Reactive Dyes Plant Unit 3



Only manufacturing unit with a basket of Dye-intermediates "One Stop Shop for Dye Manufacturers"

Key Management



Punit Makharia
Chairman & Managing Director
A first generation entrepreneur,
he holds a Bachelors in
Commerce with a rich business
experience of over 2 decades in

dealing with chemical and dyes

intermediates



Gautam Makharia Managing Director

With and BE in Electronics and an MBA(Finance), his experience spans across GE, P & G, Barclays, BARC



Ratan Jha CFO

CA with experience in accountancy and taxation



Dilip Shah

GM – Export Import

Has 27 years of experience in the field of Import and Export



R Purohit
GM Marketing–Fertilizer

20+ years of experience in strategic planning, marketing/ business development



S N Sengupta Associate Director

A chemical engineer wiith experience of 33 years in project financing and techno economic feasibility studies of industrial projects



Rajkumar Sahani VP - Projects

A chemical Engineer with over 42 years of experience in setting up various chemical plants and has worked with R.C. Fertilisers Private Limited



Mahendra Kavadia GM of Unit I

Over 28 years of experience in the field of dyes, chemicals and fertilisers



R M Tiwari GM of Unit II

29 years of experience in manufacturing of fertilizers



Dolekar GM of Unit III

With an B. Tech in Dyes & Pigments, he has over 20+ years of experience in the manufacture of Dyes



Satish Chavan Company Secretary

With experience of over 2 years he is a CS with BCom and Bachelors in Law qualifications

Business Overview

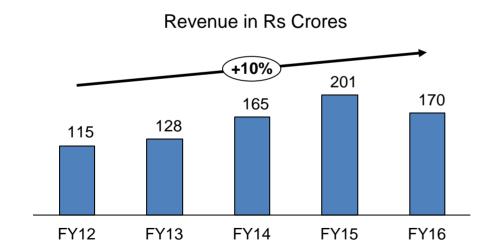


% of 9MFY1 Revenue	7 Business Verticals	Details	Products	Industries
69%	Dye Intermediates	Products manufactured from organic chemicals and are further processed to obtain dyestuff	Gamma Acid, K- Acid, R-Salt, Vinyl Sulphone, Meta Ureido Aniline and H- Acid	Manufacturers of Synthetic Dyes
4%	Acid Complex	Active sulphonating agents	Sulphuric Acid, Oleum and Chloro Sulphonic Acid (CSA)	An acid reagent typically used for Sulphonation reaction
2%	Cattle Feed Supplement	Mainly used as a dietary supplement in animal feed products	Di- Calcium Phosphate (DCP)	Used by Cattle & Poultry Feed manufacturers
15%	Fertilisers	Phosphatic fertiliser & a fertiliser used to the improve the soils quality and for improving / Building soil	Single Super Phosphate (SSP) Soil Conditioner, Nitrogen Phosphorus Potassium (NPK), Sulphate Of Potash (SOP)	Agriculture
10%	Dyestuff	Commenced commercial production in May 2016	Reactive Black, Reactive Red, Reactive Yellow	Used for Dying of Textile / Yarns commonly cellulosic material

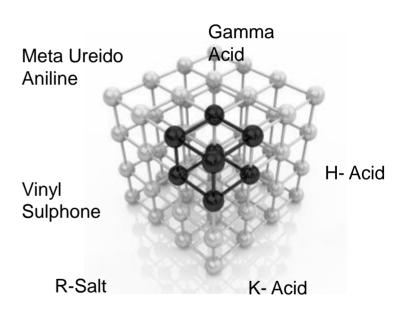
Dye Intermediates



- One of the few manufactures of wide range of dye intermediates in India with zero waste
- State of art integrated manufacturing facilities located at Lote Parshuram, Maharashtra
- ➤ Total Capacity of 8,236 MTA
- Amongst India`s large manufacturers of K-Acid
- > End Use in manufacturing of Dyes for Textile Industry



Product offerings for Dyestuff Manufacturers



One Stop Shop for Dyestuff Manufacturers

Dye Intermediates

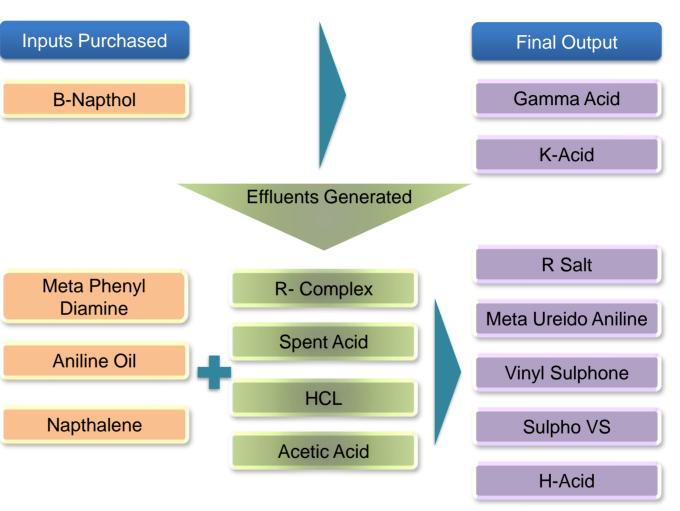


2001 - 2006

- Production of Gamma Acid and K – Acid
- Lower cost efficiencies due to Effluents generated

2006 - till date

- Creating a Waste to Wealth manufacturing model with smart use of Effluents to create new products
- Now offer a basket of Dye Intermediates with best cost efficiency
- Current Product basket cater to~80% of dye stuff industry



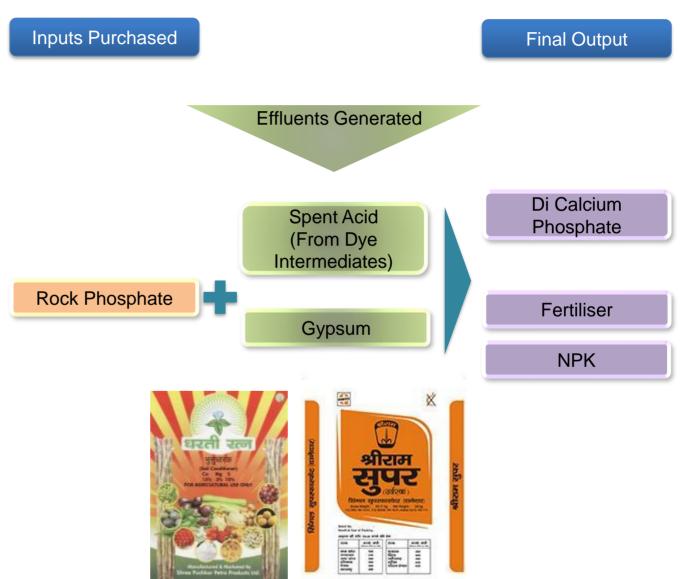
Increased product basket from 2 to 7

Evolution Towards Cattle Feed and Fertiliser



2007 - till date

- Exclusive marketing arrangement with Shriram Chemical & Fertilizers for Single Super Phosphate in Maharashtra and Karnataka
- Tie-up with Shivam Chemicals for marketing of Di-Calcium Phosphate in Karnataka
- Launched its own soil conditioner brand 'Dharti Ratna' in Western Maharashtra



Evolution Towards Acid Complex and Power

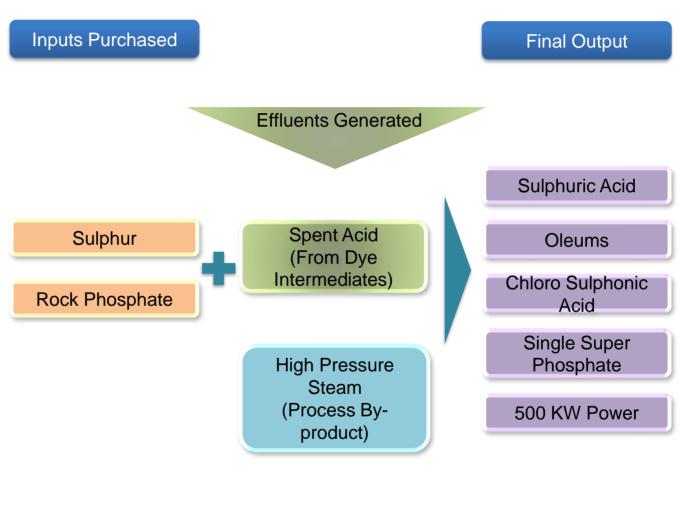


2009 - till date

- Sulphuric acid is a major raw material in solphonation in all chemical industry and phosphoric acid industry
- Capacity of 40,000 MTA
- Excess Spent Acid from Dye Intermediates division used for

High Pressure steam

- Used to generate 500 KW Power at zero direct cost for Captive Consumption
- Rest converted to low pressure steam for internal consumption



Client Profile



Domestic Clients

















International Clients





Own Brand



- > Exclusive marketing arrangement with DCM Shriram Chemical & Fertilizers for Single Super Phosphate in Maharashtra and Karnataka
- ➤ Tie-up with Shivam Chemicals for marketing of **Di-Calcium Phosphate in Karnataka**
- ➤ Launched its own soil conditioner brand 'Dharti Ratna' in Western Maharashtra

Key Strengths



Zero Waste

Recycle of Effluents to generate new products

Internal Power Generation

Use of High Pressure Steam generated from Acid Plant for Power Generation and Internal Consumption

Cost Efficiencies

Led by Backward Integration of Raw Material manufacturing

Own logistics Fleet

For smooth transportation of raw material and products to Clients

Low Financial Leverage

A Zero Debt Company with Debt to Equity nearly NIL

Single Location Plant

All Facilities within MIDC, Lote Parshuram, Maharashtra

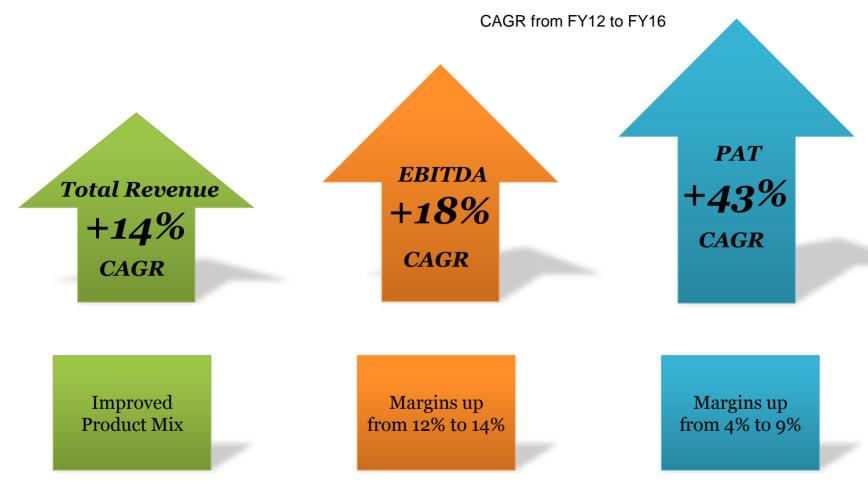






Strong Financial Performance

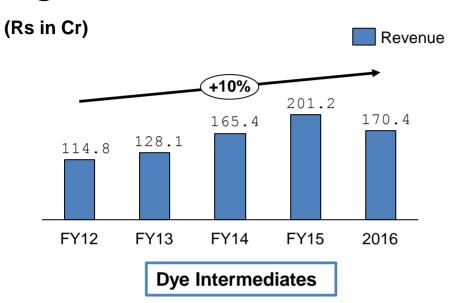


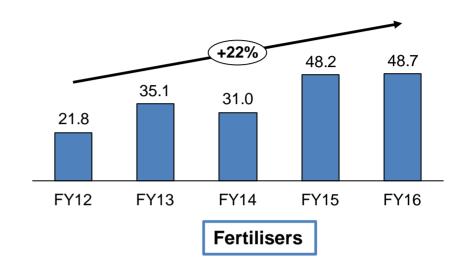


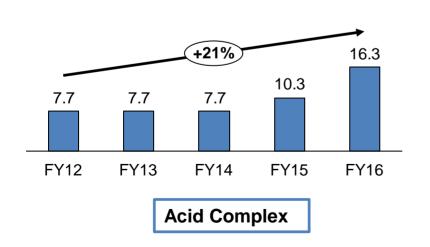
Along with a strong Balance Sheet

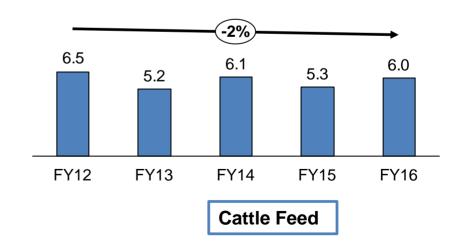
Segmental Performance





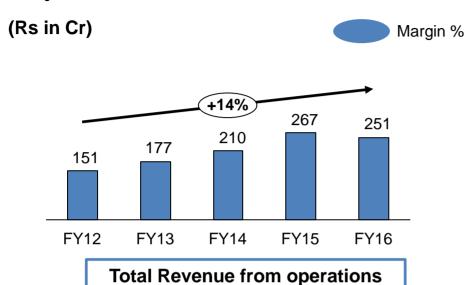


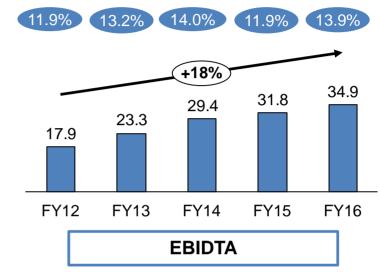


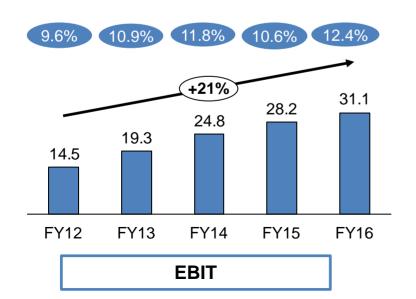


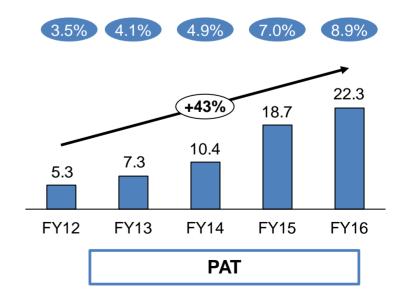
Key Financial Parameters





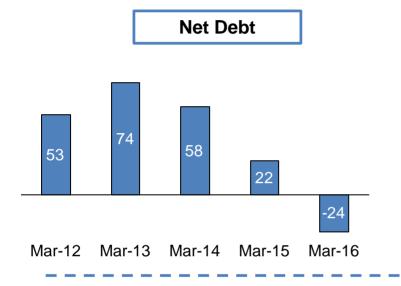


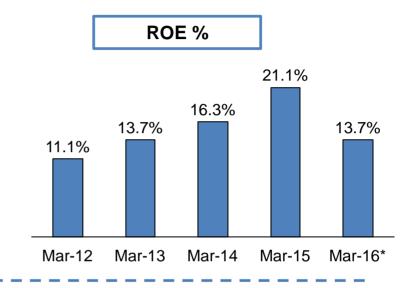


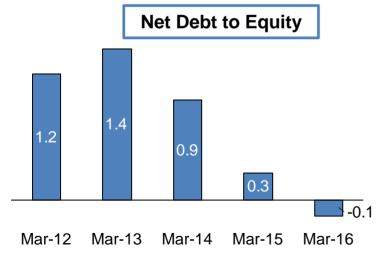


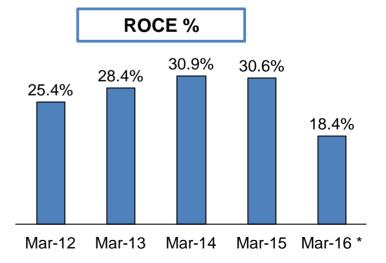
Key Financial Parameters

(Rs in Cr)









^{*} Lower return ratios led by increase in Shareholder Capital post IPO

Historical Profit & Loss



Particulars (Rs. In Crs)	FY16	FY15	FY14	FY13	FY12
Total Revenue	248.70	266.52	210.09	175.98	150.71
Other Income	2.54	0.29	0.28	0.59	0.26
Total Revenue from Operations	251.24	266.81	210.37	176.57	150.97
Raw Material	175.29	195.46	150.58	129.88	116.39
Employee Expenses	10.17	9.11	7.97	4.79	3.76
Other Expenses	30.87	30.41	22.42	18.56	12.91
EBITDA	34.91	31.84	29.40	23.34	17.91
EBITDA %	13.9%	11.9%	14%	13%	12%
Depreciation	3.80	3.62	4.64	4.05	3.39
EBIT	31.11	28.22	24.76	19.29	14.52
EBIT (%)	12.4%	10.6%	11.8%	10.9%	9.6%
Finance Cost	1.97	5.42	10.62	10.28	7.28
Profit before Tax	29.13	22.80	14.14	9.01	7.24
Tax	6.84	4.15	3.75	1.73	1.93
Profit after Tax	22.29	18.65	10.39	7.28	5.31
PAT %	8.9%	7.0%	4.9%	4.1%	3.5%

Balance Sheet



Liabilities (Rs in Crs)	Sept-16	Mar-16
Shareholders Fund	178.21	163.13
Share Capital	30.22	30.22
Reserves & Surplus	147.99	132.91
Total Non Current Liabilities	7.46	5.73
Long Term Borrowings	0.19	0.08
Deferred tax liabilities	6.88	5.37
Other Non-Current Liabilities	0.14	0.12
Long term provisions	0.26	0.16
Total Current Liabilities	53.16	53.02
Short Term Borrowings	14.87	17.41
Trade Payables	16.50	21.04
Other Current Liabilities	11.59	8.54
Short term provision	10.20	6.03
TOTAL EQUITY & LIABILITIES	238.84	221.88

Assets (Rs in Crs)	Sept-16	Mar-16
Total Non Current Assets	120.11	105.93
Fixed Assets (including CWIP)	109.79	95.07
Non Current Investments	0.05	0.05
Long term loans & advances	10.27	9.81
Other Non Current Assets	0.00	1.01
Total Current Assets	118.73	115.94
Inventories	35.79	24.50
Trade Receivables	48.32	43.92
Cash & Cash Equivalents	27.84	41.77
Short Term Ioans & Advances	4.89	3.85
Other current asset	1.89	1.91
TOTAL ASSETS	238.84	221.88



For further information, please contact

Company:

Investor Relations Advisors:

Shree Pushkar Chemicals & Fertilisers Ltd

CIN: U24100MH1993PLC071376 Mr. S N Sengupta, Associate Director sengupta@shreepushkar.com

www.shreepushkar.com

Strategic Growth Advisors Pvt. Ltd.

CIN: U74140MH2010PTC204285

Ms. Ruchi Rudra/ Ms. Samantha Francis

ruchi.rudra@sgapl.net /

samantha.francis@sgapl.net

www.sgapl.net