



29th July, 2023

National Stock Exchange of India Limited Exchange Plaza, Bandra Kurla Complex, Mumbai Kind Attn: Manager, Listing Department Stock Code - SONATSOFTW

BSE Limited P.J. Towers, Dalal Street, Mumbai Kind Attn: Manager, Listing Department Stock Code - 532221

Dear Sir/Madam,

SUB: INVESTORS' PRESENTATION

Pursuant to Regulation 30 of the SEBI (Listing Obligations and Disclosure Requirements) Regulations, 2015, we are enclosing Investors' Presentation for the quarter ended 30th June, 2023.

The above said presentation is also made available on the Company's website www.sonata-software.com.

Please take the same on record.

Thanking you,

Yours faithfully, For Sonata Software Limited

Mangal Kulkarni Company Secretary, Compliance Officer and Head Legal

Encl.: As above







Sonata at a glance



We are a Modernization and a Digital Engineering company powered by our unique **PLATFORMATION™** framework.

The Company

35 YEARS

IT Solutions Provider

\$950+M

Revenue

15.3% CAGR

across 10 years

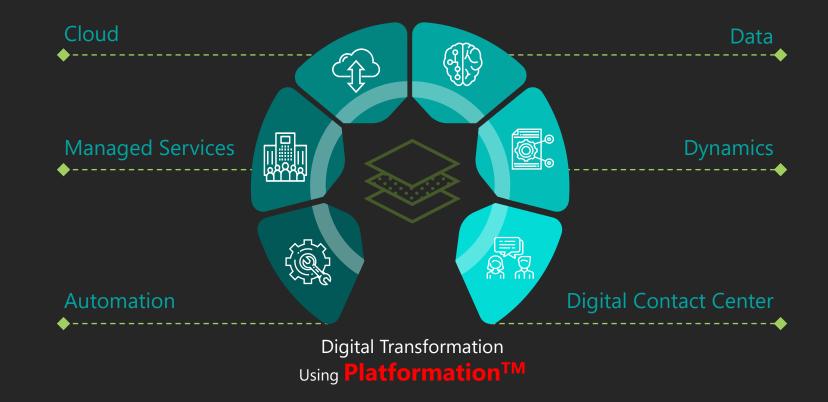
Listed (SONATSOFTW)

Market Cap \$ 1.7B

6500+ Employees

Across US, EU, Asia & ANZ Powered by *Unified Engineer Program (UEP)*

Delivering Outcome-based Modernization Services







Serving our Global clients with right Talent mix (Global & Local Talent)







Partners - 4

Key Verticals, Partners, IPs



Industries



TMT



Retail, Travel & Mfg.



BFSI



Healthcare and Life Sciences



Emerging

Ecosystem:

Partnerships Tech + Domain



Microsoft






Coogle Cloud





snowflake









Innovative IPs

LISA Chatbot (Conversational

Workbox.io (Archival)

Lightning Build



Sustainability Target: **Carbon Neutrality** by 2030

Single Use Plastic Free certified by FY 24

Aim for 100% Tier 1 suppliers on ESG compliance and training by FY 24

UNGC Signatory by FY2024

SbTi Commitment by FY4









Our Objective and Goal



Objective:

Be the fastest-growing Modernization Engineering company, powered by its unique **Platformation** framework

Goal:

Revenue of \$ 1.5B by FY 26 end @ EBITDA of early 20's



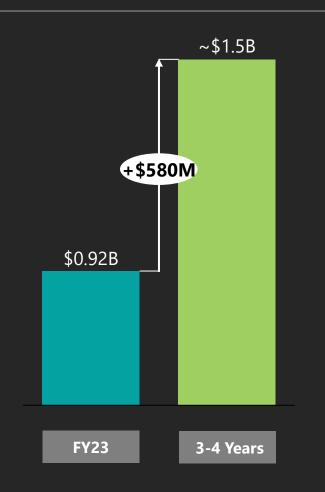
Our Performance Vision For Sonata



Revenue Growth (In \$M)



SCALE – Key Drivers





Microsoft sell-to; Dynamics

Sustain SITL momentum

Retail, Manufacturing, Travel and TMT



Invest

Sales, Large deals, BFSI, Healthcare Life Sciences and technical capabilities



Diversify

Clients: Build multiple large accounts.

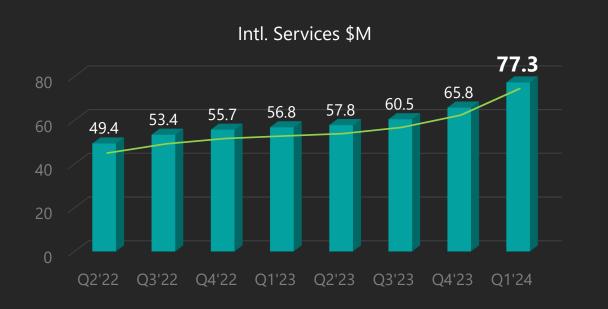
Brand: Global brand in Modernization

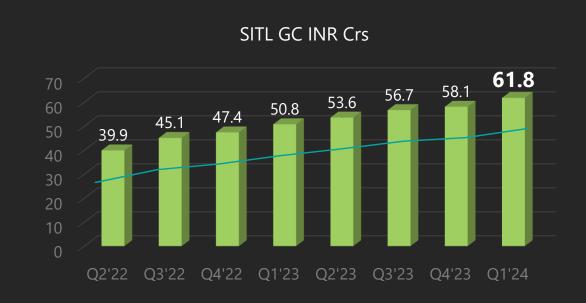






In Q1 we crossed \$300M annual run rate for the International Business







Stock Return of 99% for our Shareholders over the past 1 year



Total Return to Share Holders				
	1 Yr	5 Yrs		
Stock Price Return %**	99%	339%		
Dividend Yield# %	2%	6%		
* Till June 30, 2023				

Market Data					
NSE Symbol	SONATSOFTW				
Market Cap**	\$ 1.7B				
* 1 USD = INR 82.04	# Annualized				



Big moves are being enabled by firm incremental steps

Large Deals

M&A - Quant

BFSI & HLS launched


5 Geo NA, UK, Nordics, India, Australia

Modernization Focused GTMs

Partners ecosystem

RMD/TMT Radiation





RMD - Retail, Manufacturing & Distribution

TMT - Tech, Media & Telecom

BFSI – Banking, Financial Services & Insurance

HLS – Healthcare and Life Sciences





Large deals Wins 7 large deals in flight

Quant accelerated synergy growth.

Modernization – Cloud & Data pipeline is 40%

New invest verticals growing (HLS, BFSI). Partnerships (MS, AWS) SITL – steady GC growth





Large Deal Win#1 - ERP transformation by implementing MS Dynamics 365



Client Overview

The Client provides advanced and high-quality belting solutions for 20 different industries including global logistics, food production, fitness equipment, household appliances and energy production.



Areas in Scope

This cover ERP transformation by implementing MS Dynamics 365 across all the lines of business in 49 legal entities

- Finance
- Supply Chain Management
- Production
- Integration with 30+ distinct systems
- Application Support





Large Deals Win #2 - Build and Maintain Digital Hub to enhance customer experience and improve operational efficiency



Client Overview

The client, Europe's largest multinational leisure, travel, and tourism company, operates over 150 aircraft, 16 cruise ships, and 381 hotels.



Areas in Scope

Build and Maintain digital hub for client to enhance customer experience and improve operational efficiency.

- Cloud and Data Modernisation
- Application Modernisation
- Strategy definition and implementation of transformation programs
- E2E Delivery of business as usual
- Innovation through Sonata's Solution and Innovation hubs





...Aligned with our Partners to drive our Joint GTM Strategy



Cloud Apps Modernization	Data & Analytics	Microsoft Business Apps	Service Experience Transformation	Hyper Automation	Managed Services
Microsoft	Microsoft	Microsoft	Microsoft	Microsoft	Microsoft
aws	aws				aws
	** snowflake				
	Tamr	PEACE OF MIND, AS A SERVICE	SAP	Ui Path [™]	servicenow
	⊌ PKWARE		salesforce		
& Google Cloud	& Google Cloud	MSFT Market Place Partners	servicenow		
CORESTACK°	PATHWAY BigID				
	Qlik Q				



ii)

Microsoft Relationship – Jointly driving Customer Success





Sonata is now a Microsoft Cloud Solutions Partner

30+ Years

Microsoft Partnership

400+ Clients

Across The Globe

USA, Europe, Asia, India, Australia, Middle East

\$650+ Million

Per Annum Revenue To Microsoft

Partner for RPA Migration 100 Partner for Microsoft Fabric

2500+ Team

On Microsoft Technologies

Microsoft Cloud Solution Partner - Azure Expert MSP

Competencies.

10 Advanced Specialization in Dynamics 365, Data Analytics, Teams, CAF, M365, Azure

Joint Execution

Microsoft Fasttrack, Global Delivery, Microsoft Consulting Services Microsoft
Solutions Partner
Security

Microsoft
Microsoft
Microsoft
Microsoft
Microsoft
Microsoft
Microsoft

Microsoft

Microsoft
Solutions Partner
Modern Work

Microsoft
Solutions Partner
Data & Al

Microsoft
Solutions Partner
Business Applications

Digital & App Innovation

Catalyst Led

Sales Process

Industry Point Of View, Business Value Assessment, Envisioning Workshops, Design Thinking **Industry Clouds**

Go To Market

Healthcare, Retail, Sustainability, Manufacturing

Industry

Digital Transformation

Retail, CPG, Manufacturing, Telecom, Healthcare, Hi-tech, BFSI

Launch Partner for Microsoft Fabric

Winner

"Technology Partner of the Year - BizApps" - 2021 "Microsoft US Eagle Award"

Winner

For new D365 customers

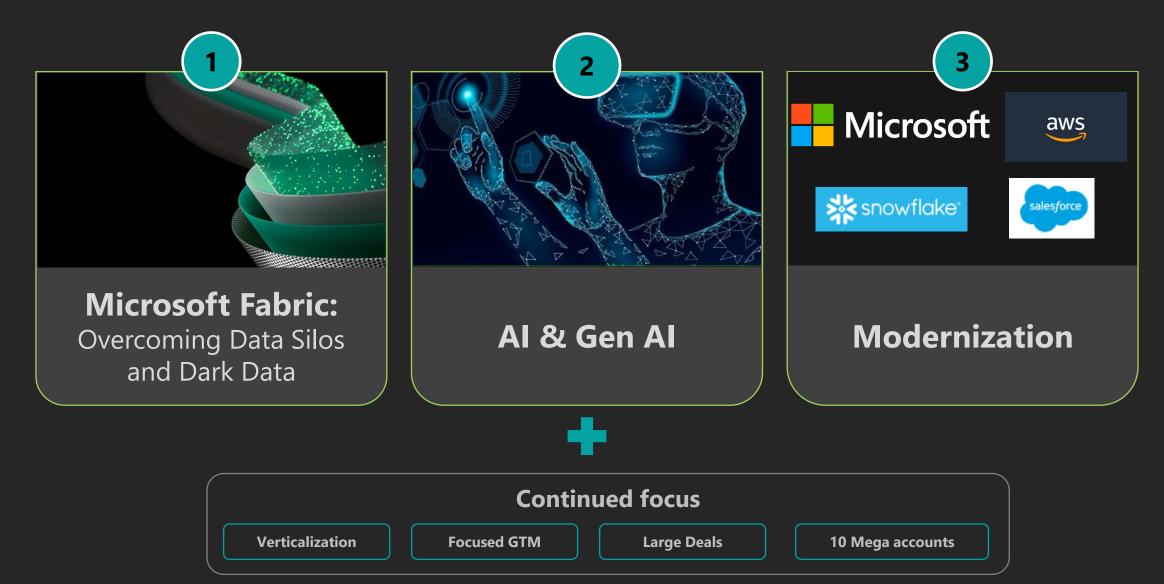
GTM with MS for D365 Modernization, SFDC Migration, RPA Migration, Fabric, Gen Al & Contact Center Migrations





What are the key bets we are making for the future?







di)

Sonata is the only Indian SI launch partner for MS Fabric



Sonata Advantage

- 1) Early Mover with Microsoft.
- 2) Implemented the solution within Sonata for trial/testing.
- 3) Strong relationships with CVP, Data @ Microsoft

Prelaunch product right now. Formal launch in Nov' 2023



40+ customers in 6-7 weeks

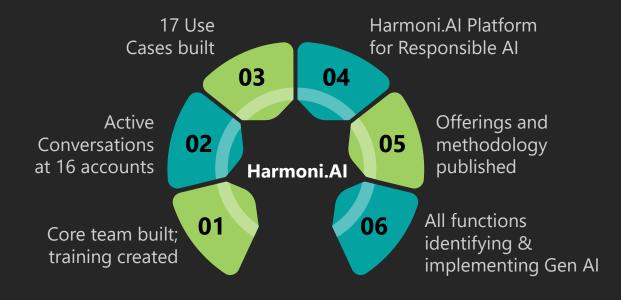
300 Engineers



Sonata's Responsible-first AI offering for Enterprise scale – Harmoni.AI







'Responsible by design' approach. Initial use cases:

- Process (regulatory, clinical trials)
- Contact Center cross-sell and upsell
- Productivity of engineer, support teams

Reaching ~ \$ 60B TAM

Gen AI is expected to achieve ~ 30% share of overall AI market by 2025



Success Stories (1/2)... Leveraging cutting edge LLMs



Client Overview

Industry Technology

Revenue > \$190 B

Fortune 25

Employees > 220,000

The Pressure Points

- Accelerate the ability to bring new products and features to the market
- High quality Right first time in a complex engineering ecosystem

Solutions

• **EPICS** (Engineering Pipeline Infrastructure and Cloud Services) BOT helps Client Dataverse Engineering teams to get info on several technical topics like how to access or provision VMs.

Results

- Integrate BOT with Azure OpenAl.
- A centralized index of around 14000 wiki articles is being created using Azure Cognitive Search



Success Stories (2/2)... Unique Customer Identification using AI/ML



Client Overview

Industry Fintech

Revenue \$5.5 B

Fortune 500

Presence +180

The Pressure Points

- Limited ability to recognise customers – fragmented data across channels
- Risk and Compliance decisioning not optimized due to lack of single customer view
- Increasing cost of verification due to volume of transaction and duplication

Solutions

- Developed modern using Al/ML to create One consistent customer profile and customer identification process f
- Developed master platform stores and manages all customer records, profile data, and IDs across the enterprise
- Integrating business and transactional systems with Master Party to create a customer 360 view across the enterprise

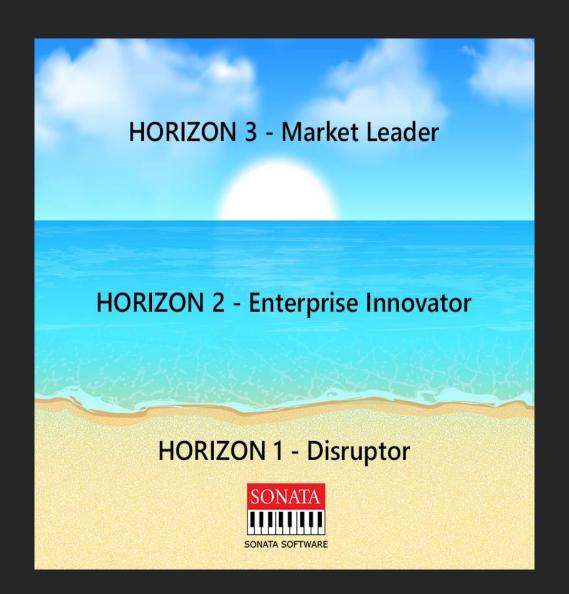
Results

- 50% reduction in customer complaints
- 75% decrease in transaction time that required KYC and AML checks
- 100% Infrastructure availability and on AWS cloud platform
- Identified and merged close to 15% (around **200** million) of customer profiles



Key Recognitions!









Key Partnerships unlocked!



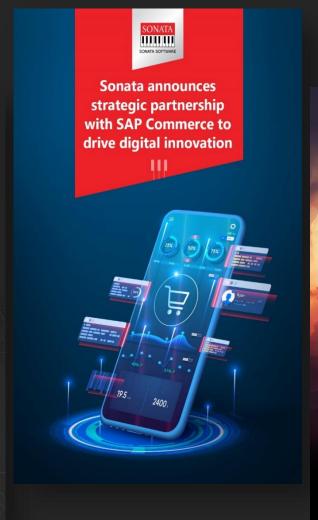


Sonata achieves
Amazon Service Delivery
designations for
Amazon EKS and
Amazon DynamoDB.

Ш











People – Strength Of Sonata













Financial Management



1

-2

3

4

High Revenue growth with Industry Leading margins

Strong Cash Position & Balance Sheet

Superlative returns for Shareholders

Sound Capital Allocation

Focus on high revenue rate realization and high margins business

Very strong positive cash generation and cash position

Industry leading ROCE and ROE & Bonus share issue

Sound capital allocation

EPS : ₹33*# / **Share**

Liquidity of ~ ₹800+Crs **ROCE** > ~35%#

Dividend : ₹15.75* / share

#Trailing 12 months

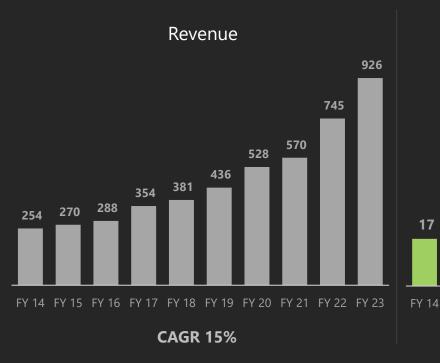
*Bonus issue 1:3, record date - Sep 10, 2022

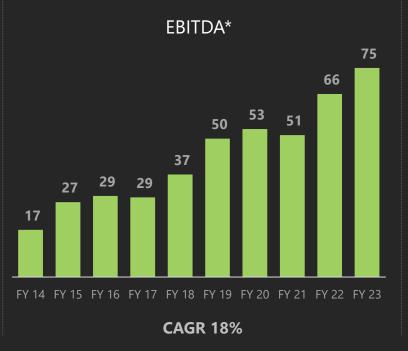


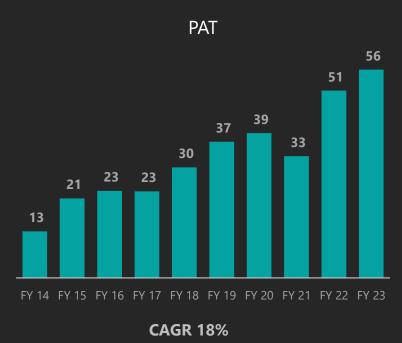
Consistent Growth over last 10 years



Consolidated Revenue & profitability (\$Mn)







Predictable and resilient growth trajectory

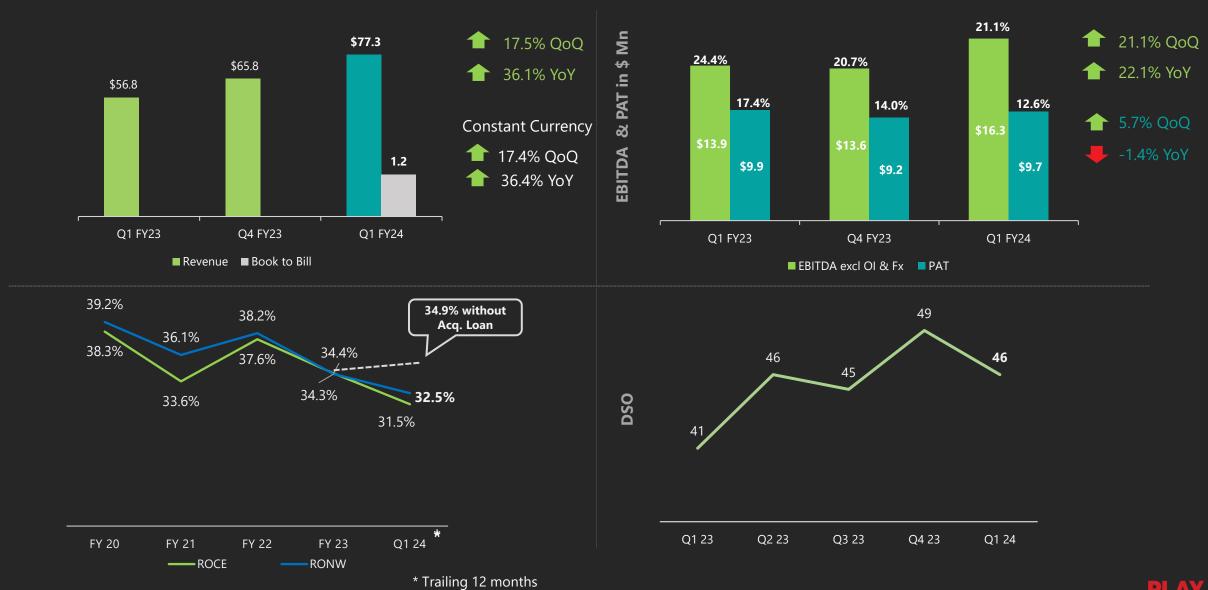
*Before OI and FX



Financial Performance of International Services – Q1 FY24



Industry leading QoQ growth in Revenue and EBIDTA; Process improvements result in Collection rigour

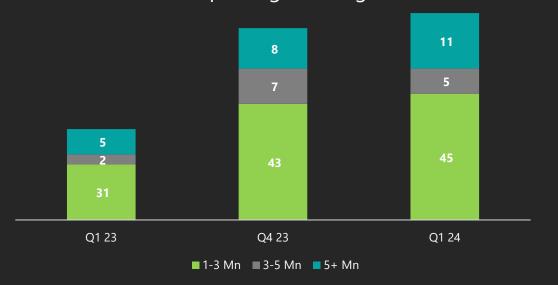


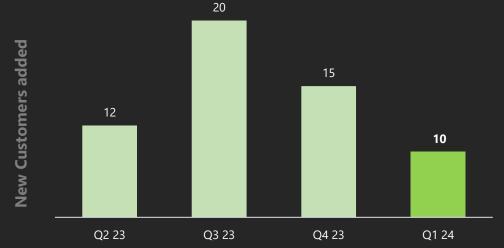


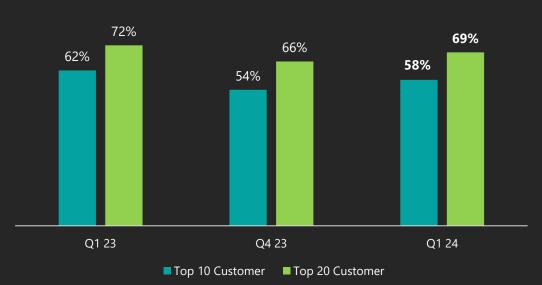
International Business: Revenue Drivers

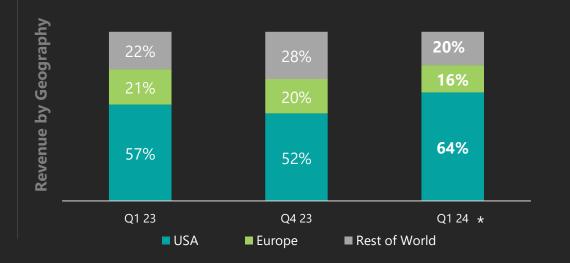


Profile of Customer improving, with higher share from our focussed market -US









Q4 23 is for 21 days while Q1 24 is for full quarter of Quant Revenue

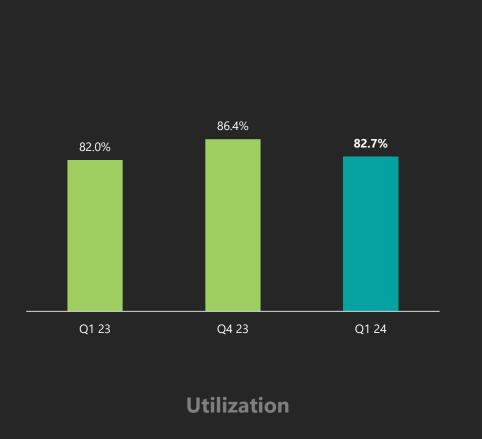


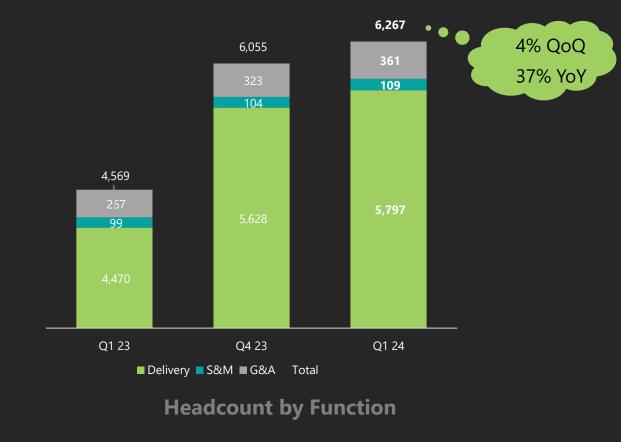


International Business: Operational Performance



Performance has been based on significant scale up of Team Sonata





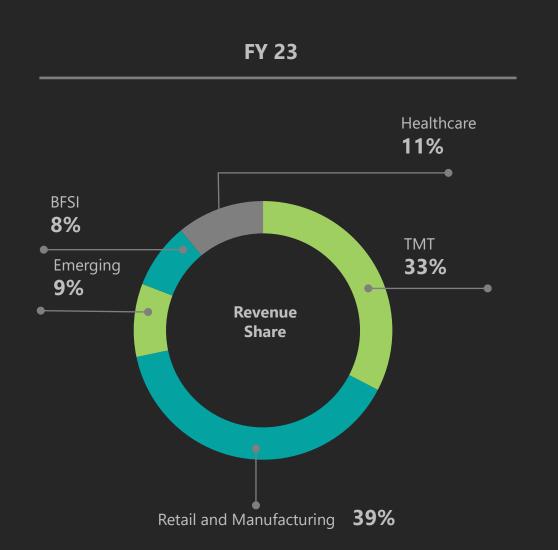


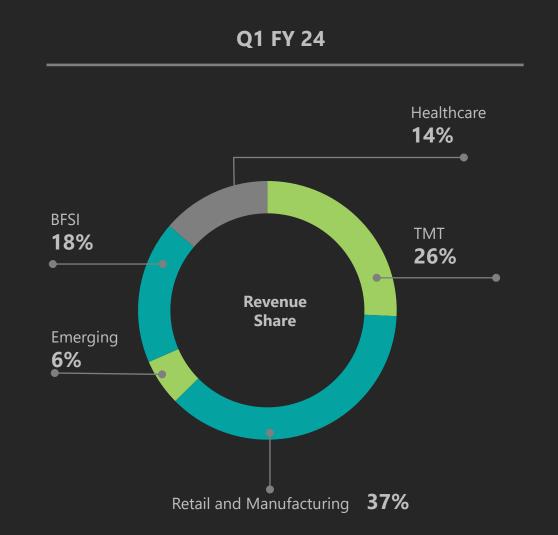


International Business: Revenue by Verticals Mix



Invest verticals: Healthcare & BFSI have grown according to our strategy





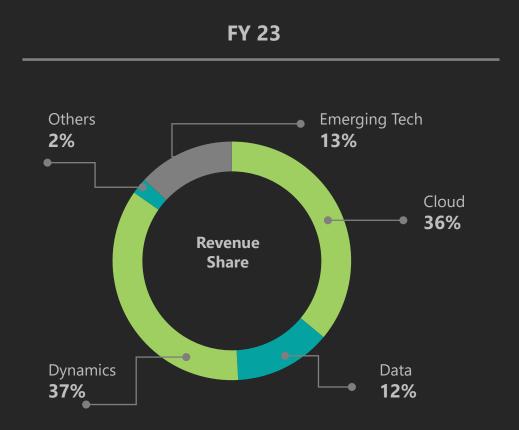


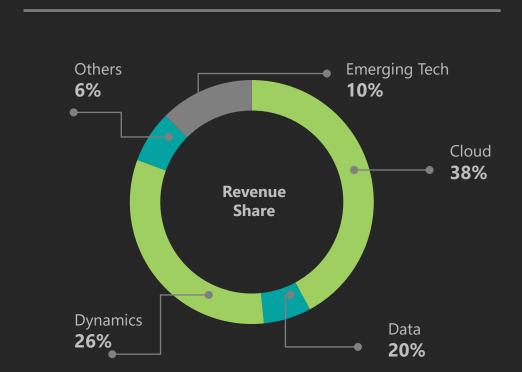


International Business: Revenue by Top GTMs



Significant growth in Cloud and Data as revenue increase by more than 50%





Q1 FY 24

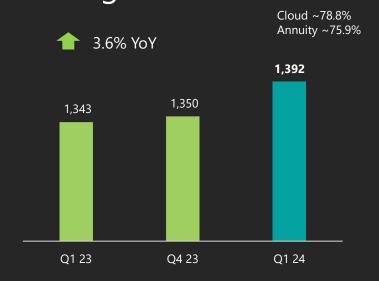


Revenue (INR crs)

Domestic Business: Delivering consistently strong Growth with Industry leading ROCE

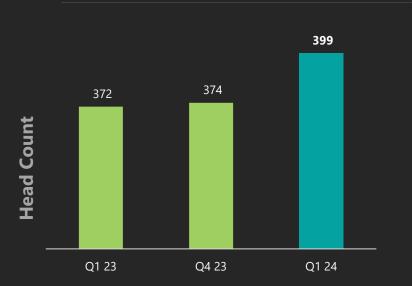
• EBITDA 28.2% YOY

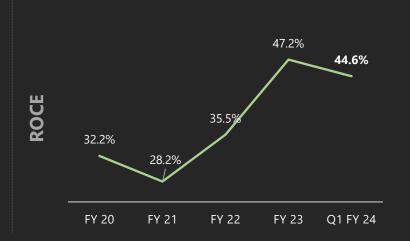


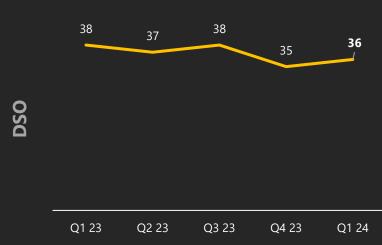















SONATA SOFTWARE

The fastest growing firm in IT Services in the next 3-4 years



Thank You



