

Ref. No.: AUSFB/SEC/2023-24/215

Date: October 29, 2023

To,

National Stock Exchange of India Ltd.	BSE Limited
Exchange Plaza, C-1, Block G,	Phiroze Jeejeebhoy Towers,
Bandra Kurla Complex,	Dalal Street,
Bandra (East), Mumbai 400051,	Mumbai 400001,
Maharashtra.	Maharashtra.

Dear Sir/Madam,

NSE Symbol: AUBANK

Sub: Presentation to investors on Amalgamation of Fincare Small Finance Bank Limited into and with AU Small Finance Bank Limited

Scrip Code: 540611, 958400, 974093, 974094 & 974095

Ref: Regulation 30 of the SEBI (Listing Obligations and Disclosure Requirements) Regulations, 2015

In continuation to our letter dated October 29, 2023 informing about Board of Directors' approval of Scheme of Amalgamation by AU Small Finance Bank Limited for the Amalgamation of Fincare Small Finance Bank Limited ("Transferor Company") into and with AU Small Finance Bank Limited ("Transferee Company") subject to approval of shareholders, RBI & CCI at its meeting held today on October 29, 2023, we submit herewith the Presentation on the same.

The Presentation may also be accessed on the website of the Bank at the link: https://www.aubank.in/investors/quarterly-reports.

This is for your information and records.

Thanking You,

Yours faithfully,

For AU SMALL FINANCE BANK LIMITED

Manmohan Parnami Company Secretary and Compliance Officer Membership No.: F9999

investorrelations@aubank.in

Encl: As above

Registered Office

AU SMALL FINANCE BANK LIMITED 19-A Dhuleshwar Garden, Ajmer Road, Jaipur- 302001, Rajasthan, India

Phone: +91 141 4110060/61, Fax: +91 141 4110090

CIN: L36911RJ1996PLC011381





Investor Presentation

AU Small Finance Bank and Fincare Small Finance Bank Merger

29 Oct 2023

Disclaimer

This presentation has been prepared by AU SMALL FINANCE BANK LIMITED (the "Bank") solely for information purposes, without regard to any specific objectives, financial situations or informational needs of any particular person. All information contained has been prepared solely by the Bank. No information contained herein has been independently verified by anyone else. This presentation may not be copied, distributed, redistributed or disseminated, directly or indirectly, in any manner.

This presentation does not constitute an offer or invitation, directly or indirectly, to purchase or subscribe for any securities of the Bank by any person in any jurisdiction, including India and the United States. No part of it should form the basis of or be relied upon in connection with any investment decision or any contract or commitment to purchase or subscribe for any securities. Any person placing reliance on the information contained in this presentation or any other communication by the Bank does so at his or her own risk and the Bank shall not be liable for any loss or damage caused pursuant to any act or omission based on or in reliance upon the information contained herein. No representation or warranty, express or implied, is made as to, and no reliance should be placed on, the fairness, accuracy, completeness or correctness of the information or opinions contained in this presentation. Such information and opinions are in all events not current after the date of this presentation. Further, past performance is not necessarily indicative of future results.

This presentation is not a complete description of the Bank. This presentation may contain statements that constitute forward-looking statements. All forward looking statements are subject to risks, uncertainties and assumptions that could cause actual results to differ materially from those contemplated by the relevant forward-looking statement. Important factors that could cause actual results to differ materially include, among others, future changes or developments in the Bank's business, its competitive environment and political, economic, legal and social conditions. Given these risks, uncertainties and other factors, viewers of this presentation are cautioned not to place undue reliance on these forward-looking statements. The Bank disclaims any obligation to update these forward-looking statements to reflect future events or developments.

Except as otherwise noted, all of the information contained herein is indicative and is based on management information, current plans and estimates in the form as it has been disclosed in this presentation. Any opinion, estimate or projection herein constitutes a judgment as of the date of this presentation and there can be no assurance that future results or events will be consistent with any such opinion, estimate or projection. The Bank may alter, modify or otherwise change in any manner the content of this presentation, without obligation to notify any person of such change or changes. The accuracy of this presentation is not guaranteed, it may be incomplete or condensed and it may not contain all material information concerning the Bank.

This presentation is not intended to be an offer document or a prospectus under the Companies Act, 2013 and Rules made thereafter, as amended, the Securities and Exchange Board of India (Issue of Capital and Disclosure Requirements) Regulations, 2009, as amended or any other applicable law.

Figures for the previous period / year have been regrouped wherever necessary to conform to the current period's / year's presentation. Total in some columns / rows may not agree due to rounding off.

Note: All financial numbers in the presentation are from Audited Financials or Limited Reviewed financials or based on Management estimates.





Table of Contents







Transaction Overview (1/2)

Transaction Summary

- Fincare Small Finance Bank ("Fincare SFB") to merge into AU Small Finance Bank ("AU SFB"), through RBI administered scheme of amalgamation under Section 44A of the Banking Regulation Act, 1949
- ☐ Merger to be effected through a share swap transaction:
 - Shareholders of Fincare SFB to receive 579 shares in AU SFB for every 2,000 shares held in Fincare SFB
 - Post transaction, existing shareholders of Fincare SFB shall hold ~9.9% in AU SFB
- Transaction completion is subject to:
 - Shareholders approval (for both Fincare SFB and AU SFB)
 - Regulatory approvals by RBI and CCI
 - Capital infusion of ₹ 700 Cr by promoters of Fincare SFB
- All Fincare SFB customers to have seamless integration into the AU SFB and benefit from a wider product and service offering
- All Fincare SFB employees to be onboarded as part of AU SFB Family post merger
 - MD & CEO of Fincare SFB to be designated Dy CEO of AU SFB post merger
 - Divya Sehgal, a current director of Fincare SFB's board will be joining the AU SFB's Board
 - Aon is onboarded to bring best global HR best practices for people integration





Transaction Overview (2/2)

Highlights of Fincare SFB (Sep'23)

- ☐ Leading digital first small finance bank with focus on underbanked customers and a diverse suite of deposit & asset products
- □ ~54 Lacs customers with ~93.6% of Microfinance loans located in rural areas
- Total Deposits of ₹ 9,453 Cr of which 79% are retail
- □ Gross Advances of ₹ 10,541 Cr consisting of Microfinance (54%), Micro Business Loans (MBL) (19%), Affordable Housing Loans (14%) and Gold Loans (10%)
- Network of 1,292 banking outlets across 23 states & union territories, with strong presence in South India
- Dedicated team of 14,867 employees
- ☐ Long term credit rating: ICRA A; Positive and CARE A; Stable

Proforma Business and Financial Metrics

- On proforma basis, merged entity shall have:
 - 2,334 Touchpoints, ~ 98 Lacs Customers, ~ 43,000 Employees
 - Combined Balance Sheet size of ₹ 1.1 Lacs Cr+ as on Sep 2023 on proforma basis
- ☐ Transaction is accretive on all key financial metrics on a proforma* basis: EPS, BVPS, RoA





Key Strategic Rationale



Complementary branch footprint building a truly pan India Small Finance Bank



Diversification of portfolio with access to rural and financial inclusion focused Microfinance business



Significant opportunity to expand deposit and asset franchise in South India



Shared values, common regulatory regime and experienced team providing deep domain expertise



Compelling synergy potential especially in deposits, technology and scale driven efficiencies over time





Complementary branch footprint...

Wider coverage and deeper presence

Touchpoints	AU	Fincare	Proforma
North	17%	7 %	12%
West	64%	20%	40%
South	2%	49%	28%
East	1%	16%	9%
Central	15%	8%	11%
Total	1,042	1,292	2,334

Branch density complementary in key states

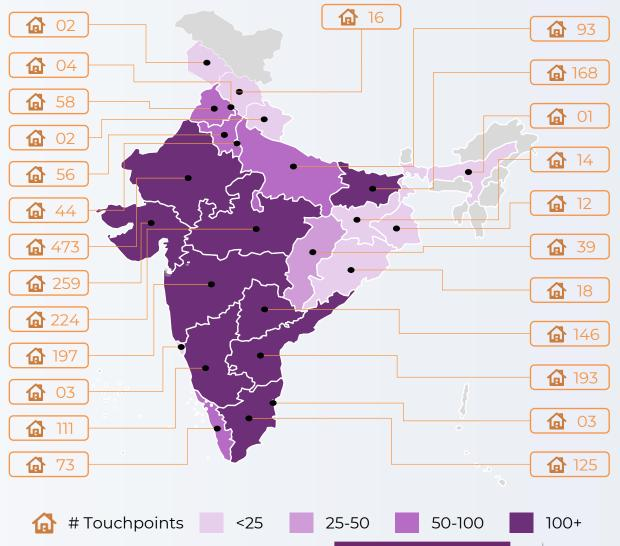
States	AU	Fincare	Proforma
Rajasthan	401	72	473
Gujarat	151	108	259
Madhya Pradesh	139	85	224
Maharashtra	115	82	197
Andhra Pradesh	1	192	193
Bihar	1	167	168
Telangana	6	140	146
Tamil Nadu	4	121	125
Karnataka	9	102	111
Uttar Pradesh	19	74	93

The merged entity to have 9 states with more than 100 touchpoints each





...building a truly pan India Small Finance Bank



2,334 touchpoints post merger

	AU	Fincare
Deposit Branches	549 *	136
Asset Center (AU) / Micro Banking Units (Fincare)	230	763
Business Correspondents	263	393
Total	1,042	1,292

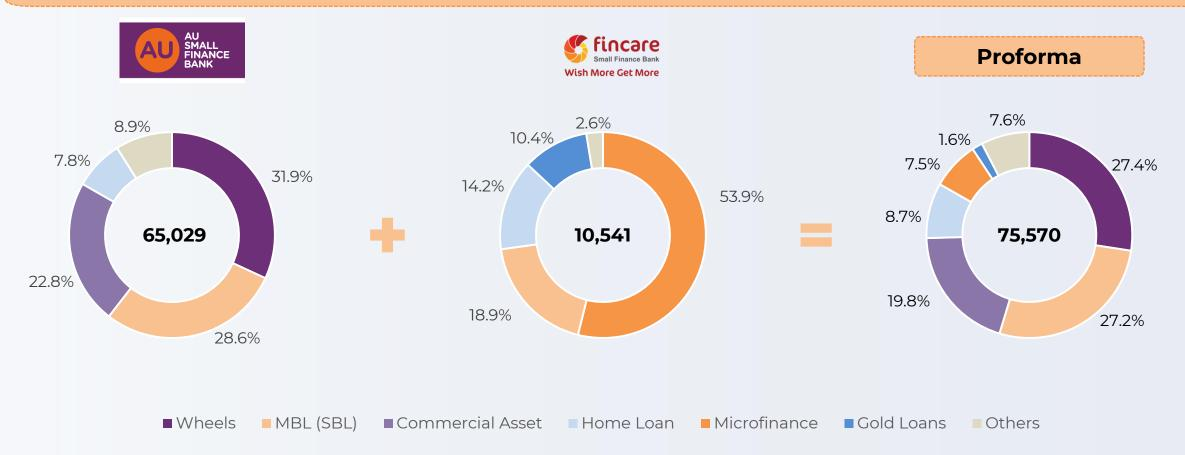
^{*} including 76 unbanked branches





Diversification of portfolio...





On proforma basis, Microfinance portfolio forms ~7.5% of Gross Advances

Notes: Others: For AU SFB includes credit card, personal loans, SME (run down), ODFD, term lending, gold loans and others; For Fincare SFB includes loans to staff, supply chain financing, 2 wheeler finance, Loan against FD, intuitional finance and others; Data as on Sep'23





...with access to rural and inclusion focused Microfinance business.

93.6%

% of Rural

Customers

Microfinance Snapshot

77k + Villages Covered

37.6%

Sole Lenders to

Borrowers

Base of Pyramid Households

43.4% New to Credit Customers

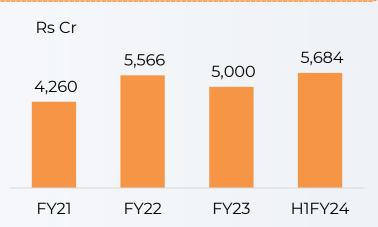
29 Lacs +

35.4% Repeat Borrowers

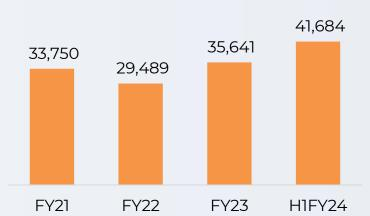
Key Characteristics

- ☐ Very strong and experienced team with a vintage of ~10 years at senior level
- ☐ Lending exclusively to women from low-income rural & semiurban areas
- Traditional Microfinance model of group-based lending (2-20 members)
- 44% Gross advances is focused on Agri and Agri allied activities
- End to end digital journeys

Microfinance Gross Advances

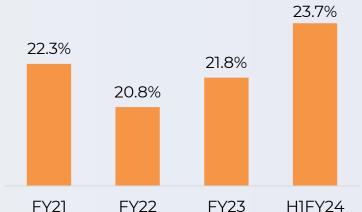


Microfinance – Average Ticket



SMALL

Microfinance Yield %





Significant opportunity to expand deposit and asset franchise in South India





Distribution	Team	Produ	ct Suite	Tech Ca	apability
Fincare SFB's deep presence in South India	Fincare SFB's experienced management team AU SFB's diversified product offering (assets & deposits) AU's strong curdigital proposit with Fincar digital proposit offering (assets & deposits)		-		ition combined are's strong
49% touchpoints in South	Understanding of business and markets	Wheels	MBL	AU 0101	Video Banking
51% customers in South	Strong execution capabilities	Home Loan	Personal Loans	Credit Cards	UPI QRs
		Merchant Lending	Wealth Solutions		

Key ingredients in place for expanding deposit and asset franchise in South India





Compelling synergy potential

Cross-sell AU's product basket including wheels, personal loans, UPI QR / merchant lending, credit cards and wealth solutions to Fincare's urban deposit customers

17.6 Fincare SFB Metro + Urban deposit Customers

806

Expand Microfinance business in states where AU SFB has a stronger presence

AU SFB touchpoints in Rajasthan, Gujarat, MP and Maharashtra

Accelerate internal digitization to achieve scale driven cost synergies over time

Members in Fincare SFBIT Team to complement existing AU SFB team

Lower cost of funds

6.64% VS AU SFB COF v. Fincare **7.36%** SFB COF

Further strengthen management team with deep domain experience and enhanced execution capabilities

~26 Average experience of leadership team

Strengthen lending to Small & Marginal Farmers (under Priority Sector Lending)

of Fincare SFB's Gross **44%** Advance is towards Agri
and Allied Activities





Integration to be smooth and seamless

Two Small Finance Banks...

- Alignment of charter to promote financial inclusion
- ☐ Common regulatory framework
- Humble beginnings with experienced teams
- ☐ Shared values and strong connect to the Ground
- ☐ Complimentary geographic presence and product basket

...joining hands to become One Family

- ☐ All Fincare SFB employees (14,867) to become part of AU family
- ☐ Fincare's Management team to add depth and further strengthen AU's team
- ☐ Detailed integration plan to be worked out
 - Aon onboarded to ensure smooth HR transition





Proforma H1 FY24 Financials: Key Metrics

	AU SMALL FINANCE BANK	Fincare Small Finance Bank Wish More Get More	Pro Forma	Delta vs AU
Gross Advances	65,029	10,541	75,570	16%
Deposits	75,743	9,453	85,196	12%
Net Worth	11,763	1,539	14,002*	NA
Equity Shares Outstanding (Nos.)	66,82,28,624	22,07,79,720	74,17,01,512*	NA
Book Value per Share (in ₹.)	176.0	69.7	188.8*	7%
Capital Adequacy Ratio (%)	22.4%	22.3%	23.5%*	110 bps
PAT	789	219	1,008	NA
Earning per Share (in ₹.)	11.8	9.9	13.6*	15%
Annualized ROA	1.7%	3.2%	1.9%*	18 bps

Notes: All figures in ₹ Cr unless stated; * Pro forma number includes primary capital Infusion of ₹ 700 Cr





Process and Timeline Overview

Key Activities	Particulars	
Board Decisions, Announcement	■ 29 th October 2023	
Appointed Date of Merger	■ 1 st February 2024	
Governing Regulations	 Section 44A of the Banking Regulation Act, 1949 	
Approvals Required	 Reserve Bank of India Competition Commission of India Shareholders of AU SFB & Fincare SFB 	
Effective Date	 Upon receipt of approvals (per above) Expected timeline 4-6 months 	





Deal Support

	AU SFB	
Financial Advisors	Ambit, Mirae	ICICI Securities, Arpwood Capital
Legal Advisors	AZB & Partners	Anagram Partners
Diligence Advisors	KPMG	PWC
Independent Valuers	Bansi S. Mehta Valuers LLP	RBSA Valuation Advisors LLP
Fairness Opinion	JM Financial Ltd	IIFL
HR Consultants	Aon	-





About Fincare Small Finance Bank





Fincare SFB - Leading digital first Microfinance and Gold Loan Focused SFB

- Ol Deep rural franchise with over 15 years of experience in microfinance
- Pan India player with multi-channel, low-cost distribution network and strong presence in South
- Fast growing **granular and sticky** deposit base
- O4 High yield portfolio with significant scale and supported by cost efficient operations
- "Digital First" Bank with focus on technology led operations across all aspects of banking
- **Experienced** and professional leadership team with strong corporate governance practices





Fincare SFB - Leading digital first Microfinance and Gold Loans Focused SFB

Extensive Rural Franchise

Business model focused on **financial inclusion** in **rural** and **semi-urban areas**



~94%Microfinance customers in rural areas



~43%
New to Credit
Customers



~85%Share of
Priority Sector
Advances

Extensive Network

One of the **highest number** of functioning offices amongst SFBs spread across **19 States and 3 UTs**



1,292Touchpoints



~49%Share of South India¹



~5.4 mnActive
Customers

High yield portfolio with scale

Advances Yields of 20%+



10,541 Cr Gross Loan Advances





10.9%

Net Interest

Margin (%)

3.2% ROA (%)





Fincare SFB - Leading digital first Microfinance and Gold Loans Focused SFB

Stable Deposit Base Growing deposit base across **existing microfinance borrowers** and newer customer segments



9,453

Total Deposits





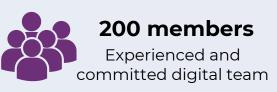
Digital First Approach

Superior delivery proposition with scalable digital solutions



>99%
Customers onboarded
using employee assisted
digital processes





Experienced professionals

Proven track record of the Senior Management team and strong understanding of rural banking



21 member

Leadership Team



~26 years

Average experience of leadership team



48 members

Executive management team





Fincare SFB: Company Overview

Shareholding (Sep'23)

Shareholders of Fincare SFB	%
Fincare Business Services Ltd. ("FBSL")	78.6%
True North	4.6%
Leapfrog	4.6%
Vistra ITCL	3.3%
TA Associates	2.5%
Tata Opportunities	1.2%
Others	5.2%
Total	100.0%
Shareholders of FBSL	%
TA Associates	17.8%
Indium IV (Mauritius) Holdings Limited + Silver Leaf	17.7%
True North Fund V LLP	16.5%
Tata Opportunities	8.4%
Leapfrog	4.9%
Vistra ITCL	2.4%
Others	32.3%
Total	100.0%

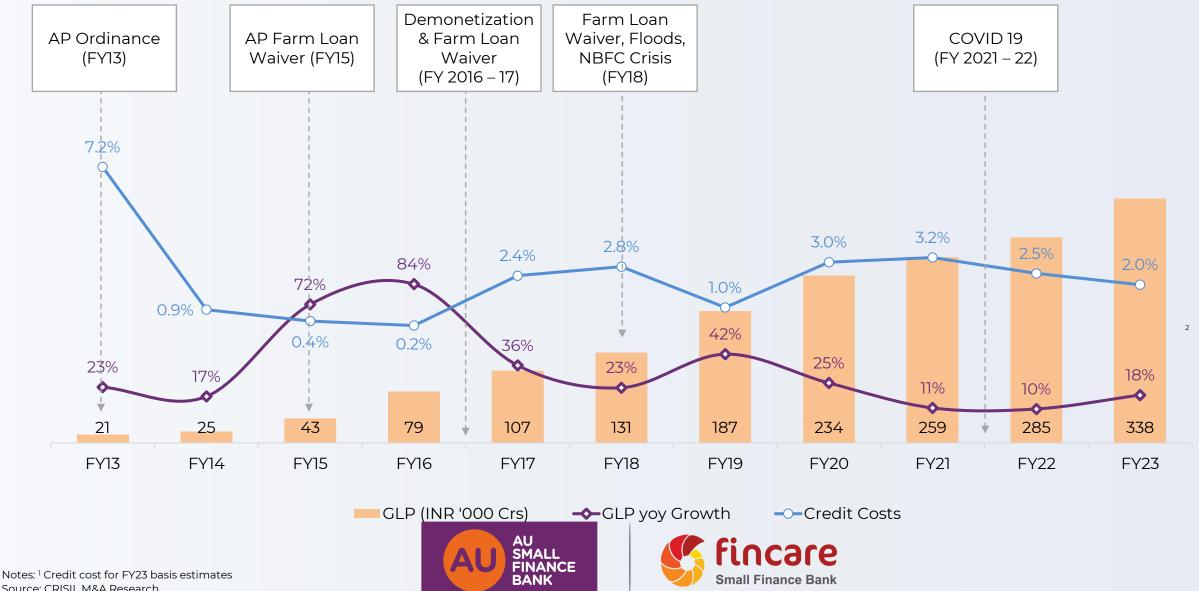


Strong Corporate Governance

- ☐ The Bank has been governed by stable and experienced Board comprising of 11 Directors:
 - 6 Independent Directors
 - 3 Directors with RBI experience
 - 6 Directors with BFSI domain experience
 - 2 Private Equity nominee Directors
- ☐ The Board supported by senior leadership, has established a strong risk management culture:
 - Risk management committee chaired by an Independent Director
 - Independent Internal Audit function to evaluate controls and ensure adherence to processes
- Financial Statements are audited by S.R. Batliboi & Associates LLP



MFI industry has matured, proving its resilience through economic cycles, minimizing structural risks & has pathway to sustainable growth



Source: CRISIL M&A Research





Thank You

