

October 26, 2023

National Stock Exchange of India Limited			BSE Limit	BSE Limited			
Exchange Plaza, 5 th Floor			Corporate	Corporate Relationship Department			
Plot No. C/1, G Block; Bandra (East)			Phiroze Jee	Phiroze Jeejeebhoy Towers			
Mumbai 400 051		Dalal Stree	Dalal Street; Fort, Mumbai 400 001				
Equity	Scrip Code	RADIOCITY	Equity	Scrip Code	540366		
	ISIN	INE919I01024		ISIN	INE919I01024		
NCRPS	Scrip Code	RADIOCITY	NCRPS	Scrip Code	717504		
	ISIN	INE919I04010		ISIN	INE919I04010		

Sub: Investor Presentation on Un-audited Financial Results of the Company for the second quarter and six months ended September 30, 2023

Dear Sir/Ma'am,

In accordance with Regulation 30 of the SEBI (Listing Obligations and Disclosure Requirements) Regulations, 2015, please find enclosed herewith a copy of presentation to Analysts/ Investors on the financial performance of the Company for Un-audited Financial Results of the second quarter and six month ended September 30, 2023 for the Financial Year 2023-24.

The aforesaid Analysts/ Investors Presentation is also available on the website of the Company https://www.radiocity.in

Kindly take the above on your record.

Thanking you For Music Broadcast Limited

Arpita Kapoor Company Secretary and Compliance Officer Membership No. F8842

Encl: as above





Safe Harbor



This presentation and the accompanying slides (the "Presentation"), which have been prepared by **Music Broadcast Limited** (the "Company"), have been prepared solely for information purposes and do not constitute any offer, recommendation or invitation to purchase or subscribe for any securities, and shall not form the basis or be relied on in connection with any contract or binding commitment what so ever. No offering of securities of the Company will be made except by means of a statutory offering document containing detailed information about the Company.

This Presentation has been prepared by the Company based on information and data which the Company considers reliable, but the Company makes no representation or warranty, express or implied, whatsoever, and no reliance shall be placed on, the truth, accuracy, completeness, fairness and reasonableness of the contents of this Presentation. This Presentation may not be all inclusive and may not contain all of the information that you may consider material. Any liability in respect of the contents of, or any omission from, this Presentation is expressly excluded.

Certain matters discussed in this Presentation may contain statements regarding the Company's market opportunity and business prospects that are individually and collectively forward-looking statements. Such forward-looking statements are not guarantees of future performance and are subject to known and unknown risks, uncertainties and assumptions that are difficult to predict. These risks and uncertainties include, but are not limited to, the performance of the Indian economy and of the economies of various international markets, the performance of the industry in India and world-wide, competition, the company's ability to successfully implement its strategy, the Company's future levels of growth and expansion, technological implementation, changes and advancements, changes in revenue, income or cash flows, the Company's market preferences and its exposure to market risks, as well as other risks. The Company's actual results, levels of activity, performance or achievements could differ materially and adversely from results expressed in or implied by this Presentation. The Company assumes no obligation to update any forward-looking information contained in this Presentation. Any forward-looking statements and projections made by third parties included in this Presentation are not adopted by the Company and the Company is not responsible for such third-party statements and projections.

Key Highlights – Q2FY24





Radio City

- Recorded EBITDA growth of 36% on YoY basis for Q2 FY24
- 39% of the total clients on the Radio platform advertised on Radio City
- 33% of New clients on Radio platform advertised on Radio City
- Liquidity position as on September 30, 2023 of Rs. 305 Crores



Radio Industry

- 14% YoY growth in volumes for Q2FY24
- 1.95 K clients are new in Q2FY24 out of 4.4 K total clients advertised on Radio platform

DAVP Rate Revision for FM Radio Stations



New DAVP Rates for release of Government Advertising through Pvt. FM Radio Stations have been accepted by the Rate Structure committee constituted by Ministry of Information & Broadcasting. The Rates have been revised after a gap of 7 years basis IRS 2019 wherein Base rate have been increased by approximately 50% to 60%



Increase in DAVP rates has come at an appropriate time with 6 months to go for Lok Sabha Elections scheduled in April-May 2024



Central & State Govt. advertising spends highlighting Social Welfare initiatives are bound to get multifold increase over next 5 months pertaining to Upcoming Elections



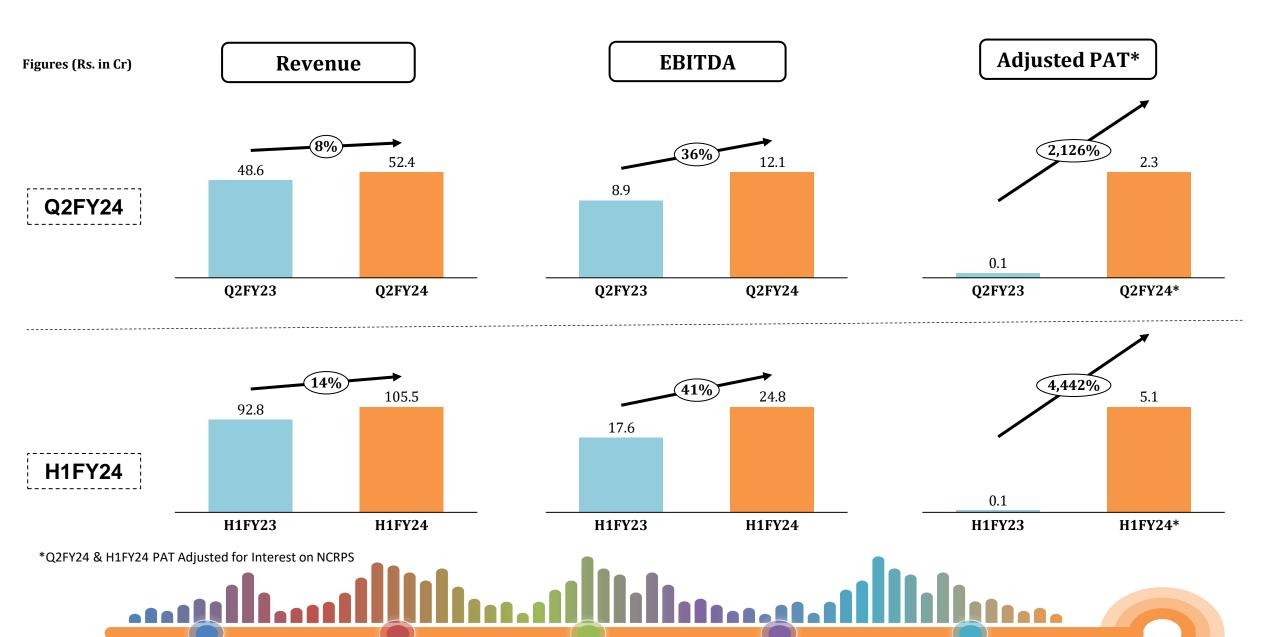
Increase in Overall expenditures along with New increased rates will have a multiplier effect on total expenditures



New DAVP rates will also have positive impact on commercial rates in coming days

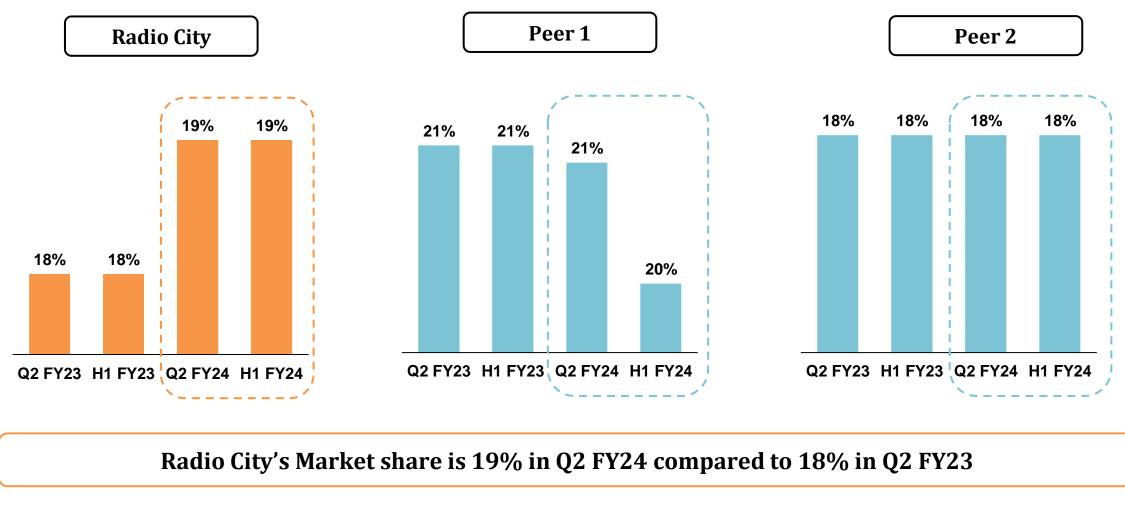
Key Numbers for Q2 & H1FY24





Market Shares



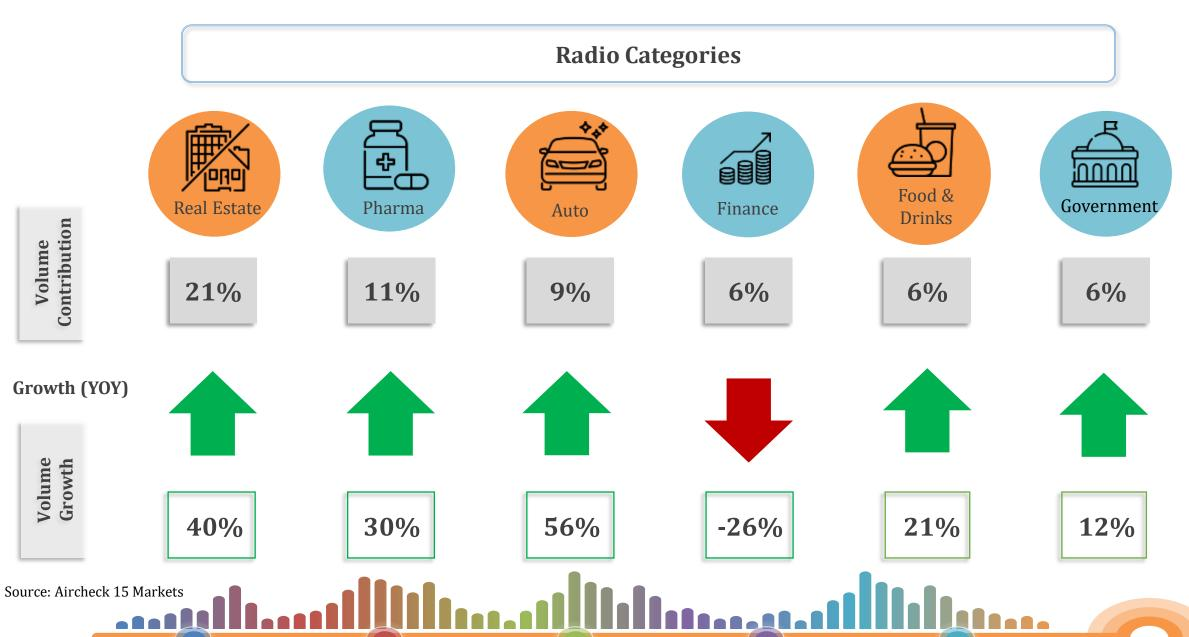




O \bigcirc FM BOLE TOH Key Radio City 🔁 A JABRAN INITIATIVE # **Initiatives** Government **Proactive Pitches National** IPs **Digital First** Regional **Integrations Properties Big Ticket** Show **Content Integration** Local **Sponsorship Initiatives**

- **36%** Revenue Garnered from Created Businesses Properties, Proactive pitches, Digital, Sponsorships & Special days
- H1FY24 Digital revenue has grown by **24%** over H1FY23
- 2nd Highest client count share in the Industry with **39%** in Q2FY24

Radio Industry – Q2FY24 Category Trend



FM BOLE TOH

A JABRAN INITIATIVE

Radio Ci

Radio City Programming & Digital Initiatives

FM BOLE TOH

A JAGRAN INITIATIVE

Radio City

Programming & Marketing Initiatives



Super Singer15

Enriching its legacy as the largest singing platform, RCSS Season 15, is proud to onboard esteemed mentor 'Padma Shri Kailash Kher' for the fourth consecutive year




Cricket ka Blockbuster

Indian Cricket Legend Sanjay Manjrekar as host for Radio City's 'Nissan Cricket ka Blockbuster'



Radio City Icon Awards

Radio City recognizes and celebrates the visionary entrepreneurs who have transformed the Business Landscape



Programming & Marketing Initiatives





The influencers/content creators invited to Radio City for cross digital promotion.

Radio City successfully managed to garner a cumulative reach of 1 Million views and 100k+ likes on the 3 Influencer Collaborations.



"TIP KARAA DE"

To acknowledge the hard work of all the delivery persons, this monsoon season, RJ Sud and RJ Palak launched an innovative social campaign 'Tip Kara De' spreading much-needed encouragement and appreciation for the unsung heroes.

SPORTS ASSOCIATIONS



Activations & Integrations



City cha Bappa - Pandal Activations



#TOUCHMENOT

THE TIMES OF INDIA

The campaign on 'Touch Me Not' was carried out by FM radio broadcaster Radio City along with the auto union.

Rao said the campaign is aimed at instilling a sense of security among women commuters travelling daily by shared autos. At least 80,000 shared autos driven by 1.6 lakh drivers will be covered in the campaign. The city has over 100 shared auto routes in suburbs. Rao said the union will conduct 15 to 16 training camps for drivers in the coming weeks. #TouchMeNot was an activity to create awareness about women safety while

travelling in shared autos. We associated with the Auto rickshaw union to reach out to the masses and featured stories from various women listeners narrating their experiences. The aim was to empower women to stand up and raise their voice in such situations







Radio City Integrations

MUMBAI LOCAL TRAIN

Central and Western lanes for 10days More than 60L people travel everyday by local trains. Integrated "Lalbaug Cha Raja" live Darshan with the L-Band on TV.

DIGITAL & TV

RJ Bharath was featured in an exclusive show in **PT news** channel. The same is taken to their **YouTube channel** for cross promotion.

TV Integration

Strategic Convergence: Digital-On Air Synergy The Suvarna-Sankalpa program reigns supreme within the 6 to 7 am time band on television.

Digital Initiatives



Digital Highlights

Digital reach of **487 Mn** through social media apps like Youtube, Facebook, Twitter, Instagram and Web Radio

Rank #1 4.1 Mn

Rank 335.

Rank #2 335.6 K C Rank #3 363 K Rank #4



LIC

LIC and India's friendship were launched along with a series of static posts featuring Bollywood friendship pairs.

Each post weaved the context of LIC's 67 years of trending friendship with millions of Indians.



HMSI

Promoted client's product & variants via Radio City Super Singer Season 15.

The participation phase is live now, prompting through RJ promo videos, AR filters, promotional stories and static posts. Honda is the presenting sponsor for the property



Kedia Real Estate

To Create brand awareness about Kedia Properties.

The campaign was promoted via reels and posts in Radio City Super Singer & Cricket ka Blockbuster and also brand product campaign amplification was executed on Radio City's social media handles

Q2FY24: Digital Content Key Accomplishments



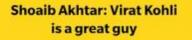
- #Spotted videos with the highest being Yuvraj Singh's video.
 340K Likes | 17.4M Reach | 8.9M views
- RJ Raashi for 'Saundrya'
 3Mn Views | 5.9Mn Impressions
- SRK's Jawan Public Movie Review 213K Likes | 4.5M Reach | 2.8M views
- Shoaib Akhtar's video about Virat struck an emotional chord with our TG.
 163K Likes | 6.9M Reach | 5.2M views
- 21 out of the top 25 posts on Facebook are Radio City's interview/game videos

- Our YouTube revenue has grown by a significant 13% compared to Q1
- In September, our Radio City Kannada Page saw a remarkable increase in subscribers, leading to the revenue boost


Big Hit on YouTube:

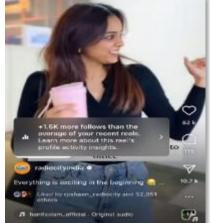
- ✤ Long-Format Content
- ✤ Trending Topics
- Comedy Content
- Regional Entertainment











Profit and Loss Statement



Particulars (Rs. in Cr)	Q2FY24	Q2FY23	YoY	Q1FY24	QoQ	H1FY24	H1FY23	YoY
Revenue	52.4	48.6	8%	<i>53.0</i>	-1%	105.5	<i>92.8</i>	14%
Other Income	5.7	4.8		5.6		11.4	9.3	
Total Income	58.2	53.5	9%	58.7	-1%	116.8	102.1	14%
Licenses Fees	5.0	4.8		5.0		10.0	9.6	
Employee Expenses	17.3	14.8		16.3		33.6	29.5	
Other Expenses	23.8	24.9		24.6		48.4	45.3	
EBITDA	12.1	<i>8.9</i>	36%	12.7	-5%	24.8	17.6	41%
EBITDA Margin	23.1%	18.3%		24.0%		23.5%	19.0%	
Depreciation/Amortization	8.3	8.2		8.2		16.5	16.4	
EBIT	3.8	0.7	482%	4.5	-15%	8.3	1.2	594%
EBIT Margin	7.3%	1.3%		8.5%		7.9%	1.3%	
Adjusted Finance costs*	0.5	0.5		0.5		1.0	1.0	
PBT	3.3	0.1	2162%	4.0	-18%	7.3	0.2	4469%
Tax	1.0	0.0		1.1		2.1	0.0	
Adjusted PAT	2.3	0.1	2126%	2.8	-19%	5.1	0.1	4442%
Adjusted PAT Margin	4.4%	0.2%		5.4%		4.9%	0.1%	
Interest on NCRPS	1.9	0.0		1.9		3.8	0.0	
Final PAT	0.4	0.1	254%	0.9	-61%	1.3	0.1	1049%
Other Comprehensive Income	0.0	0.1		0.0		0.0	0.1	
Total Comprehensive Income	0.4	0.3	46%	0.9	-61%	1.3	0.3	400%

*Adjusted for interest on NCRPS in Q1 FY24, Q2 FY24 & H1 FY24

Balance Sheet

FN BOLE TOH						
Radio City						
🗛 JABRAN INITIAT	IVE					

Assets (Rs. in Cr)	Sep 30, 2023	Mar 31, 2023	
Total Non-Current Assets	489.8	507.8	
Fixed Assets	225.7	233.2	
Tangible Assets	66.7	68.2	
Intangible Assets	142.6	152.5	
Right of use asset	16.4	12.5	
Financial Assets			
Investments	205.5	204.0	
Other Financial Asset	29.9	42.9	
Deferred Tax Asset(Net)	16.8	18.2	
Other Non-Current Assets	3.6	2.9	
Non-Current Tax Assets	8.2	6.6	
Total Current Assets	178.0	148.4	
Current Investments	21.6	15.7	
Trade Receivables	72.9	65.9	
Cash & Cash Equivalents	7.4	6.4	
Bank Balances	0.8	0.5	
Other Financial Assets	51.5	37.8	
Other Current Assets	23.8	22.1	
TOTAL ASSETS	667.8	656.2	

Liabilities (Rs. in Cr)	Sep 30, 2023	Mar 31, 2023	
Shareholders Fund	526.0	524.7	
Share Capital	69.1	69.1	
Other Equity	456.9	455.6	
Total Non-Current Liabilities	103.0	95.1	
Long Term Borrowings	87.6	83.7	
Lease Liabilities	12.3	9.0	
Employee Benefit Obligation	3.1	2.4	
Total Current Liabilities	38.8	36.3	
Short Term Borrowings	0.0	0.0	
Trade Payables	20.2	17.3	
Lease Liabilities	5.5	5.6	
Other Financial Liabilities	3.1	2.7	
Employee Benefit Obligation	1.4	1.3	
Other Current Liabilities	8.5	9.4	
TOTAL EQUITY & LIABILITIES	667.8	656.2	

Cashflow Statement



Particulars (Rs. in Crs)	As on Sep 30, 2023	As on Sep 30, 2022
Profit before tax	3.4	0.2
Adjustments	11.4	10.1
Operating Profit Before Working Capital Changes	14.8	10.3
Change in operating assets and liabilities	(6.9)	6.6
Cash generated from operations	7.8	16.9
Income taxes paid (net of refunds)	(2.3)	0.3
Net cash inflow from operating activities (A)	5.5	17.2
Net cash inflow/(outflow) from investing activities (B)	(0.5)	(17.3)
Net cash outflow from financing activities (C)	(4.0)	(3.9)
Net increase/(decrease) in cash and cash equivalents (A+B+C)	1.0	(4.0)
Cash and cash equivalents at the beginning of the year	6.4	7.6
Cash and cash equivalents at the end of the year	7.4	3.6

Thank You Contact Us



CIN: L64200MH1999PLC137729

Mr. Rajiv Shah Email: <u>rajivs@myradiocity.com</u>

www.radiocity.in

SGA Strategic Growth Advisors

CIN: U74140MH2010PTC204285

Mr. Jigar Kavaiya / Ms. Ami Parekh Email : jigar.kavaiya@sgapl.net / ami.parekh@sgapl.net

www.sgapl.net