

May 25, 2020

1. National Stock Exchange of India Ltd.

Exchange Plaza, 5th Floor

Plot No. C/1, G Block; Bandra (East)

Mumbai 400 051

NSE Scrip Code: RADIOCITY

ISIN: INE919I01024

2. **BSE Limited**

Corporate Relationship Department

Phiroze Jeejeebhoy Towers

Dalal Street; Fort Mumbai 400 001

BSE Scrip Code: 540366

ISIN: INE919I01024

Dear Sirs,

Sub: Investor Presentation

Pursuant to Regulation 30 of SEBI (Listing Obligations and Disclosure Requirements) Regulations, 2015, we are enclosing herewith a copy of Investor Presentation on financial results of the Company for quarter and year ended March 31, 2020.

The aforesaid Investor Presentation will also be uploaded on the website of the Company i.e. www.radiocity.in

Kindly take the above on record and oblige.

Yours faithfully

For Music Broadcast Limited

Chirag Bagadia

Company Secretary and Compliance Officer

Encl: a/a











Safe Harbor





This presentation and the accompanying slides (the "Presentation"), which have been prepared by **Music Broadcast Limited** (the "Company"), have been prepared solely for information purposes and do not constitute any offer, recommendation or invitation to purchase or subscribe for any securities, and shall not form the basis or be relied on in connection with any contract or binding commitment what so ever. No offering of securities of the Company will be made except by means of a statutory offering document containing detailed information about the Company.

This Presentation has been prepared by the Company based on information and data which the Company considers reliable, but the Company makes no representation or warranty, express or implied, whatsoever, and no reliance shall be placed on, the truth, accuracy, completeness, fairness and reasonableness of the contents of this Presentation. This Presentation may not be all inclusive and may not contain all of the information that you may consider material. Any liability in respect of the contents of, or any omission from, this Presentation is expressly excluded.

Certain matters discussed in this Presentation may contain statements regarding the Company's market opportunity and business prospects that are individually and collectively forward-looking statements. Such forward-looking statements are not guarantees of future performance and are subject to known and unknown risks, uncertainties and assumptions that are difficult to predict. These risks and uncertainties include, but are not limited to, the performance of the Indian economy and of the economies of various international markets, the performance of the industry in India and world-wide, competition, the company's ability to successfully implement its strategy, the Company's future levels of growth and expansion, technological implementation, changes and advancements, changes in revenue, income or cash flows, the Company's market preferences and its exposure to market risks, as well as other risks. The Company's actual results, levels of activity, performance or achievements could differ materially and adversely from results expressed in or implied by this Presentation. The Company assumes no obligation to update any forward-looking information contained in this Presentation. Any forward-looking statements and projections made by third parties included in this Presentation are not adopted by the Company and the Company is not responsible for such third party statements and projections.

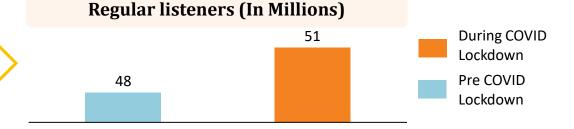
COVID-19 Lockdown Boosts Radio Consumption..





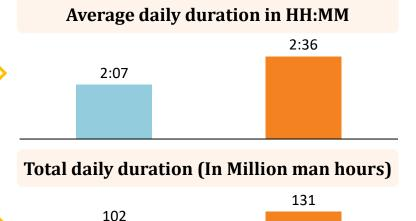


Radio had a **reach of 51 mn** second only to TV with 56 mn





During lockdown Radio listener spent avg. of 02:36 (HH:MM) on radio listening which has **increased by 30 minutes**





Total daily man hours of Radio consumption increased from 102 mn to **131 mn**

Radio listenership has grown significantly amongst SEC B, C and D/E with Time Spent on Radio has grown highest in SEC D/E at 28%

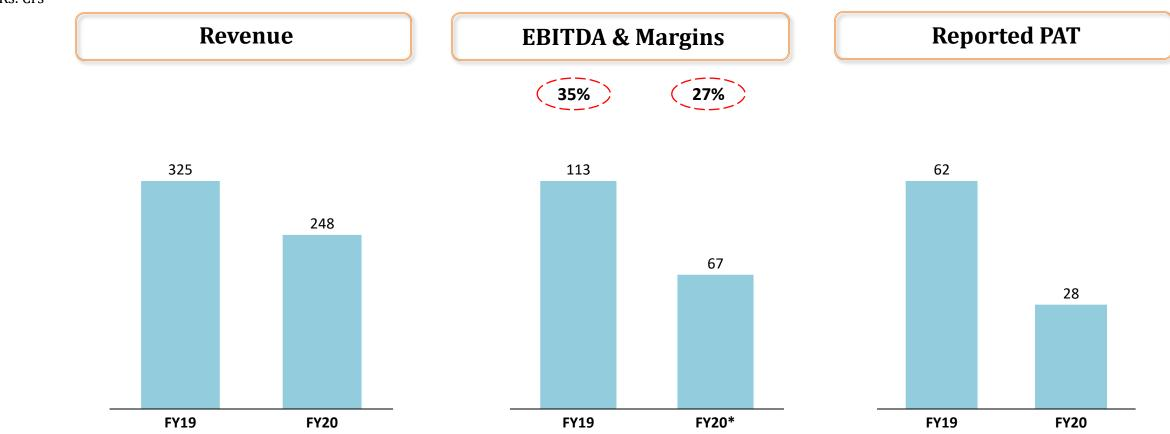
Source: AZ Research: Impact on Media consumption in Urban India (Audience Survey across 6 metros i.e. Mumbai, Delhi, Bangalore, Kolkatta, Pune & Hyderabad)

Full Year Highlights





In Rs. Crs



Due to Covid-19, the figures do not represent normal quarter/operations and are not strictly comparable with last year

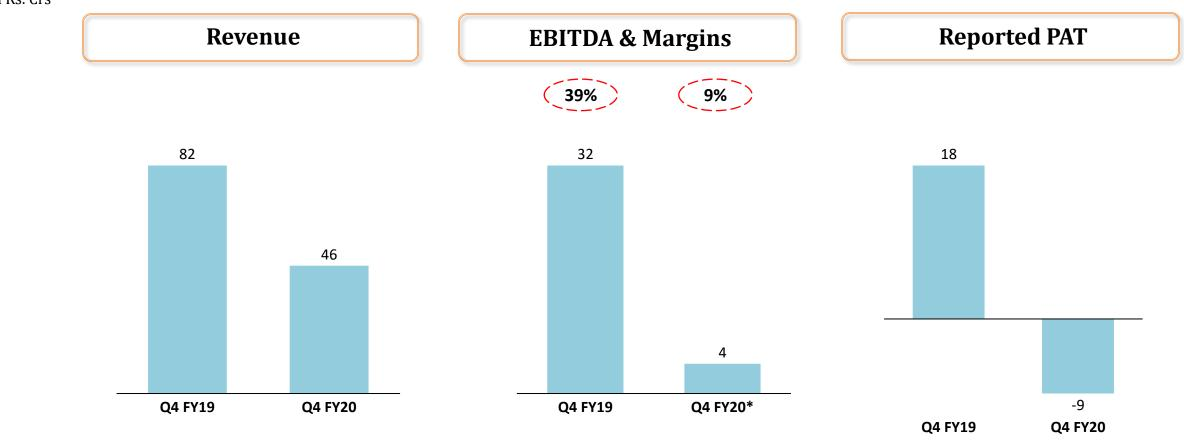
^{*} Excludes One-time Expenses of Rs. 9.5 crs (Rs. 4.9 crs being additional loss allowances on doubtful debts on estimated basis considering the future recoverability due to emergence of COVID 19 impact; Rs. 2.8 crs provided towards security deposit given to lessor of property located at Mumbai; Rs. 1.8 crs provided towards Legal and professional fees for proposed investment in Reliance Broadcast Network Limited)

Quarterly Highlights









Due to Covid-19, the figures do not represent normal quarter/operations and are not strictly comparable with last year

^{*} Excludes One-time Expenses of Rs. 9.5 crs (Rs. 4.9 crs being additional loss allowances on doubtful debts on estimated basis considering the future recoverability due to emergence of COVID 19 impact; Rs. 2.8 crs provided towards security deposit given to lessor of property located at Mumbai; Rs. 1.8 crs provided towards Legal and professional fees for proposed investment in Reliance Broadcast Network Limited)



Efficient cost control measures help reduce slowdown impact





Cost Heads (In Rs. Crs)	FY20	FY19	Savings	Initiatives
Employee benefit expense	55.4	68.9	13.6	Salary Rationalization, Recruitment freeze and lower variable pay
Royalty	6.9	14.1	7.2	Majorly towards Royalty contract optimized by doing away with high cost web royalties and playing more of Minimum Guarantee contracts
Programming costs	14.1	15.1	0.9	Rationalisation of consultants and content cost
Station level cost	21.1	27.5	6.4	Purchase of Mumbai Property, Optimized most of the station level cost like re-negotiating contracts and various efficiency measures
Reversal of Provision for Debtors	(2.1)	(0.7)	1.4	Focused efforts on improving collections
Total	95.4	125.6	30.2	

Cost Savings will have positive impact in FY21 as well

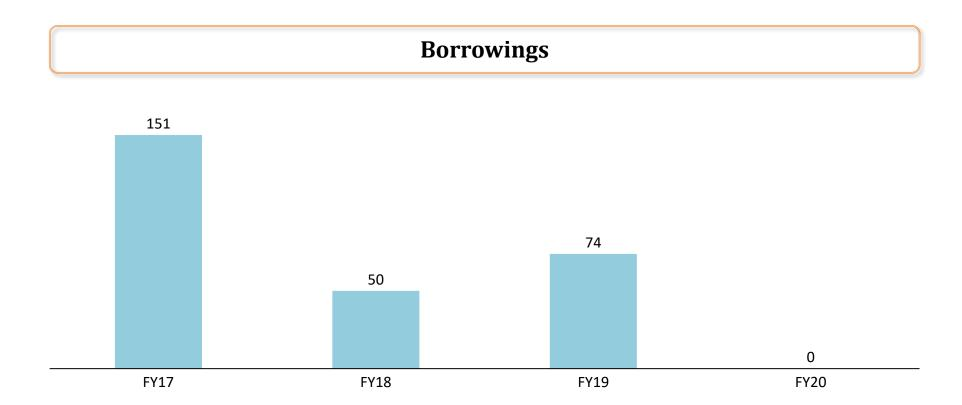
1

Strong Balance Sheet - Zero Debt





In Rs. Crs



Debt-free post redemption of remaining NCDs and Term Loan during the quarter



Contribution

Volume

Radio Industry – Full Year Category Trend





Growth Categories





Pharma

8%

6%

Growth (YOY)





2%

9%

De-Growth Categories













5%

5%

De-Growth (YOY)









6%

70%

19%

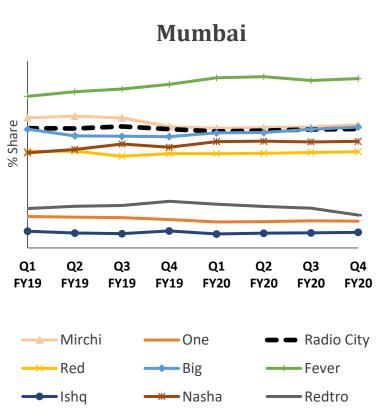
49%

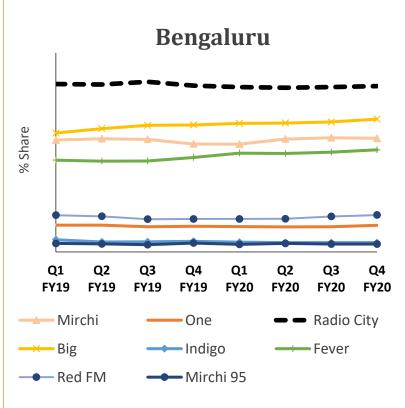
Listenership trends in Mumbai, Delhi and Bengaluru

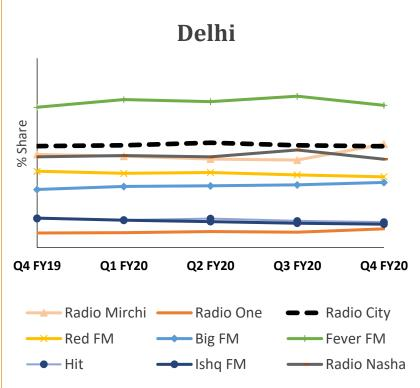




Listenership Market Share Data









Digital Performance





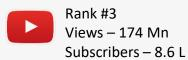
Social Media Reach

Digital reach of **18.7M** through social media apps like Youtube, Facebook, Twitter, TikTok, Instagram and Web Radio









Q4 Video IP's Highlights







Radio City Mobile App



Revamp from a music app to an entertainment app. New app includes Radio City's videos, movie reviews entertainment news etc. **Daily**download average grew by 38% post relaunch

Covid19 Initiatives in March

- Concert from Home South (Tamil, Telugu, Kannada) on Facebook Live via OBS with **4.2 Lakh views, 1.3 Million reach for the property**
- Entertaining our audience using Instagram Live With RJs Shonali, Mitali, Archana,
 We received 40k views on Insta Live
- Using all our social handles to share videos for Corona Fighters Campaign Supporting Janta Curfew With 6 Influencer RJs and Marathi celebs
- Sharing valuable local information on our Social handles from audio links of Mumbai RJ conversations with Mid Day Journalists (Converting audio links to video)

ļķ.

Initiatives in the Quarter





Radio City Cine Awards Marathi Season 3



Radio City enthralled Maharashtra with the season 3 of one of the first ever listener choice award on radio, Radio City Cine Awards Marathi. Radio City Cine Awards Marathi garnered record breaking 30 lakh votes from the Marathi film enthusiasts across Maharashtra this year

Mat Kar



Radio City along with the Election Commission culminated '#MATKar 2.0', a voting awareness initiative in Delhi with a Harley Davidson Motorcycle Rally on 2nd February 2020. The motorcycle rally was flagged off by Dr. Ranbir Singh (IAS), the Chief Electoral Officer. The rally with over 120 motorcyclists and Delhiites kick-started started from India Gate and ended at Inner Circle in Connaught Place.

02 Movement



Radio City, reiterated its commitment towards making the city pollution free by organizing a plantation drive, #O2Movement, in the capital city on 14th January 2020 at the MCD Park in Keshavpuram. The campaign brought together collective forces of the listeners and local bodies to battle the growing concern of the air quality in the city. Radio City along with listeners successfully initiated plantation drive for 3000 saplings/trees for Delhi's first ever man made forest.



Initiatives in the Quarter



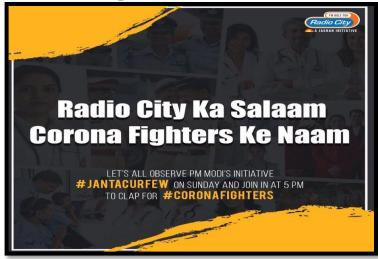


Radio City App Revamp



Radio City, recently launched its revamped mobile app. The revamped version of the Radio City app is a perfect amalgamation of Radio City originals and entertainment features. Earlier a music app, the new avatar of the app includes exclusive celebrity videos, interviews, photo features, online radio stations, and podcasts of Radio City originals. The listeners can tune into 18 online radios spanning across 9 languages like Hindi, Bhojpuri, Gujarati, Malayalam, Kannada, Punjabi, Tamil, Telugu & English.

Radio City Ka Salaam Corona Fighters Ke Naam



Radio City, India's leading radio network, launched a noble initiative called 'Radio City ka Salaam, Corona fighters ke Naam' across 39 cities of Radio City's presence, to laud the frontline warriors like doctors, nurses, soldiers, etc. who are ensuring our safety by putting themselves at risk. The campaign has been leveraged across Radio City's social media platforms for listeners to stay updated.

Change Makers



Radio City applauded the efforts of women who crossed their paths to bring in change in the world. This was executed in Chennai and Bangalore

Profit and Loss





In Rs. Crs	Q4FY20	Q4FY19	YoY	Q3FY20	QoQ	FY20	FY19	YoY
Revenue	45.9	81.9	-44%	69.6	-34%	247.8	324.7	-24%
Licenses Fees	4.8	5.0		5.0		19.7	21.4	
Employee Expenses	12.4	16.3		14.8		55.4	69.0	
Other Expenses	24.6*	28.6		28.3		106.1*	121.2	
EBITDA	4.2*	31.97	-87%	21.6	NA	66.6*	113.2	-41%
EBITDA Margin	9.1%	39.0%		31.0%		26.9%	34.9%	
Other Income	3.9	4.6		4.2		16.3	15.1	
Depreciation/Amortization	8.6	6.9		8.9		34.8	27.1	
EBIT	-0.6*	29.7	NA	16.8	NA	48.1*	101.2	-52%
EBIT Margin	-1.3%	36.2%		24.2%		19.4%	31.2%	
Finance costs	2.1	1.5		2.5		9.8	5.6	
PBT excluding One-time Expenses	-2.7	28.2		14.4		38.4	95.5	-60%
One-time Expense	9.5	0.0		0.0		9.5	0.0	
PBT	-12.1	28.2	NA	14.4	NA	28.9	95.5	-70%
Tax	-3.2	9.8		4.2		0.7	33.9	
PAT	-8.9	18.4	NA	10.2	NA	28.2	61.6	-54%
PAT Margin	-19.4%	22.4%		14.6%		11.4%	19.0%	
Other Comprehensive Income	0.3	0.0		0.0		0.3	0.0	
Total Comprehensive Income	-8.6	18.3	NA	10.2	NA	28.5	61.6	-54%
Cash PAT	-0.3	25.3	NA	19.1	NA	63.0	88.7	-29%

Due to Covid-19, the figures do not represent normal quarter/operations and to that extent are not strictly comparable with last year or preceding quarter

^{*} Excludes One-time Expenses of Rs. 9.5 crs (Rs. 4.9 crs being additional loss allowances on doubtful debts on estimated basis considering the future recoverability due to emergence of COVID 19 impact; Rs. 2.8 crs provided towards security deposit given to lessor of property located at Mumbai; Rs. 1.8 crs provided towards Legal and professional fees for proposed investment in Reliance Broadcast Network Limited)

Balance Sheet





Assets (In Rs. Crs)	Mar-20	Mar-19	Equity and Liabilities (In Rs. Crs)	Mar-20	Mar-
Total Non-Current Assets	339.0	334.3	Shareholders Fund	631.8	603.
Fixed Assets	309.1	310.0	Share Capital	69.1	55.3
Tangible Assets	73.6	74.9	Other Equity	562.7	548.
Intangible Assets	214.2	235.1		302.7	346.
Right to use Assets	21.3	0.0	Total Non Current Liabilities	22.1	19.8
Financial Assets			Long Term Borrowings	0.0	15.6
Investments	0.0	1.4	Lease Liabilities	18.3	0.0
Other Financial Asset	11.4	11.6	Employee Benefit Obligation	3.8	4.2
Deferred Tax Asset(Net)	10.0	4.6	Total Current Liabilities	33.9	107.
Other Non-Current Assets	4.0	5.1			
Non-Current Tax Assets	4.5	1.7	Short Term Borrowings	0.0	0.0
Total Current Assets	348.8	396.2	Trade Payables	20.8	24.7
Current Investments	208.4	170.3	Lease Liabilities	3.8	0.0
Trade Receivables	106.2	125.4	Other Financial Liabilities	2.6	69.4
Cash & Cash Equivalents	7.6	14.8	Employee Benefit Obligation	0.5	0.7
Bank Balances	5.0	63.9	. ,		
Other Financial Assets	1.9	3.9	Other Current Liabilities	6.3	10.6
Other Current Assets	19.8	17.8	Current tax liabilities (net)	0.0	2.1
TOTAL ASSETS	687.8	730.5	TOTAL EQUITY & LIABILITIES	687.8	730.

~Rs. 220 Cr of Cash, Cash Equivalents & Investments as on 31st March 2020

Cash Flow Statement





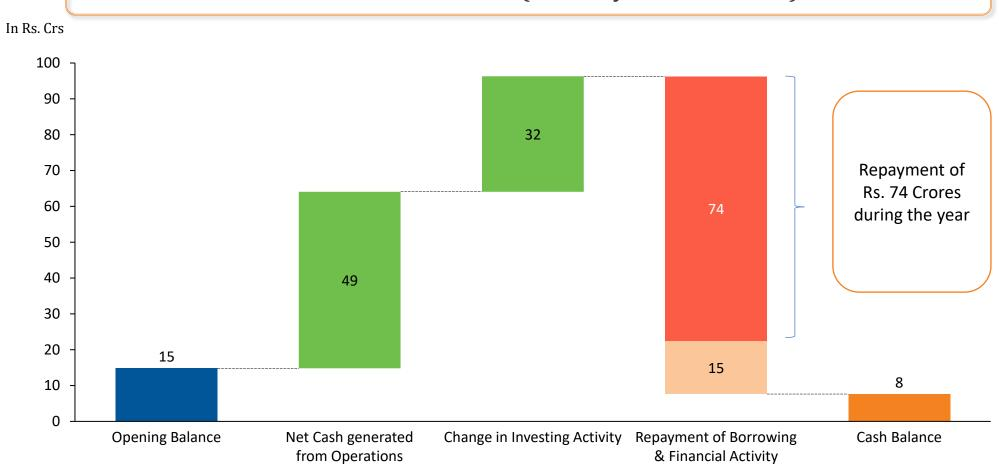
In Rs. Crs	Year ended 31-Mar-20	Year ended 31-Mar-19
Profit before tax	28.9	95.5
Adjustments	33.9	17.0
Operating Profit Before Working Capital Changes	62.8	112.5
Change in operating assets and liabilities	-2.5	-8.7
Cash generated from operations	60.3	103.8
Income taxes paid	-11.0	-18.3
Net cash inflow from operating activities (A)	49.3	85.5
Net cash inflow/(outflow) from investing activities (B)	32.2	-43.9
Net cash outflow from financing activities (C)	-88.7	-39.9
Net increase/(decrease) in cash and cash equivalents (A+B+C)	-7.2	1.7
Cash and cash equivalents at the beginning of the year	14.8	13.1
Cash and cash equivalents at the end of the year	7.6	14.8

Creating Value for FUTURE GROWTH











Contact Us



CIN: L64200MH1999PLC137729

Ms. Sangeetha Kabadi

Email: sangeethak@myradiocity.com

Mr. Jimmy Oza

Email: jimmyo@myradiocity.com

www.radiocity.in

SGA Strategic Growth Advisors

CIN: U74140MH2010PTC204285

Ms. Payal Dave

Email: payal.dave@sgapl.net

Mr. Jigar Kavaiya

Email: jigar.kavaiya@sgapl.net

www.sgapl.net