

Greenlam/2015-16 February 01, 2016

The Manager, BSE Limited

Department of Corporate Services Floor 25, P.J. Towers, Dalal Street Mumbai – 400 001 Fax No. 022-2272-3121/1278/1557/3354 Email: corp.relations@bseindia.com The Manager
National Stock Exchange of India Ltd.
Exchange Plaza, Bandra Kurla Complex,
Bandra (E)
Mumbai – 400 051
Fax No. 022-2659-8237/8238/8347/8348

Email: cmlist@nse.co.in

Dear Sir/ Madam,

SUB: Investor & Analyst Presentation

Please find enclosed the latest Investor & Analyst Presentation of the Company for your reference and record.

Thanking you,

Yours faithfully,

For GREENLAM INDUSTRIES LIMITED

PRAKASH KUMAR BISWAL COMPANY SECRETARY &

ASST. VICE PRESIDENT- LEGAL

Encl: a/a





Transforming Spaces, Enriching Lives.

Investor & Analyst Presentation

January – 2016

www.greenlamindustries.com



Disclaimer

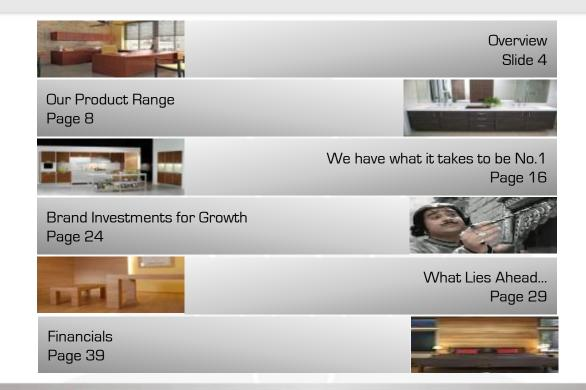
This presentation and the accompanying slides (the "Presentation"), which have been prepared by Greenlam Industries Limited (the "Company"), have been prepared solely for information purposes and do not constitute any offer, recommendation or invitation to purchase or subscribe for any securities, and shall not form the basis or be relied on in connection with any contract or binding commitment whatsoever. No offering of securities of the Company will be made except by means of a statutory offering document containing detailed information about the Company.

This Presentation has been prepared by the Company based on information and data which the Company considers reliable, but the Company makes no representation or warranty, express or implied, whatsoever, and no reliance shall be placed on, the truth, accuracy, completeness, fairness and reasonableness of the contents of this Presentation. This Presentation may not be all inclusive and may not contain all of the information that you may consider material. Any liability in respect of the contents of, or any omission from, this Presentation is expressly excluded.

This presentation contains certain forward looking statements concerning the Company's future business prospects and business profitability, which are subject to a number of risks and uncertainties and the actual results could materially differ from those in such forward looking statements. The risks and uncertainties relating to these statements include, but are not limited to, risks and uncertainties regarding fluctuations in earnings, our ability to manage growth, competition (both domestic and international), economic growth in India and abroad, ability to attract and retain highly skilled professionals, time and cost over runs on contracts, our ability to manage our international operations, government policies and actions regulations, interest and other fiscal costs generally prevailing in the economy. The company does not undertake to make any announcement in case any of these forward looking statements become materially incorrect in future or update any forward looking statements made from time to time by or on behalf of the company.



Contents





Unique interior surfacing company that transforms living spaces into beautiful and aesthetic spaces.

The world's 3rd & Asia's largest laminate brand

Adorns interior. Enhances pride.

Respected for innovation. Growing international presence. Trusted by designers.



Transformation...

- Foundation stone of First laminate Unit at Behror, Rajasthan
- Started Commercial Production of Decorative Veneer
- 2nd Laminate unit at Nalagarh starts commercial production

- Sep: Decorative Division demerger approved by Board of Directors
- Mar: Listed on NSE & BSE
- **Sep:** Engineered Door Solutions

1992 1993 2002 2005-08 2009 2010-11 2013 2014 2015

- Commercial Production and Exports of Laminates started
- 2005 1st Overseas
 Subsidiary in Singapore
- 2008 2nd Overseas Subsidiary in US
- Highest exporter of Laminate
- India's Largest Laminates Company
- Worlds 3rd Largest Laminate Brand

- Commercial Production of Engineered Wooden flooring and Melamine Faced Chipboards started at Behror
- Oct: Demerger Approved by Hon'ble High Court of Gauhati
- Nov: Demerger became effective after filing in ROC





India's only Integrated and Largest manufacturer of Decorative Surfacing Products from Laminate & Wood Panel Industry















Product Offerings





Laminates & Allied Products

Our Product Range





Laminates

- Laminates are decorative surface material, used on top of a substrate like plywood, MDF or a particle board as a surface cover
- Greenlam laminate is the flag ship brand of Greenlam Industries Limited
- Market Leader in Laminates with a wide range of over 2500+ decors in over
 50 textures
- Greenlam offers
 - Both standard and specialized laminate
 - Dimensions offered: 3'X7', 4'x8', 4'x10', 4.25'x10', 5'x12'
 - Thickness: 0.5mm 1.5mm







CUSTOM



DIGIJUNIOR

















Compact Laminates

- Self Sustainable boards panels made with decorative surface papers with décor finish on both sides
- Our business is divided into three solutions.
 - BOARD | REST ROOM CUBICLE | FAÇADE CLADING
- Greenlam Offers
 - Greenlam Anti-Bacterial Compact Laminates are "Green Guard Children and School" certified
 - Lab Guardian First to launch chemical resistant compact board in the country
 - Dimensions offered: 4'x8', 4'x10', 4.25'x10', 5'x12'
 - Thickness: 4mm 25mm










Melamine Faced Chip Board

- MFC Melamine Faced Chip Board is an engineered particle wood product
- Greenlam offers
 - Laminated MFC for the use in organised carpentry primarily by OEM's like modular furniture manufacturers, kitchen manufactures & like, supportig the laminate business
 - Vast World of coordinated colours patterns with matching edge bands
 - High Quality & Resolution with European and Japanese Decor Prints
 - Better Screw Holding Capacity
 - Smooth Surface Finish with precisely calibrated thickness
 - Dimension: 4'x8', 6'x8'

Structure of MFC – Pre Laminated







Decorative Veneer & Allied Products

Our Product Range






Decorative Veneers

- Largest manufacturer of Natural Wood Veneer in India with the largest manufacturing capacity
- Offers over 200+ exotic & imported natural veneer wood species
- We also added to the portfolio Teak & Engineered Veneers
- Greenlam Offers
 - Many variants as compared to competition for various applications needs (Ply, MDF, Laminated Veneer & Fleece back)
 - · We use high density hardwood plywood which provides durability and high product quality
 - Apart from the standard size of 4'x8', Greenlam offers specialised Demension like 4x10; 3x7 for door and panelling applications

Structure of a Veneer









Engineered Wood Flooring

- "Mi Casa, Su Casa" Mikasa is the 1st Indian Brand of Engineered Wood Floors
- State of art manufacturing facility with Latest European technology
- Plant Integrated with decorative veneer facility driving better synergy in sourcing and manufacturing
- Highest range offering: 111 sku's
- All Raw Material & Hardwood imported from the best sources globally
- Fully supported with a warranty of upto 30 year, local expertise, pre; during and after sales
- Unique and proven glue less mechanism makes the installation of floors Durable & Convenient







Engineered Door Solutions (Door + Frame)*



- First organised company to launch engineered, factory finished, door solutions in the country
- Capacity: 120,000 Doors units / annum
- Investment: Rs 27 Crores
- Integrated with existing decorative veneer and engineered wood flooring, driving better synergy
- Facility in Behror, Rajasthan
- Operations commenced on 10th September 2015



We have what it takes to be No.1



Leadership in Manufacturing Capabilities

Laminates & Compact Laminates	12.02 mn Sheets *	Largest in Asia
Decorative Veneers	4.2 Mn Sqm	Largest in India
Melamine Faced Chipboard - MFC	2 Mn Sqm	Complements the Laminates & Allied Products
Engineered Wood Flooring	1 Mn Sqm	India's 1 st and only manufacturer
Engineered Doors	0.12 Mn Doors * *	India's 1 st and only manufacturer

^{* 20%} capacity added (2mn sheets) in Q2 FY16

State of the Art Manufacturing Facilities



Behror Plant

Laminates (5.34 mn sheets)
Decorative Veneers
Engineered Wood Flooring
Engineered Doors

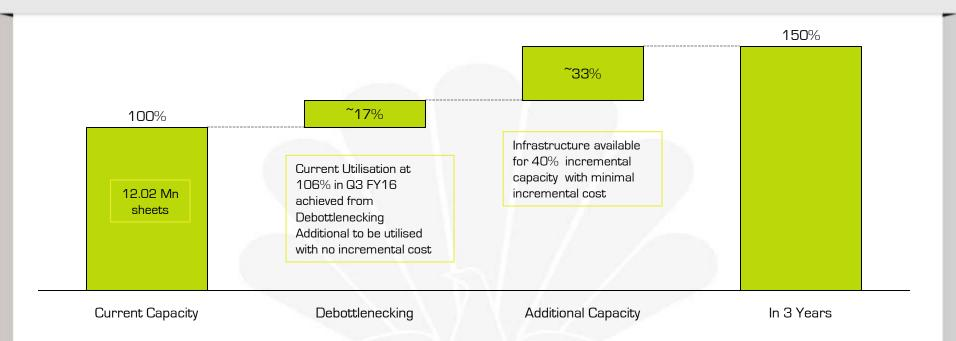
Nalagarh Plant

Laminates (6.68 mn sheets)

^{**} Operations commenced on 10th September 2015



Growth in Laminates...



...Without any significant capex in coming years



India Network Presence – The Core strength

Greenlam has the widest & largest sales and distribution network in India

Pan India Presence With **9** Company owned large Regional Distribution Centers 29 Branch offices Over **500** sales staff 12000+ distributors, dealers & retailers - Largest in the country



Global Network Presence





Brand Equity

Strong Brand Equity....

Strong brand presences across the globe

On awareness parameters, Greenlam enjoys the highest brand recall among specifier & homeowners*

Trusted brand by designers & architects, trade & consumers for innovation in design trend, quality, availability & transparency

Highest & sustained investment in brand building & promotion activities (Highest in the industry)

* Brand health study

... with leading Awards and Recognitions







Largest exporter award from Plex council for FY2014 and FY2015 for Decorative Laminates

1st Non American brand to get Greenguard Certification

1st Company in the country to trade in FSC product



Green Credentials...



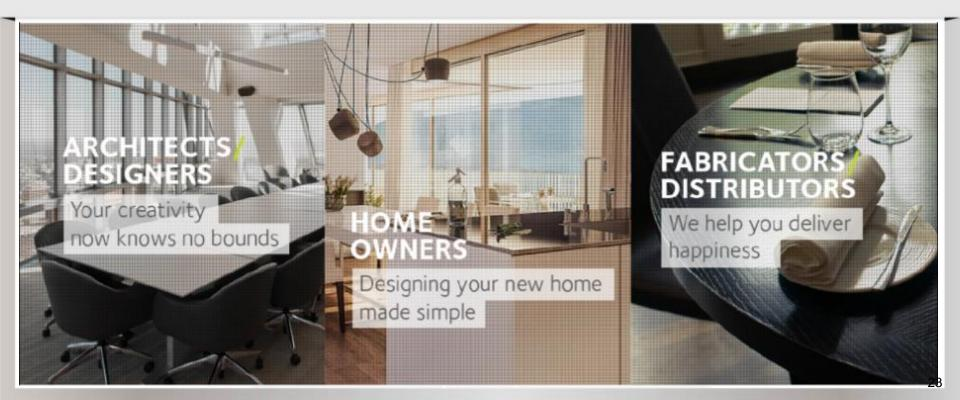








Presence across: B2B & B2C





Brand Investments for Growth



Domestic - Print Campaigns- Mikasa & Decowood







ACETECH - 2015 (Delhi & Mumbai)

Asia's largest exhibition on Architecture, Construction and Design













Domestic - Mikasa

Mikasa Flooring Display Centre

Delhi Mumbai









Mikasa Doors Display





International - Greenlam Laminates

Interzum 2015 - Germany









International Range Launch









What Lies Ahead...

An Ocean Of Opportunities



India - Opportunities

Rural Demand

- · Expanding rural retail penetration
- Increasing exposure of branded products
- There are a total of 9391 towns in India (Census 2011)

Real Estate Demand

- Market size of real estate in India is expected to reach \$180 bn by 2020
- Growth in Real Estate led by lower interest rates to provide additional delta

Demography

- 60% of Indian population below 30 years of age
- Increasing aspirational value for the urban consumer
- Spending on furniture & hard furnishings expected to reach ~\$20 bn by 2016

Organized Market

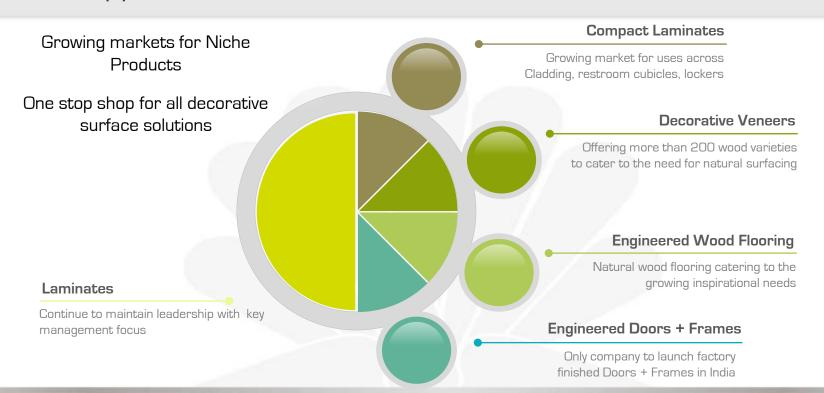
- GST is expected to provide impetus to organised players
- Commercial establishments like: office, retail, hospitality and healthcare increasing demand for branded products

Government Initiatives

- Increasing thrust on building smart cities
- FTA initiatives with the European Union

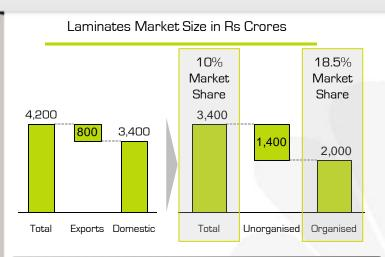


India - Opportunities





India - Opportunities - Laminates & Allied



105% Utilization achieved with 12.02 mn sheets p.a in Q3 FY16



Further demand to be met by additional capacity

Decorative Laminates

- New product launches will help in increasing the volume and value mix
- 20% Capacity expansion will help us gain more market share
- There is a visible shift from unorganised to organised segment
- Consumers are becoming more brand consious

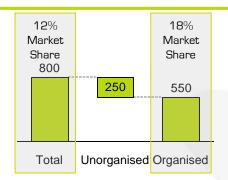
Compact Laminates

- Market expansion & growth in compact laminate segment
- Façade laminate is relatively a new product and is witnessing growth.
 Internationally façade laminate is a Big market and there are only few organised manufacturer in India
- Contemporary **Rest Room Cubicle** is also witnessing higher growth due to its vast acceptance and 'Swachh Bharat Mission'

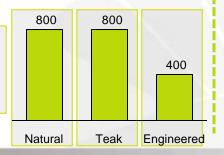


Opportunities – Decorative Veneers & Allied India Focused

Decorative Natural Veneer Market Size in Rs Crores



800 -> 2000 With 2 new products 2.5 times increase in segment




Decorative Veneers

- Expansion into 2 newer product lines Teak & Engineered
- Largest installed capacity in the country
- Brand enjoys, high equity among specifer segment
- Recognised as a trend setter and innovator in the industry
- Limited manufacturers, hence oppurtunity to grow is high
- Only manufacturer to offer various product variants in multiple dimensions



Opportunities - Decorative Veneers & Allied India Focused



Engineered Wood Floors

- We are the first and only manufacturer of Engineered Wood Floors in the country
- The Market is estimated at 2Mn.sqm
- Mikasa's Installed capacity is 1Mn.Sqm
- Category is withnessing a 20-25% growth
- No organised player
- Majority demand met through regional import



Opportunities – Decorative Veneers & Allied India Focused



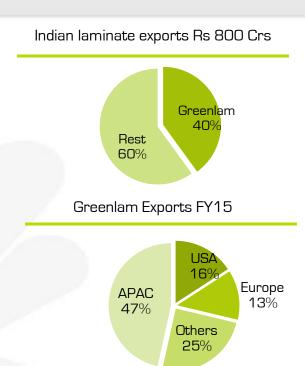
Engineered Doors (Door + Frame)

- Door (including flush door) market is estimated at 24mn annually
- Engineered Finished Door category is witnessing a 20-25% growth
- Greenlam is offering for the first time in India, ready to fit factory made, customised Door Solutions
- The solutions includes Aperture measurement, Door leaf, matching frame & hardware
- Greenlam's capacity at 120,000 units
- No organised players providing complete solution
- Greenlam will revolutionise the category by its complete offering



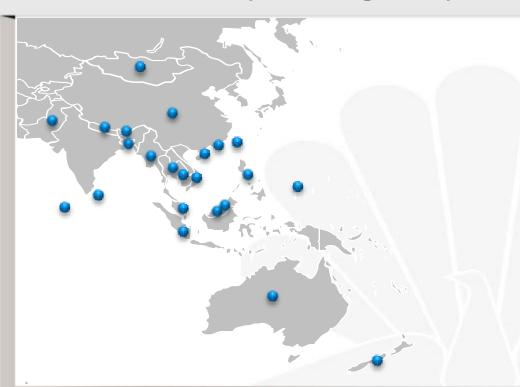
International Opportunities - Laminates & Allied

- Laminates industry globally is at \$7 Bn growing by 2% p.a.
- According to a study done by *Freedonia Group* the industry is expected to grow by 5.6% per year till 2018 reasons being
 - Increasing manufacturing of cabinets and ready-to-assemble (RTA) furniture made from engineered wood and laminates; Furniture and cabinets form 70% of the market as per usage
 - Cost and performance benefits Vs Wood Veneer and Paint
 - Increased market penetration
- Greenlam Exports grew at a CAGR of 22% over the past 5 years,
 - Premiumisation to unlock additional value
 - Value Proposition for the market Top of the class, Superior quality, Top line international certifications & efficient manufacturing
 - Capitalise on existing network





Asia - Pacific (Excluding India)



- Asia Pacific market covers 15 countries
- Market Size \$1.5 Billion
- This market is growing by 5%
- Greenlam has 7 offices in the region
- Major resources deployed in Asia PAC with higher scope for growth



Other Markets

European market

- Europe market covers 16 countries
- Market growth is stagnant
- Office in UK

North & South America markets

- Covers 11 countries
- This market is growing by 2%
- 2 Offices in United States

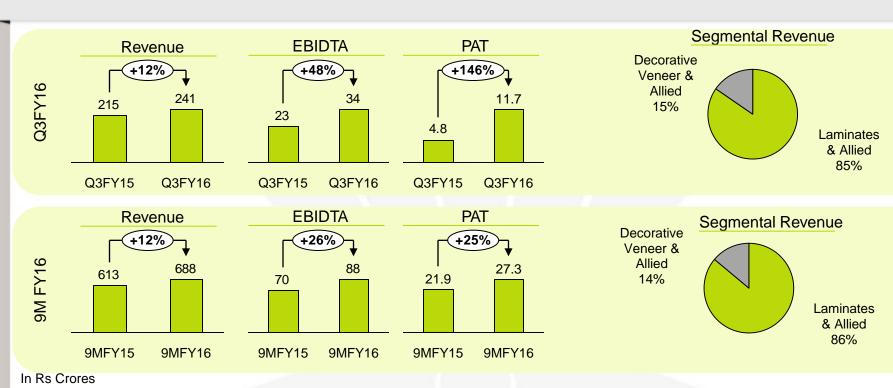




Financials



Performance - Q3 & 9MFY16



40



Best performance since listing in Q3 FY16



Revenue growth led by good performance in

- Domestic Sales with growth of 21%
- Decorative veneers with growth of 63% backed by new launches

48%	Operating Profit growth	14%	Operating margin

146%	PAT growth	4.8%	PAT Margin

Laminate capacity utilisation on enhanced capacity of 12.02 mn sheets

Weneer capacity utilisation led by launch of Teak & Engineered variant

Revenue from Engineered wooden flooring at Rs. 4.67 cr

Export Consignment of Engineered Doors in November, 2015

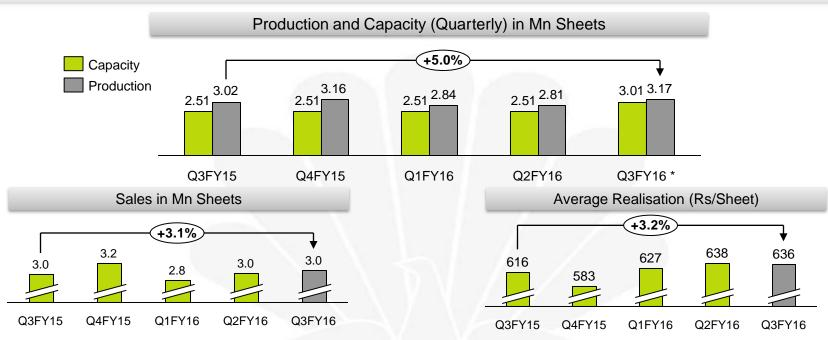


Laminates & Allied Products

Rs. Crores	Q3FY16	Q3FY15	<i>YoY</i> %	Q2FY16	<i>QoQ%</i>	9MFY16	9MFY15	<i>YoY%</i>	FY15
Net Sales of Laminates & Allied Products	203.8	192.9	5.6%	199.7	2.1%	592.2	547.7	<i>8.1</i> %	745.2
EBIDTA Margin %	<i>15.9</i> %	10.9%	503 bps	13.0%	286 bps	13.6%	10.5%	305 bps	10.1%
Capital Employed	313.3	355.3		322.0		313.3	355.3		331.8



Laminates & Allied Products



^{*} New capacity of 2 mn sheets p.a. introduced at the end of Q2 FY16 Current Annual Capacity of 12.02 mn sheets



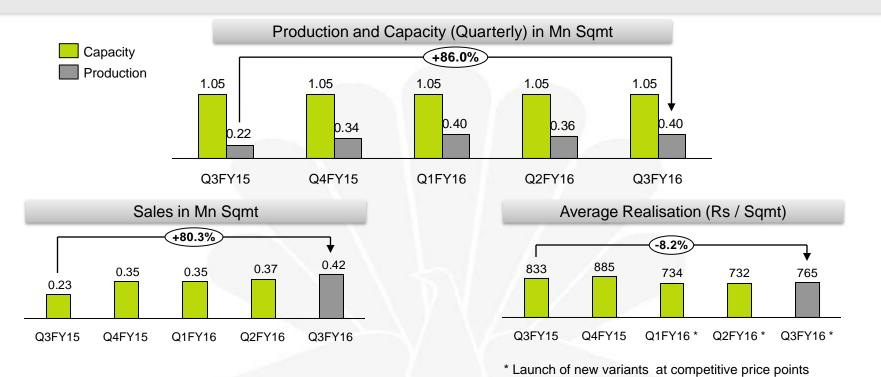
Decorative Veneers & Allied Products

Rs. Crores	Q3FY16	Q3FY15	YoY	Q2FY16	QoQ	9MFY16	9MFY15	YoY	FY15
Net Sales of Decorative Veneers & Allied Products	37.1	21.9	70.0%	30.4	22.2%	95.8	65.7	45.9%	99.4
EBIDTA Margin %	3.9%*	8.6%	-472 bps	10.9%*	-699 bps	7.9%	18.7%	-1,089 bps	17.5%
Capital Employed	187.1	130.0		174.6		187.1	130.0		142.4

^{*} Margins were impacted due to losses from new products which are going through a period of stabilisation



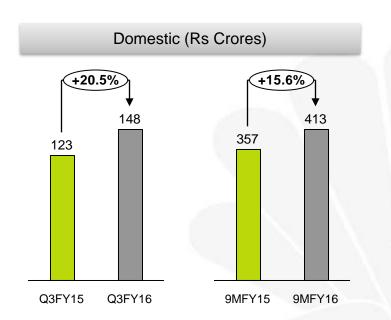
Decorative Veneers

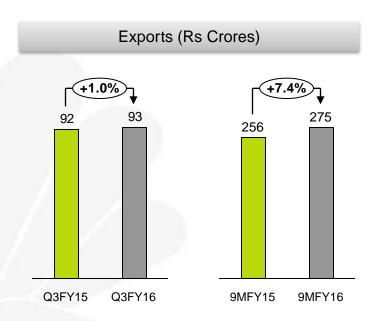


⁴⁵



Geographic Segments







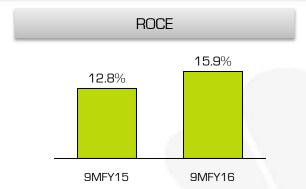
Profit and Loss

Rs. Crores	Q3 FY16	Q3 FY15	YoY	9M FY16	9M FY15	YoY	FY15
Revenue	240.9	214.8	12.2%	688.0	613.4	12.2%	844.6
Raw Material	129.9	130.1		384.5	373.0		511.5
Employee Cost	27.4	20.8		77.7	59.1		78.9
Other Expenses	49.9	41.0		137.8	111.2		161.3
EBITDA	33.9	22.9	<i>48.2%</i>	88.0	70.1	<i>25.6%</i>	92.9
EBITDA Margin	14.1%	10.6%		12.8%	11.4%		11.0%
Other Income	0.2	0.3		0.7	1.1		1.4
Interest	6.1	7.0		21.3	19.9		26.8
Depreciation	8.0	8.1		23.2	22.2		30.2
Exceptional Item	1.1	1.1		0.5	1.5		1.8
PBT	18.9	6.9		43.8	27.6		35.5
Tax	7.3	2.2		16.5	5.7		8.9
PAT	11.7	4.7	<i>145.9%</i>	27.3	21.9	<i>38.5%</i>	26.6
Cash Accrual	19.7	12.9	<i>53.1%</i>	50.4	44.1	14.2%	<i>56.8</i>
Cash Accrual Margin	<i>8.2%</i>	6.0%		7.3%	7.2%		6.7%

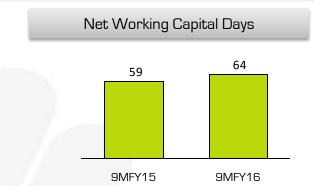
^{*} Margins were impacted due to losses from new products which are going through a period of stabilisation



Performance Ratios



	9MFY15	9MFY16
Revenue	613.4	688.0
EBIT	47.5	65.1
PAT	21.9	27.3
Capital Employed	494.3	546.9



	9MFY15	9MFY16
Inventory	84	80
Debtors	55	53
Creditors	79	68
Net Working Capital	59	64



Balance Sheet

Rs. Crores	Sep – 15	Mar – 15
Shareholder's Fund	242.7	227.1
Share capital	12.1	12.1
Reserves & Surplus	230.6	215.0
Non-Current Liabilities	190.2	197.7
Long term borrowings *	160.7	174.5
Other Non Current Liabilities	29.5	23.2
Current Liabilities	311.7	289.0
Short Term Borrowings / Buyers Credit	119.0	93.0
Trade Payables	172.5	176.5
Other current liabilities	20.2	19.5
Total Liabilities	744.6	713.8

Rs. Crores.	Sep - 15	Mar - 15
Non-Current Assets	363.2	346.7
Fixed assets	338.0	320.6
Non-Current Investments	17.5	17.5
Other Non-Current Assets	7.7	8.6
Current Assets	381.4	367.1
Inventories	203.2	188.1
Trade receivables	124.4	118.1
Cash and Bank Balances	1.7	2.9
Other current assets	52.1	58.0
Total Assets	744.6	713.8

^{*} Includes amounts due for repayment with in one year



Way ahead...

- Continue the Growth momentum in
 - Laminate & maximize the utilization of existing capacity
 - Expanding the distribution network for newer variants of Veneer.
- Continue expansion of sales & distribution network
- Enhance the sales & distribution network for Brand "Mikasa"
 - Engineered Wood Flooring
 - Engineered Wood Doors & Frames



Board Members



Mr. Shiv Prakash Mittal
Chairman



Ms. Parul Mittal
Director Marketing & Design



Ms. Urvashi Saxena Independent Director



Mr. Saurabh Mittal Managing Director & CEO



Mr. Vijay Kumar Chopra Independent Director



Ms. Sonali Bhagwati Dalal Independent Director



Management Team



Saurabh Mittal

Managing Director &

CEO



Parul Mittal

Director Design & Marketing



Ashok Sharma
Chief Financial
Officer



B L Sharma

President - Plant
Operations



Vice President -HR, CSR, IT & Admin

Deepak Aadhar



Vice President -Marketing

Alex Joseph



Anuj Sangal

Country Head Sales –

Laminate & Allied

Vertical



Country Head Sales – Flooring Vertical

Anil Tyagi



Country Head Sales -Decorative Veneers

Shivaji Mohinta



Lokesh Dutt

Vice President –
International Exports



Thank You

For further information, please contact:

Company:	Investor Relations Advisors :
Greenlam Industries Ltd. CIN: L21016AS2013PLC011624	Strategic Growth Advisors Pvt. Ltd. CIN: U74140MH2010PTC204285
Mr. Ashok Sharma - CFO Email: <u>ashok.sharma@greenlam.com</u>	Ms. Ruchi Rudra/ Ms. Neha Shroff rruchi@sgapl.net/ sneha@sgapl.net
www.greenlamindustries.com	www.sgapl.net