

BSE Limited 25th Floor, P. J. Towers, Dalal Street, MUMBAI – 400 001 (Company Code: 505714) 29th Milestone, Pune-Nashik Highway, Village Kuruli, Tal : Khed, Dist. Pune - 410 501 (India) Tel. :+ 91 - 2135 - 610700, 610757 Fax :+ 91 - 2135 - 610787, 610796 www.anandgroupindia.com

National Stock Exchange of India Limited Exchange Plaza, Bandra Kurla Complex, Bandra (E), MUMBAI – 400 051 (Company Code: GABRIEL)

Sub: Disclosure under Regulation 30(2) of SEBI (Listing Obligations and Disclosure Requirements) Regulations, 2015

Dear Sirs,

We are enclosing herewith the investor presentation to be disclosed to the Stock exchanges under Regulation 30(2) of SEBI (Listing Obligations and Disclosure Requirements) Regulations, 2015.

We request you to take the above information on record and kindly acknowledge the receipt.

Thanking you,

Yours faithfully,

For Gabriel India Limited

Nilesh Jain Company Secretary

Email id: secretarial@gabriel.co.in

Encl : a/a

Registered Office : 29th Milestone, Pune-Nashik Highway, Village Kuruli, Taluka Khed, Dist. Pune - 410 501 (India) www.gabrielindia.com CIN - L34101PN1961PLC015735







Successful Growth

Quality

Research & Development

Customer Relationships

Gabriel India Ltd

Result Update Presentation

Q2 & H1 FY20

ACYM ANSYSCO

faurecia OFEDERAL-MOGUL

O FEDERAL-MOGUL GABRIEL

Haldex Henkel

O JOYSON

MAHLE

Mando (A)

SUJÁN Valeo

Safe Harbour



GABRIEL

This presentation and the accompanying slides (the "**Presentation**"), has been prepared by Gabriel India Limited (the "**Company**"), solely for information purposes and do not constitute any offer, recommendation or invitation to purchase or subscribe for any securities, and shall not form the basis or be relied on in connection with any contract or binding commitment whatsoever. No offering of securities of the Company will be made except by means of a statutory offering document containing detailed information about the Company.

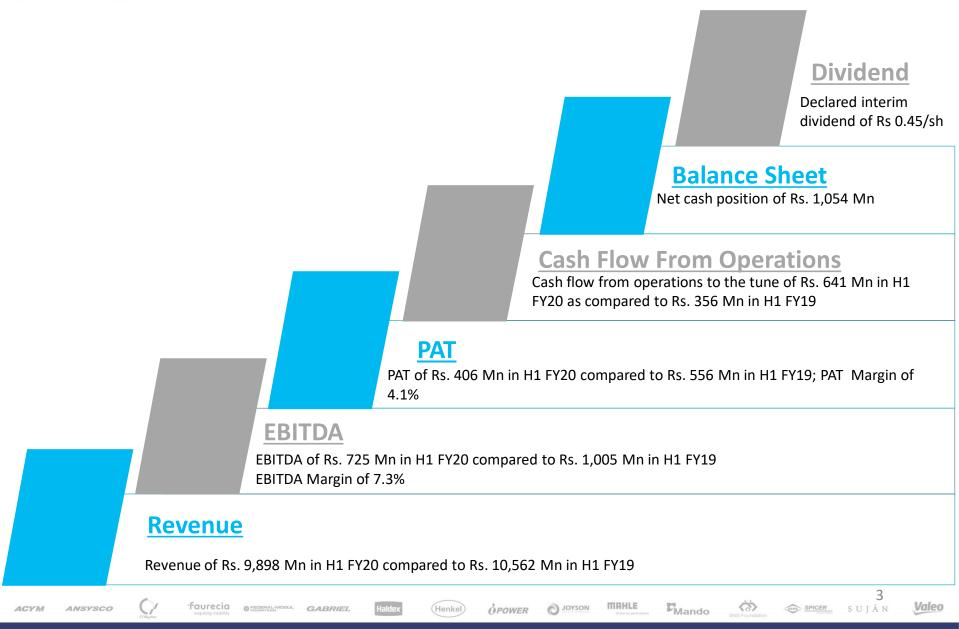
This Presentation has been prepared by the Company based on information and data which the Company considers reliable, but the Company makes no representation or warranty, express or implied, whatsoever, and no reliance shall be placed on, the truth, accuracy, completeness, fairness and reasonableness of the contents of this Presentation. This Presentation may not be all inclusive and may not contain all of the information that you may consider material. Any liability in respect of the contents of, or any omission from, this Presentation is expressly excluded.

Certain matters discussed in this Presentation may contain statements regarding the Company's market opportunity and business prospects that are individually and collectively forward-looking statements. Such forward-looking statements are not guarantees of future performance and are subject to known and unknown risks, uncertainties and assumptions that are difficult to predict. These risks and uncertainties include, but are not limited to, the performance of the Indian economy and of the economies of various international markets, the performance of the auto ancilliary industry in India and world-wide, competition, the company's ability to successfully implement its strategy, the Company's future levels of growth and expansion, technological implementation, changes and advancements, changes in revenue, income or cash flows, the Company's market preferences and its exposure to market risks, as well as other risks. The Company's actual results, levels of activity, performance or achievements could differ materially and adversely from results expressed in or implied by this Presentation. The Company assumes no obligation to update any forward-looking information contained in this Presentation. Any forward-looking statements and projections made by third parties included in this Presentation are not adopted by the Company and the Company is not responsible for such third party statements and projections.

Mando SPICER SUJÁN









GABRIEL

Particulars (Rs. Mn)	Q2 FY20	% of Rev	Q2 FY19	% of Rev	YoY	Q1 FY20	% of Rev	QoQ
Revenue from Operations	4,727	100.0%	5,415	100.0%	-12.7%	5,171	100.0%	-8.6%
Raw Material	3,538	74.9%	3,919	72.4%		3,796	73.4%	
Employee Expenses	389	8.2%	391	7.2%		404	7.8%	
Other Expenses	487	10.3%	591	10.9%		558	10.8%	
EBITDA	313	6.6%	515	9.5%	-39.2%	412	8.0%	-24.2%
Other Income	22	0.5%	21	0.4%		17	0.3%	
Interest	9	0.2%	8	0.1%		8	0.1%	
Depreciation	103	2.2%	100	1.8%		105	2.0%	
РВТ	223	4.7%	428	7.9%	-47.9%	318	6.1%	-29.9%
Тах	38		138			97		
PAT	185	3.9%	289	5.3%	-36.1%	221	4.3%	-16.2%
Other Comprehensive Income	2		9			-14		
Total Comprehensive Income	187	4.0%	299	5.5%	-37.3%	207	4.0%	-9.4%
Cash PAT	291	6.1%	399	7.4%	-27.2%	311	6.0%	-6.7%

ACYM ANSYSCO

Q

(Henkel)

Haldex

O JOYSON

IN MAHLE

Mando SNS Foundation SUJÁN

4 ÁN **Valeo**



GABRIEL

Particulars (Rs. Mn)	H1 FY20	% of Rev	H1 FY19	% of Rev	YoY
Revenue from Operations	9,898	100.0%	10,562	100.0%	-6.3%
Raw Material	7,334	74.1%	7,592	71.9%	
Employee Expenses	794	8.0%	788	7.5%	
Other Expenses	1,045	10.6%	1,177	11.1%	
EBITDA	725	7.3%	1,005	9.5%	-27.8%
Other Income	40	0.4%	40	0.4%	
Interest	17	0.2%	16	0.1%	
Depreciation	208	2.1%	206	1.9%	
РВТ	540	5.5%	823	7.8%	-34.4%
Тах	135		267		
РАТ	406	4.1%	556	5.3%	-27.1%
Other Comprehensive Income	-12		-17		
Total Comprehensive Income	394	4.0%	539	5.1%	-26.9%
Cash PAT	602	6.1%	745	7.1%	-19.2%

ACYM ANSYSCO

Q

(Henkel)

Haldex

OPOWER O JOYSON

Mando

SPICER SUJÁN

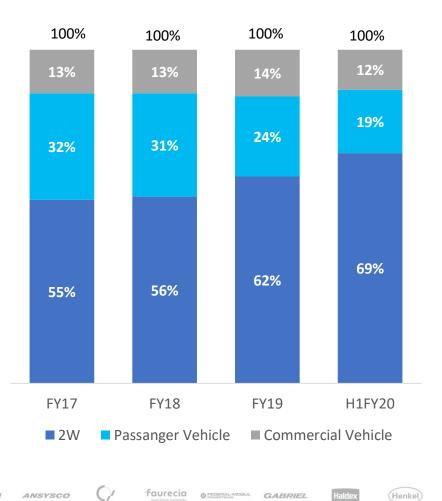
Revenue Mix

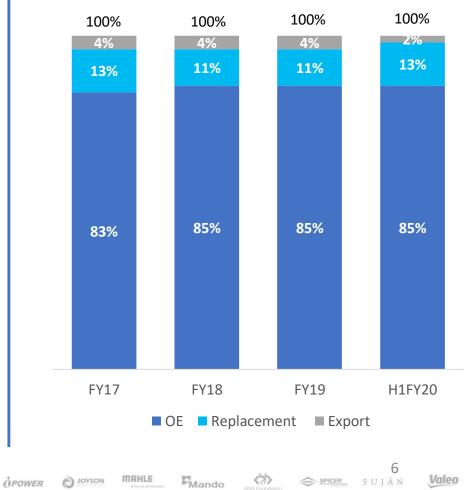




Segment – Mix

Channel – Mix

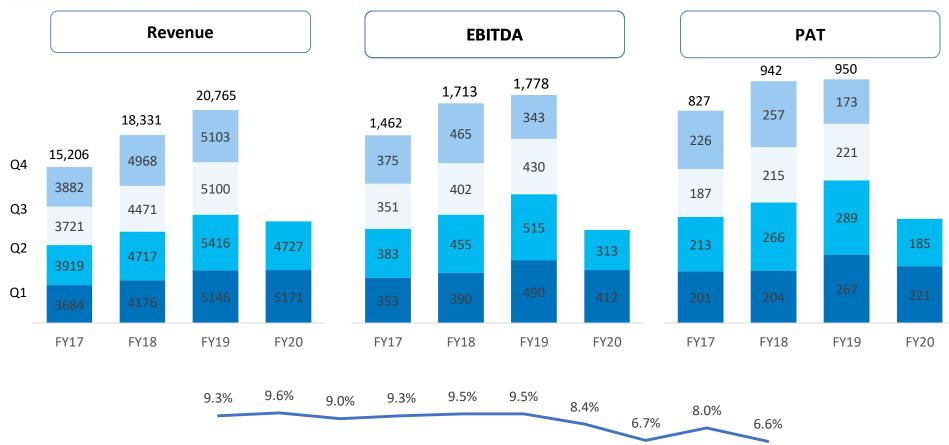




Quarterly Performance Trend

ANAND >>>

GABRIEL



5.3%

Q2FY19

EBITDA % PAT %

OPOWER

4.3%

Q3FY19

NOSAOF Q

4.3%

Q1FY20

Mando

3.4%

Q4FY19

MAHLE

3.9%

Q2FY20

Ś

5.2%

Q1FY19

(Henkel)

(Rs.Mn)

7

Q

4.9%

Q1FY18

5.6%

Q2FY18

5.2%

Q4FY18

Haldex

4.8%

Q3FY18

GABRIEL

SUJÁN SPICER

Balance Sheet



GABRIEL

ASSETS (Rs. Mn.)	Sep-19	Mar-19	EQUITY AND LIABILITIES (Rs. Mn.)	Sep-19	Mar-19
Non-current assets	4,067	3,970	EQUITY	6,130	5,900
Property, Plant and Equipment	2,862	2,955		,	,
Capital work-in-progress	707	538	Equity Share Capital	144	144
Investment Property	22	22	Other Equity	5,986	5,756
Intangible Assets	25	30			
Financial Assets					
Investments	0	0	Non-Current Liabilities	454	436
Loans	10	14	Financial Liabilities		
Others	80	74	Borrowings	82	70
Non-Current Tax Assets (net)	275	279		-	-
Other non-current assets	86	58	Provisions	152	126
			Deferred tax liabilities (net)	171	191
Current assets	5,718	5,722	Other non-current liabilities	49	49
Inventories	1,487	1,653	Current liabilities	3,201	3,356
Financial Assets				5,201	5,550
Investments	548	468	Financial Liabilities		
Trade receivables	2,743	2,843	Trade Payables	2,460	2,610
Cash and cash equivalents	150	48	Other Financial Liabilities	470	502
Other bank balances	438	438		-	
Loans	10	4	Other current liabilities	115	81
Others	40	32	Provisions	156	163
Other Current Assets	301	236			
TOTAL ASSETS	9,785	9,692	TOTAL EQUITY AND LIABILITIES	9,785	9,692

Net Cash of Rs. 1,054 Mn as on 30th Sep'19

Q

Henkel

Haldex

OPOWER

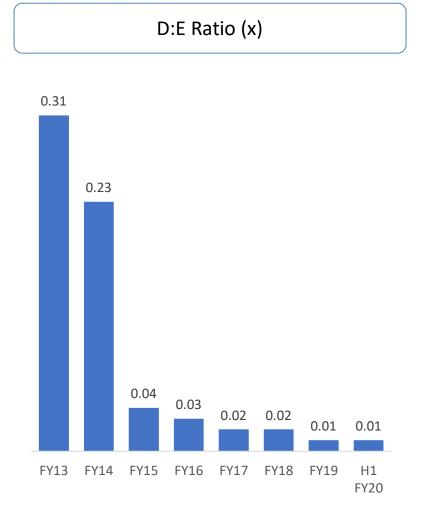
MAHLE CMar

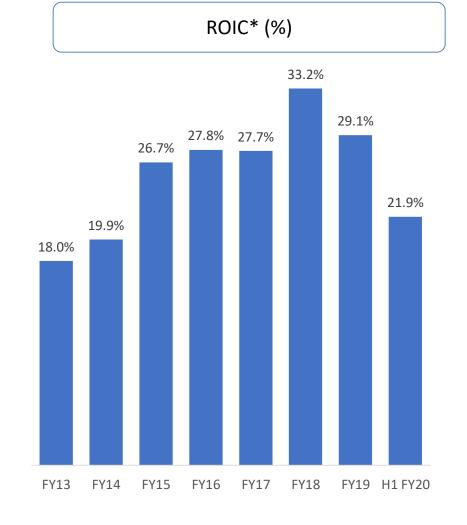
Mando SNS Foundation SUJÁN

Key Ratios









* Invested capital excluding Cash & Bank balances, Mutual Fund investments and returns thereon

ANSYSCO ACYM

Q

(Henkel)

OPOWER NOSAOF Q

Mando SNS Foundation MAHLE

SUJÁN

Valeo

9







PARTICULARS (Rs. Mn)	H1 FY20	H1 FY19
Net Profit Before Tax	540	823
Operating Profit before Working Capital changes	738	977
Cash Generated from Operations	780	544
Direct taxes paid (net of refund)	-139	-188
Net Cash Flow from Operating Activities (A)	641	356
Net Cash Flow from Investing Activities (B)	-357	-111
Net Cash Flow from Financing Activities (C)	-182	-192
Net Increase/(decrease) in Cash and Cash Equivalents (A+B+C)	102	53
Cash and Cash Equivalent at the beginning of the period	48	180
Cash and Cash Equivalent at the end of the period	150	232

Q

"Great Place to Work"



GABRIEL

2019	 Rank #90 among Top 100 Companies to work for in India 	
2018	 Rank #89 among Top 100 Companies to work for in India Ranked in Top 25 workplaces in manufacturing in India 	
2017	 Ranked #2 in Auto & Auto Component Industry 	
	 Rank #52 among Top 100 Companies to work for in India 	
2016	Ranked #3 in Auto Component Industry	THEI
	 Rank #70 among Top 100 Companies to work for in India 	
0045	Ranked #2 in Auto Component Industry	
2015	 Rank #43 among Top 50 Companies to work for in India 	
2012	Ranked #3 in Auto Component Industry	
	 Recognized among the Best Companies in its Industry 	
ACYM ANSYSC	Faurecia Branna Machine GABRIEL Halder Henkel	







MAHLE

Mando



AWARDS / ACCOLADES



GABRIEL



'India's Best Workplaces for Women' – 2019: Top 75



Anand Excellence Award : Best Plant to Work – Gabriel Parwanoo

12

Valeo

SUJÁN



Anand Excellence Award : Best Performance in Supply Chain Management

ACYM ANSYSCO

faurecia OFEDERAL-MOGUL GABRIEL

Haldex

OPOWER O JOYSON

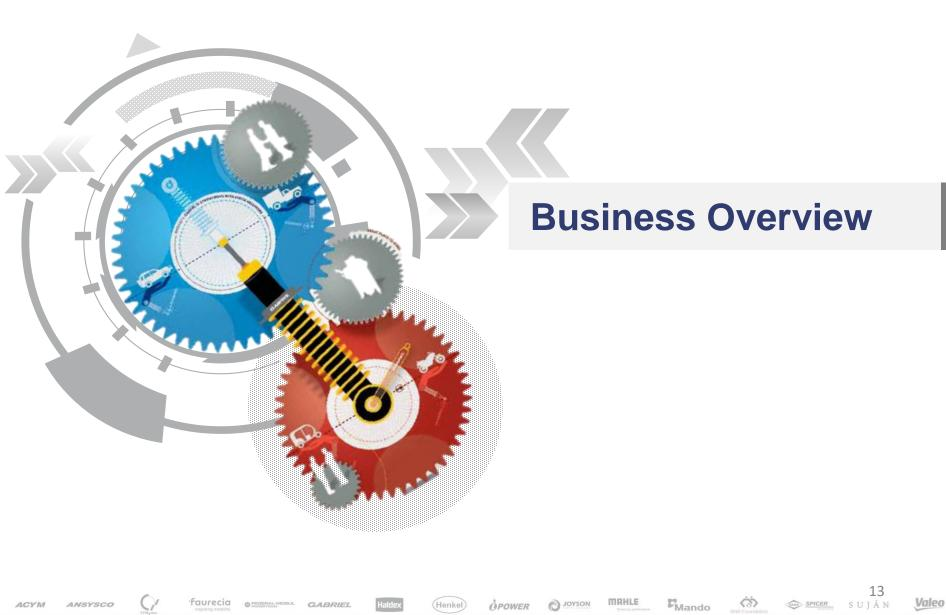
N MAHLE

Mando

3

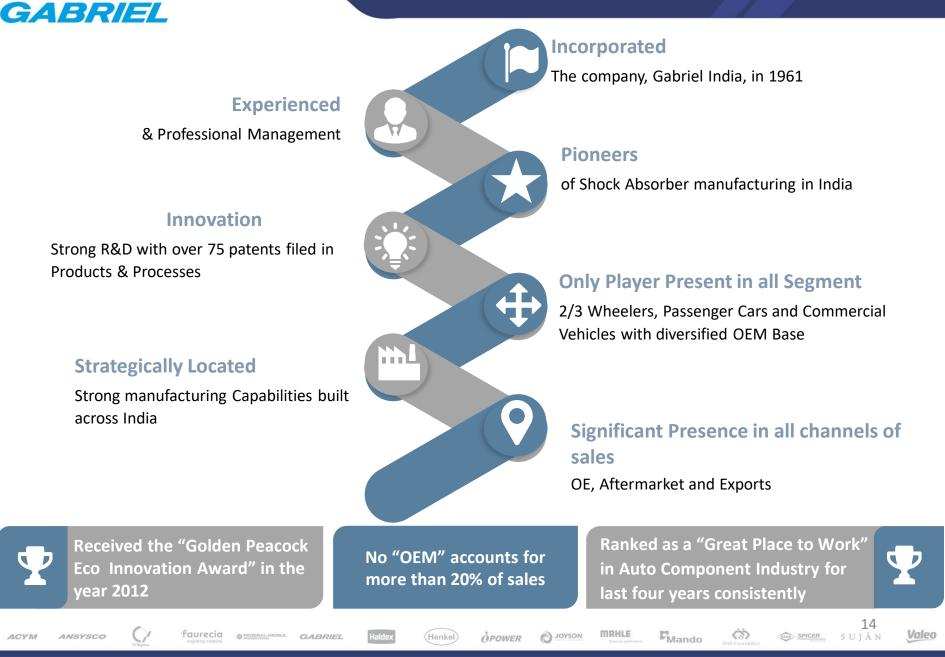






Company at a Glance

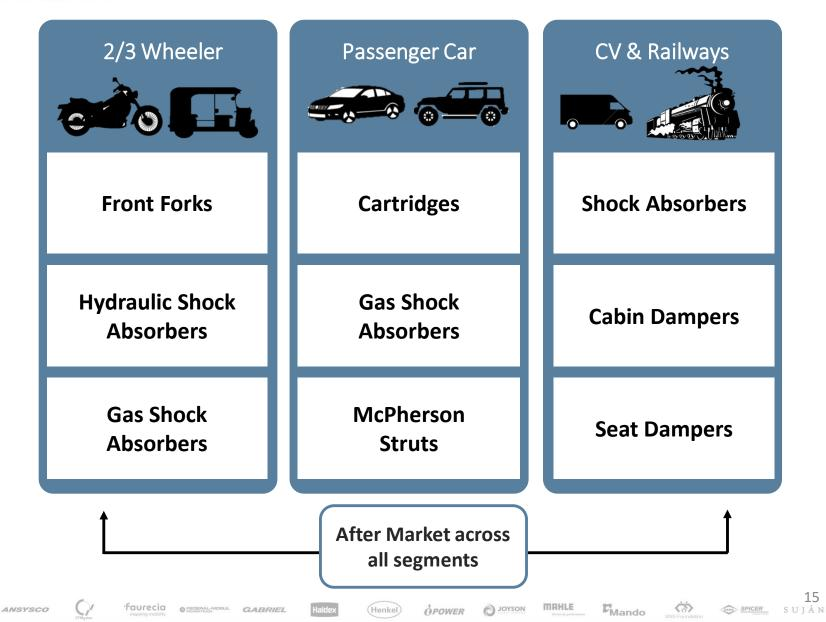




GABRIEL

ACYM

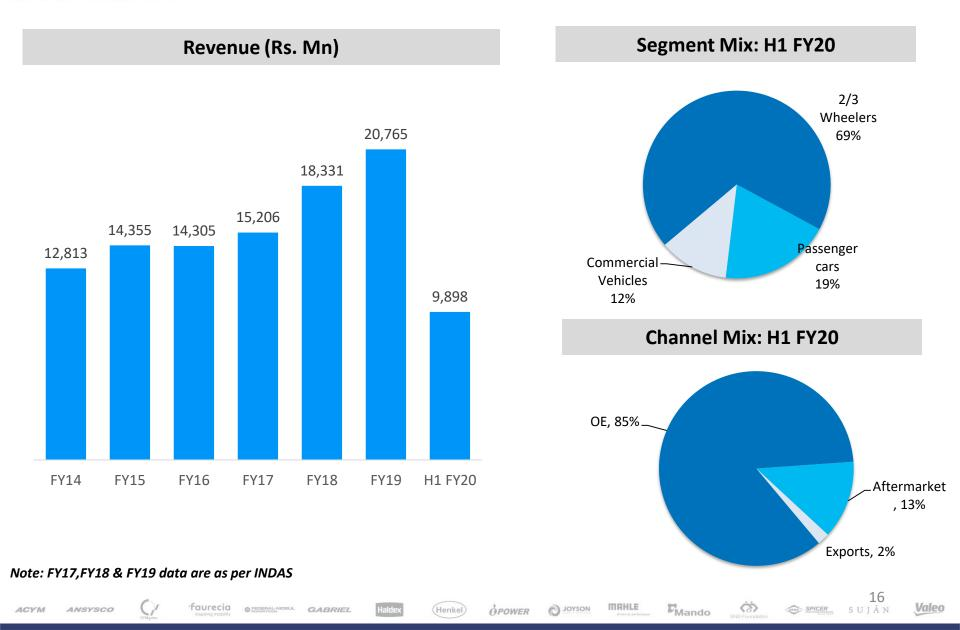




...with Diversified Revenue

GABRIEL





Strategic Manufacturing Footprint

GABRIEL



SML Isuzu Ashok Leyland Auto OEMs Tata Motors >>> Honda Cars >>> Honda Motorcycles **TVS Motors** >>>**GIL Plants** Yamaha India >>> ICML >>**GIL Satellite Locations** ≫ Maruti Suzuki Parwanoo ≫ Suzuki Motorcycles Khandsa Manesar >>> Hero MotoCorp MG Motors Tata Motors \sum Sanand Dewas Tata Motors >>> Honda Motorcycles 🤊 Suzuki Motors Ford Motors Nashik Aurangabad Pune ≫ Bajaj Auto ≫ Piaggio >>> GM Volkswagen Force Motors Volvo Eicher >>> FIAT ≫ Ashok Leyland Royal Enfield Malur ≫ Mahindra Kumbalgodu DAIMLER Tata Motors -----≫ Mahindra Trucks & Buses Toyota Kirloskar Hindustan Motors >>Hosur Mercedes-Benz **TVS Motors** Hyundai >>>>**KIA Motors** 33 BMW Honda Motorcycles *Maps not to scale. All data, information, and maps are provided "as is" without warranty or any representation of accuracy, timeliness or completeness.

Fourecia OF BERAL-MOGUL GABRIEL

A*BRIEL* Haldex


(Henkel) **ÖPOWER**

Mando SNS Foundation

<u>SPICER</u>SUJÁN







Strategy Going Ahead

ACYM ANSYSCO

(Henkel

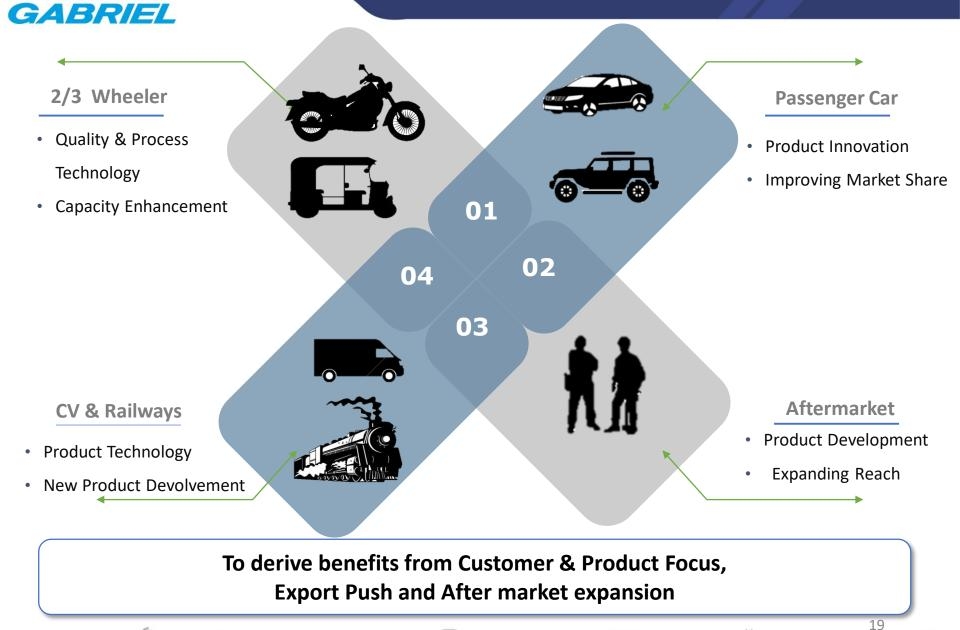
(3)

Valeo

18

Strategic Business Unit Approach





 (γ)

Haldex

el **ÖPOWER** O JOYSON

Diversion MAHLE Mando


ŝ

SUJÁN

SBU Wise – Key Customers







ACYM ANSYSCO

Haldex

(Henkel) OPOWER

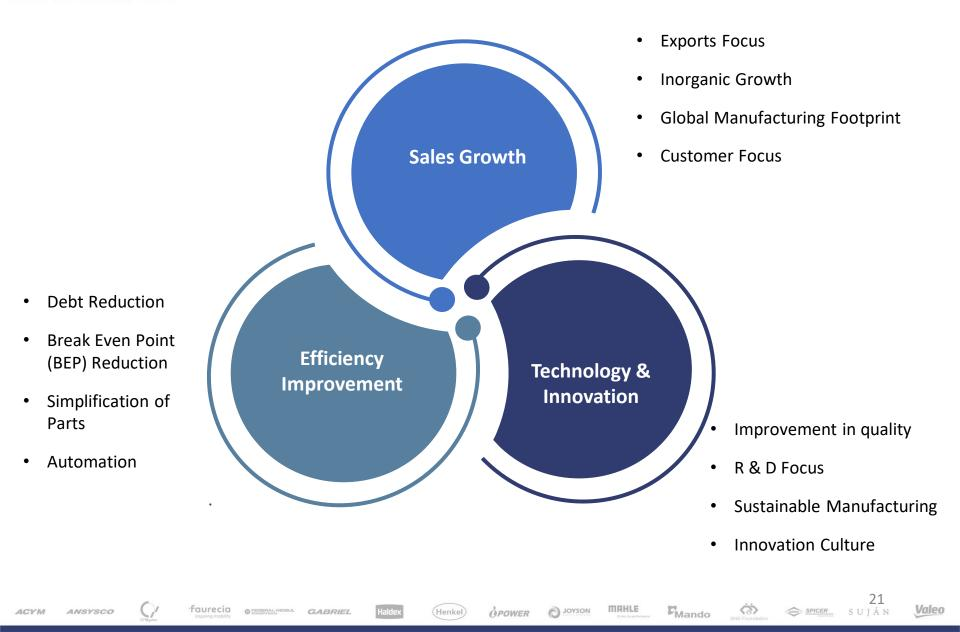
 Mando (À)

SUJÁN

Key Drivers for Growth

GABRIEL







GABRIEL

For further information, please contact:

Company :

Investor Relations Advisors :

Gabriel India Ltd. CIN : L34101PN1961PLC015735 Mr. Rishi Luharuka <u>Rishi.luharuka@gabriel.co.in</u> Strategic Growth Advisors Pvt. Ltd. CIN: U74140MH2010PTC204285 Mr. Jigar Kavaiya / Mr. Varun Divadkar jigar.kavaiya@sgapl.net / varun.divadkar@sgapl.net

+91-9920602034 / +91-9763702204

Mando

www.gabrielindia.com

GABRIEL

www.sgapl.net

ACYM ANSYSCO

 (γ)

(Henkel

Haldex

OPOWER OJOYSON MAHLE

Ś

22 SUJÁN Valeo