

06.11.2023

To,

National Stock Exchange of India Limited **BSE Limited**

Floor-25, PJ Tower, "Exchange Plaza", Bandra-Kurla Complex, Dalal Street,

Bandra (East) Mumbai 400 051 Mumbai 400 001

SYMBOL:- EPIGRAL **Scrip Code: 543332**

Dear Sirs.

Sub.: Earnings Presentation for Un-Audited Financial Results – Q2 FY2024

Ref.: Regulation 30 of the SEBI (Listing Obligations & Disclosure Requirements)

Regulations, 2015

Pursuant to Regulation 30 of SEBI (Listing Obligations and Disclosure Requirements) Regulations, 2015, we are enclosing herewith Earnings Presentation for Un-Audited Financial Results - Q2 FY2024.

The said Earnings Presentation is also available at www.epigral.com in the Investor Relations section.

This is for information and records.

Thanking you,

Yours faithfully, For Epigral Limited (formerly known as 'Meghmani Finechem Limited')

K. D. Mehta Company Secretary and Compliance Officer Membership No. FCS 2051

EPIGRAL

Epigral Limited(formerly known as Meghmani Finechem Limited)

Q2FY24 Earnings Presentation





Disclaimer

This presentation and the accompanying slides (the "Presentation"), which have been prepared by Epigral Limited (the "Company") solely for the information purposes and do not constitute any offer, recommendation or invitation to purchase or subscribe for any securities and shall not form the basis or be relied on in connection with any contract or binding commitment whatsoever. No offering of securities of the Company will be made except by means of a statutory offering document containing detailed information about the Company

Certain statements in this presentation concerning our future growth prospects are forward looking statements which involve a number of risks and uncertainties that could cause actual results to differ materially from those in such forward-looking statements. The Risk and uncertainties relating to the statements include, but are not limited to, risks and uncertainties regarding fiscal policy, competition, inflationary pressures and general economic conditions affecting demand / supply and price conditions in domestic and international markets. The company does not undertake to update any forward -looking statement that may be made from time to time by or on behalf of the company.

This Presentation has been prepared by the Company based on information and data which the Company considers reliable. This Presentation may not be all inclusive and may not contain all of the information that you may consider material. Any liability in respect of the contents of, or any omission from, this Presentation is expressly excluded. The Company does not make any promise to update/provide such presentation along with results to be declared in the coming years.



Company Overview



Founded: 2007



Employees: 900+



Capacity: Chlor-Alkali# – 421 KTPA Derivatives# – 190 KTPA



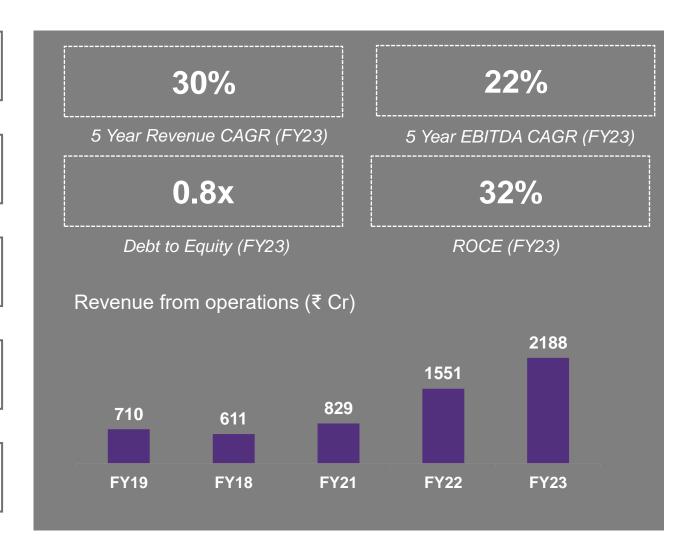
Certified:

Responsible Care Certificate



Manufacturing facility:

Fully-integrated & automated complex





Our Journey

FY 2007

Epigral Ltd (MFL) incorporated

FY 2010

Commissioned 1st Plant

- Caustic Soda 119 KTPA
- CPP 40 MW

FY 2015

Increased capacity to

- Caustic Soda 167
 KTPA
- CPP 60 MW

FY 2017

Commissioned

Caustic Potash –
 21 KTPA

Converted all Membrane to Zero Gap FY 2020

Commissioned

Chloromethanes –
 50 KTPA

Announced Capex

Epichlorohydrin –
 50 KTPA

FY 2021

Commissioned

Hydrogen Peroxide60 KTPA

Increased capacity to

- Caustic Soda 294
 KTPA
- CPP 96 MW

Awarded "Responsible Care" Certificate

FY 2022

Listed as an independent entity on 18th August 2021

Announced Capex

- Chlorotoluene & Value Chain
- Setting up R&D
 Centre

FY 2023

Commissioned

- Epichlorohydrin 50 KTPA
- CPVC Resin 30 KTPA

Increased capacity to
Caustic Soda – 400 KTPA
CPP – 132 MW

Announced Capex

- 18.34 MW Green Hybrid Power Plant
- CPVC Resin 45 KTPA

FY 2024

Renamed company from Meghmani Finechem to Epigral

Commissioned

 18.34 MW Green Hybrid Power Plant

Announced Capex

CPVC Compound –
 35 KTPA



Q2FY24 - Key Highlights

Q2FY24 Operational Highlights:

- YoY volume grew by 21% and QoQ grew by 12%. Majorly growth is coming from Derivatives & Specialty segment and partially from Chlor-Alkali business
- Capacity utilization stood at 77% in Q2FY24 vs 71% in Q1FY24
- Realizations of all the products were down in Q2FY24 both YoY and QoQ on account slow down in key industries and destocking continued in the quarter

Q2FY24 Financial Highlights:

- o QoQ, Revenue grew by 5% to ₹ 478 Cr on account of growth in volume and despite fall in realizations
- Revenue contribution from Derivatives & Specialty segment increased to 46% in Q2FY24 vs 37% in Q1FY24 and 29% in Q2FY23
- QoQ, EBITDA grew by 13% to ₹ 108 Cr. Margin stood at 23% vs 21% in Q1FY24 on account of increase in volume led to improve in efficiency, despite fall in realizations
- o QoQ, PAT up by 20% to ₹ 38 Cr. PAT margin stood at 8% vs 7% in Q1FY24
- ROCE stood at 21% and Net Debt/EBITDA stood at 1.8x



Q2FY24 - Key Highlights

H1FY24 Strategic Highlights:

- Capex / Expansions
 - Epigral announced to enter into CPVC Compound with a capacity of 35,000 TPA. This expansion is expected to get commission in Q4FY24
 - Epigral commissioned 18.34 MW Wind Solar Hybrid Power Plant in Q1FY24
 - Expansion of CPVC Resin capacity of 45,000 TPA and Chlorotoluenes Value Chain is on schedule and expected to get commission by Q4FY24
- Meghmani Finechem Limited is rebranded to Epigral Limited. This renaming is undertaken to strengthen the corporate brand in line with the company's commitment to transform the company as a global multi-product chemical conglomerate and enhance our reputation as an integral partner for esteemed clients and our stakeholders



CMD Message

"We witnessed sales volume growth both on YoY and QoQ basis. This led to 5% revenue growth and 20% PAT growth in the sequential quarter, despite a drop in realizations. Our capex commissioned last year contributed to this volume growth even in this tough business environment. We have been witnessing green shoots in the quarter gone by and are expecting further improvement in quarters to come; Epigral is well placed to reap the benefits on account of contribution from the Derivatives & Specialty segment and the capex commissioned last year and all our future expansion plan.

As we had conveyed in the past, we are moving towards Derivatives & Specialty segment. In line with that our revenue contribution from Derivatives & Specialty segment has increased to 46% in Q2FY24 vs 29% for a similar quarter last year. We are committed and focused to diversify our business model and bring consistent growth.

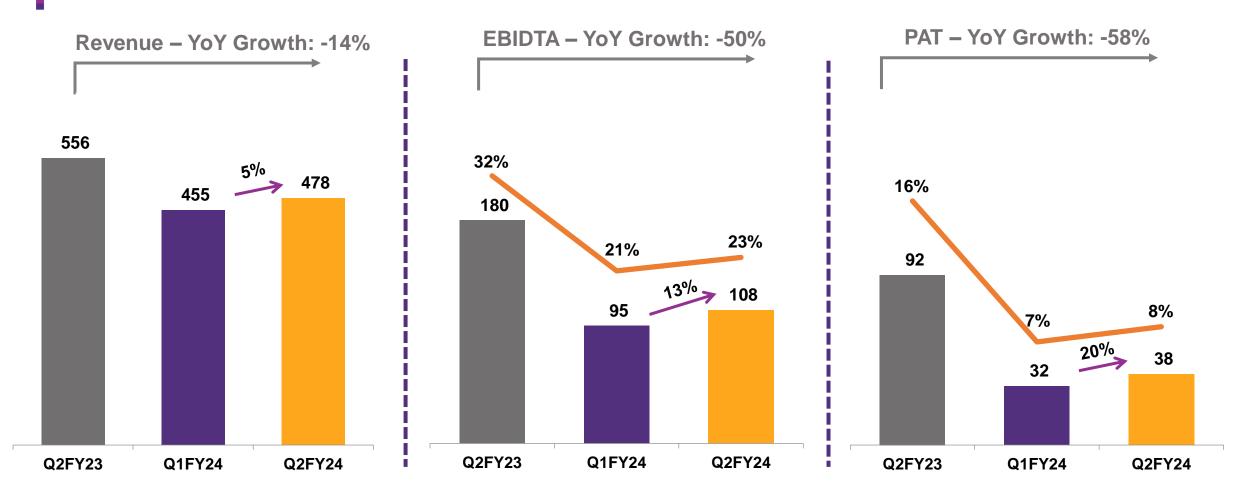
Our capex for new projects are on schedule and will get commission on committed timelines and will drive growth for FY2025. The R&D center is another strong pillar for our future growth in the Specialty Chemical segment.

We believe that the demand scenario has improved a bit and will improve further from coming quarters and Epigral will execute its expansion plans in line with that to grab the market opportunities."

- Mr. Maulik Patel, Chairman and Managing Director



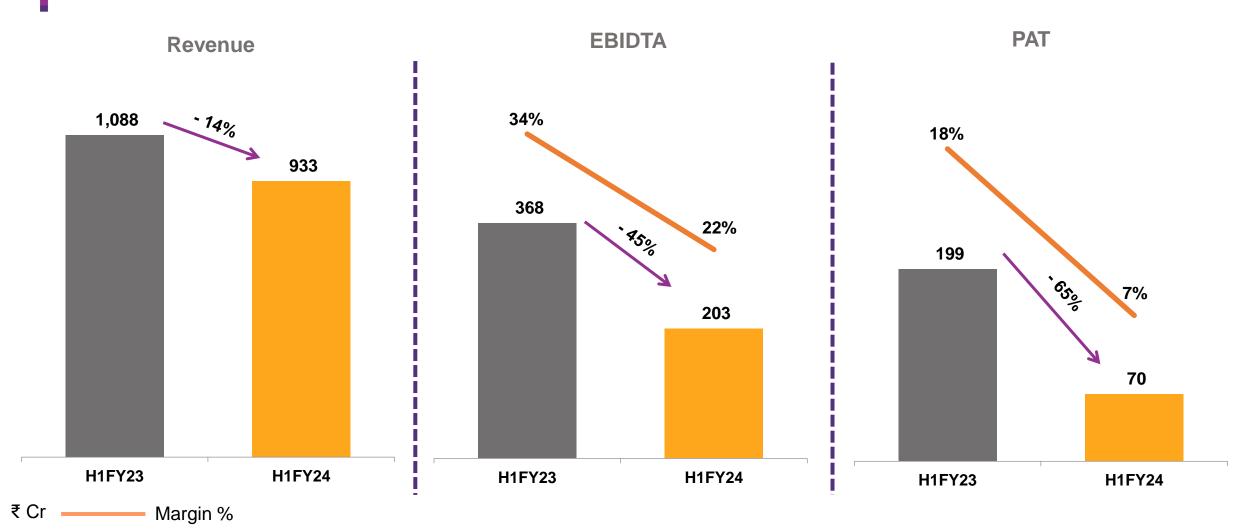
Q2FY24 Financial Highlights



₹ Cr — Margin -%

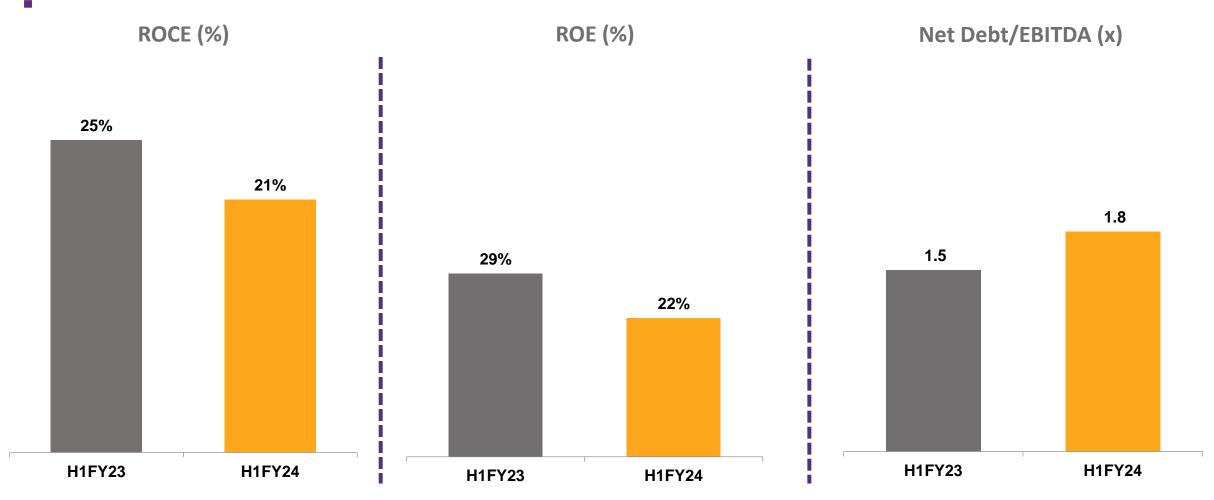


H1FY24 Financial Highlights





Key ratios

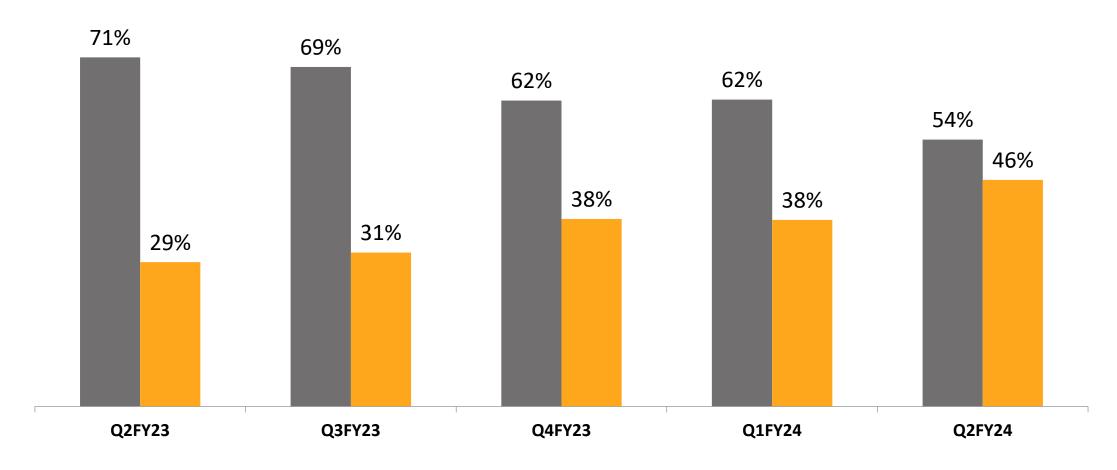


^{*}TTM EBIT, PAT and EBITDA are considered for above ratios

^{**}Capital employed in ROCE includes Capital Work in Progress



Revenue Transition towards Derivatives & Specialty Chemicals



- Chlor-Alkali

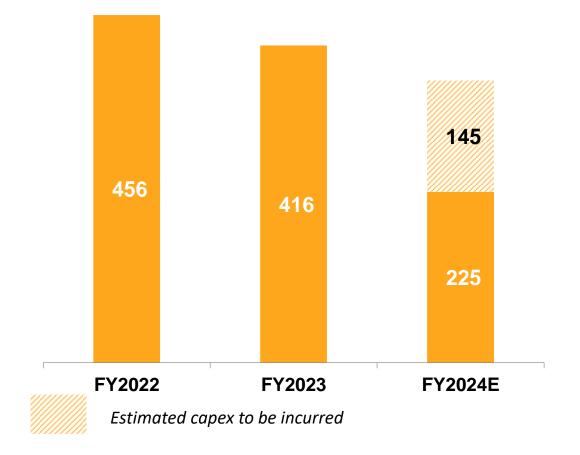
- Derivatives & Specialty Chemical



Project Update as on 30th September 2023

Capex Spends - ₹ Cr

Product	Capacity	Expected Commissioning Date	% of project completed
Chlorotoluene & its value chain	-	Q4FY24	80%
CPVC Resin (Additional)	45 KTPA	Q4FY24	85%
CPVC Compound	35 KTPA	Q4FY24	40%





Focused on ESG

ENVIRONMENT



- Focused on using best technology to manage critical resources, to moderate the consumption of energy and natural resources and drive operations efficiently
- o Focus is to manufacture more from less, basis for environment responsibility
- o Entered in JV to set up 18.34 MW Wind-Solar Hybrid Power Plant for internal consumption
- o Intend is to minimize effluents discharge while moderating water consumption
- o First company to produce sustainable bio-based Epichlorohydrin
- Safety protocols imbibing in the culture of the company and timely management review safety systems with quantified leading and lagging indicators



SOCIAL RESPONSIBILITY



- Employees Investment in culture of excellence, timely training, scope for growth, talent investment, extensive safety provisions and supporting financially and mentally in difficult times
- Community Engaged community around manufacturing plant. Supporting them in difficult times. Deeply rooted CSR in the area of education, health & family welfare, sustainable livelihood, infrastructure and other social activities
- Customers and vendors Strong and long relation with customers and vendors. Over a period built on ecosystem of vendors and primary customers

GOVERNANCE



- o Qualified and experienced board driving strategic decisions, ethics and values
- o Focus on managing the business in transparent manner with all stakeholders
- o All the strategic decisions are taken considering interest of minority shareholders
- o Reputed statutory auditor BSR & Co. LLP
- o Timely disclosure of material announcements



Income Statement

Particulars (₹ Cr)	Q2FY24	Q2FY23	YoY % Change	Q1FY24	QoQ % Change
Total Revenue	479	557	-14%	456	5%
Gross Profit	176	246	-28%	163	8%
Gross Margin (%)	37%	44%		36%	
EBITDA	108	180	-40%	95	13%
EBITDA Margin (%)	23%	32%		21%	
Depreciation	32	26	21%	31	2%
Finance Cost	21	14	48%	18	16%
PBT	56	142	-60%	48	18%
PAT	38	92	-58%	32	20%
PAT Margin (%)	8%	16%		7%	
EPS (₹)	9.2	22.0	-58%	7.6	20%



Historic Income Statement

Particulars (₹ Cr)	FY19	FY20	FY21	FY22	FY23	
Total Revenue	720	613	831	1,555	2,196	
Gross Profit	431	300	407	716	951	
Gross Margin (%)	61%	49%	49%	46%	43%	
EBITDA	312	194	261	509	689	
EBITDA Margin (%)	44%	<i>32</i> %	32%	33%	31%	
Depreciation	54	44	74	86	109	
Finance Cost	25	11	29	44	66	
PBT	242	141	161	383	523	
PAT	183	112	101	253	353	
PAT Margin (%)	25%	18%	12%	16%	16%	
EPS (₹)	25.1	27.0	24.3	60.8	85.0	



Historic Balance Sheet

Assets (₹ Cr)	FY22	FY23	H1FY24	Liabilities (₹ Cr)	FY22	FY23	H1FY24
Fixed Assets	1,657	1,962	2,156	Share Capital	42	42	42
Financial Assets	8	28	28	Reserves & Surplus	684	1,028	1,087
Other Non-current Assets	11	23	26	Long-Term Borrowings	557	435	432
Inventories	154	212	197	Redeemable Preference Shares	211	110	110
Trade Receivables	256	166	191	Other Non-current Liabilities	97	171	185
Cash & Bank Balances	25	15	12	Short Term Borrowings	221	332	427
Loans & Advances	0	0	0	Trade Payables	88	110	140
Other Current Assets	11	26	38	Other Current Liabilities	223	205	226
				Short Term Provisions	0	0	0
Total	2,124	2,432	2,649	Total	2,124	2,432	2,649

EPIGRAL Enhance to Exceed

Epigral Ltd (formerly known as Meghmani Finechem Ltd), incorporated in 2007, is a leading integrated manufacturer of chemicals in India. The company has state of the art manufacturing facilities in Gujarat, Dahej – a leading PCPIR region in the country. Epigral's Dahej facility is a backward and forward integrated and automated complex with a well-established infrastructure and Captive Power Plants. In India, Epigral is the 1st to set up an Epichlorohydrin plant and largest capacity plant of CPVC Resin. Epigral is India's 4th largest manufacturer of Caustic Soda, Chlorine and Hydrogen and a leading manufacturer of Caustic Potash, Chloromethanes and Hydrogen Peroxide.

Epigral is strengthening its position in the specialty chemical segment by expanding CPVC Resin capacity to 75,000 TPA, setting up CPVC Compound capacity of 35,000 TPA, entering into Chlorotoluene & value chain and setting up R&D centre. The company is focused on sustainable value creation for all its stakeholders and has been awarded with the Responsible Care certificate.

For further information

Please log on to website - www.epigral.com

Milind Kotecha
Investor Relations
milind.kotecha@epigral.com

Corporate Office

Epigral Tower, B/h Safal Profitaire, Corporate Road, Prahladnagar, Ahmedabad 380015, Gujarat, India

Manufacturing Site

CH/1 and CH/2, GIDC Industrial Estate, Dahej, Tal. Vagra, Dist. Bharuch – 392130, Gujarat, India