DATAMATICS

November 02, 2023

To.

Corporate Communication Department

BSE Limited

Phiroze Jeejeeboy Towers, Dalal street, Mumbai - 400 001.

BSE Scrip Code: 532528

Listing Department

National Stock Exchange of India Limited Exchange Plaza, Bandra Kurla Complex,

Bandra (East), Mumbai - 400 051.

Symbol: DATAMATICS

Sub.: Investor Presentation on Unaudited Financial Results for Q2 FY24

With reference to the captioned regulation, please find attached the presentation on the Unaudited Financial Results of the Company for the quarter and half year ended September 30, 2023.

The presentation will also be uploaded on the website of the Company <u>www.datamatics.com</u>.

Kindly take the above on your record.

Thanking you,

For Datamatics Global Services Limited


Divya Kumat EVP, Chief Legal Officer and Company Secretary

(FCS: 4611) Encl.: As above

DATAMATICS

Investor Presentation

Q2FY24



D

Disclaimer

This presentation and the following discussion may contain "forward looking statements" by Datamatics Global Services ("DGS" or the Company) that are not historical in nature. These forward looking statements, which may include statements relating to future results of operations, financial condition, business prospects, plans and objectives, are based on the current beliefs, assumptions, expectations, estimates, and projections of the management of DGS about the business, industry and markets in which DGS operates.

These statements are not guarantees of future performance, and are subject to known and unknown risks, uncertainties, and other factors, some of which are beyond DGS' control and difficult to predict, that could cause actual results, performance or achievements to differ materially from those in the forward looking statements. Such statements are not, and should not be construed, as a representation as to future performance or achievements of DGS.

In particular, such statements should not be regarded as a projection of future performance of DGS. It should be noted that the actual performance or achievements of DGS may vary significantly from such statements.









About

Datamatics

D

Datamatics Overview

We enable enterprises to go Deep in Digital to boost their productivity, customer experience, and competitive advantage.



Strong Revenue and PAT Growth

H1FY24 Revenue INR 768 Crore 10.2% revenue CAGR and 19.4% PAT CAGR for the last decade



Healthy Financials

Total Cash and Investments INR 581 Crore



Products

TruCap+, TruBot, FINATO, TruBl, TruAl, TruFare



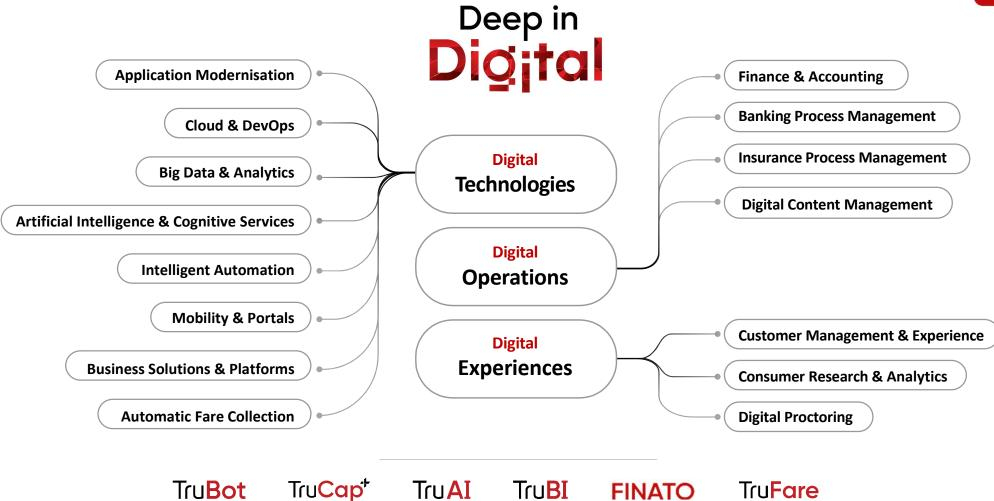
Clientele

300+ Significant Customers Worldwide Added 15 new clients in Q2 FY24



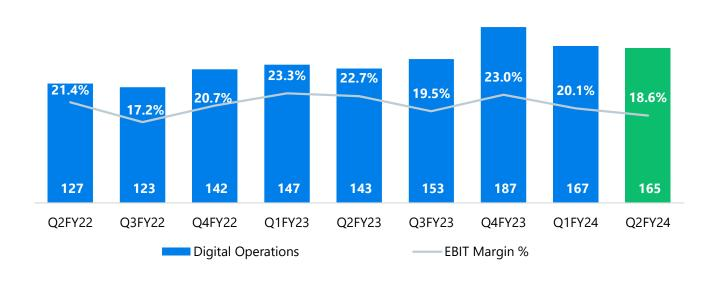
Attrition 8.5% (half-yearly)







Digital Operations (Figures in INR Crore)



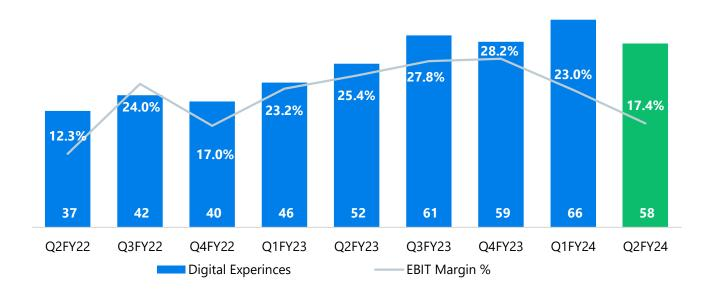
In the true spirit of partnership, we never had a feeling that Datamatics is a vendor or a service provider. We have co-owned and had joint accountability over transformation of our procure-to-pay process

Group CFO, A Multi-national Home Appliances Company

- 44% of total revenue
- Grew at 15% YoY in Q2FY24
- 18.6% EBIT margin in Q2FY24



Digital Experiences (Figures in INR Crore)



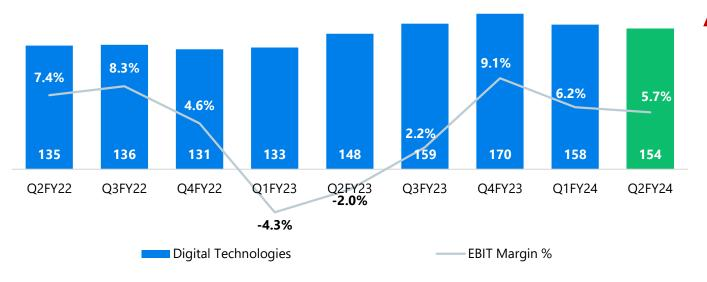
Datamatics helped us implement a new proctoring platform. One of the things that distinguish Datamatics from other companies is their level of understanding and expertise in what they do.

President, Global Operations A Global Provider of Testing Services & Talent Assessment Solutions

- 15% of total revenue
- Grew at 11.6% YoY in Q2FY24
- 17.4% EBIT margin in Q2FY24



Digital Technologies (Figures in INR Crore)



We collaborated with Datamatics to automate customer invoice processing. Datamatics has done a great job of recognizing our challenges and enhancing the process.

Managing Director, A Global Leading Distributor of IT Products & Services

- 41% of total revenue
- Grew at 4.0% YoY in Q2FY24
- 5.7% EBIT margin in Q2FY24

Journey So Far...

1975	Datamatics incorporated
1983	India's 1st offshore development centre for Wang Labs, USA
1989	1st to develop & export S/W via satellite to Bell Labs

2003	Acquired Saztec USA					
2003	Acquired Corpay for Accounts Payable solutions USA					
2003	BUPA on boarded as customer					
2004	IPO					
2006	JV with Cybercom					
2007	Launch of iPM & iQ					

2017	Acquired TechJini, boutique mobile & web technology provider India
2018	Acquired RJGlobus Solutions, voice & text based customer service provider
2019	Gartner Peer Insights Customer choice for TruBot
2020	Launched TruBot 4.0
2021	Divested stake in Cignex
2022	Featured in Gartner Magic Quadrant for F&A BPO Services

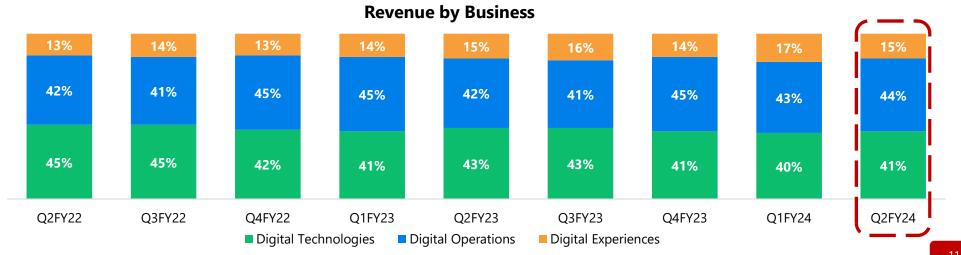
1975 - 1990 1991 - 2000 2001 - 2010 2011 - 2015 2016 - Present

1992	India's 1st e-publishing co						
1998	1st in India & 2nd in the world to obtain ISO 9002 certification in e-publishing						
1999	Most innovative S/W product awarded by the Prime Minister of India						

	•
2011	Launched DataLabs
2011	Acquired Cignex, open source ECM (USA)
2013	Acquired PMG, publishing service provider (India)
2014	Launched own RPA product – TruBot
2015	Acquired TruBl from MAIA Intelligence (India)









Growth Strategy & Investment Rationale




Investment Rationale: Business

IP Products

 Developed own IP products in high growth markets - TruCap+, TruBot, FINATO, TruBI, TruAI, TruFare

Healthy Financials

Solid Cash flow and resilient margins



Strong R&D Centre

 DataLabs focused on new age technology areas - AI & Cognitive Science, RPA, IDP

Deep in Digital

 Al-first approach at the core of Deep in Digital strategy

Focus on International Markets

Established strong presence in US market



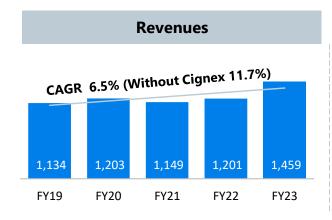
Financial

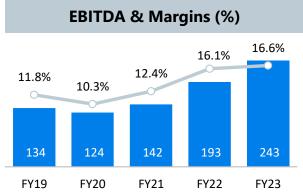
Performance

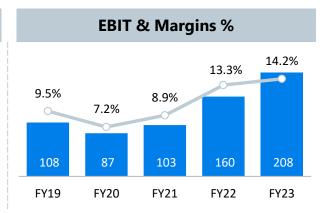


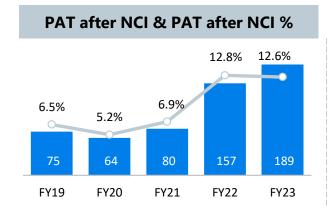
Key Performance Indicators

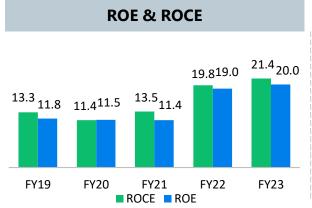
(Figures in INR Crore)

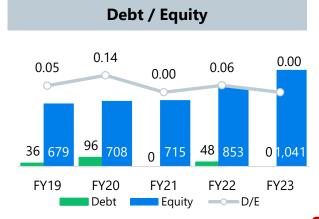














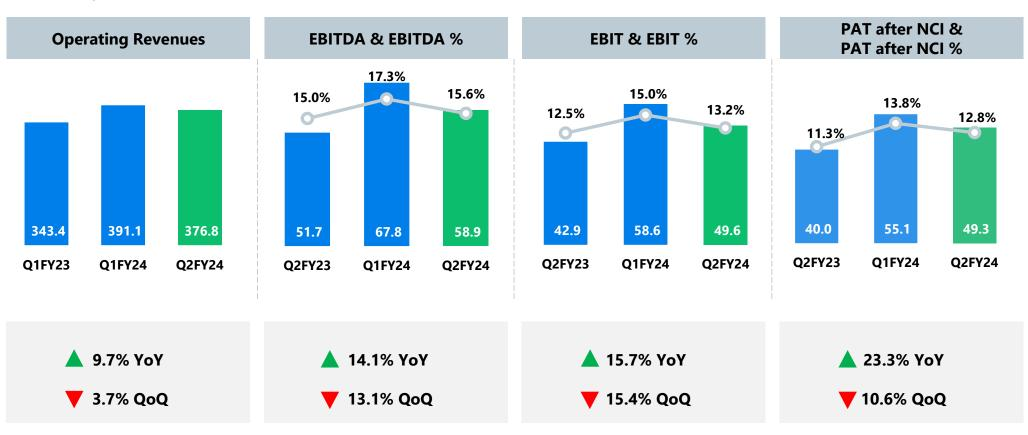
Consolidated Financial Summary – Q2FY24

Particulars (in INR Crore)	Q2FY24	Q1FY24	QoQ Growth	Q2FY23	YoY Growth	H1FY24	H1FY23	YoY Growth
Revenue from Operations	376.8	391.1	(3.7%)	343.4	9.7%	767.9	670.3	14.6%
Other Income	9.4	9.1	3.5%	9.6	(2.2%)	18.5	22.8	(18.8%)
Total Revenue	386.2	400.2	(3.5%)	353.0	9.4%	786.4	693.1	13.5%
EBITDA	58.9	67.8	(13.1%)	51.7	14.1%	126.7	99.5	27.4%
EBITDA Margin (%)	15.6%	17.3%	(169Bps)	15.0%	60Bps	16.5%	14.8%	166Bps
EBIT	49.6	58.6	(15.4%)	42.9	15.7%	108.2	82.1	31.7%
EBIT Margin (%)	13.2%	15.0%	(183Bps)	12.5%	68Bps	14.1%	12.3%	183Bps
PBT	58.6	67.2	(12.9%)	51.5	13.6%	125.8	103.1	22.0%
PBT Margin (%)	15.2%	16.8%	(163Bps)	14.6%	57Bps	16.0%	14.9%	112Bps
PAT (After non-controlling interest)	49.3	55.1	(10.6%)	40.0	23.3%	104.3	83.4	25.2%
PAT Margin (%)	12.8%	13.8%	(101Bps)	11.3%	144Bps	13.3%	12.0%	124Bps
Basic & Diluted EPS (INR)	8.36	9.34	(10.6%)	6.78	23.3%	17.70	14.14	25.2%



Consolidated Financial Highlights – Q2FY24

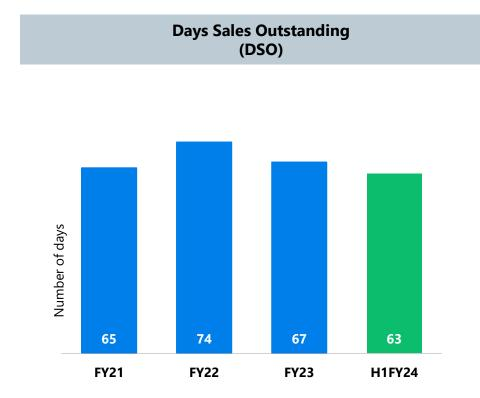
(Figures in INR Crore)



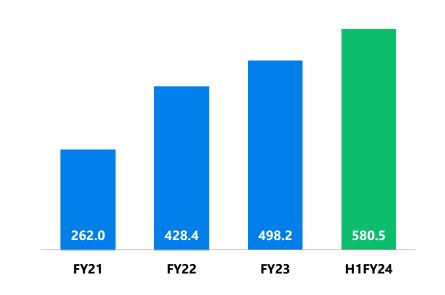


Balance Sheet Metrices – Q2FY24

(Figures in INR Crore)



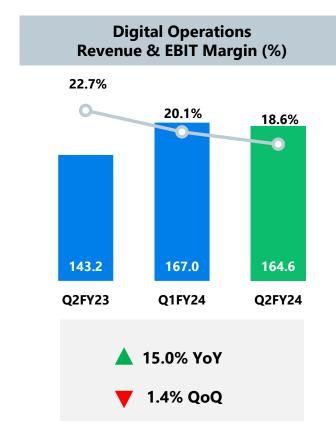
Total Cash & Investments (Net of debt)

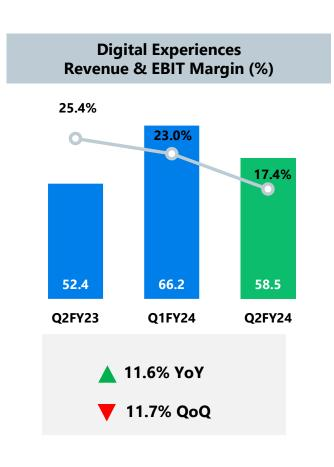


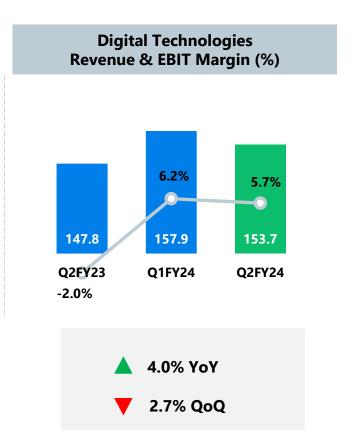


Revenue Segment Analysis – Q2FY24

(Figures in INR Crore)

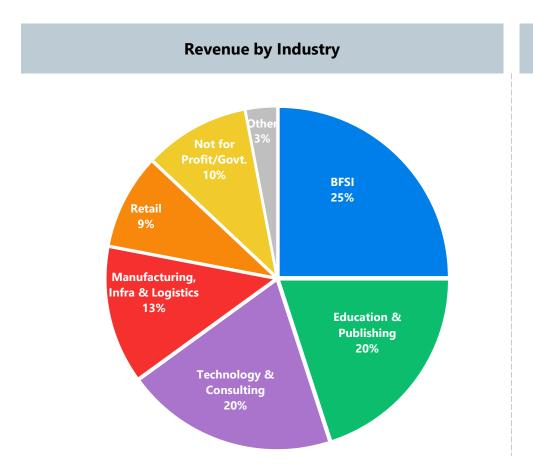


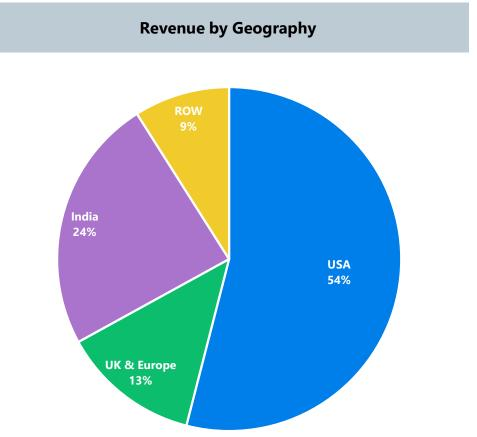






Revenue Segment Analysis – Q2FY24





D

Client Concentration – Q2FY24

Client concentration maintained at a comfortable level





Key Deal Wins – Q2FY24

A leading US based logistics provider selects Datamatics for Digital Finance A multinational automotive manufacturing company selects Datamatics for automating finance function An engineering and applied technology company in US selects Datamatics for low-code enterprise application development

A US based quality assurance company selects Datamatics for next generation digital services

A leading manufacturer of electric goods selects Datamatics for transforming CFO backoffice operations

A leading marketer of wines and spirits selects Datamatics for Intelligent Automation solutions



Recognition



Key Recognition – Q2 FY24



Major Contender

Finance and Accounting Outsourcing (FAO)
PEAK Matrix® Assessment 2023



Disruptors

HFS Horizons: F&A Service Providers, 2023



Technology Leader

Quadrant SPARK Matrix™: Intelligent Process Automation (IPA) Services, 2023



Major Players

Intelligent Automation in Banking NEAT



Technology Leaders

Quadrant SPARK Matrix™: Data Management and Analytics Services, 2023



Challengers

Application Modernization Services 2023 RadarView™



Aspirants

Customer Experience Management (CXM) Services PEAK Matrix® Assessment 2023-Americas

DATAMATICS

Thank You

For Further Queries Contact:

Mr. Sandeep Mantri

Chief Financial Officer



investorrelations@datamatics.com











pratik.jagtap@in.ey.com



asha.gupta@in.ey.com

© Copyright 2022 Datamatics Global Services Limited and its subsidiaries (hereinafter jointly referred as Datamatics). All rights reserved.

Contents in this document are confidential and proprietary to Datamatics. No part of this document should be reproduced, published, transmitted or distributed in any form or by any means, electronic, mechanical, photocopying, recording or otherwise, nor should be disclosed to third parties without prior written approval from the marketing team at Datamatics.