

November 07, 2023

To,

**BSE Limited** 

Phiroze Jeejeebhoy Towers, Dalal Street,

Fort, Mumbai – 400 001.

**BSE Scrip Code: 543932** 

To,

The National Stock Exchange of India Limited

"Exchange Plaza", Bandra – Kurla Complex,

Bandra (EAST), Mumbai – 400 051

**NSE SYMBOL: IDEAFORGE** 

Sub: Investor/Analyst Presentation for the Quarter and Half Year ended September 30, 2023.

Dear Sir/Ma'am,

This is further to our letter dated November 03, 2023 intimating about an Earnings Conference Call to be hosted by the Company on Wednesday, November 08, 2023 at 11.00 a.m. (IST) post announcement of Unaudited Financial Results (Standalone & Consolidated) for the quarter and half year ended September 30, 2023.

Pursuant to the Regulation 30 of the SEBI (Listing Obligations and Disclosure Requirements) Regulations, 2015, we are enclosing herewith a copy of the presentation to Investor/Analysts on Unaudited Financial Results (Standalone & Consolidated) of the Company for quarter and half year ended September 30, 2023.

The details of Investor/Analyst presentation are attached herewith and also being uploaded on Company's website at <a href="https://www.ideaforgetech.com">www.ideaforgetech.com</a>

Kindly take the same on your records.

Thanking you,
Yours faithfully
For ideaForge Technology Limited

Sonam Gupta Company Secretary Membership No. A53881

Encl: as above



# Investor Presentation

Q2 FY24

November 2023

#### Disclaimer

This presentation has been prepared by and is the sole responsibility of ideaForge Technology Limited (the "Company"). By accessing this presentation, you are agreeing to be bound by the trailing restrictions.

This presentation does not constitute or form part of any offer or invitation or inducement to sell or issue, or any solicitation of any offer or recommendation to purchase or subscribe for, any securities of the Company, nor shall it or any part of it or the fact of its distribution form the basis of, or be relied on in connection with, any contract or commitment thereof. In particular, this presentation is not intended to be a prospectus or offer document under the applicable laws of any jurisdiction, including India. No representation or warranty, express or implied, is made as to, and no reliance should be placed on, the fairness, accuracy, completeness or correctness of the information or opinions contained in this presentation. Such information and opinions are in all events not current after the date of this presentation. There is no obligation to update, modify or amend this communication or to otherwise notify the recipient if the information, opinion, projection, forecast or estimate set forth herein, changes or subsequently becomes inaccurate.

Certain statements contained in this presentation that are not statements of historical fact constitute "forward-looking statements." You can generally identify forward-looking statements by terminology such as "aim", "anticipate", "believe", "continue", "could", "estimate", "expect", "intend", "may", "objective", "goal", "plan", "potential", "project", "pursue", "shall", "should", "will", "would", or other words or phrases of similar import. These forward-looking statements involve known and unknown risks, uncertainties, assumptions and other factors that may cause the Company's actual results, performance or achievements to be materially different from any future results, performance or achievements expressed or implied by such forward-looking statements or other projections. Important factors that could cause actual results, performance or achievements to differ materially include, among others: (a) our ability to successfully implement our strategy, (b) our growth and expansion plans, (c) changes in regulatory norms applicable to the Company, (d) technological changes, (e) investment income, (f) cash flow projections, and (g) other risks.

This presentation is for general information purposes only, without regard to any specific objectives, financial situations or informational needs of any particular person. The Company may alter, modify or otherwise change in any manner the content of this presentation, without obligation to notify any person of such change or changes.



#### ideaForge - at a glance

Pioneer & **Market Leader** 



#1

Ranked no. 1 in India (FY22)1 **50%** 

Market share (FY22) in India #7

Ranked no. 7 globally in dual use case<sup>2</sup>

1st

Organisation to indigenously develop **VTOL UAVs** 

**Operational** Metrics





400,000+

Flights completed by our customers<sup>3</sup>

5 mins

An ideaForge drone take-off every five mins<sup>4</sup>

>48,000

Flights launched in FY24<sup>5</sup>

64

Patent pending + granted<sup>6</sup>

**Well Recognized** in the Industry





**Dun & Bradstreet Business Excellence Award 2023** 



**SIDM Champion Award** for 'Technology and **Product Innovation'** 



India Business Leader Award by CNBC-TV18 for 'The Disruptor' 2023



National Technology Award under MSME Category 2023

- 1. Based on PLI Scheme data 2022
- As of 31 December 2022, based on a global report
- 3. As of 30 September 2023, for surveillance & mapping operations

- 4. On an average for surveillance & mapping in FY24
- As of 30 September 2023
- 6. As of 30 September 2023 25 granted & 39 pending



# Q2FY24 Financials



### **Q2 FY24 Performance Highlights**

Revenue from Operations

Rs. 237.3 Mn

-75.6% (Q-o-Q)

**EBITDA** 

Rs. 70.4 Mn

29.7%

Profit Before Tax (PBT)

Rs. 13.3 Mn

5.6%

Profit After Tax (PAT)

**Rs. 8.9 Mn** 

3.8%

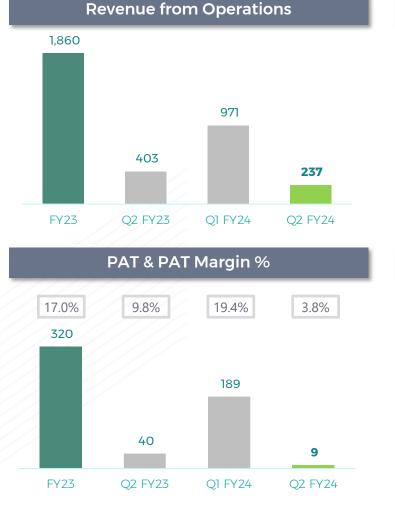
#### **Key Highlights**

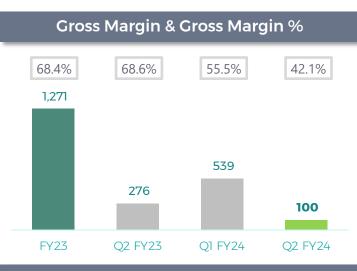
- New orders worth INR 1,689 Mn
- The revenue contribution from Civil business increased in Q2 FY24
- ideaForge drones completed a cumulative of 400K+ flights in the field
- Product demonstrations to end customers along with Value Added Resellers (VARs) in the United States
- Dun & Bradstreet Business Excellence Award 2023, SIDM Champion Award for 'Technology and Product Innovation'
- ConnectXchange initiative for MHA and MOD to increase product adoption



## **Q2 FY24 Key Performance Metrics**

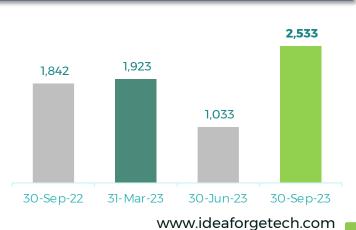
All values in INR Mn







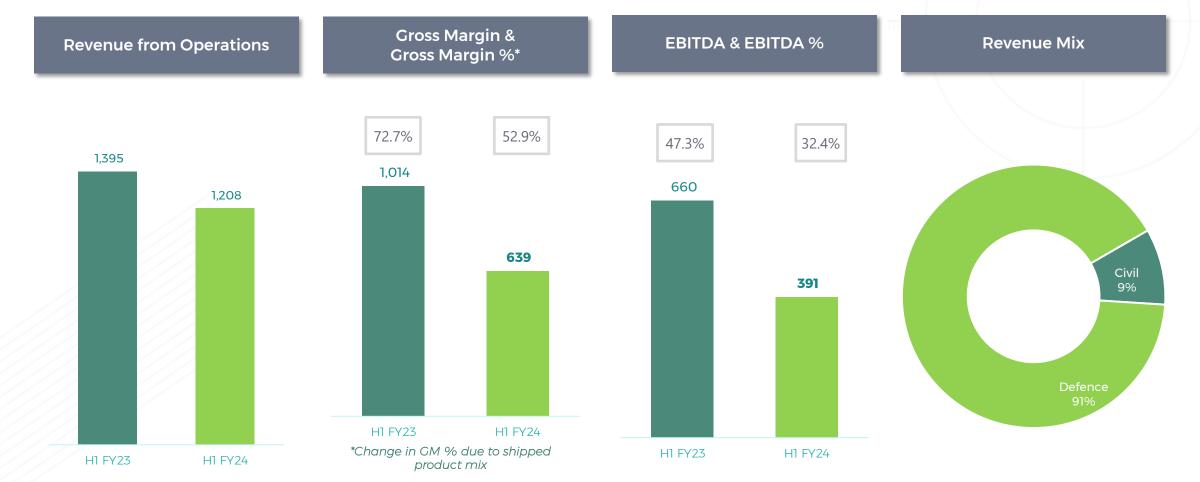






## H1 FY24 Key Performance Metrics

All values in INR Mn



#### **Consolidated Profit & Loss Statement - Q2 & H1 FY24**

Particulars (INR Mn)	Q2 FY24	Q2 FY23	Y-o-Y	Q1 FY24	Q-o-Q	H1 FY24	H1 FY23	Y-o-Y
Revenue From Operations	236.9	402.6		970.7		1207.6	1395.4	
Other Operational Revenues	0.43	0.11				0.43	O.11	
Total Revenue	237.3	402.8	-41.1%	970.7	-75.6%	1208.0	1395.5	-13.4%
Cost Of Material Consumed	357.0	151.4		133.3		490.3	347.4	
Change In Inventories Of Finished Goods & Work In Progress	-219.6	-24.7		298.2		78.6	34.1	
Total Raw Material	137.3	126.7		431.5		568.8	381.5	
Gross Profit	100.0	276.1	-63.8%	539.2	-81.5%	639.2	1,014.0	-37.0%
Gross Profit Margin (%)	42.1%	68.6%		55.5%		<b>52.9</b> %	<b>72.7</b> %	
Employee Expenses	83.6	127.3		154.3		238.0	238.1	
Other Expenses	94.9	78.8		99.9		194.9	155.2	
Other Income	149.1	28.2		35.4		184.5	38.9	
EBITDA	70.4	98.2	-28.3%	320.3	-78.0%	390.8	659.5	-40.7%
EBITDA (%)	29.7%	24.4%		33.0%		32.4%	<b>47.3</b> %	
Depreciation	50.2	26.9		46.6		96.8	53.6	
EBIT	20.2	71.3	-71.6%	273.7	-92.6%	294.0	605.9	-51.5%
EBIT (%)	8.5%	17.7%		28.2%		24.3%	43.4%	
Finance Cost	6.9	7.4		23.1		30.0	11.1	
Profit Before Tax	13.3	64.0	<b>-79</b> %	250.7	-94.7%	264.0	594.9	-55.6%
Profit Before Tax (%)	5.6%	15.9%		25.8%		21.9%	<b>42.6</b> %	
Current Tax	8.5	39.5		70.2		78.7	173.1	
Deferred Tax (Credit) / Expense	-4.1	-15.2		-8.1		-12.2	-30.4	
Tax	4.4	24.3		62.0		66.5	142.7	
Profit After Tax	8.9	39.7	- <b>78</b> %	188.6	-95.3%	197.6	452.1	-56.3%
PAT Margin (%)	3.8%	9.8%		19.4%		16.4%	<b>32.4</b> %	
EPS (As Per Profit After Tax) Basic	0.2	1.1		4.9		4.85	12.49	
EPS (As Per Profit After Tax) Diluted	0.2	1.0		4.7		4.74	11.60	



#### **Consolidated Balance Sheet**

Assets (INR Mn)	30-Sep-23	31-Mar-23
Non-Current Assets		
Property, Plant And Equipment	95.6	81.8
Capital Work-In-Progress	46.7	34.1
Right-Of-Use Assets	145.1	155.6
Other Intangible Assets	204.3	249.6
Intangible Assets Under Development	400.2	215.1
Financial Assets		
(i) Other Investments	10.0	10.0
(ii) Other Financial Assets	161.0	231.7
Deferred Tax Assets (Net)	9.1	11.3
Income Tax Assets (Net)	65.0	52.2
Other Non-Current Assets	0.8	1.0
Total Non-Current Assets	1,137.8	1,042.4
Current Assets		
Inventories	1,274.9	1,046.8
Financial Assets		
(i) Investment	1,005.2	1,240.8
(ii) Trade Receivables	256.9	578.2
(iii) Cash And Cash Equivalents	212.0	45.0
(iv) Bank Balances Other Than (iii) Above	2,176.1	19.9
(v) Loans	0.0	0.9
(vi) Other Financial Assets	426.3	393.5
Other Current Assets	597.0	511.9
Total Current Assets	5,948.5	3,836.9
Total Assets	7,086.3	4,879.3

Equity And Liabilities (INR Mn)	30-Sep-23	31-Mar-23
Equity	416.7	213.4
Equity Share Capital	0.0	0.7
Other Equity	5,898.0	3,033.2
Total Equity	6,314.7	3,247.2
Non-Current Liabilities		
Financial Liabilities		
(i) Borrowings	0.0	0.0
(ii) Lease Liabilities	98.8	112.7
Provisions	34.0	25.1
Deferred Tax Liabilities (Net)	0.0	0.0
Other Non-Current Liabilities	0.0	0.0
Total Non-Current Liabilities	132.8	137.8
Current Liabilities		
Financial Liabilities		
(i) Borrowings	0.0	865.0
(ii) Lease Liabilities	36.6	27.8
(iii) Trade Payables	0.0	0.0
(a) Total Outstanding Dues Of Micro Enterprises And Small Enterprises	81.6	46.1
(b) Others	163.6	93.8
(iv) Other Financial Liabilities	24.2	51.0
Other Current Liabilities	160.3	280.9
Provisions	85.1	63.4
Current Tax Liabilities (net)	87.3	66.3
Total Current Liabilities	638.8	1,494.3
Total Liabilities	<b>77</b> 1.6	1,632.1
Total Equity And Liabilities	7,086.3	4,879.3



#### **Consolidated Statement of Cash Flow**

Cash Flow Statement (INR Mn)	Half Year Ended Sep-23	Half Year Ended Sep-22
Cash Flow From Operating Activities		
Profit Before Tax	264.00	594.85
Adjustment For Non-Operating Items	-84.74	-169.03
Operating Profit Before Working Capital Changes	348.74	763.88
Changes In Working Capital	56.40	-702.64
Cash Generated From Operations	405.16	61.25
Less: Direct Taxes Paid	-55.39	-60.70
Net Cash From Operating Activities	349.77	0.55
Cash Flow Used From Investing Activities	-2,118.14	-1,345.90
Cash Flow Used From Financing Activities	1,935.35	1,141.04
Net (Decrease)/ Increase In Cash & Cash Equivalents	166.98	-204.11
Add: Cash And Cash Equivalents At The Beginning Of The Period	45.04	304.16
Cash And Cash Equivalents At The End Of The Period	212.02	100.05



# Business & Operational Highlights



## **Business Updates**

to integrate **specialized payloads** from 3<sup>rd</sup> parties
(LiDAR, Multispectral imaging)

Partnership with **ESRI** to enable **smart forest solutions** using drones

MoU with **GalaxEye** for joint development of foliage penetration payload

**Type Certification** approval for Netra V3+

Obtained **SCOMET license** to **stock & sell** our systems in the US through the **US subsidiary** 

Multiple successful PoCs of **Drone as a Service** gearing up for commercial deployment

Service Center on Wheels in the hilly regions to provide services at doorstep to ensure continuous system availability for operations

Manufacturing facility
optimisation for smoother
operations

Increase in **indigenous**subsystem development along
with **reduction in dependency**on land border connecting
nations



#### **R&D Efforts**

#### **Existing Platforms & Solutions**

Next-gen quadcopter platform with new intelligence package

(Launch - FY25)

Improvements in the Hybrid VTOL platform to suit international market requirements

Introduction of **latest generation payloads**improving image
stability and clarity

Integrated Qualcomm Flight™ RB5 5G platform to augment **on-board intelligence capability** (GPS denied navigation, AI & image processing)

#### **New Platforms & Solutions**

Market segment identification of **middle-mile logistics** platform

**Facility planning** and **team building** for middle-mile logistics platform

Market requirements
and early
development trials for
Tactical UAV

Initiation towards adding **service and integration layers** in our drone stack

**R&D team augmentation** across levels to cater to the current and future product roadmap; 21% increase in team size w.r.t. 30-Jun-23



#### **Key Management Team**



**Ankit Mehta** CEO

- Promoter of the Company
- Associated with Company since incorporation
- Bachelor of Technology (M.E.), Masters of Technology (IIT, Bombay)



**Rahul Singh** *VP-Engineering* 

- Promoter of the Company
- Associated with Company since incorporation
- Bachelor of Technology (M.E.) (IIT, Bombay)



**Ashish Bhat** *VP-R&D* 

- Promoter of the Company
- Associated with the Company since incorporation
- Bachelor of Technology (E.E.) (IIT, Bombay)



**Vipul Joshi** Chief Financial Officer

- Handling the financial operations of the company
- Previously associated with Kebee Network, Arvin Meritor Commercial Vehicle
- B.Com (Honours) and MBA (University of Business and Finance, Switzerland)



**Vishal Saxena** 

VP-Sales and Business Development

- Previously associated with CISCO System and Indian Army
- Bachelor in Science & Technology and PG in Management (Indian School of Business)



**Sonam Gupta** 

Company Secretary and Compliance Officer

- Responsible for ensuring managerial and secretarial compliance
- Previously associated with Oriental Rail and Bharat Wire Ropes
- · Company Secretary



#### **Board of Directors**



**Srikanth Velamakanni**Chairman & Independent Director
Associated with Fractal Analytics as co-founder



CEO and Whole time Director

Associated with Company since incorporation

Associated with Company since incorporation Bachelor of Technology (M.E.), Masters of Technology (IIT, Bombay)



**Rahul Singh**VP-Engineering and Whole time Director

Associated with the Company since incorporation Bachelor of Technology (M.E.) (IIT, Bombay)



**Ashish Bhat** VP-R&D and Whole time Director

**Ankit Mehta** 

Associated with the Company since incorporation Bachelor of Technology (E.E.) (IIT, Bombay)



**Mathew Cyriac** 

Non-Executive Nominee Director Previously associated with Blackstone Advisors



**Ganapathy Subramaniam** 

Non-Executive Nominee Director
Associated with company since 2017
Previously associated with Texas Instrument
and Founder of Cosmic Circuits



**Sutapa Banerjee** 

Independent Director
Previously associated with Royal Bank of Scotland,
ABN AMRO Bank & Ambit Capital Private Limited



**Vikas Balia** 

Independent Director Designated Senior Advocate in Rajasthan High Court & Associate Member of ICAI





Script Code- BSE: 543932 NSE: IDEAFORGE

## Thank you

Company: ideaForge Technology Limited

Name: Vipul Joshi - Chief Financial Officer

Email: <a href="mailto:compliance@ideaforgetech.com">compliance@ideaforgetech.com</a>

CIN No. U31401MH2007PLC167669

www.ideaforgetech.com

Investor Relations: Orient Capital

Name: Irfan Raeen/Parth Patel

Email: <a href="mailto:lrfan.Raeen@linkintime.co.in">lrfan.Raeen@linkintime.co.in</a> /

Parth.patel@linkintime.co.in

Tel: +91 97737 78669/ 98197 85972

www.orientcap.com