

# LIKHITHA INFRASTRUCTURE LIMITED

CIN: L45200TG1998PLC029911

Date: Friday, November 10, 2023

То

The Corporate Relationship Department

**BSE** Limited

Phiroze Jeejeebhoy Towers

Dalal Street

Mumbai- 400001

Scrip Code: 543240

To

National Stock Exchange of India Ltd.

Exchange Plaza, C-1, Block G,

Bandra Kurla Complex,

Bandra (E)

Mumbai - 400 051

Stock Symbol: LIKHITHA

Dear Sir/ Madam,

Sub: Investor Presentation

With reference to above captioned subject, please find attached herewith Investor presentation.

The copy of the disclosure will also be available on the website of the Company at www.likhitha.co.in.

This is for your information and records.

Thanking you, For Likhitha Infrastructure Limited

Digitally signed by Y Pallavi

Pallavi Date: 2023.11.10 16:33:37 +05'30'

Pallavi Yerragonda

Company Secretary & Compliance Officer

M. No. A70447





E-mail: info@likhitha.in, Website: www.likhitha.co.in



## **Disclaimer**



This presentation and the accompanying slides (the "Presentation"), which have been prepared by Likhitha Infrastructure Ltd. (the "Company"), is solely for information purposes and do not constitute any offer, recommendation or invitation to purchase or subscribe for any securities, and shall not form the basis or be relied on in connection with any contract or binding commitment whatsoever. No offering of securities of the Company will be made except by means of a statutory offering document containing detailed information about the Company.

This Presentation has been prepared by the Company based on information and data which the Company considers reliable, but the Company makes no representation or warranty, express or implied, whatsoever, and no reliance shall be placed on, the truth, accuracy, completeness, fairness and reasonableness of the contents of this Presentation. This Presentation may not be all inclusive and may not contain all of the information that you may consider material. Any liability in respect of the contents of, or any omission from, this Presentation is expressly excluded.

This presentation contains certain forward looking statements concerning the Company's future business prospects and business profitability, which are subject to a number of risks and uncertainties and the actual results could materially differ from those in such forward looking statements. The risks and uncertainties relating to these statements include, but are not limited to, risks and uncertainties regarding fluctuations in earnings, our ability to manage growth, competition (both domestic and international), economic growth in India and abroad, ability to attract and retain highly skilled professionals, time and cost over runs on contracts, our ability to manage our international operations, government policies and actions regulations, interest and other fiscal costs generally prevailing in the economy. The Company does not undertake to make any announcement in case any of these forward looking statements become materially incorrect in future or update any forward looking statements made from time to time by or on behalf of the Company.

# Company at a glance





Incorporated in 1998



Outstanding Order book as on 30<sup>th</sup> Sep'23 Rs. 1,675 Cr. (approx)



Listed on BSE & NSE in 2020



## **Business Segments**



City Gas Distribution Projects (CGD)

Involves laying of steel and MDPE pipelines for consumers across domestic, commercial and industrial sector creating a network of pipelines along with associated facilities, Last Mile Connections, CNG Stations.

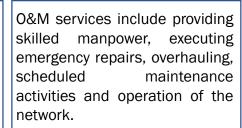


Cross Country Pipeline Projects (CCP)

Laying of Cross Country Pipeline projects along with piping, civil, electrical, instrumentation and other associated works across the nation.



Operation &
Maintenance Services
(O&M)





Tankage

Construction of fuel depots including storage tanks, Combined Station Works (CSW), mechanical, instrumentation, electrical, civil works, F&G system, and other associated facilities.

## **Milestones Achieved**



## 1998

Incorporated as 'Likhitha Constructions Private Limited'

## 2006

Started work on first city gas distribution pipeline project

## 2011

Changed name to 'Likhitha Infrastructure Private Limited'

## 2013

First cross-country pipeline project with associated facilities

## 2014

First Operations & Maintenance (0&M) services project

### 2015

Completed first 50 km-long cross-country pipeline project

## 2017

Annual revenues from operations crossed ₹100 Cr

## 2018

Bagged first ₹100 Cr cross-country pipeline project.

## 2019

Became a public limited company

## 2020

Listed on BSE and NSE with Initial Public Offer (IPO) of 51,00,000 Equity Shares

## 2023

Successfully completed Silver Jubilee year & incorporated JV Company in the Kingdom of Saudi Arabia

## **Vision**

- To provide services with the highest level of workmanship along with adherence to International standards of Quality, Health, Safety and Environment.
- To expand our services globally.

### Mission

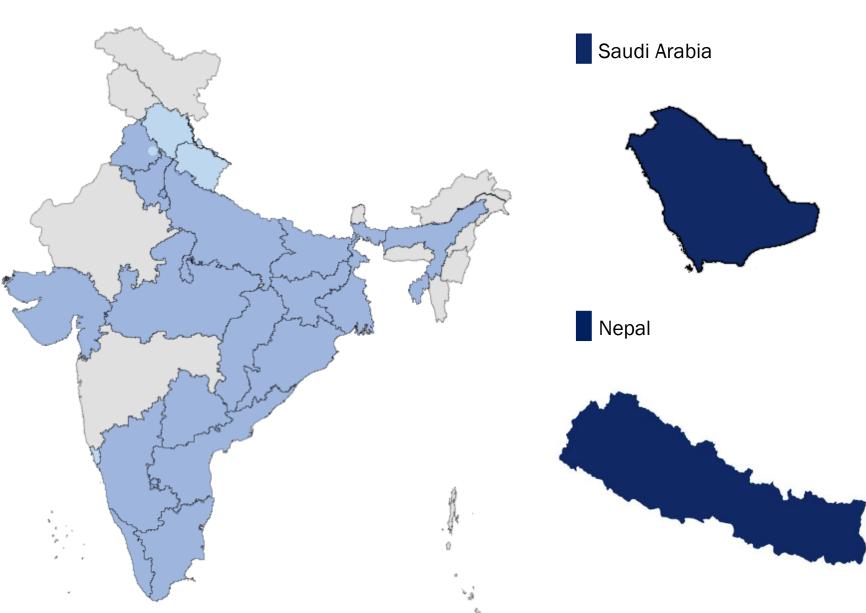
To provide the best services in the field of Oil and Gas pipeline infrastructure and thereby contribute to India's endeavor to emerge self-reliant and leader in green fuel.

**Core Values** 

# **Our Footprints**







## **Awards and Clientele**



## Major Awards H1FY24



Outstanding Performance
Vendor Meet – CGD – WB
Cluster 2023
Hindustan Petroleum
Corporation Ltd.



Successful Completion of Barauni Guwahati Pipeline Section (West Bengal) CPM-Likhitha Consortium GAIL (India) Ltd.

### Clientele



























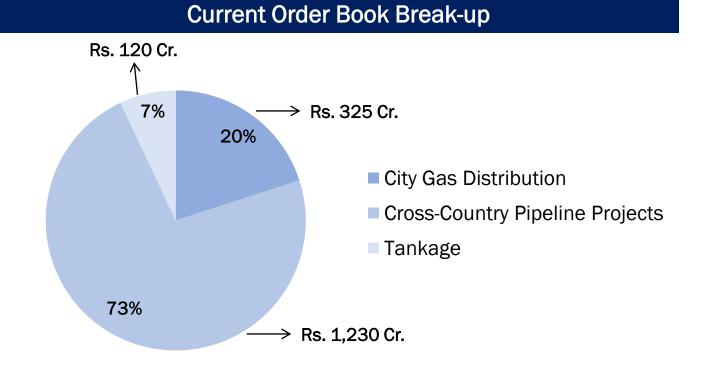




# **Growing Order Book**



Total Order Book Value as of 30<sup>th</sup> Sep'2023 is Rs. 1,675 Crs\* approximately

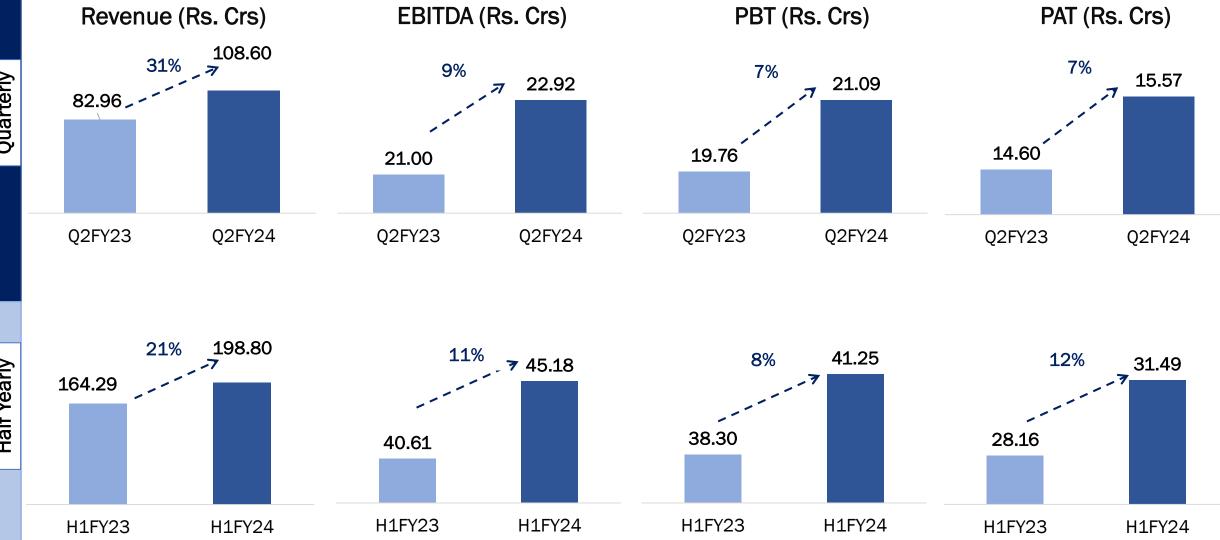


## **Q2FY24 Major Orders Awarded**

- Cross- Country Pipeline along with associated facilities worth Rs. 155.87 Cr. (Excl. GST) from Bharat Petroleum Corporation
   Ltd.
- Cross- Country Pipeline along with associated facilities worth Rs. 235.5 Cr. (Excl. GST) from GAIL (India) Ltd.

# Q2 & H1FY24 Key Highlights





# **Income Statement**



Particulars (Rs Crs.)	Standalone				Consolidated				
	FY22	FY23	Q1FY24	Q2FY24	FY22	FY23	Q1FY24	Q2FY24	
Revenue from Operations	257.14	350.77	99.26	99.95	257.21	364.96	90.20	108.60	
Other Income	3.55	7.85	1.71	1.98	3.56	4.23	1.32	1.41	
Total Expenditure	195.99	273.60	79.04	79.57	195.07	281.88	69.27	87.09	
EBITDA	64.69	85.01	21.94	22.36	65.70	87.31	22.26	22.92	
EBITDA Margin %	25%	24%	22%	22%	26%	24%	25%	21%	
Depreciation	3.69	5.07	1.44	1.61	3.69	5.07	1.44	1.61	
Profit Before Interest & Tax	61.01	79.94	20.50	20.75	62.01	82.24	20.82	21.31	
Interest	0.53	0.78	0.66	0.22	0.53	0.77	0.66	0.22	
Profit Before Tax	60.47	79.17	19.84	20.53	61.48	81.46	20.16	21.09	
Tax	15.01	19.12	4.01	5.10	15.36	21.16	4.23	5.52	
Net Profit	45.47	60.04	15.83	15.43	46.12	60.30	15.93	15.57	
Earnings Per Share (Rs)	11.52	15.22	4.01	3.91	11.69	15.28	4.01	3.91	

During FY22-23, the company has subdivided its Equity shares of 1 equity share of Rs. 10 each into 2 equity shares of Rs. 5 each

# **Balance Sheet and Cash Flow**



Balance Sheet (Rs. Cr.)	S	tandalon	е	Consolidated			
Balance Sheet (RS. Cr.)	FY22	FY23	H1FY24	FY22	FY23	H1FY24	
Assets							
Non-current Assets							
(a)Property, plant and equipment	15.98	19.86	21.58	15.98	19.86	21.58	
(b)Investment property	2.22	2.16	2.14	2.22	2.16	2.14	
(c) Intangible assets	0.02	0.02	0.01	0.02	0.02	0.01	
(d)Financial assets-							
(i)Investments	0.20	3.79	4.75	0.02	-	-	
(ii)Loans	2.73	3.36	2.67	2.73	3.37	2.68	
(iii)Other financial assets	7.83	10.34	7.39	7.84	10.33	7.39	
(e)Deferred tax assets (Net)	0.45	0.73	1.75	0.45	0.73	1.75	
Total non-current assets (A)	29.43	40.26	40.29	29.26	36.47	35.55	
Current assets							
(a)Inventories	43.96	68.30	83.16	46.61	69.39	87.51	
(b)Financial assets -							
(i)Investments	39.23	-	-	39.23	-	-	
(ii)Trade receivables	67.78	70.89	93.52	67.63	90.05	93.80	
(iii)Cash and cash equivalents	7.24	59.69	60.64	7.63	52.50	61.51	
(iv)Other bank balances	15.27	28.50	19.49	15.27	28.50	19.48	
(v) Loans	1.85	7.64	0.36	0.00	-		
(vi)Other financial assets	7.47	13.05	14.42	7.47	13.06	14.43	
Current Tax assets	-	0.11	-	0.00	0.00	0.00	
(c)Other current assets	3.05	5.93	10.76	3.27	6.12	10.95	
Total current assets (B)	185.85	254.11	282.35	187.11	259.62	287.68	
Total assets (A+B)	215.28	294.37	322.64	216.37	296.09	323.23	

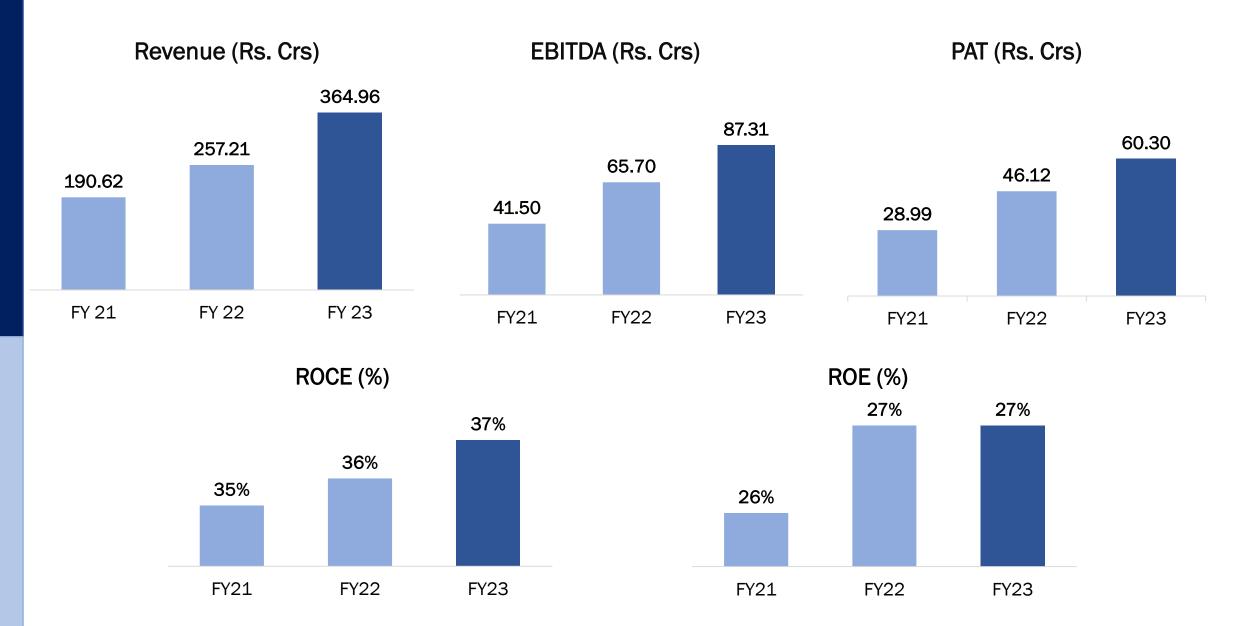
Balance Sheet (Rs. Cr.)	St	andalone		Consolidated			
Dalatice Street (NS. Gr.)	FY22	FY23	H1FY24	FY22	FY23	H1FY24	
Equity and liabilities							
Equity							
(a)Equity share capital	19.73	19.73	19.73	19.73	19.73	19.73	
(b)Other equity	172.36	230.35	255.69	172.89	230.36	256.84	
Total equity attributable to owners	0.00	0.00	0.00	192.61	250.08	276.57	
Non controlling interest	0.00	0.00	0.00	0.13	0.90	-	
Total equity (A)	192.09	250.08	275.42	192.74	250.99	276.57	
Liabilities							
Long-term borrowings	0.00	0.00	0.00	0.00	-	-	
(b)Non-current provisions	0.22	0.45	0.44	0.22	0.45	0.44	
Total non-current liabilities (B)	0.22	0.45	0.44	0.22	0.45	0.44	
Current liabilities				0.00			
(a)Financial liabilities - (i)Borrowings	-	0.00	-	0.00	0.00	0.00	
(ii)Trade payables - others than SMEs	8.93	27.87	26.10	9.06	28.20	26.24	
(iii)Other financial liabilities	1.12	7.25	12.70	1.12	7.26	12.70	
(b)Other current liabilities	11.88	8.68	7.70	12.05	9.10	6.81	
(c )Provisions	0.04	0.04	0.04	0.04	0.04	0.04	
(d)Current tax liabilities (net)	1.00	0.00	0.23	1.14	0.05	0.43	
Total current liabilities (C)	22.97	43.84	46.77	23.41	44.65	46.22	
Total equity and liabilities	215.28	294.37	322.64	216.37	296.09	323.23	
	_	-					

Cash Flow Statement (Rs. Cr.)		Standalone			Consolidated		
		FY23	H1FY24	FY22	FY23	H1FY24	
Operating Activities	4.75	44.77	-8.98	3.11	26.64	5.33	
Investing Activities	7.54	23.66	7.70	9.57	34.21	1.46	
Financing Activities	-7.32	-2.75	-6.79	-7.32	-2.75	-6.79	
Net Cash Flow	4.98	65.68	-8.08	5.36	58.10	-0.01	

Previous period/year figures have been regrouped/re-classified wherever necessary, to conform to current period's classification in order to comply with the requirements of the amended Schedule III to the Companies Act, 2013.

# **Growth Trajectory**





# **Visionary Leadership**





Mr. Sivasankara Parameswara
Kurup Pillai
(Chairman & Independent Director)



Mr. Srinivasa Rao Gaddipati (Managing Director)



Mrs. Likhitha Gaddipati (Whole-Time Director and CFO)



Mrs. Sri Lakshmi Gaddipati (Non-Executive Director)



Mr. Venkata Sesha Talpa Sai Munupalle (Non-Executive Independent Director)



Mr. Venkatram Arigapudi (Non-Executive Independent Director)



Ms. Jayashree Voruganty (Non-Executive Independent Director)



## **Investor Relations**

**Company Secretary and Compliance Officer** 

Pallavi Yerragonda

Phone: +91 40 2375 2657

Email: cs@likhitha.in

### **Head Office Address**

8-3-323, 9th Floor, Vasavi's MPM Grand, Yellareddy Guda, Ameerpet 'X' Raods, Hyderabad, Telangana - 500 073, India.

