

SCALABLE & SUSTAINABLE

Unique Zero Waste Company



Shree Pushkar Chemicals & Fertilisers Limited
Q3 & 9M FY23 Investor Presentation



Safe Harbour



This presentation and the accompanying slides (the "Presentation"), which have been prepared by Shree Pushkar Chemicals & Fertilisers Limited (the "Company"), have been prepared solely for information purposes and do not constitute any offer, recommendation or invitation to purchase or subscribe for any securities, and shall not form the basis or be relied on in connection with any contract or binding commitment whatsoever. No offering of securities of the Company will be made except by means of a statutory offering document containing detailed information about the Company.

This Presentation has been prepared by the Company based on information and data which the Company considers reliable, but the Company makes no representation or warranty, express or implied, whatsoever, and no reliance shall be placed on the truth, accuracy, completeness, fairness and reasonableness of the contents of this Presentation. This Presentation may not be all inclusive and may not contain all of the information that you may consider material. Any liability in respect of the contents of, or any omission from, this Presentation is expressly excluded.

Certain matters discussed in this Presentation may contain statements regarding the Company's market opportunity and business prospects that are individually and collectively forward-looking statements. Such forward-looking statements are not guarantees of future performance and are subject to known and unknown risks, uncertainties and assumptions that are difficult to predict. These risks and uncertainties include, but are not limited to, the performance of the Indian economy and of the economies of various international markets, the performance of the industry in India and world-wide, competition, the Company's ability to successfully implement its strategy, the Company's future levels of growth and expansion, technological implementation, changes and advancements, changes in revenue, income or cashflows, the Company's market preferences and its exposure to market risks, as well as other risks. The Company's actual results, levels of activity, performance or achievements could differ materially and adversely from results expressed in or implied by this Presentation. The Company assumes no obligation to update any forward-looking information contained in this Presentation. Any forward-looking statements and projections made by third parties included in this Presentation are not adopted by the Company and the Company is not responsible for such third-party statements and projections.

All Maps used in the Presentation are not to scale. All data, information and maps are provided "as is" without warranty or any representation of accuracy, timeliness or completeness.

ECO-FRIENDLY





Index



Particulars	Page no.
Financial Performance	4-9
Competitive Edge	10-22
ESG Initiatives	23-27
Company Overview	28-38











Financial Performance

Key Highlights



Q3 & 9MFY23 Highlights



Company Highlights



Electricity generation commissioned in FY22 for two solar projects of 2.00 MW_AC/2.60 MW_DC each (Total 5.2 MW_DC) which was meant for Unit I and Unit V.



Unit V has partly started its commercial production with respect to Acid Complex and Intermediates.



Further, an amount of Rs. 85 crores has been capitalized up to 31st December, 2022.



The balance last phase of commencement of Unit V will be completed by January, 2023 and dry trial will be started by February, 2023.



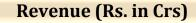


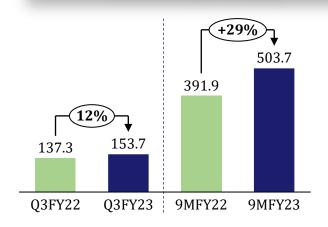




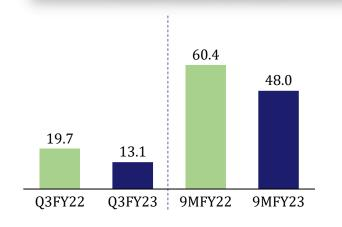
Q3 & 9M-FY23 Consolidated Financial Highlights



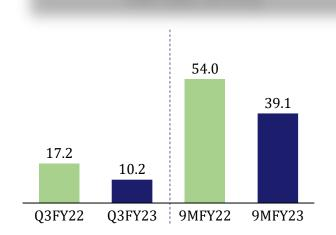




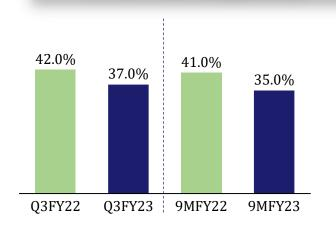
EBIDTA (Rs. in Crs)



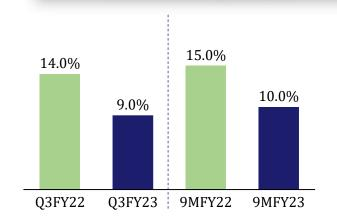
PBT (Rs. in Crs)



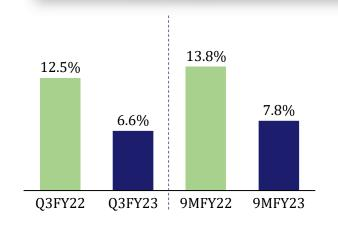
Gross Profit Margins (%)



EBIDTA Margins (%)



PBT Margins (%)





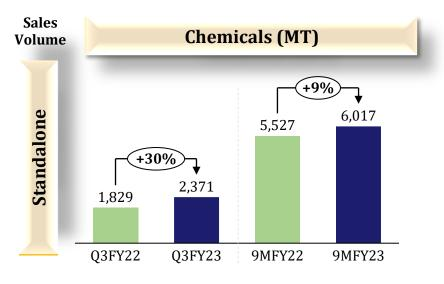


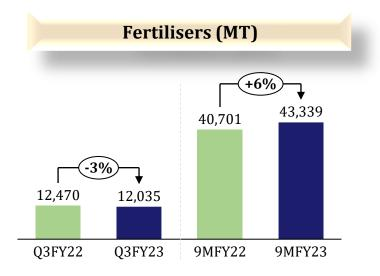


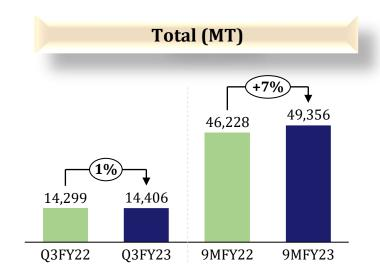


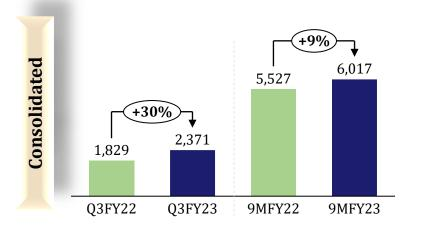
Q3 & 9M-FY23 Operational Highlights

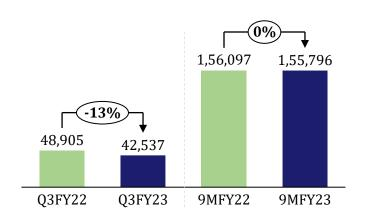


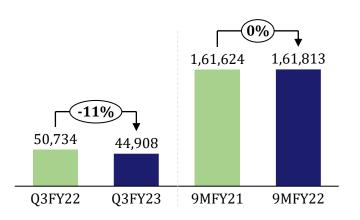












*Excl. Acids Capacity









Q3 & 9M FY23 Consolidated Profit & Loss Statement



Profit & Loss Statement (Rs. in Crs.)	Q3FY23	Q3FY22	Y-o-Y	Q2FY23	Q-o-Q	9MFY23	9MFY22	Y-o-Y
Revenue from Operations	153.7	137.3	12%	181.3	-15%	503.7	391.9	29%
Cost of Materials Consumed	104.5	98.4		122.6		325.3	255.2	
Changes in Inventories	-7.2	-19.2		0.2		0.5	-22.2	
Gross Profit	56.3	58.2		58.5		177.9	159.0	
GP %	37%	42%		32%		35%	41%	
Employee Benefits Expense	11.2	10.2		10.4		30.2	26.9	
Other Expenses	32.0	28.3		34.4		99.8	71.7	
EBITDA	13.1	19.7		13.7		48.0	60.4	
EBITDA %	9%	14%		8%		10%	15%	
Other Income	2.4	1.6		2.6		5.9	5.9	
Depreciation and Amortisation Expense	4.9	3.6		4.8		13.6	10.5	
EBIT	10.6	17.7		11.5		40.3	55.8	
Finance Costs	0.4	0.5		0.5		1.3	1.8	
РВТ	10.2	17.2		10.9		39.1	54.0	
Total Tax Expense	5.1	4.8		6.1		14.6	12.4	
Profit for the year	5.1	12.4		4.9		24.4	41.5	









Historical Consolidated Profit & Loss Statement



Profit & Loss Statement (Rs. in Crs)	Mar-22	Mar-21	Mar-20	Mar-19	Mar-18	Mar-17
Revenue from Operations	584.0	354.9	346.3	451.9	395.3	305.9
Cost of Materials Consumed	375.5	199.6	209.6	290.0	295.9	217.6
Changes in Inventories	-17.7	12.4	4.8	12.6	-23.8	-5.4
Gross Profit	226.2	142.9	131.9	149.3	123.2	93.7
GP %	38.7%	40.3%	38.1%	33.0%	31.2%	30.6%
Employee Benefits Expense	38.2	27.0	24.9	30.1	18.7	12.8
Other Expenses	108.3	72.7	56.7	52.1	43.3	29.1
EBITDA	79.7	43.2	50.3	67.1	61.2	51.9
EBITDA %	13.6%	12.2%	14.5%	14.8%	15.5%	17.0%
Other Income	7.2	6.7	3.3	2.4	1.7	2.2
Depreciation and Amortisation Expense	14.1	12.6	11.5	10.0	7.8	5.5
EBIT	72.7	37.3	42.1	59.5	55.1	48.5
Finance Costs	2.0	1.5	2.1	3.7	2.9	2.5
PBT	70.8	35.9	40.0	55.8	52.2	46.0
Total Tax Expense	15.2	7.3	4.3	15.0	15.7	15.8
Profit for the year	55.5	28.5	35.7	40.8	36.5	30.2
PAT %	9.5%	8.0%	10.3%	9.0%	9.2%	9.9%







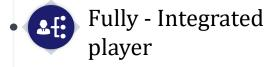




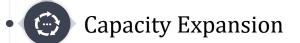
Competitive Edge

Unique Positioning





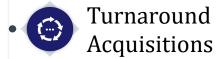




Funded Capex from Internal Accruals

Strong Operating
Cash Flow





Environmental, Social & Governance

"One-stop shop" for the Textile Effects industry



Fertilizers and Soil Conditioners catering from "Farmers to Multinationals"



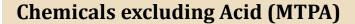


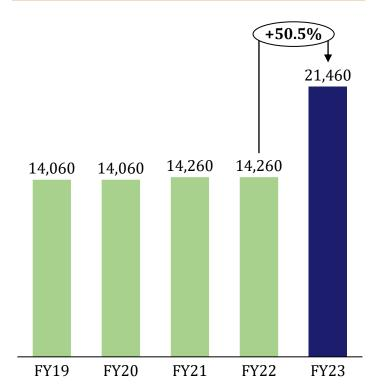




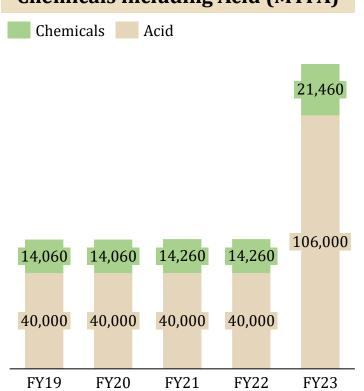
Capacity Expansions



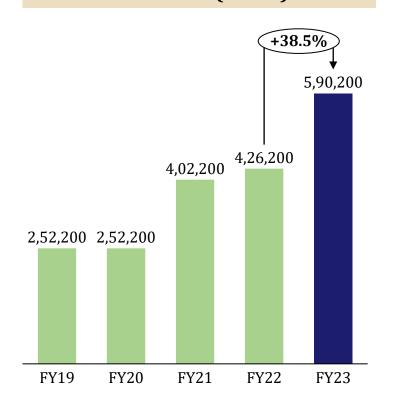




Chemicals including Acid (MTPA)



Fertilisers (MTPA)



All capex funded through Internal Accruals









Capex Plan - Solar & Unit V



Commissioned - Solar Plant

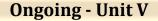








Electricity generation commissioned in FY22 for two solar projects of 2.00 MW_AC/2.60 MW_DC each (Total 5.2 MW_DC) at Ahmednagar, Maharashtra.









ECO-FRIENDLY



Unit V has partly started its commercial production with respect to Acid Complex and Intermediates. Further, an amount of Rs.85 crores has been capitalised upto 31st December, 2022.





Capex funded through Internal Accruals









Zero Debt Company



In-house Funding of Capex plans



Non-Lien Deposits of ~ Rs. 74.9 crs

Unit 5 & Madhya Bharat Plants Unit 1 & Unit 2

Dye-intermediates
Unit 5:

Capex of Rs. 122.08 crores incurred out of which Rs. 85 crs capitalized upto 31st December, 2022.

Acquisition of Madhya Bharat (2 units):

Planned Capex of Rs. 28 crs

100% Capex of Rs. 28 crs incurred

Solar Power Plant:

Planned Capex of Rs. 21 crs

100% Capex of Rs. 21 crs incurred

Revamp Unit 1:

Planned Capex of Rs. 5 crs

100% Capex of Rs. 5 crs incurred

Total Capex planned capex of Rs. 175 crs funded through internal accruals





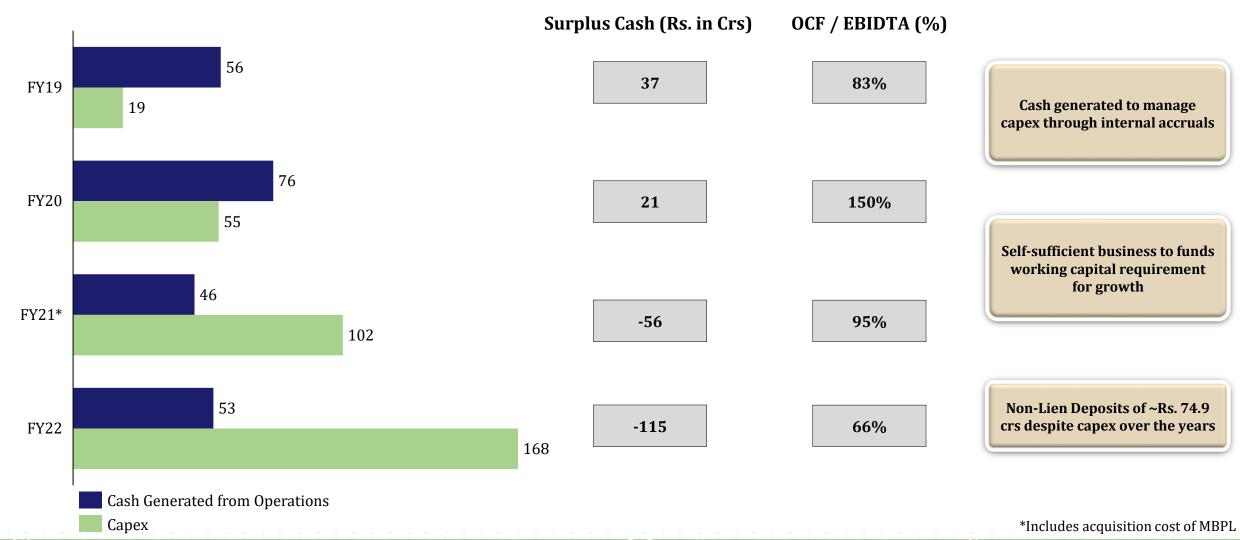




Alongside Generating Cash to Support Future Growth



Sufficient cash generated over the years to fund the capex requirements & growth of the business





SAFETY

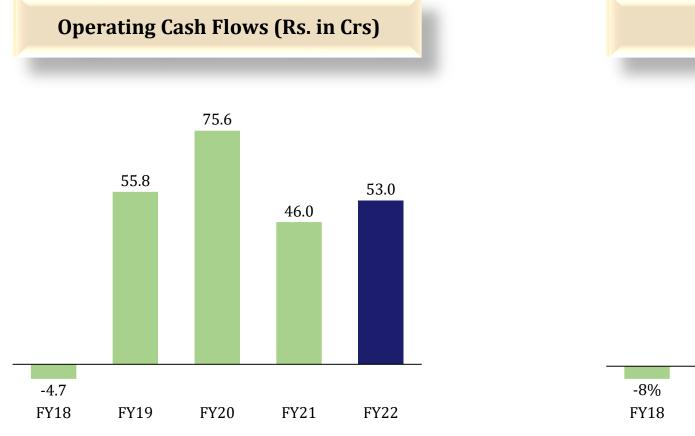


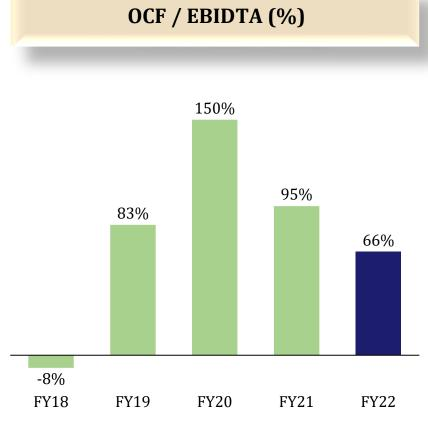




Strong Operating Cash Flows







Sustainable cash flow from operations, self sufficient for any further growth opportunities



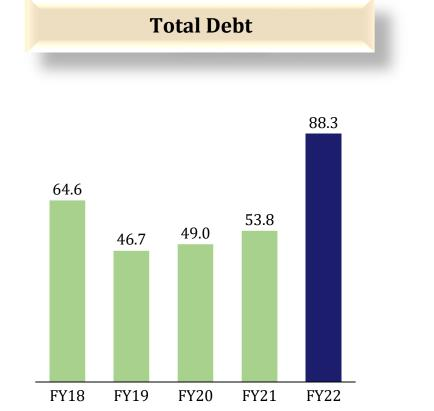




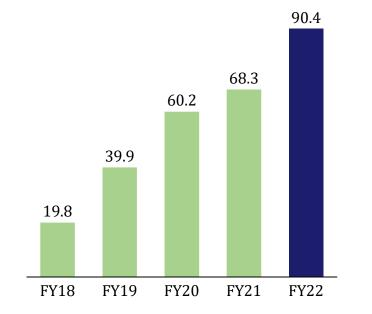


Net Cash Company

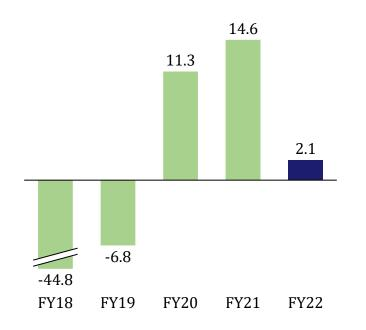








Net Cash



Net cash company despite of continuous acquisitions and expansion over the years



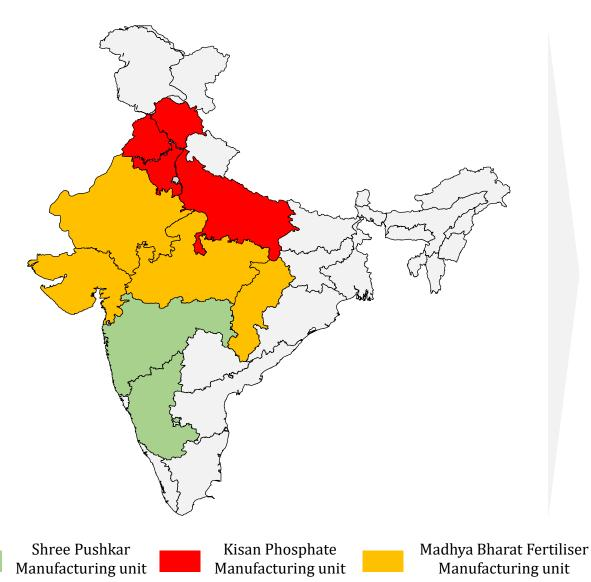






Pan India Distribution





Presence in key states and near to major raw material suppliers

Multi-location Manufacturing facilities for efficient supplies


Near to End-use market -Customer's for fertilizers & crop protection from our 14 offices across India

Strategic located manufacturing units offering numerous logistics and management control advantages

Marketing through 600+ dealers of our own brand & our own distribution channels

Disclaimer: Map not to scale. All data, information and maps are provided "as is" without warranty or any representation of accuracy, timeliness or completeness









Diversified Product mix





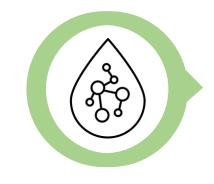
Dye Intermediates



Fertilisers



Acid Complex



Animal Health & Nutrition



• Specialty Dyes

- Gamma Acid
- K- Acid
- R-Salt
- Vinyl Sulphone
- · Meta Ureido Aniline
- H- Acid

- Single Super Phosphate (SSP)
- Soil Conditioner,
- Nitrogen Phosphorus Potassium (NPK),
- Sulphate Of Potash (SOP)

- Sulphuric Acid
- Oleum
- Chloro Sulphonic Acid (CSA)
- Di- Calcium Phosphate (DCP)

Used for Dying of Textile / Yarns commonly cellulosic material

Manufacturers of Synthetic Dyes

Agriculture

An acid reagent typically used for Sulphonation reaction

Used by Cattle & Poultry Feed manufacturers







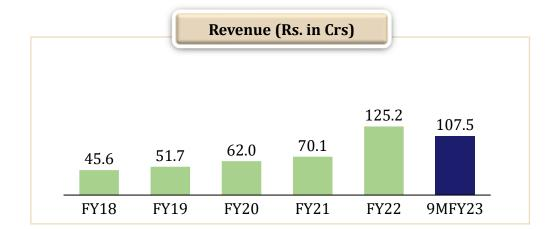


Turnaround of Acquisitions




Kisan Phosphates Pvt. Ltd. (KPPL)

- Acquired 100% in FY18
- Engaged in the manufacturing of Single Super Phosphate and Animal health & nutrition in the state of Haryana, India.
- With the acquisition, now has a strong foothold in India's most promising agriculture market, Punjab and Haryana. Further establishing "Shree Pushkar" brand across northern India.
- Also set up a new Sulphuric Acid Plant and Captive Power Plant in 2019 at the same site, this foray into backward integration was a turnaround moment for KPPL as it propelled the company towards sustainable functioning.



Madhya Bharat Phosphate Pvt Ltd (MBPPL)

- Acquired 100% in 2020-21
- Engaged in the manufacturing of Single Super Phosphate along with Animal health & nutrition
- Acquisition was primarily done to grow and strengthen the "Shree Pushkar" brand in one of India's largest fertilizers market - Madhya Pradesh.
- Post takeover of MBPPL in 2020, SPCFL has become one of India's Largest SSP Manufacturer
- Has two manufacturing units located in Madhya Pradesh, both these units are strategically located not just to serve Madhya Pradesh but all of central India











World class Manufacturing facilities



Strategically Located Manufacturing Plants...

Unit 1: Acids, Dye **Intermediates & Animal Health** & Nutrition



Unit 2: Fertilizers SSP, NPK & **Soil Conditioners**



Unit 3: Reactive Dyes & Dye Intermediates



Unit 4: Fertilizers SOP & Calcium Chloride



Unit 5: Dye Intermediaries & Animal Health & Nutrition



Kisan Phosphates, Haryana: Fertilisers Plant



Madhya Bharat Unit 1, Madhya **Pradesh: Fertilisers**



Madhya Bharat Unit 2, Madhya **Pradesh: Fertilisers**



...for catering growing markets









Experienced Board of Directors





Mr. Punit Makharia Chairman & Managing Director

- · Holds a Bachelor's degree in Commerce from Mumbai University and has more than 2 decades of experience in the chemical industry and specializes in the sector of dyes, dye intermediates and fertilizers
- He is the guiding force behind the strategic decisions of our Company and has been instrumental in planning and formulating the overall business strategy and developing business relations for our Company



Mr. Gautam Makharia **Joint Managing Director**

- He holds a Bachelor's degree in Electronics and Telecommunications from Mumbai University and Master's degree in Business Administration from Manchester Business School, University of Manchester, United Kingdom
- He has more than 16 years of experience in the chemical industry and specialises in the sector of dyes, dye intermediates and fertilizers.
- He is responsible for the production and quality control and assists in formulation of corporate policy and strategies.



Mr. Ramakant Nayak Non-Executive Director

- He holds a Bachelor's degree in Science from Karnataka University, a Bachelor's degree in Law from University of Mumbai and a Diploma in Marketing and Advertising from Rajendra Prasad College of Mass Communications & Media.
- He is an associate member of The Indian Institute of Bankers and has more than 4 decades of experience in the financial services industry particularly commercial banking, manufacturing industry and realty industry



Mr. Ishtiaq Ali **Independent Director**

- Mr. Ishtiaq Ali is the founding Partner of Orbit Law Services. His core areas of practice are Banking and Project Finance, Sharia Compliant Transactions, Project Advisory, Asset Restructuring, Bonds and Capital Markets.
- More than three decades of extensive experience both as an in-house counsel working for Industrial Finance Corporation of India Limited (IFCI) and as a project finance and transaction lawyer in private practice.
- Member of Bar Council of Maharashtra & Goa and International Bar Association.



Mr. Satpal Kumar Arora **Independent Director**

SAFETY

- He holds CAIIB (Both Parts) Indian Institute of Bankers along with he has also completed M.com CS, CMA, LLB, Insolvency Professional etc. He is Managing Committee Member of PHD Chamber Of Commerce.
- He has over 35 years of experience in the field of corporate industry as a Director, Company Secretary, Headed Internal Audit, Corporate Advisory Department and Vigilance Department, Project financing, loan restructuring etc. also handled BIFR cases and litigation matters.



Mrs. Barkharani Nevatia **Independent Director**

- She is a qualified Chartered Accountant, and also has obtained a Bachelor's degree in Law from University of Mumbai.
- She has overall experience of more than 7 years in area of Direct Tax Compliances, Statutory and Tax Audits, Indirect Tax Compliances, Report on Financial Position and Structuring of Bodies Corporate











ESG Initiatives

Environmental, Social & Governance



Company reduced **11%** of energy consumption over the last 5 years

Company reduced **15%** of coal consumption over the last 5 years

Carbon/ Green House Gas emissions reduction by **7%**

Renewable energy – **5.2 MW_DC** solar plant project is operational

Water usage reduction – **17%** over the past 5 years

Reduction of Plastic Packaging

5 to 6 Audits done by the authorized Pollution Board in a year, with no major discrepancies

ZERO Litigations faced by the company on account of deforestation or any major degradation of environmental metrics over the past five years

Only 4

Injury/accidental/fatality rate for the company across the last five years

*Data collated for the last 5 years









Environmental, Social & Governance



An Initiative towards Conservation of Resource



Reduction in Energy Consumption

- Installed a captive power plant based on 'Waste Heat Recovery System.' Under the waste heat recovery system, energy is recovered as a by-product & further re-used in generation of steam & then to power.
- Commissioning of 4MW_AC/5.2 MW_DC Solar Power Project (Two Projects of 2.00 MW_AC/2.60 MW_DC each).



Conservation of Water Consumed

- Substandard acidic effluents byproduct is used in manufacturing of Animal & Health Nutrition Product which is conforming to the ISI Specification & is approved by NDDB (National Dairy Development Board)
- Waste water is used for production of animal health & nutrition products, used as raw material for other products (H-acid) & rest is treated & discharged as per the permissible limits to CETP



Reduction in Plastic Consumption

- Currently packs its finished product in HDPE Bags
- We have already stopped usage of BOPP bags
- We are planning to shift to bags which are bio-degradable & Decomposable in nature.



Hazardous/Toxic Waste Management

- The company produces Gypsum as its solid waste product which is further used in making a fertilizer product called Soil Conditioner by adding magnesium & sold as secondary fertilizers.
- The Gaseous waste SO2 is collected, scrubbed with water & soda ash (Alkaline) which is then turned into Sodium Bi Sulphite Solution and used as raw material for other plants

ZDHC & Blue-Sign Certified with environmental care being priority for the organization



SAFETY







Environmental, Social & Governance





Provides Maternity leaves, Group Insurance, PF system & Gratuity Schemes

Holds regular fire drills & safety drills for the employees & laborers of the factory, provision for first aid on every site, & people are trained in case of an emergency

The site also has an on-call doctor & conducts regular Health Check-ups. The company has an ambulance readily available in case of emergency 24x7 at its site

Safety is the company's priority. The company also encourages Disaster Management Seminars & is in the process of developing a Disaster Management Team to handle such incidents

Employee Safety Monitoring

COVID -19 Learning Portal to aid employers/workers get updates about COVID -19 related resources



Made compulsory to wear a protective mask at all times in the premises. checks. Ensures Temperature Sanitisation & Social Distancing adequately across all its sites



Provides free testing & vaccination drives for its employees amidst the pandemic. The company also supports employees who test positive with quarantine facilities



In the wake of the ongoing pandemic, the company has been encouraging work from home for majority of its employees. company also ensures that employees are paid in full & on time.









CSR Initiatives



SHREE PUSHKAR FOUNDATION

SHREE PUSHKAR FOUNDATION ("the Foundation") registered under the Bombay Public Trusts Act, 1950 and was established in 2019 with a vision to boosting our CSR initiatives


Company undertakes various initiatives such as education for under privileged, health and sanitation, promoting and upliftment of cultural values, arts etc.

Believe in creating equal opportunities for the underprivileged and differently abled members of the society















Company Overview

Shree Pushkar Chemicals & Fertilisers at a Glance



SHREE PUSHKAR thrives to take care of the people and the environment and strongly believe in the concept of 'True Sustainability'



These factors that make us truly sustainable have now turned into our core strengths

Fully Backward and Forward Integrated

Sustainable Backbone

Started manufacturing Dye Intermediates in 2001 and dyes in 2016, Not only **expanded our portfolio in a horizontal manner but also in the vertical space** which helps to be least dependent on outside suppliers

• Own Logistics fleet that brings ease of transportations

Established **own captive Power plant** that reduces our electricity cost and makes unaffected to power cuts.

Unique Zero WasteCompany

 Each waste is treated to the best possible level and then used to make other value-added products such as Fertilizers and Animal Health & Nutrition Products.

Environmental, Health, Safety, Society

- 'Bluesign System Partner' which demonstrates strong commitment towards gold EHS Standards
- Regular training sessions are conducted on various plant locations.





Journey so far

Commenced

Importing of

intermediates

products and dve

chemical

Trading



1993

Dve Intermediate

2001

✓ Change of focus from trading to Manufacturing 2002

Manufacturing

raw

and

cost

Backward

integration

in-house

material

efficiencies

gained

✓ Started

2010

Set up our own Acid Complex

✓ Started generating power for own captive consumption

2011

Started
Manufacturing
Single Super
Phosphate (SSP) &
Soil conditioner

✓ Used in-house
Acid thereby
reduced effluents

2015

✓ The company successfully gets listed on the National Stock Exchange and the Bombay Stock Exchange

2016

2017

2018

2019

2021

2022

Forward Integration

✓ Up the product value chain with the manufacture of dyestuff

✓ Diversification of our fertilizers portfolio starting with manufacturing of SOP 100% Equity Acquisition of Kisan Phosphates Pvt Ltd.

Launched 'Dyecol'

✓ Our Range of Reactive Dyes

Installed Sulphuric acid plant

✓ In KPPL along with captive power plant based on waste heat boiler. Also commissioned a Granulation plant in KPPL of 200 TPD

Expansion

- ✓ Acquisition of Madhya Bharat Phosphate Pvt Ltd
- ✓ Commenced production of A.H.N.F new plant at Madhya Bharat Phosphate Pvt Ltd unit 2 at Madhya Pradesh

Expansion:

- ✓ Expansion of current Unit V facility & Solar Project
- ✓ Initiated commencement of Deewanganj plant of MBPPL which is expected to commence by Jan 23
- ✓ Initiated setting up of additional capacity of 32000 MTPA in KPPL which is under way







Chemical Business

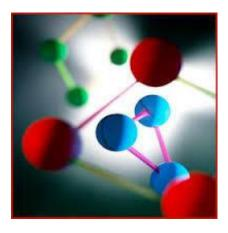




Acid Complex

Compound capable of neutralizing alkalis

- Active acid reagent typically used for Sulphonation reaction
- Sulphuric Acid, Oleum and Chloro Sulphonic Acid (CSA)
- More captively consumed, only sulphur quantities and sold in the market



Dye Intermediates

Single product in 2001 to over **10** products now

- Wide portfolio under one roof like H-Acid, VS, K-Acid, Gamma Acid, R Salt, among others
- **Capacities are fungible** to a certain degree across products
- Produced on basis of global demand and captive requirements
- **Expanding capacities to ~15,460 MTPA** from current ~8,260 MTPA by FY23.





- One of the leading manufacturer of reactive dyes primarily used for dyeing textiles, for cellulosic fibers like cotton / flex & wool.
- · Our reactive dyes uses less Water & Energy and decreases the processing skills in comparison to conventional dyes industry.
- Product range certified from "GOTS" and enjoy the privileged status of being a Government recognized "Export House" from the last 15 Years
- "BLUE SIGN" System Partner and a "ZDHC" Contributor
- Capacity of **6,000 MTPA**



SAFETY

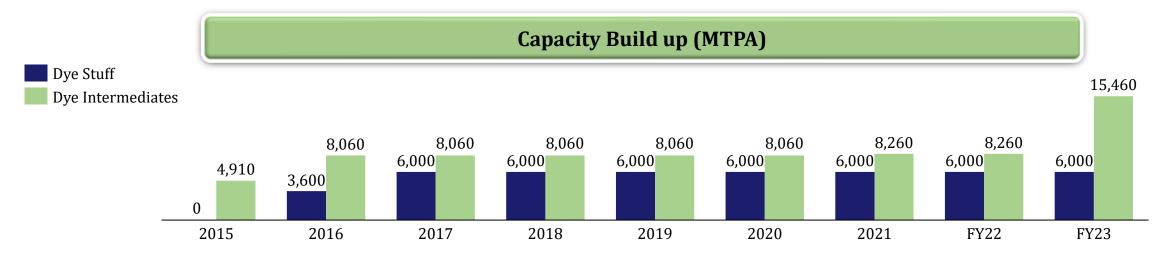


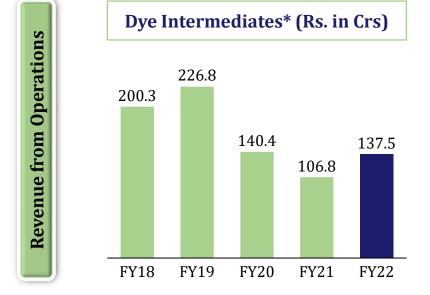


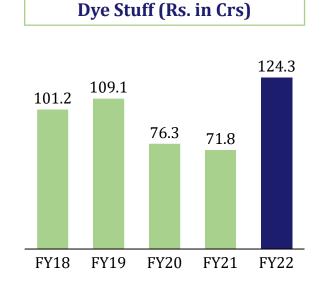


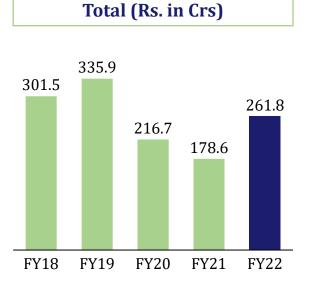
Chemical Business











*Includes Revenues from Acid complex & others










Fertiliser Business



Fertilisers







SAFETY



Animal Health & Nutrition

Among the Top 5 manufacturer of SSP in India

- Portfolio consists of more than 15 types of different grades of Fertilizers
- Own distribution and dealership network mainly in the states of Haryana, Punjab, Rajasthan, Uttar Pradesh, Himachal Pradesh, Uttarakhand, Maharashtra, Karnataka, and Goa
- Single Super Phosphate (SSP) is a straight phosphatic multi-nutrient fertilizer and manufacture fortified SSP in two different types
 - 1. Zincated (Granular and Powder)
 - 2. Boronated (Granular and Powder)
- PUSHKAR™ Sulphate of Potash (SOP) is a product that provides Potash and Sulphur as nutrients. One of the major benefits of SOP as a fertilizer is that it is completely water soluble and can be easily administered to plants through soil or foliar spray
- PUSHKAR™ NPK consists of 18 % Nitrogen, 18% Phosphorus & 10% Potassium. It enhances the health of the plant and uniforms plant growth, so the crop gets ready for harvest at once

- Product used as an additive for the feed given to livestock and domestic fowls as supplementary to their requirement of phosphorus and calcium
- Prevents Osteomalacia and Rickets in the livestock and fowls









R&D Breakthroughs





- Fully integrated, research based, innovative chemical and fertilizers manufacturing Company having our own Research and Development team working relentlessly towards product development
- Strong **R&D team** who strive to make all the difference with their specialized skills and dedication. The activities at our R&D comprises of Chemical and analytical research and development







Continuously strives to improve the product quality & services to meet customer's needs



SAFETY







Well balanced forward & backward integrated plant





Integrated Chemical Company

- One of India's leading vertically integrated Chemical player with the presence across the value chain
- Constantly working towards having well balance forward and backward integration for exploring more opportunities and having better economy scale of operations

- Effectively manages its raw material and ensures a constant supply of consistent quality due to its vertical business integration
- Forward & Backward integration ensures continuous supply of raw materials for better efficiencies



Constant Supplies of Raw Materials



Cost Efficiencies & Operating Leverage

- Cost efficiencies developed by converting effluents in to by products & raw materials
- Operating leverage by usage of single raw materials & facilities to develop multiple finished goods











Certifications



BlueSign - System Partner:

• "Bluesign" accreditation, which is recognized amongst the best in the world and the Company has earned the status of "System Partner"

• The BlueSign system is the solution for a sustainable textile production, eliminating harmful substances right from the beginning of the manufacturing process and sets and controls standards for an environment friendly and safe production

Ø ZDHC

Zero Discharge of
Hazardous Chemicals

ZDHC Contributor with ZDHC Foundation:

• The foundation oversees implementation of the Zero Discharge of Hazardous Chemicals programme with a mission to advance towards zero discharge hazardous chemicals in the textile, leather and footwear value chain to improve the environment and people's well being



- The Global Organic Textile Standards (GOTS) is the worldwide leading textile processing standard for organic fibres, including ecological and social criteria, backed up by independent certification of the entire textile supply chain
- Also, the Company is a member of the All India Chemical manufacturers association, SSP manufacturers association, Member of the CETP Lote, etc.

SAFETY

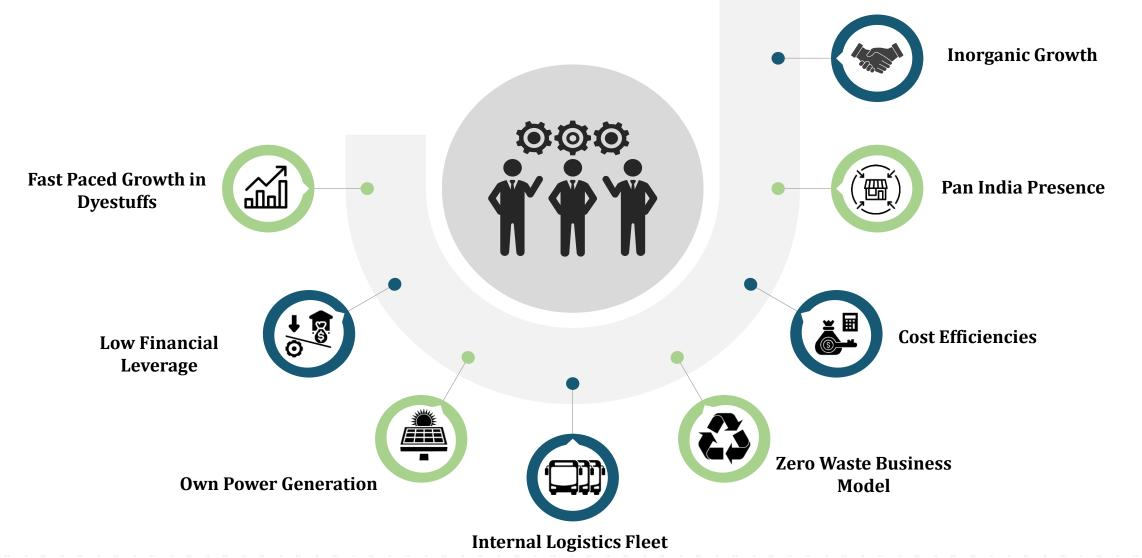




ENVIRONMENTAL

Our Core Strengths: Our Expertise














Thank You



Company:

Investor Relations Advisors:



Shree Pushkar Chemicals & Fertilisers Limited

CIN: L24100MH1993PLC071376

Mr. Nitesh Pangle- Compliance Officer & Company Secretary

cosec@shreepushkar.com

www.shreepushkar.com

orient capital

Orient Capital (a division of Link Group)

Ms. Rasika Sawant: +91 9594457518
Rasika.sawant@linkintime.co.in

Mr. Rajesh Agrawal: +91 9967491495 rajesh.agrawal@linkintime.co.in





