

Ref: SSFL/Stock Exchange/2022-23/034

Date: July 11, 2022

To BSE Limited, Department of Corporate Services P. J. Towers, 25th Floor, Dalal Street, Mumbai – 400001 Scrip Code: 542759 To National Stock Exchange of India Limited, Listing Department Exchange Plaza, C-1, Block G BandraKurla Complex, Bandra (E) Mumbai – 400051 Symbol: SPANDANA

Dear Sir/Madam,

Sub: Investor presentation on the audited financial results of the Company for the quarter and year ended March 31, 2022

Ref: Regulation 30 of SEBI (Listing Obligations and Disclosure Requirements) Regulations, 2015.

Pursuant to Regulation 30 of Securities and Exchange Board of India (Listing Obligations and Disclosure Requirements) Regulations, 2015 please find enclosed herewith a copy of Investor Presentation of the Company on the Audited Financial Results for the quarter and year ended March 31, 2022.

We request you to take the above information on record.

Thanking you.

Your Sincerely,

For Spandana Sphoorty Financial Limited

Ramesh Periasamy

Company Secretary and Compliance Officer

Encl: as above

Spandana Sphoorty Financial Limited

....Committed to low-income households









Q4, 2022 Update

Safe Harbor

This presentation and the accompanying slides (the "Presentation"), which have been prepared by **Spandana Sphoorty Financial Limited** (the "Company"), have been prepared solely for information purposes and do not constitute any offer, recommendation or invitation to purchase or subscribe for any securities, and shall not form the basis or be relied on in connection with any contract or binding commitment what so ever. No offering of securities of the Company will be made except by means of a statutory offering document containing detailed information about the Company.

This Presentation has been prepared by the Company based on information and data which the Company considers reliable, but the Company makes no representation or warranty, express or implied, whatsoever, and no reliance shall be placed on, the truth, accuracy, completeness, fairness and reasonableness of the contents of this Presentation. This Presentation may not be all inclusive and may not contain all of the information that you may consider material. Any liability in respect of the contents of, or any omission from, this Presentation is expressly excluded.

Certain matters discussed in this Presentation may contain statements regarding the Company's market opportunity and business prospects that are individually and collectively forward-looking statements. Such forward-looking statements are not guarantees of future performance and are subject to known and unknown risks, uncertainties and assumptions that are difficult to predict. These risks and uncertainties include, but are not limited to, the performance of the Indian economy and of the economies of various international markets, the performance of the industry in India and world-wide, competition, the company's ability to successfully implement its strategy, the Company's future levels of growth and expansion, technological implementation, changes and advancements, changes in revenue, income or cash flows, the Company's market preferences and its exposure to market risks, as well as other risks. The Company's actual results, levels of activity, performance or achievements could differ materially and adversely from results expressed in or implied by this Presentation. The Company assumes no obligation to update any forward-looking information contained in this Presentation. Any forward-looking statements and projections made by third parties included in this Presentation are not adopted by the Company and the Company is not responsible for such third-party statements and projections.



Q4 FY22 – Consolidation and Strengthening the Fundamentals



Microfinance industry is poised to grow 4x over the next 8 years; Spandana best positioned to capitalize



Tenured new leadership well placed to drive the business guided by highly experienced Board of Directors

2.0

Spandana 2.0 – Vision for next 3 years



Appendix

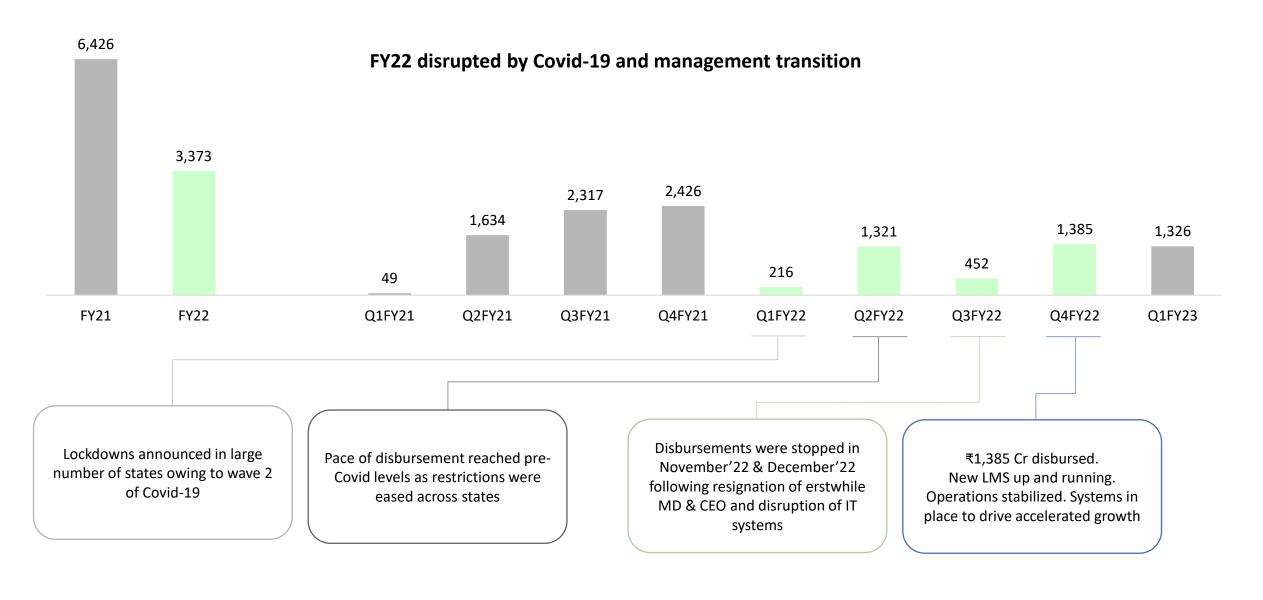
Strengthening the business pillars- Q4 FY22

Core team including CEO, CFO, CTO & CBO in place. Significant progress made in augmentation of bandwidth at senior & middle management CEO has 26+ years experience in Consumer Banking and Life Insurance industry. Prior to Spandana, he was the CEO of Bharat Financial Inclusion Limited - the largest MFI business in the industry • CFO has a 20+ year career in microfinance industry. In his previous role at BFIL, he handled balance sheet led borrowing program of ₹12,000 crore Core team in place CEO and CFO have experience of growing the book through multiple industry cycles while maintaining industry leading asset quality and operational efficiency CTO has 20+ years experience in the field of technology, digital platforms & new age applications. His last stint was at ICICI Bank Ltd where he led successful IT initiatives focused on Digitization & Customer interface enhancement Total disbursement for Q4 was ₹1,385 crore and for FY22 was ₹3,373 Crore Ended the guarter strongly with ₹864 crore of disbursement in Mar'22 – return to pre-Covid levels **Disbursement Update** Scalability of the new Loan Management System and Loan Origination System was successfully demonstrated during the quarter Consolidated AUM at the end of Q4 was ₹6,581 crore; ~44% (₹ 2,878 crore) of the book is FY22 new disbursement which has a CE of 107% and 110% in Q4 2022 and for March 2022 respectively ■ ~15%# of AUM is restructured but no moratorium provided to customers. Collection efficiency of this book was 64% for the guarter ended **Asset Quality and** Mar'22 and 74% for the month of Mar'22 **Collection Update** ■ Non-restructured portfolio collection efficiency (including arrears) was 100.3% for quarter ended Mar'22 and 107% for the month of Mar'22 Total provisions of ₹648 crore on balance sheet – sufficient to cover any risk in the portfolio as of March'22 ■ GNPA at 15%, PAR 31 – 60 @ 3.7% and PAR 61-90 @ 2.9%. Non-restructured book NNPA of 2.7%* Fresh capital of ₹290 crore infused by existing shareholders in March 2022 with further ₹10 crore infused in Q1 FY23 **Strong Liquidity** Cash balance as on 30th June was ₹420 crore. The business generates net cash of over ₹150 crore per month (pre-disbursement) ■ Robust CRAR of ~50% +; ~₹3,088 crore net worth – one of the strongest balance sheets across the MFI industry position

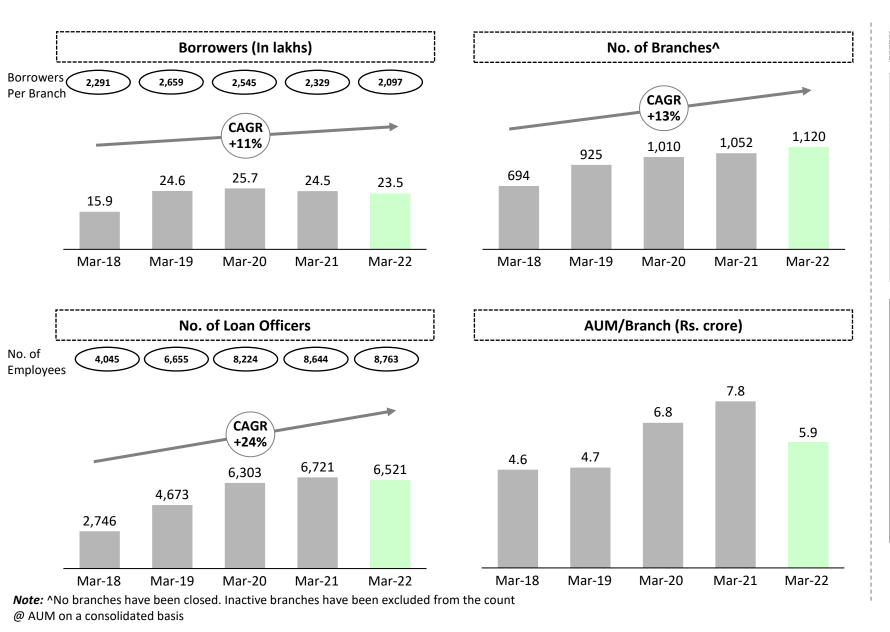
Amicable settlement

- Amicably settled all issues with the erstwhile MD&CEO
- Collectively all Promoters have agreed to contribute to the growth journey of the Company going forward

Management Transition done successfully at the end of Q4. Focus on consolidation & meeting existing customer demand...

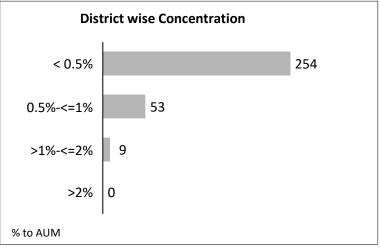


... Through strong existing branch and field force infrastructure



State-wise Concentration

Top States	AUM Concentration @
Madhya Pradesh	17.5%
Orissa	15.8%
Karnataka	11.4%
Andhra Pradesh	11.8%
Maharashtra	10.2%
Chhattisgarh	6.7%
Other States	26.5%



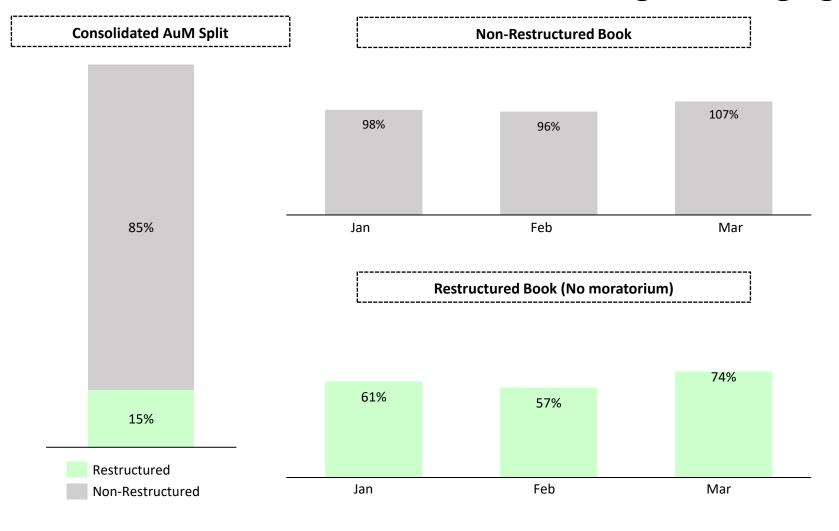
Well dispersed district level exposure ensures low impact from region-specific issues

FY22 disbursement constitutes 44% of AUM – Good quality portfolio, tracking 110% collection efficiency in March

On-book AUM Breakup Month on Month Disbursement Trends (₹ crore) 3,373 933 2,878 1,385 2,278 863 499 22 Feb-22 Jan-22 Mar-22 Q4FY22 FY22 ■ FY22 Disbursement ■ Pre-FY22 Non-Restructured Book

[■] Pre-FY22 Restructured Book

Non-Restructured book has shown robust collection efficiency – 107% in March; Restructured book collections are showing encouraging results – 64% in the Quarter...



- Non-restructured book (~INR 5,408 crs) performing well at 100.3% CE for the quarter
- New book disbursed in FY 22 (~3,373 crs) which is 44% of the book at 107% CE in Q4FY22
- We expect current quarter (Q1FY23) to be BAU on collections delivering >98% CE
- Restructured book (~INR 995 crs) performing at 64% CE for the quarter and 74% for March.
- 60% of customers have paid 1 installment in last 3 months
- While restructuring, no moratorium was given to the customers (as permissible per the Covid 2.0 guidelines). Since microfinance customers need time for regularizing their income cycles, we saw the stress much early
- We have total provisions worth 648 crores which is sufficient to cover any risk that may arise in the historical portfolio.

- Non-Restructured Portfolio ageing: 1-30: 9.0% of AUM, 31-60: 2.9%, 61-90: 1.8%, 90+: 7.8%
- 90+ book is 912 crore against which 648 crore provision is made, no significant incremental provisions expected.
- Overall collection efficiency of 94.1% in Q4 FY22

...With adequate provisions existing on the balance sheet

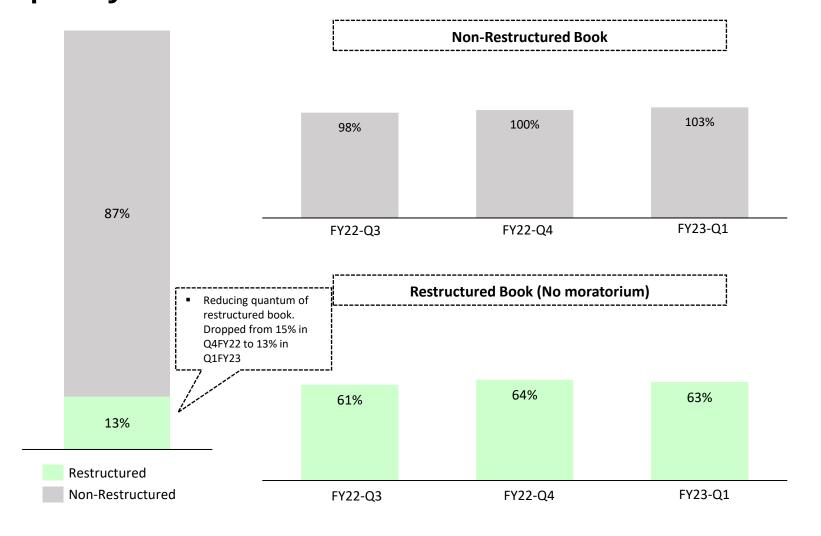
Total provisions on balance sheet of Rs.648 crore, accounts for 10.6% of the portfolio*

Balance Sheet Particulars (Rs. crore)	Q4FY22
Standard Provisions	34
Other than standard provision	614
Total Provisions on Balance Sheet	648

P&L Particulars (Rs. crore)	YTDFY22	Q4FY22
Incremental Provisions for FY22	288.9	(67.6)
Write-offs during the year	191.6	87.6
Interest income recognized net of provision	28.3	25.8
Interest de-recognition on Stage III loans	8.8	3.6
Cumulative Provisions & Write-offs (as per profit & Loss Account)	517.6	49.4

- The Company has written off loans to the tune of 103 crores in Q3 FY22. All the loan accounts which were outstanding for more than 365 days as at 31 December 2021 and has not paid any installment in the past 3 months period (Oct-Dec)
- The Company has written-off loans to the tune of 87.6 crores; 57.9 crores from non-restructured book (outstanding for more than 365 days and collection is less than INR 1,500 in last three months) and 30 crores from restructured book in Q4 FY22 (June 2022 and March 2022 DPD>90; and has not paid any installment in the past 3 months period (Jan-March)).

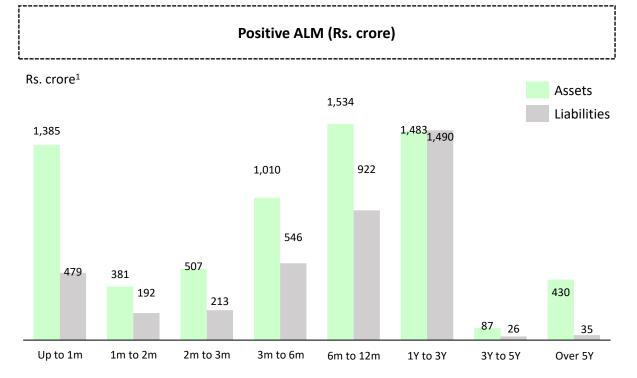
Q1 FY23 has witnessed an improvement in collection efficiency and asset quality



Non-restructured book (~INR 5,603 crs)
 performing well at 103% CE for the quarter

- Restructured book (~INR 844 crs) performing at 62.5% CE for the quarter and 62.5% for June.
- While restructuring, no moratorium was given to the customers (as permissible per the Covid 2.0 guidelines). Since microfinance customers need time for regularizing their income cycles, we saw the stress much early

Comfortable liquidity position driven by strong track record



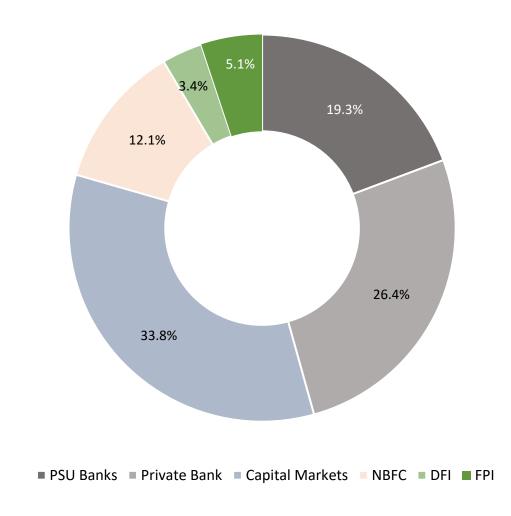
- Positive ALM across all buckets on cumulative basis with assets maturing faster than liabilities
- All ongoing lender repayments/commitments continue to be fulfilled on the scheduled dates
- Current closing cash balance (INR 420 cr as on 30 June) is sufficient to meet future liquidity needs for lender repayments and embark on new disbursements

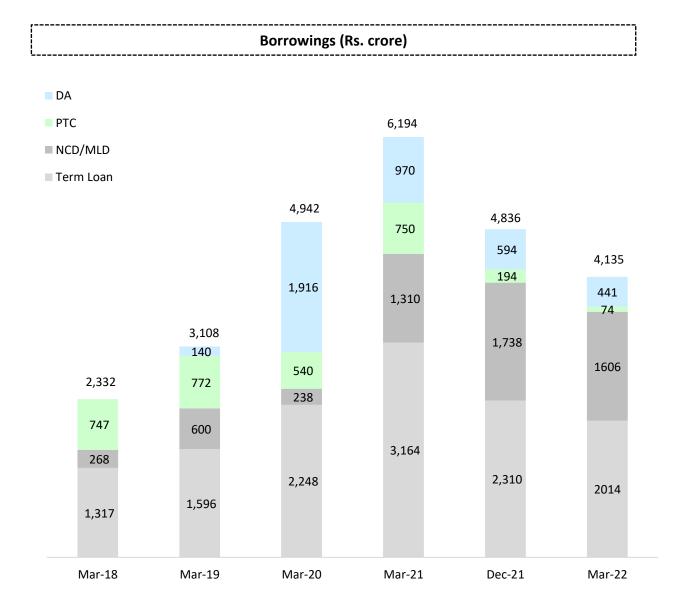
High level of engagement with rating agencies by the Company

Rating Instrument	Rating Agency	Rating	Year
Bank Facilities / NCD's/ MLD's	Ind-Ra/ICRA	A / A-*	Mar 2022
Bank Facilities / NCD's/ MLD's	Ind-Ra	A / A-	Dec 2021
Bank Facilities / NCD's/ MLD's	CRISIL/ ICRA	A / A-*	Nov 2021
Bank Facilities	CRISIL	А	July 2021
Bank Facilities / NCD's/ MLD's	Ind-Ra	Α	Dec 2020
Bank Facilities / NCD's	ICRA	A-	Mar 2019
Bank Facilities / NCD's	ICRA	BBB+	May 2018
Bank Facilities / NCD's	ICRA	ВВВ	Feb 2018
Bank Facilities / NCD's	ICRA	BBB-	Aug 2017

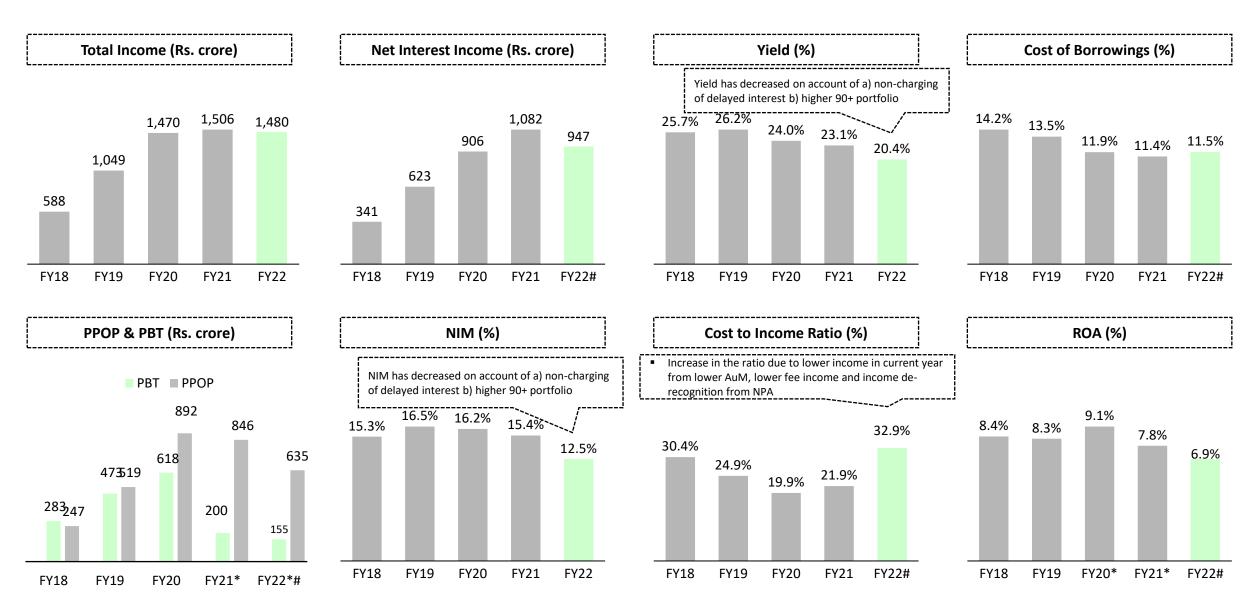
Diversified Borrowing Profile







Financial Performance – FY 2022



^{*}Normalized figures (excluding Covid related provisions, provision on restructuring accounts & one-time deferred adjustments)
Excludes one time payment of interest on income tax of 7.1 crore, 40 crores settlement fees and 10.5 crore one-time transition expenses; for consol portfolio excl DA. All ratios calculated on average monthly AuM or cost of borrowing where applicable

Consolidated Profit & Loss Statement – Profit before credit costs continue to improve on quarterly basis

Particulars (Rs. crore)	FY22	FY21	Q4 FY22	Q3 FY22	Q4FY21
Revenue from Operations					
Interest income	1,336.5	1,362.7	260.8	328.5	403.0
Commission and incentive income	6.5	9.7	6.5	-	8.8
Net gain on fair value changes	78.2	76.1	8.3	10.1	37.2
Other Income	41.6	34.2	11.2	7.5	25.0
Total income from operations	1,462.8	1,482.6	286.8	346.1	473.9
Non-operational Income	17.2	23.0	12.2	3.7	6.4
Total income	1,480.0	1,505.6	299.1	349.9	480.3
Expenses					
Finance cost	540.1	423.2	107.9	139.0	138.1
Net loss on financial assets and liabilities designated at fair value through profit or loss	0.1	2.7	0.0	(0.0)	2.7
Impairment on financial instruments and other provisions	289.0	63.5	(67.6)	(38.8)	59.0
Employee benefit expense	228.4	171.5	64.1	61.3	44.1
Depreciation and amortization expense	9.2	7.6	2.7	2.4	2.5
Other expenses	74.3	55.0	20.5	18.9	14.1
Total Expenses	1,141.0	723.6	127.6	182.8	260.5
Profit before Tax	339.0	782.0	171.5	167.1	219.8
Tax expense	27.0	55.0	9.2	14.4	17.9
Normalized Profits	312.0	727.1	162.3	152.7	201.9
Provision and write-off related to Covid-19 and others	191.6	581.6	87.6	103.1	152.6
Profit before exceptional item	120.4	145.5	7 <u>4.7</u>	4 <u>9.6</u>	4 <u>9.3</u>
Exceptional expense	50.6	-	46.1	4.5	-
Net Profit (as reported)	69.8	145.5	28.6	45.1	49.3

Consolidated Balance Sheet – Networth of 3,088 Cr and capital adequacy of $50 \! + \! \%$

ASSETS (Rs. crore)	Mar 31, 2022	Mar 31, 2021
Financial Assets		
Cash and cash equivalents	727.2	1,135.2
Bank Balances other than cash and cash equivalents	475.1	245.8
Trade Receivables	20.1	12.1
Loan Portfolio	5,518.4	6,933.0
Investments	2.4	2.3
Other financial assets	74.6	75.7
Total Financial Assets	6,817.7	8,404.1
Non-Financial Assets		
Current tax assets (net)	18.8	15.3
Deferred tax assets (net)	184.2	104.7
Property, Plant and Equipment	6.8	19.9
Intangible assets	7.1	0.8
Goodwill	17.4	17.4
Other non-financial assets	24.3	14.7
Total Non-Financial Assets	258.6	172.8
Total Assets	7,076.3	8,576.9

LIABILITIES & EQUITY (Rs. crore)	Mar 31, 2022	Mar 31, 2021
Financial Liabilities		
Debt Securities	1,778.2	2,034.6
Borrowings (Other than Debt Securities)	1,973.7	3,318.4
Subordinated Liabilities	20.2	20.2
Other Financial liabilities	131.2	269.7
Total Financial Liabilities	3,903.3	5,642.9
Non-Financial Liabilities		
Current Tax Liabilities (net)	28.2	146.3
Provisions	4.0	1.7
Other Non-Financial liabilities	50.9	34.9
Total Non-Financial Liabilities	83.1	182.9
Equity		
Equity Share Capital	69.1	64.3
Other Equity	3,018.5	2,684.8
Equity attributable to shareholders of the company	3,087.6	2,749.1
Non-Controlling Interest	2.4	2.0
Total Equity	3,089.9	2,751.1
Total Liabilities and Equity	7,076.3	8,576.9



Q4 FY22 – Consolidation and Strengthening the Fundamentals



Microfinance industry is poised to grow 4x over the next 8 years; Spandana in best position to capitalize



Tenured new leadership well placed to drive the business guided by highly experienced Board of Directors

2.0

Spandana 2.0 – Vision for next 3 years



Appendix

Industry is poised to grow 4x over next 8 years aided by strong macro tail winds & economic growth



17

New MFI regulation to give strong tail wind to Spandana

₹3L Household Income Cap

- Increased coverage to a wider customer base in rural areas
- Provides MFI's with a level playing field
- Better customer assessment helped by reliable information from CB's



Maximum FOIR of 50%

- Will aid in assessing borrower repayment capacity
- Lower delinquency levels expected as indebtness levels will be known
- Promotes Cashflow based lending model across MFI industry

New MFI Regulations

Removal of pricing cap

- Dynamic risk based pricing models can be implemented
- Entities to price loans based on own borrowing cost rather than a cap

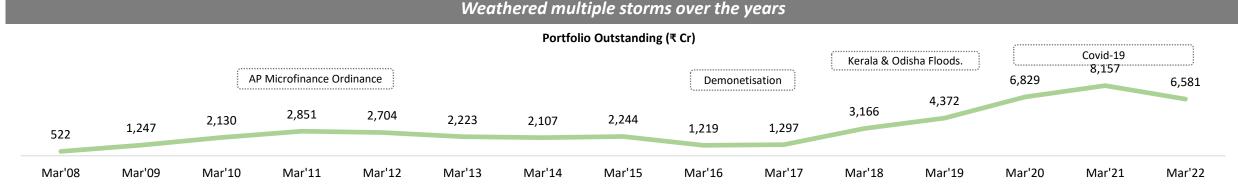




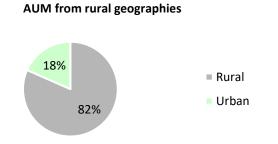
75% qualifying assets - Wider product suite can be offered

- Helps meet the evolving needs of vintage customers
- Will help improve customer retention

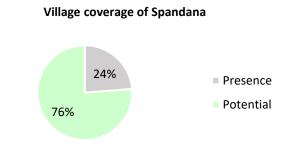
Resilient DNA along with rural focus since inception positions us well



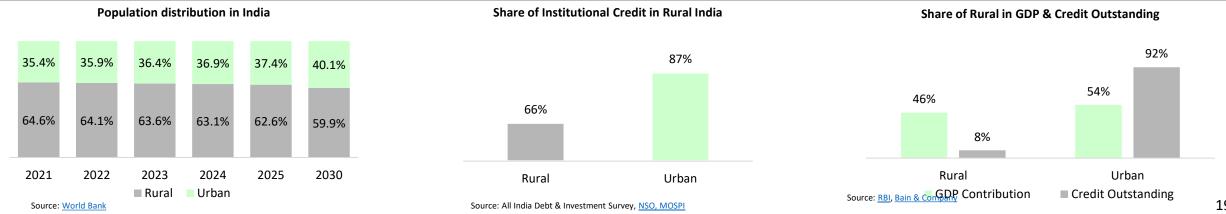
Spandana has penetrated rural geographies with 3x expansion opportunity



- Spandana has built a strong foothold in key rural geographies and has a deep insight into customer behaviour in these geographies
- Our rural focus presents a massive expansion opportunity through deeper penetration in adjacent districts
- Spandana has followed an agile risk management strategy and avoided over-leveraged states



A large portion of India's population still live in rural areas





Q4 FY22 – Consolidation and Strengthening the Fundamentals



Microfinance industry is poised to grow 4x over the next 8 years; Spandana in best position to capitalize



Tenured new leadership well placed to drive the business guided by highly experienced Board of Directors

2.0

Spandana 2.0 – Vision for next 3 years



Appendix

Spandana is being run by an Experienced Management Team

Key Hires including CEO, CFO, CTO Completed..

Shalabh Saxena | Managing Director and CEO



- > 26+ years in Consumer Banking and Life Insurance industry
- ➤ Last assignment was as MD & CEO of Bharat Financial Inclusion Limited (BFIL). During his tenure AUM grew from ₹12,000 Cr to ₹28,000 Cr in a span of 4 years. Maintained industry leading asset quality through out this period.
- ➤ Prior experience includes running large profit centers and SBU's in HSBC Life Insurance, ING Life Insurance & Standard Chartered Bank

Ashish Damani | Chief Financial Officer



- ➤ With Bharat Financial Inclusion Ltd for over 20 years, last 8 years as CFO
- > Has seen every disruption that has impacted microfinance over this period
- ➤ Led borrowing ₹12,000 Cr program prior to BFIL's merger with IndusInd Bank

Amit Ranjan Biswal | Chief Business Officer



- Amit had previously worked between 2010-17 and re joined in May 2020
- ➤ He has 17 years of expertise in leading field operations across diverse geographies.
- ➤ In his most recent role, he was CEO of Swarna Pragati Housing Microfinance. In the past, he has also worked with organizations such as Navdhan Capital, Adhikar Microfinance, and Bharat Financial Inclusion

Vinoth Shivam | Chief Technological Officer



- ➤ 20+ years experience in Banking industry
- ➤ Was Head of Technology at ICICI Bank prior to joining Spandana. Lead ICICI Bank to become a digital powerhouse through apps like Imobile & Instabiz
- ➤ Already driving IT upgradation to new system and new innovations at Spandana like eKYC

Ramesh Periasamy | Chief Compliance Officer



- Qualified Company Secretary and graduate in Law
- ➤ 15 years of experience in corporate laws, legal, listing, M&A and regulatory compliance
- ➤ Worked with Embassy Office Parks REIT, Manappuram Finance Limited, Kalyan Jewellers and NeST Technologies

Management well experienced in optimizing cost structures and managing complex organizational transitions; Successfully led through various transitions including managing People, Process & System Integration seamlessly across enterprises

Guided by a highly experienced Board of Directors

Abanti Mitra | Non-Executive Chairman & Independent Director



- Over a decade of rich experience in mass market, microfinance, credit ratings
 & consulting
- ➤ Engaged in consulting assignments with institutions focused on Bottom-of-thepyramid clients, marketing research and advisory for wholesale insurance companies and microfinance institutions.

Jagadish Capoor | Independent Director



- > Served as Deputy Governor of RBI and was part of Boards of several banks such as Bank of Baroda, State Bank of India, NHB, NABARD and Exim Bank.
- Currently serves on Boards of Manappuram Finance Ltd, LIC Pension Fund Ltd, LIC Housing Finance Ltd, AGS Transact Technologies Ltd, Banyan Tree Bank Ltd Mauritius etc.,

R K Kamath | Nominee Director of Kedaara Capital



- ➤ Former Chairman & Managing Director of Punjab National Bank. Also served as Chairman of PNB Housing Finance and oversaw the transformation and rapid growth of the business.
- ➤ Mr. Kamath was with Corporation Bank for 30 years before moving to Bank Of India as Executive Director and then to Allahabad Bank as Chairman & Managing Director.

Sunish Sharma | Nominee Director of Kedaara Capital



- Is the Managing Partner and co-founder of Kedaara Capital, a private equity investment firm focused on India.
- ➤ Has served as Managing Director of the global private equity firm, General Atlantic where he joined from McKinsey & Co in 2004. Has invested in technology, financial services, consumer and pharmaceutical businesses through his career.

Kartikeya Dhruv Kaji | Nominee Director of Kedaara Capital



- Is a Director at Kedaara Capital
- ➤ Prior to Kedaara, Mr. Kartikeya worked as an Associate Director in the Mumbai Office of the Global investment firm Temasek Holdings. Has also worked as an Investment Banker at Merrill Lynch and Perella Weinberg Partners.

Bharat Shah | Independent Director



- ➤ Has been with HDFC Bank Ltd since its inception and has played a key role in the formation of the bank
- ➤ Presently he is Chairman of HDFC Securities Ltd, 3M India Ltd and Exide Industries Ltd. He is also on the Boards of prominent companies including Tata Sky Ltd, Mahindra Lifespaces & Developers Ltd etc.,

Deepak Calian Vaidya | Independent Director



- ➤ Was Country Head of Schroder Ventures' India operations. Spent much of his career in industry holding variety of positions in Singapore, Indonesia & India. Also served on the International Advisory Board of NASDAQ for 8 years.
- ➤ He is Chairman of Strides Shasun Ltd. He is a Director in Apollo Hospital Enterprise Ltd, UTI Capital Pvt. Ltd, Suntec Business Solutions Pvt. Ltd etc.,

G Padmaja Reddy | Non-Executive Director



- ➤ Started Spandana in 1998. Microfinance became her calling as she went searching for a scalable, viable, sustainable model of social development especially focused at low-income women. Over time, she has built Spandana Sphoorty into an organization with 8,000+ employees and borrower base of 2 million+
- > Currently she is Founder & CEO of Keertana Financial Ltd

Amit Sobti | Nominee Director of Kedaara Capital



- ➤ Is a Director in the Private Capital division of Ontario Teachers' Pension Plan and is part of senior team responsible for direct and co-investing activities across Asia-Pacific region.
- Has 20 years of experience in private equity and investment banking. Has worked in large organizations including Unitas Capital, Warburg Pincus, Rhone Capital & Merrill Lynch.

And a collective vision for the next 3 years.



Q4 FY22 – Consolidation and Strengthening the Fundamentals



Microfinance industry is poised to grow 4x over the next 8 years; Spandana in best position to capitalize



Tenured new leadership well placed to drive the business guided by highly experienced Board of Directors

2.0

Spandana 2.0 – Vision for next 3 years



Appendix

Spandana 2.0



Vision 2025



Fulfilling dreams of an Aspirational India

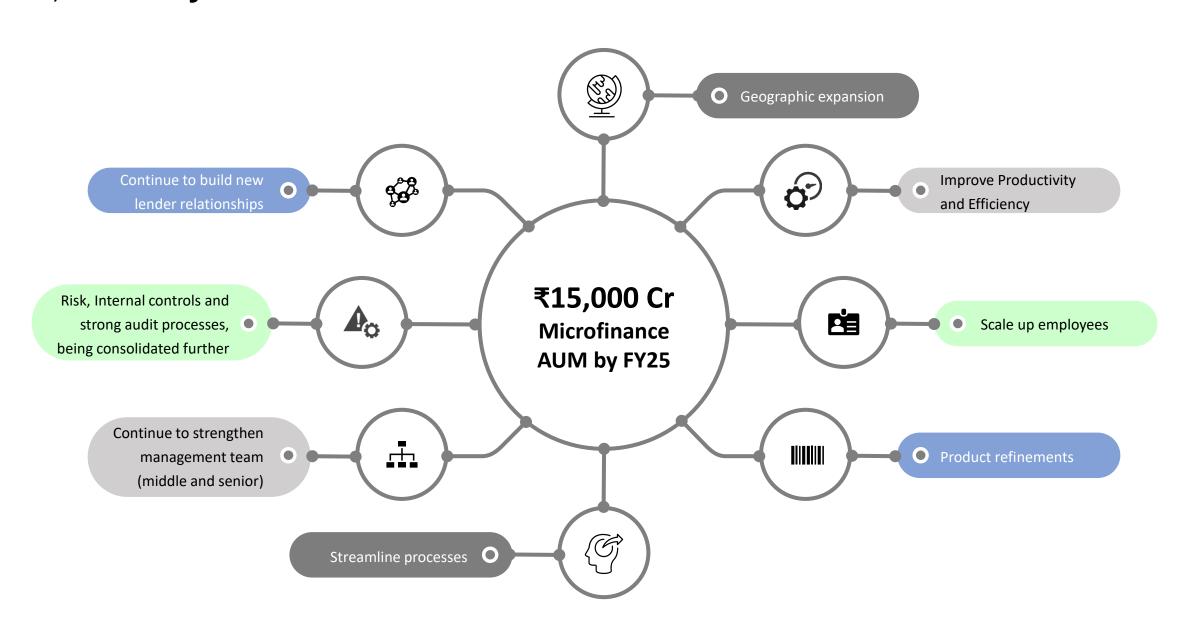


Growing the micro finance portfolio...

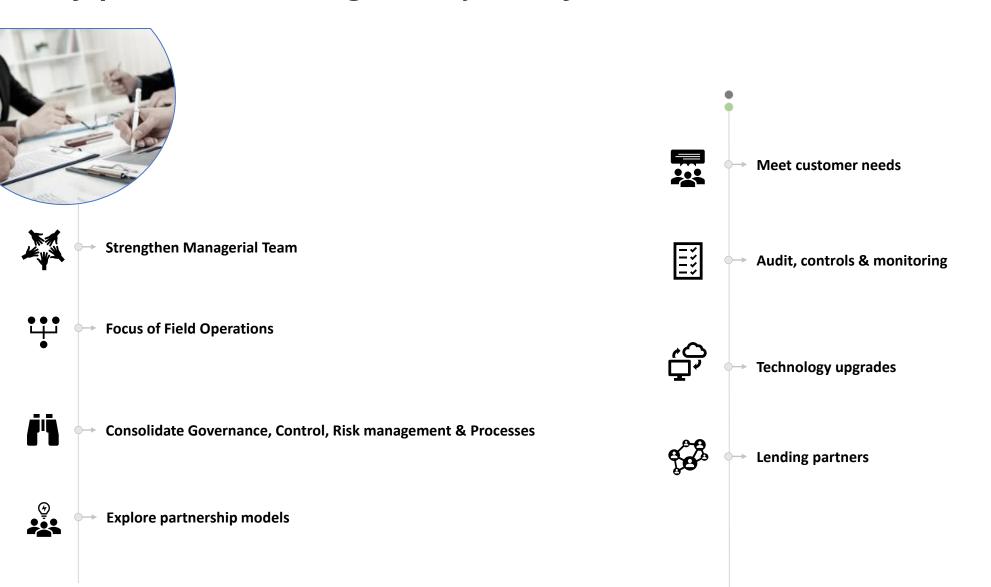


...fulfilling other financial product needs (secured & unsecured) of the customer

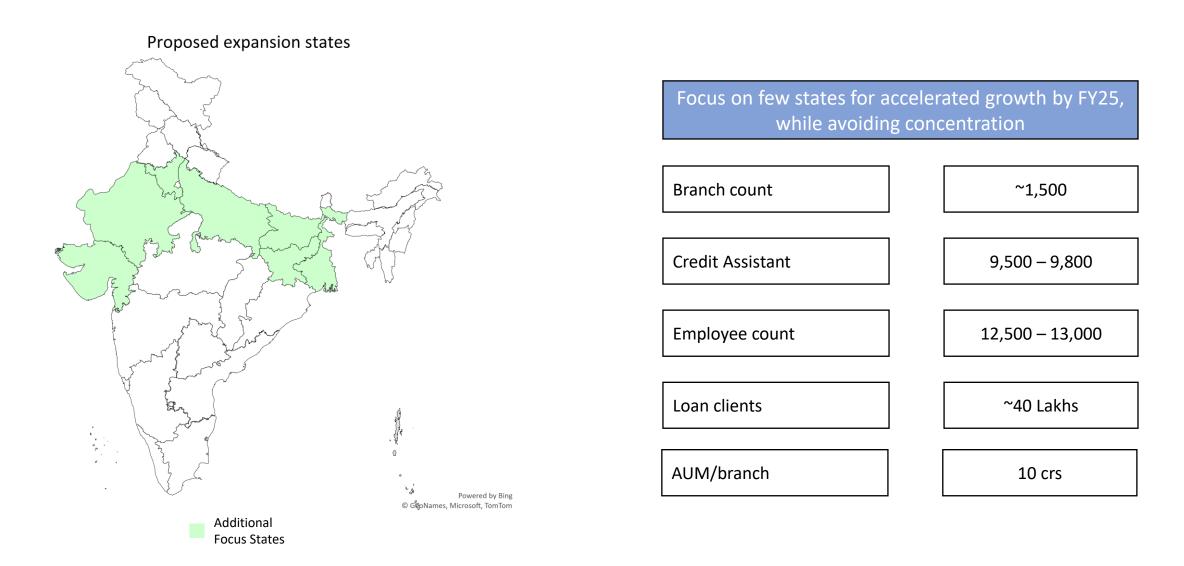
Spandana to focus on growing its microfinance book. Will deliver AUM of ₹15,000 Cr by FY25



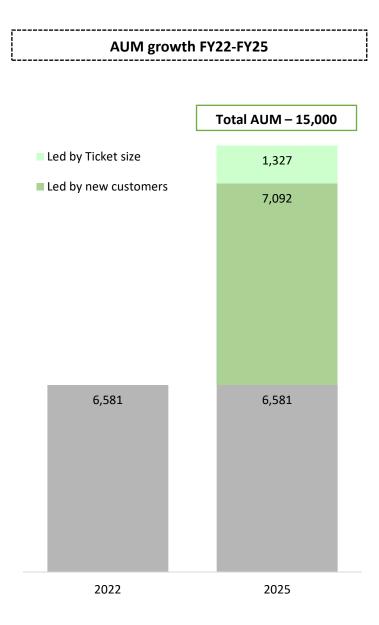
Key priorities in the growth journey



Identified 7 additional states with favorable metrics for quick scale up of microfinance book. Will continue to grow organically in the existing states



Well defined strategy of new customer acquisition to deliver AuM Growth



New Customer Acquisition Strategy

- Focus to be on customer acquisition both through organic business operations and through BC / Co-lending model
- Source customers from deep rural and semi-urban locations where the reach of formal financing channels is relatively weak
- Build a ~10% secured book which includes products like affordable housing, LAP, Gold loans, Tractor loans, Two-wheeler loans etc.,
- Meet funding requirements of Nano enterprises including through Working capital loans, LAP etc.,

Existing Customer Engagement

- Spandana will explore possibility to graduate existing microfinance customers to higher ticket individual loan products
- Product suite to be refined to ensure that Spandana meets the life cycle requirements of all our customers, including secured products
- Look for cross-sell opportunities through partnerships that are a win-win-win for Customer, Partner and Spandana
- Develop fin-tech partnerships that enable Spandana to provide investment avenues to its long term customers
- Build partnership with a banking organization that will help Spandana mobilize low cost deposits for its banking partners

Steering Progress through Technology

Current State

Overall System Architecture

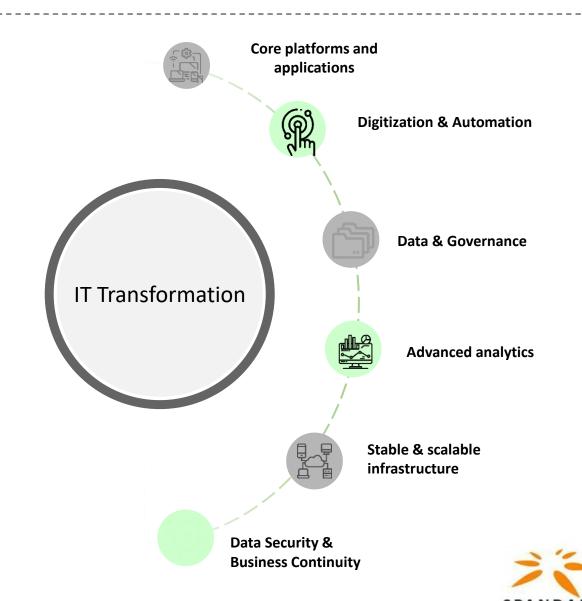
Loan Origination
System

Loan Management
System

HRMS

- Web & mobile based technologies with Anytime + Anywhere access
- ✓ Compliance to all Regulatory requirements
- Comprehensive audit trail with robust maker-checker systems
- ▼ Tightly integrated system from Loan Origination to General Ledger
- ✓ Cloud based scalable infrastructure
- ✓ Implemented FIMO Disbursement started from Q4
- Flexible workflow management and seamless integration with Credit Bureaus (CIBIL, HiMark, Equifax);
- Implemented business process with CGT (Compulsory Group Training) and GRT (Group Recognition Test); Streamlined process for KYC document uploads
- Fully automated sanction process with tight workflow from CB investigation and document printing to sanction
- Regular advance and overdue collections; Enabled all required MIS
- Provisions for Claims settlement, Write-offs and other nuances already built into the system; Configurable product schemes and fee structures
- MIS reports on portfolio with drill down facilities enabled; Configurable Chart of Accounts with no requirement for a dedicated ERP
- Implementing HRMS to streamline and automate all payroll processes
- Attendance and leave management processes to be standardized and conducted completely via the system

Future State



To build ₹15,000 crore on-book Microfinance AUM by FY25…

Particulars
No. of Branches
Customers (in L)
Disbursement
Average Ticket Size
AUM
NIM
Cost to Income
Opex to ANR
Credit Cost
Return on Assets**
Return on Equity#*
Debt / Equity^

FY22
1,120
23.5
3,373
32,000
6,581
12.5%
32.9%
4.3%
7.0%
2.8%
6.9%
1.2

FY23
1,120
28
8,100
33,000
9,243
10.0%
43.7%
6%
2%
4.0-4.75%
11.0-14.0%
2.1

FY25
1,500
40
18,000
47,800
18,164
10%
35.7%
5.2%
1.5%
4.5 -5.25%
22.0-24.0%
3.1

NIM has decreased on account of a) decreased in interest rate charged b) non charging of delayed interest c) higher 90+ portfolio. The cost to income ratio is expected to rise in FY23 due to increases investments towards growing the business

^{*}Normalized figures (excluding Covid related provisions, provision on restructuring accounts & one-time deferred adjustments)

[#] Excludes one time payment of interest on income tax of 7.1 crore, 40 crores settlement fees and 10.5 crore one-time transition expenses; for consol portfolio excl DA. All ratios calculated on average monthly AuM or cost of borrowing where applicable ^ Debt/equity is for on-book borrowings. Including off-book, debt/equity is 4.4x

We will also explore partnerships for Co-lending & Banking Correspondent Models*

Co-lending Opportunities

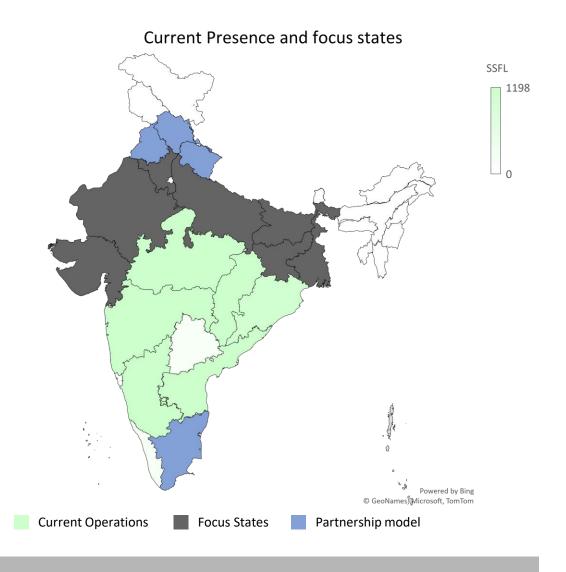
Banking Correspondent Model

Enables quick scale-up of operations with some transfer of risk between lending partners


Spandana can earn BC fees from banking partners with very limited risk exposure

Allows synergy of resources, efficiencies and fastens distribution scale up

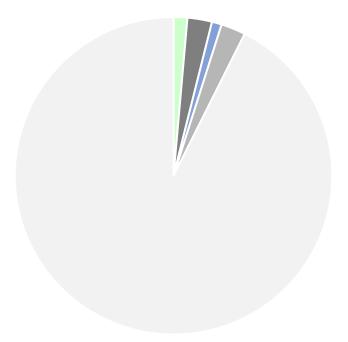
Will facilitate healthy growth of priority sector loans for banking partners



India has a large aspirational population waiting to be served







Segment of Banking Industry	Share of Gross Bank Credit (%)	Gross Bank Credit (in ₹ Crore)	FY25 Ambition
Microfinance (excluding credit to Nano Enterprises)	1.4%	1,67,000	15,000
Affordable Housing (ticket size less than ₹10 Lakh)	2.5%	2,98,818	
Nano Enterprises (ticket size less than ₹10 Lakh)	1.0%	1,20,928	2,
Personal Loans (only Tier III and beyond)	2.5%	2,92,793	
Total Current Market Size	9.9%	11,72,376	
AUM			17,000 Cr –

18,000 Cr

We will explore products that meet aspirations of rural India; building a 10-15% secured portfolio



Products To be Pursued





Vehicle (2-Wheeler)

Gold Loan

Individual Loans to Existing Borrowers (Micro-finance customers)

Essential consumer product loans (Solar lamps, mobile phones, sewing machines etc.)



Thank You