



Date: 31/05/2021

The Department of Corporate Services BSE Ltd Phiroze Jeejeebhoy Towers, Dalal Street, Mumbai- 400 001
Scrip Code: 533552

Respected Ma'am/ Sir,

Ref: <u>Disclosure under Regulation 30 of the SEBI (Listing Obligations and Disclosures</u> <u>Requirements) Regulations, 2015 ('SEBI Listing Regulations')</u>

Sub: Investor Release and Presentation

Please find enclosed herewith Investor Release and Presentation of the Company. The Investor Release and Presentation is also available on the website of the Company.

This is for your information and record please.

Thanking you.

Yours faithfully, For Rapa & Company Limited

MMel

Kundan Kumar Jha Company Secretary & Compliance Officer ACS17612

Encl: As above

Metro Tower,1, Ho Chi Minh Sarani, Kolkata 700 071,INDIA Phone: +91 33 4057 3100, Fax: +91 33 2288 1362 Email: connect@rupa.co.in, www.rupa.co.in An ISO 9001:2008 Certified Company CIN No.: L17299WB1985PLC038517



Investor Release

Rupa & Company Limited reports Highest ever Revenues & Profits in FY21

Kolkata, 31st May 2021; Rupa & Company Limited, one of the leading and largest knitwear brand in India, engaged in the manufacturing, marketing, selling and distribution of men's and women's innerwear, thermal wear and fashion wear announced its Audited Financial Results for the Quarter and year ended 31st March 2021



Key Financial Highlights:

Particulars (Rs. Crs.)	Q4 FY21	Q4 FY20	Y-0-Y	FY21	FY20	Y-0-Y
Revenues	454.0	179.3	153%	1,312.7	974.6	35%
EBITDA	90.6	7.9	1,050%	257.3	113.7	126%
EBITDA Margins (%)	20.0%	4.4%		19.6%	11.7%	
Profit After Tax	65.9	-4.3		175.3	61.9	183%
PAT Margins (%)	14.5%	-2.4%		13.4%	6.4%	

* On Consolidated Basis

Dividend: The Board of Directors have recommended a Total Dividend of **Rs. 5/- per equity share** (including Dividend of Rs. 2/- per equity share as a mark of gratitude to our shareholders during the pandemic) of Face Value of Re. 1/- each (500% of Face Value) for the financial year ended 31st March 2021.

Other Highlights^

- Return on Capital Employed (RoCE) is at 30.8%, +1,710 bps YoY
- Return on Equity (RoE) is at 26.8%, +1,610 bps YoY
- Net Debt is Rs. 27 crores, reduced from Rs. 177 crores in FY20
- Cash & Bank Balances are at Rs. 118 crores, improved from Rs. 1.7 crores in FY20
- Net Debt to Equity is at 0.04x, reduced from 0.30x in FY20
- Working Capital Days is at 165 days, Improved by 54 days from FY20; FY20 : 219 days



Commenting on the Results, Mr. Dinesh Kumar Lodha, CEO said,

"Despite the challenges faced due to the pandemic, Rupa & Company recorded its highest ever revenues and profits in FY2021. This was possible due to increased sales volumes, changes in product mix, improved operating efficiencies and cost reduction strategies.

For FY21, Revenues increased by 35% whereas EBITDA & PAT increased significantly by 126% and 183% respectively. During the year, our Working Capital has reduced by 54 days to 165 days. Going ahead, we expect collection efficiencies which would reduce Working Capital further.

In line with evolving consumer preferences and market demands, the Company has introduced new varieties in each sub-brand. These products have the latest fabric innovations, cutting-edge production techniques, and advanced design elements to give the finest experience of style and comfort to the end-user.

Rupa has a strong PAN India presence. Our strategy is to foray in newer markets by appointing new distributors and building experienced team and further strengthen our share in the existing markets. This would lead to increased investments in brand development across new geographies. During the year gone by, the Company has spent ~4.2% on brand development. We expect branding and advertisement cost to come back to normalcy i.e., 6-8% of revenues in FY22.

The Company's focus is to increase share in premium and super premium category, improve focus on women, casual, and thermal wear, and foray in newer markets with higher penetration in the existing markets.

We are witnessing a second wave of CoVID-19 infections, and this has once again resulted in disruption to our business as several states have announced restrictions. We expect business to start gaining traction in June 2021 and expect higher than industry growth for the coming year."



About Rupa & Company Limited

Rupa, today is one of the leading knitwear brand in India, covering the entire range of knitted garments from innerwear to casual wear. Rupa has a broad & unparalleled product portfolio of innerwear, thermal wear, and casual and athleisure wear. The Company has a bouquet of brands across all price segments – economy, mid-premium, premium as well as the super-premium across men, women, and kids.

The Company has 4 state of the art manufacturing facilities in Domjur (West Bengal), Tirupur (Tamil Nadu), Bengaluru (Karnataka) and Ghaziabad (NCR) with a capacity of 7,00,000 finished goods per day.

The Company has PAN India presence with over 1,200 dealers and over 1,25,000 retail touchpoints.

Contact Details

Company: Rupa & Company	Investor Relations: Orient Capital
RUPA	orient capital
Name: Mr. Sumit Khowala	Mr. Deven Dhruva
Email: <u>sumit.khowala@rupa.co.in</u>	<u>deven.dhruva@linkintime.co.in</u> +91 9833373300
CIN: L17299WB1985PLC038517	Mr. Sagar Shroff
www.rupa.co.in	sagar.shroff@linkintime.co.in +91 9820519303

Safe Harbor Statement

Any forward-looking statements about expected future events, financial and operating results of the Company are based on certain assumptions which the Company does not guarantee the fulfilment of. These statements are subject to risks and uncertainties. Actual results might differ substantially or materially from those expressed or implied. Important developments that could affect the Company's operations include a downtrend in the industry, global or domestic or both, significant changes in political and economic environment in India or key markets abroad, tax laws, litigation, labour relations, exchange rate fluctuations, technological changes, investment and business income, cash flow projections, interest, and other costs. The Company does not undertake any obligation to update forward-looking statements to reflect events or circumstances after the date thereof.





INVESTOR PRESENTATION

May 2021





This presentation has been prepared by and is the sole responsibility of **Rupa & Company Limited (the "Company")**. By accessing this presentation, you are agreeing to be bound by the trailing restrictions.

This presentation does not constitute or form part of any offer or invitation or inducement to sell or issue, or any solicitation of any offer or recommendation to purchase or subscribe for, any securities of the Company, nor shall it or any part of it or the fact of its distribution form the basis of, or be relied on in connection with, any contract or commitment thereof. In particular, this presentation is not intended to be a prospectus or offer document under the applicable laws of any jurisdiction, including India. No representation or warranty, express or implied, is made as to, and no reliance should be placed on, the fairness, accuracy, completeness or correctness of the information or opinions contained in this presentation. Such information and opinions are in all events not current after the date of this presentation. There is no obligation to update, modify or amend this communication or to otherwise notify the recipient if the information, opinion, projection, forecast or estimate set forth herein, changes or subsequently becomes inaccurate.

Certain statements contained in this presentation that are not statements of historical fact constitute "forward-looking statements." You can generally identify forward-looking statements by terminology such as "aim", "anticipate", "believe", "continue", "could", "estimate", "expect", "intend", "may", "objective", "goal", "plan", "potential", "project", "pursue", "shall", "should", "will", "would", or other words or phrases of similar import. These forward-looking statements involve known and unknown risks, uncertainties, assumptions and other factors that may cause the Company's actual results, performance or achievements to be materially different from any future results, performance or achievements expressed or implied by such forward-looking statements or other projections. Important factors that could cause actual results, performance or achievements to differ materially include, among others: (a) our ability to successfully implement our strategy, (b) our growth and expansion plans, (c) changes in regulatory norms applicable to the Company, (d) technological changes, (e) investment income, (f) cash flow projections, and (g) other risks.

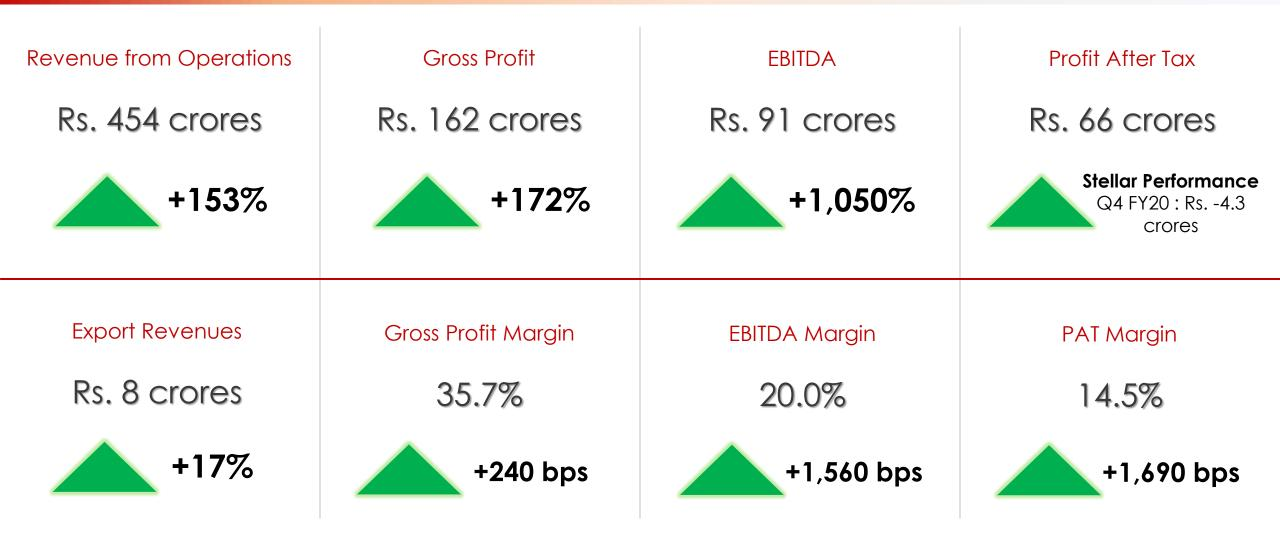
This presentation is for general information purposes only, without regard to any specific objectives, financial situations or informational needs of any particular person. The Company may alter, modify or otherwise change in any manner the content of this presentation, without obligation to notify any person of such change or changes.

Q4 & FY21 FINANCIAL HIGHLIGHTS



Strong Q4 FY21 Performance*

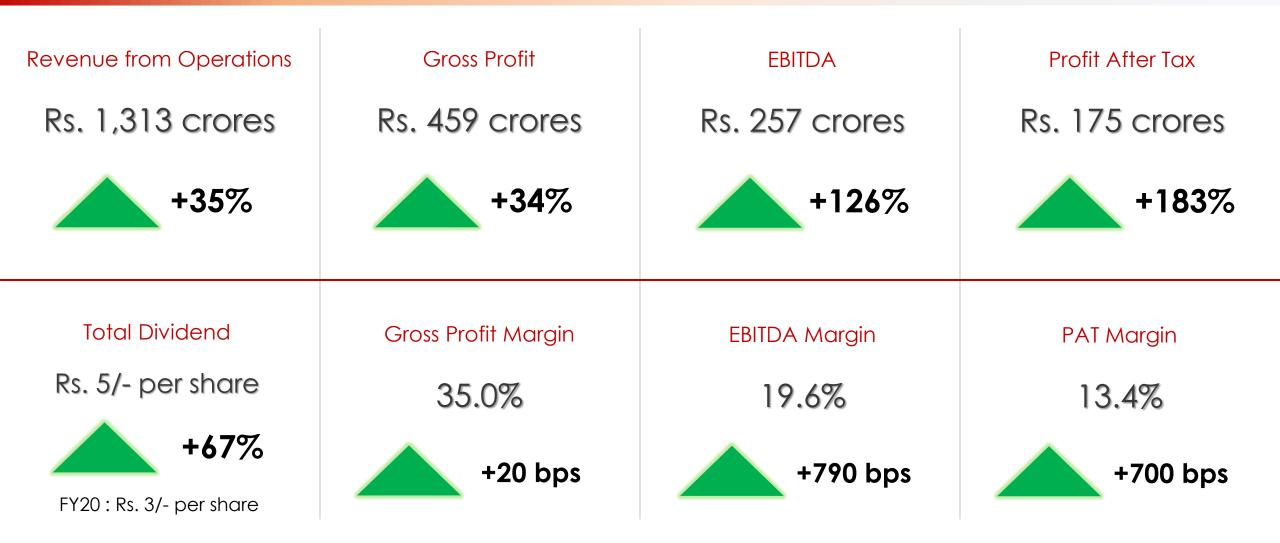




Highest ever Revenues & Most Profitable Year at Rupa & Co.

Strong FY21 Performance*





Highest ever Revenues & Most Profitable Year at Rupa & Co.

Strong Balance Sheet



Return on Capital Employed (RoCE)	Return on Equity (RoE)	Operating Cash Flows	Cash & Bank Balances
30.8%	26.8%	Rs. 211 crores	Rs. 118 crores
+1,710 bps	+1,610 bps	+133%	Improved from Rs. 1.7 crores in FY20
Return on Capital Employed (RoCE) (excl. Cash)	Net Debt	Net Debt to Equity	Working Capital Days
33.3%	Rs. 27 crores	0.04x	165 days
+1,950 bps	Reduced from Rs. 177 crores in FY20	Reduced from 0.30x in FY20	Improved by 54 days from FY20 FY20 : 219 days

Highest ever Revenues & Most Profitable Year at Rupa & Co.

* On Consolidated Basis

Q4 & FY21 Performance Highlights



Particulars (Rs. Crs.)	Q4 FY21	Q4 FY20	Y-o-Y	FY21	FY20	Y-0-Y
Total Revenue	454.0	179.3	153%	1,312.7	974.6	35%
Total Raw Material	214.0	66.5		611.4	400.0	
Subcontracting Expenses	77.7	53.1		241.9	231.4	
Value Addition	162.3	59.7	172%	459.4	343.3	34%
Value Addition (%)	35.7%	33.3%		35.2%	35.0%	
Employee Expenses	17.8	16.5		52.7	65.7	
Other Expenses	53.9	35.3		149.3	163.8	
EBITDA	90.6	7.9	1,050%	257.3	113.7	126%
EBITDA Margin (%)	20.0%	4.4%		1 9.6 %	11.7%	
Other Income	3.2	1.8		7.3	7.4	
Depreciation	2.7	4.1		13.8	18.5	
EBIT	91.1	5.6	1,531%	250.8	102.6	144%
Finance Cost	2.8	4.2		13.4	18.6	
Profit before Tax	88.3	1.4		237.4	84.0	183%
Тах	22.4	5.7		62.1	22.1	
Profit After Tax	65.9	-4.3		175.3	61.9	183%
PAT Margin (%)	14.5%	-2.4%		13.4%	6.4%	
EPS (As per Profit after Tax)	8.29	-0.54		22.04	7.78	

Balance Sheet



ASSETS (Rs. Crs.)	Mar-21	Mar-20
Non - Current Assets		
Property, plant and equipment	168.9	166.2
Right of Use Assets	18.1	11.9
Capital work-in-progress	19.4	6.4
Intangible Assets	6.0	7.2
Intangible Assets under development	0.0	0.0
Financial Assets		
(i) Investments	0.0	0.0
(ii) Loans	1.2	2.0
(iii) Other Financial Assets	1.5	0.2
Deferred Tax Assets	11.6	11.6
Non - Current Tax Assets	10.3	10.2
Other Non-Current Assets	8.5	10.5
Total Non - Current Assets	245.5	226.2
Current Assets		
Inventories	390.6	467.3
Financial Assets		
(i) Trade receivables	364.4	251.3
(ii) Cash and cash equivalents	3.2	1.3
(iii) Bank balances other than (ii) above	115.2	0.4
(iv) Loans	4.1	3.4
(v) Other Financial Assets	0.8	0.0
Other Current Assets	42.7	50.6
Income Tax Assets (Net)	0.0	0.0
Total Current Assets	921.0	774.4
Total Assets	1,166.4	1,000.6

EQUITY & LIABILITIES(Rs. Crs.)	Mar-21	Mar-20
Equity		
Equity Share Capital	8.0	8.0
Other Equity	721.6	570.0
Total Equity	729.5	578.0
Liabilities		
Non - Current Liabilities		
Financial Liabilities		
(i) Borrowings	13.5	10.9
(ii) Lease Liabilities	14.7	6.9
(iii) Other Financial Liabilities	0.0	0.0
Provisions	0.4	0.7
Deferred Tax Liabilities, (net)	10.5	9.6
Other Non Current Liabilities	1.7	2.0
Total Non - Current Liabilities	40.9	30.1
Current Liabilities		
Financial Liabilities		
(i) Borrowings	126.4	165.1
(ii) Lease Liabilities	1.3	3.0
(iii) Trade Payables		
(a) total outstanding dues of micro enterprises and small enterprises	11.6	0.3
(b) total outstanding dues of creditors other than micro enterprises and small enterprises	151.0	134.5
(iv) Other Financial Liabilities	77.1	80.7
Provisions	3.4	3.3
Current Tax Liabilities (net)	19.5	0.0
Other Current Liabilities	5.8	5.7
Total Current Liabilities	396.0	392.5
Total Equity and Liabilities	1,166.4	1,000.6

Cash Flow Statement



Cash Flow Statement (Rs. Crs.)	Mar-21	Mar-20
Cash Flow from Operating Activities		
Profit before Tax	237.4	84.0
Adjustment for Non-Operating Items	23.8	31.3
Operating Profit before Working Capital Changes	261.2	115.3
Changes in Working Capital	-6.7	19.3
Cash Generated from Operations	254.5	134.6
Less: Direct Taxes paid	-43.9	-44.2
Net Cash from Operating Activities	210.6	90.4
Cash Flow from Investing Activities	-137.0	-15.2
Cash Flow from Financing Activities	-71.7	-81.1
Net increase/ (decrease) in Cash & Cash equivalent	1.9	-5.9
Cash and cash equivalents at the beginning of the year	1.3	7.2
Effect of exchange rate changes on Cash & Cash Equivalent	0.0	0.0
Cash and cash equivalents at the end of the year	3.2	1.3



ABOUT THE COMPANY

OWTLINE

#1 Undisputed knitwear Indian brand...





'One of the leading and largest knitwear brand in India, engaged in the manufacturing, marketing, selling and distribution of men's and women's innerwear, thermal wear and fashion wear'









Presence across major E-commerce platforms

amazon

rupaonlinestore





paytm

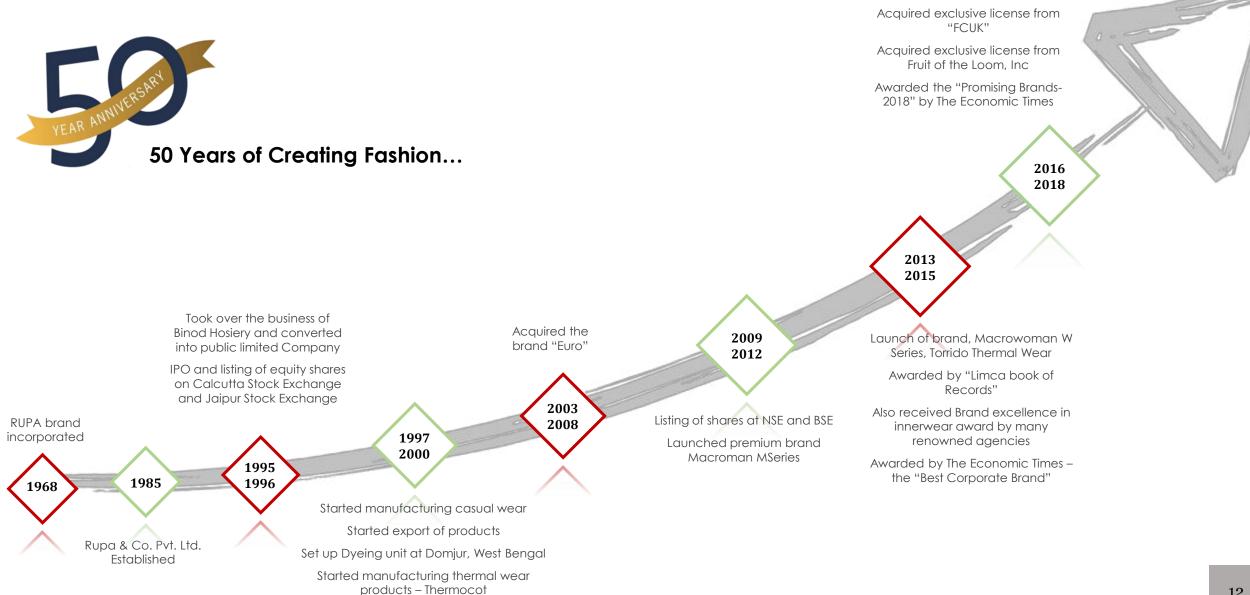
snapdeal



Registration of Trademark's Nationally & Internationally

... with long legacy of delivering excellence





... under the leadership and experienced advisory board



Mr. Prahlad Rai Agarwala, Chairman	Mr. Ghanshyam Prasad Agarwala, Vice Chairman	Mr. Kunj Bihari Agarwal, Managing Director
• More than 50 years of experience in the textile industry	• More than 47 years of experience in the textile industry	• More than 45 years of experience in the textile industry,
• Provides strategic direction to the Company and is the	• Rich experience in leadership, strategic guidance, risk foresight	specialization in marketing and distribution
driving force behind the establishment and growth of the Company	and operations of the Company	 Guides the company and the management at all the stages of its development and strategic decisions
	Actively engaged in various philanthropic activities	 Actively engaged in various philanthropic activities
Mr. Ramesh Agarwal, Whole-time Director & CFO	Mr. Mukesh Agarwal, Whole-time Director	Mr. Niraj Kabra, Executive Director
• More than 30 years of experience in the textile industry	• More than 25 years of experience in the textile industry	A commerce graduate from Calcutta University
 Plays a key role in the production planning & distribution of products and completely manage processing house 	 Plays a key role in the setting up of systems and process for distribution & production planning 	• More than 15 years of rich expertise in the field of Operations and general administration. He has been serving on the
• Brand Director of Jon, Thermocot, Torrido and Femmora	Brand Director of Frontline	Board of the Company since 2018
Mr. Dipak Kumar Banerjee, Independent Director	Mr. Sushil Patwari, Independent Director	Mrs. Alka Devi Bangur, Independent Director
A Chartered Accountant with experience over 45 years	• 40+ years of experience in the field of cotton yarn and knitted	She has over 16 years of experience
• He started his career with LIC in 1970 and thereafter, in 1975,	fabric industry	• Managing Director of Peria Karmalai Tea & Produce Co. Ltd.
joined HUL. In 1992, he became the Commercial Director of Unilever Plantations Group	 Member of the Executive Committee of the Federation of Indian Export Organizations. 	• She is the member of FICCI Ladies Organization (FLO) (Ladies wing of FICCI). She is also the committee member of Bharat
• Joined the company as a Board member in 2013	• Joined the company as a Board member in 2003	chamber of Commerce
Mr. Dharam Chand Jain, Independent Director	Mr. Ashok Bhandari, Independent Director	Mr. Vinod Kumar Kothari, Independent Director
 45+ years of experience in the field of textile and knitted fabric industry 	 Chief Financial Officer and President at Shree Cements Limited for over 25 years 	Chartered Accountants and Company Secretary
 Chairman of K.D. Sarees Emporium Private Limited. Joined 	 40+ years of experience as a key executive negotiating with 	Former chairman of the Institute of Company Secretaries of India. He is an author, trainer and expert on specialized
the company as a Board member in 2003	banks, governments, JV partners, and technology & equipment suppliers	areas in finance

...and a highly experienced management team

Mr. Vikash Agarwal, President



 completed Diploma in Marketing from Brand Director of premium brands, Series' along with the other brands, 'S Group's Finance function and Investor President of Indian Chamber of Complete the second second	'Macroman M-Series' & 'Macrowoman W- oftline' & 'Footline'. He is also managing the	 New generation industrialist, Master's in University of Cardiff, U.K. Brand Director of brands, 'Bumchums' or related activities in Rupa 	
Mr. Dinesh Kumar Lodha, Chief	Executive Officer	Mr. Siddhant Agarwal, Vice Preside	ent
 Extensive experience in business leadership – built businesses, scaled-up growth stage businesses, managed complex organizations as the CEO, worked in global matrix organizations with multiple stakeholders Member of ICAI and ICSI, he is possessing Black Belt (quality certification) in Lean Six Sigma, GE USA. Graduated from GE Crotonville, USA in Executive & Strategic Leadership (GE MDC) and from ISB Hyderabad in course on Marketing Strategies in Competitive Environment 		 New generation young and dynamic in of Warwick, U.K. Joined in the year 2016 and was instrum i.e. French Connection U.K. ('FCUK') and Looks after the business of these two Modern Trade 	nental in bringing two international brands, I Fruit of the Loom ('FOTL')
Mr. B. K. Singh, General Manager – Dyeing	Mr. J. Rajendra Kumar Singh , General Manager – Production	Mr. Pronob Mukerji, General Manager – Marketing & Media	Mr. Randhir Singh Jolly, General Manager – Modern Trade
 More than 35 years of expertise in the field of Dyeing and production operations Previously worked with Suryawansi Dyeing Mills 	 20 years experience in production and operation in textile Ex-VP/Head Operation – Manufacturing, Gokaldas Images 	 More than 17 years of experience in Marketing & Media Previously worked with Page Industries 	 15 years of experience in the field of textile, Apparels & Innerwear Previously worked with Bombay Dyeing and Raymond's
_ ,			14

Mr. Rajnish Agarwal, President

14

...maintaining brand leadership over decades







2017 Govt. of Telangana



Best Corporate Brand 2016 The Economic Times



Indian Power Brand 2011-12



We offer Affordability + Scalability + Inspirational Brands



1. Affordability

Broad & unparalleled product portfolio

Brands across a wide price range

2. Scalability

An integrated & efficient business model

State of Art Manufacturing facility

Far-reaching footprints

Quality implemented at all levels

Unwavering focus on R&D


3. Inspirations Brands

Accelerating the launch of inspirational brands

Deepening commitments by consistent investments

1. Broad & unparalleled product portfolio

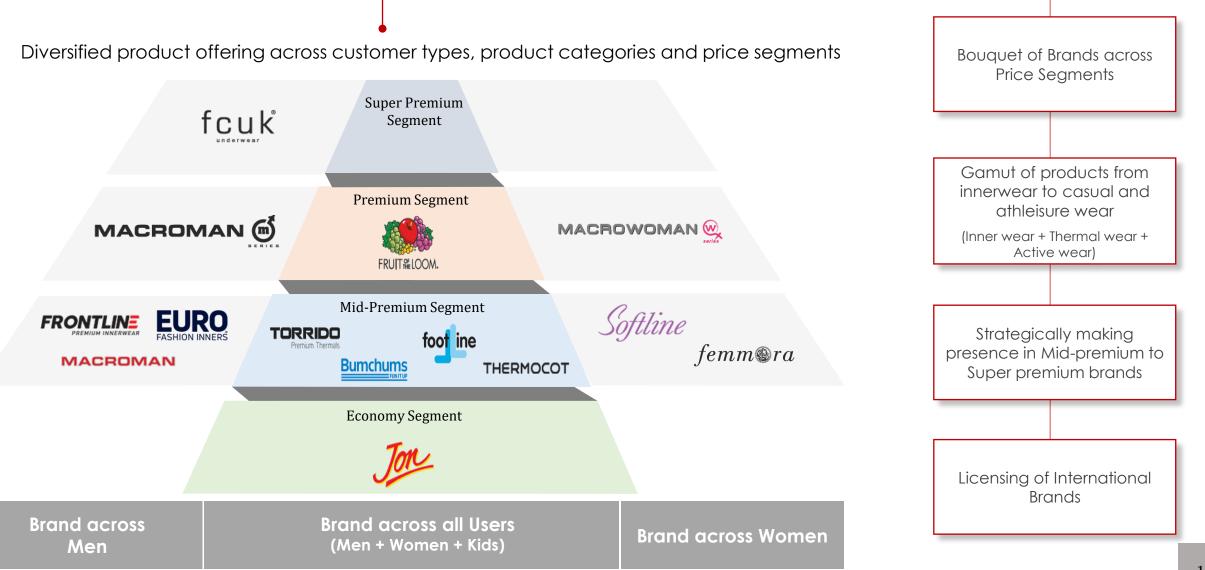




"Rupa overhauls its portfolio periodically to the fast-changing requirements, evolving the market in line with changing times."

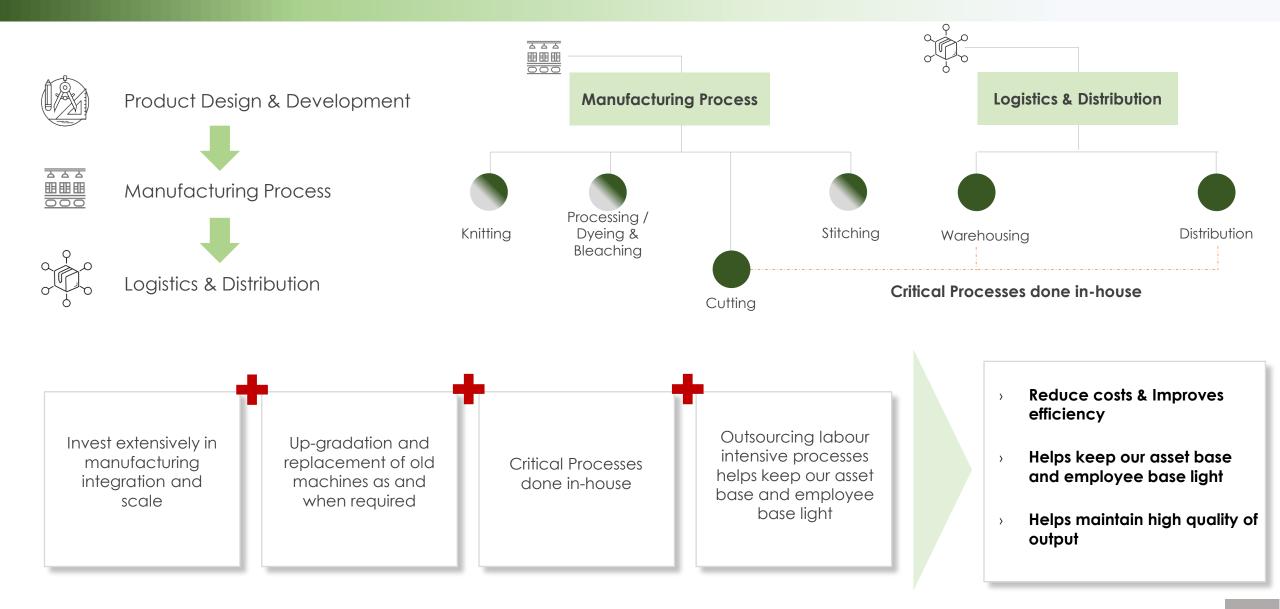
1. Brands across a wide price range





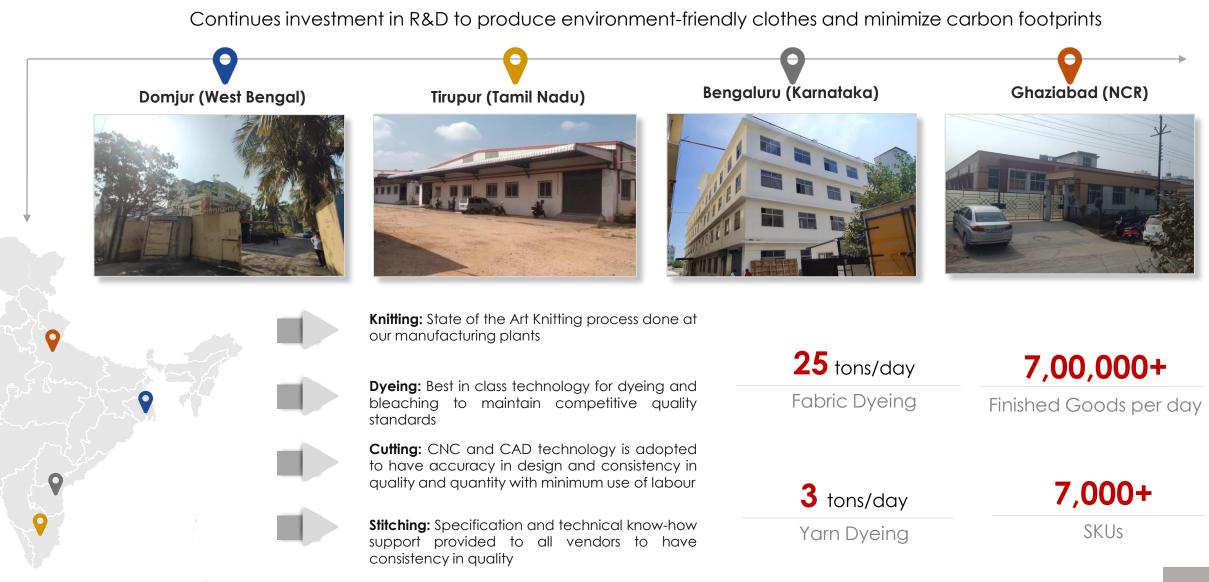
2. An integrated & efficient business model





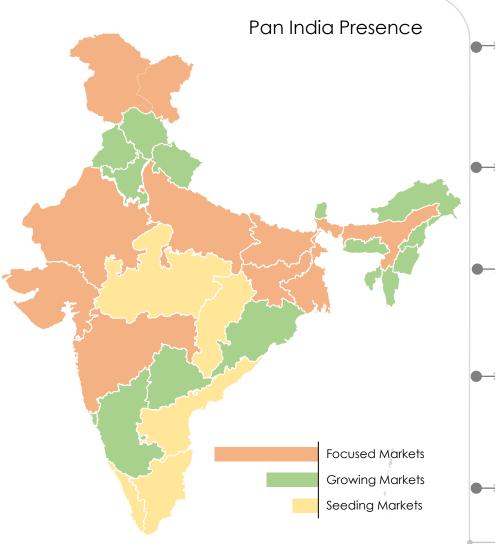
2. State of Art manufacturing facility





2. Far-reaching footprints





 RUPA enjoys very strong position in the East of India and has gained significant presence in the North followed by the West of India

Strategy is to foray in newer markets by appointing new distributors and building experienced team and further penetrate in the existing markets

RUPA is increasing its footprints in South India and plans to expand and improve market share going ahead

RUPA has a wide range of product portfolio which helps it to strategise the product offering suiting to the different consumer preferences of the respective states 1,200+

Dealers

125,000+

Retail Outlets

Exports: RUPA exports its products in Middle East Countries like UAE, Saudi Arabia, Kuwait, Iraq, etc. Myanmar, Ukraine, Algeria, Indonesia, Nigeria, Congo, Russia, USA and Singapore among others and it aims to strengthen its presence in the existing markets and introduce localised products as per the varied preferences of the consumers

2. Quality implemented at all levels



Pursuit of quality without compromise is achieved by single-minded focus on innovation and research, continuous upgrading of machinery, stringent quality control measures, and international-standard production norms

Quality is implemented at all levels, from Project Planning, Design and Documentation, to Execution and Supervision Application of advanced technology at every level – from planning to production – gives Rupa products the leading edge

Multi-pronged use of technology helps to meet all the required specifications, ably assisted by a trained pool of highly-qualified scientists and technicians Understanding the value of research, the ultramodern laboratory at Rupa's Dyeing and Processing Plant gives advanced developmental support to the daily operations

The Dyeing unit is supported by an advanced inhouse R & D unit, which continually strives to bring cutting-edge technology and know-how to production processes.









"Quality is our lodestar at Rupa. Since inception to the present day, we have never, and we shall never, compromise on quality. Because, if you follow quality, everything else will follow automatically."

2. Unwavering focus on R&D



We put in a lot of research and effort to give environmentally friendly clothes


Innerwear, thermals and hosiery products are made from superior and natural fibers that are grown in sustainable farming methods

Most of our fabrics are biodegradable

Regularly upgraded and modernized production technologies help to conserve and recycle precious water and energy

We make soft, breathable, lush and comfy knitted wear that also replenish the environment in every way we can





Harnessing the power of technology allows to conform to international standards of fastness properties like rubbing, perspiration, light and washing

Each of Rupa's product proudly flaunts the Colorfast guarantee

Much of the research is focused on enhancing the standards of colour in the quality control laboratory

Up-to-date, high-performance equipment and matching software is used to aid perfect colour formulation and colour correction, as well as testing for colour-fastness, and effects

Our products conform to international standards of fastness properties like rubbing, perspiration, light and washing and come with a Colorfast guarantee

3. Accelerating the launch of inspirational brands



- Exclusive license to develop, manufacture, market and sell the FCUK brand of innerwear and related products in India
- · Access to a global brand with strong brand recognition in the super premium segment
- Brings global expertise in improving other areas as well viz., manufacturing processes, designing capabilities, logistic management, etc.
- More than 30 distribution points at pan India level, available on Amazon, Myntra, Paytm, Flipkart and other E-commerce Portals

Well-known & largest International brands in the innerwear category

FRUIT能LOOM

Making luxury accessible

Rupa – A truly Global Indian

Premium innerwear based on comfort accessible

Globally known premium apparel brand

fcuk

- Exclusive license from Fruit of the Loom, Inc, to manufacture, distribute, advertise and sell innerwear and outerwear products for men, boys, women, girls and toddlers in India, under their brand names
- Exclusive tie up with Amazon and Central; more than 60 distribution points at pan India level
- Widely accepted by the consumers

24

3. Deepening commitments by consistent investments



66 Strong brand recall developed through consistent investment in advertising and brand promotion strategies 7 7

Over **Rs. 1,000 crores** spent on brand development in the last decade

54

Rs. Crs.

80

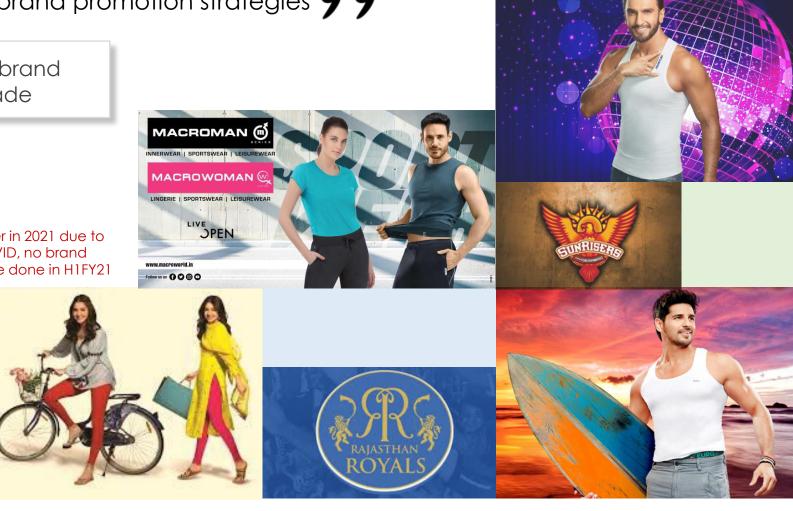
Consistent annual investment of 6-8% of sales in brand development to create a robust portfolio



Brand Development Cost (Rs. In Cr)

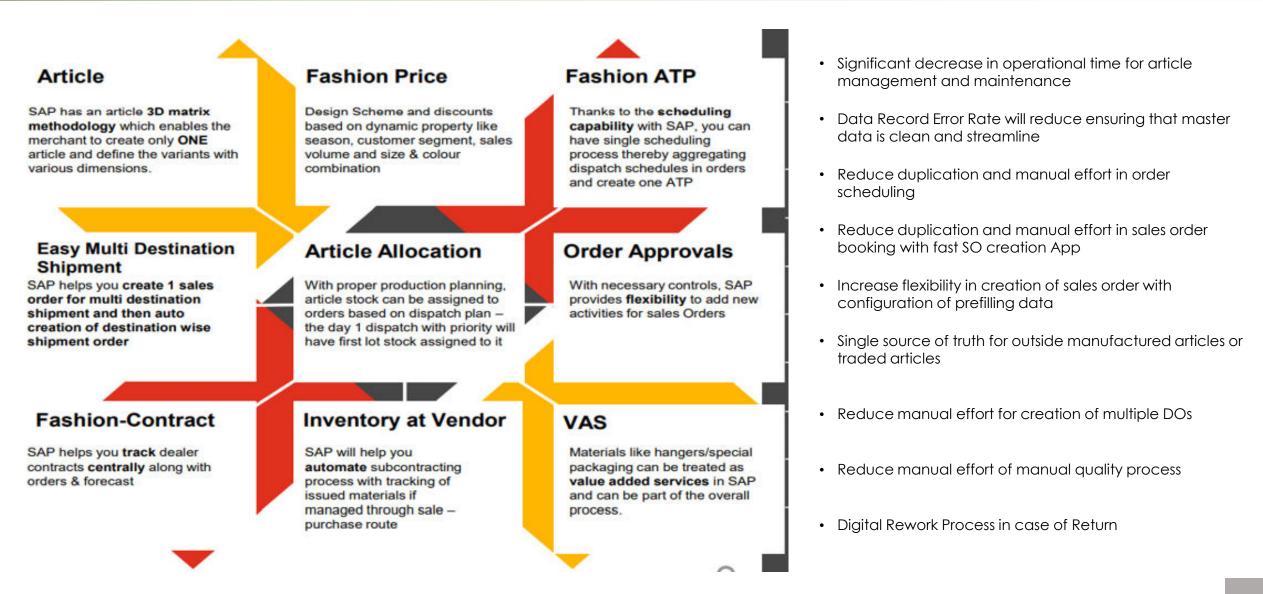
Expect Branding and Advertisement Cost to come back to normalcy i.e. 6-8% of revenues in FY22

* Lower in 2021 due to CoVID, no brand expense done in H1FY21



4. IT Infrastructure – Sales & Distribution







Fashion Demand Planning – Dealer Contracts, Order & Forecasts

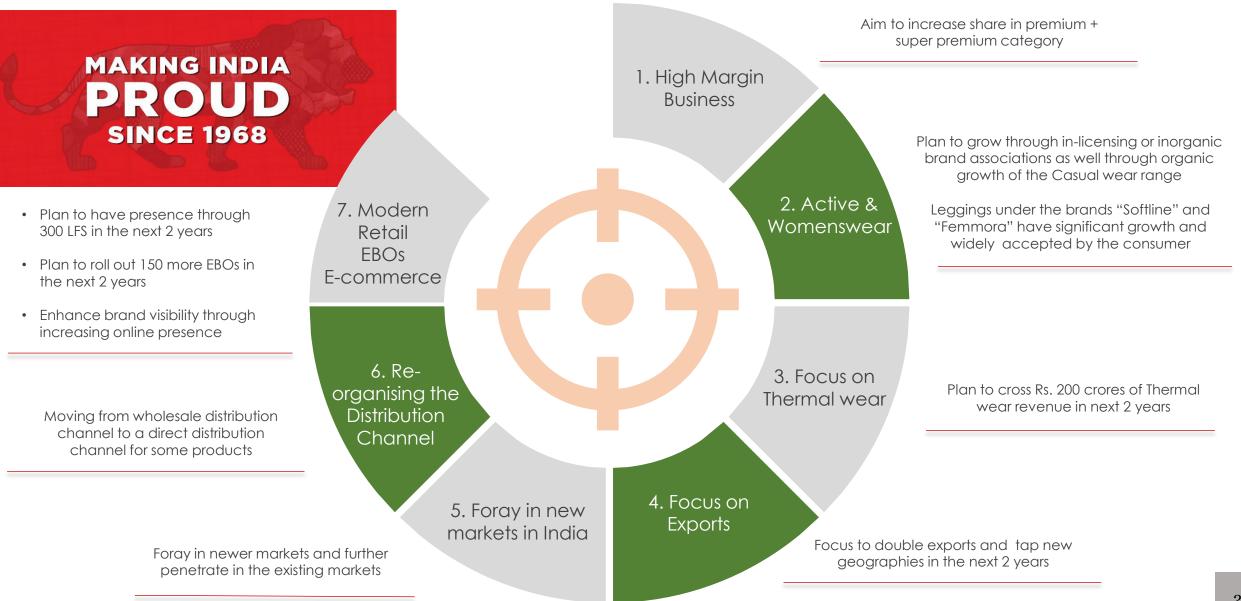


GROWTH STRATEGIES

EURO

Growth Strategies



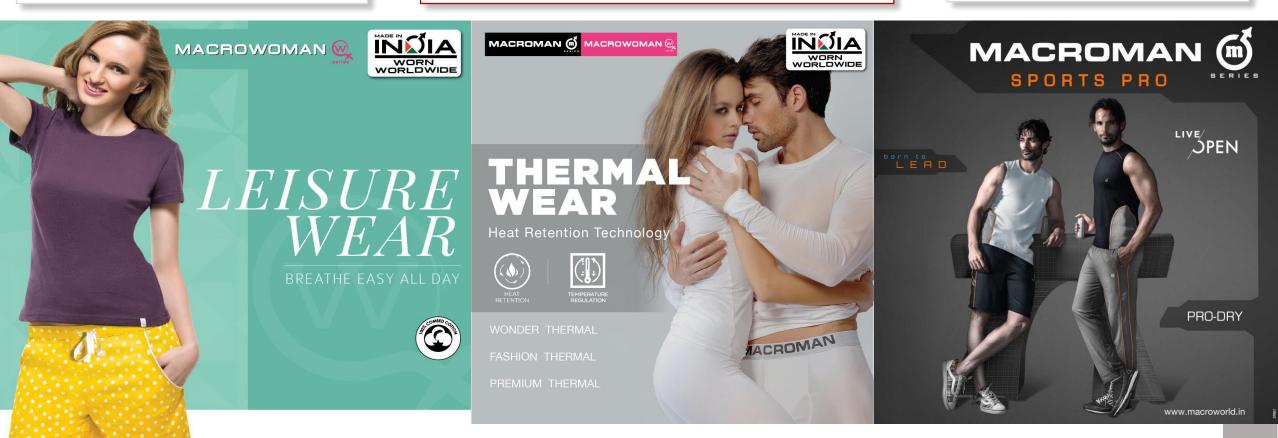


1. Scaling high margin revenue stream



One of the Largest Premium Brand of Innerwear, Leisurewear, Sportswear, Activewear & Athleisure, for Men & Women Macroman M-Series and Macrowoman W-Series have top notch fabrics, are styled by cutting edge designers, available in a variety of colors and patterns, with interesting accents and a range of exciting cuts for fashion and comfort

Direct distribution model with access to retailers through own sales personnel



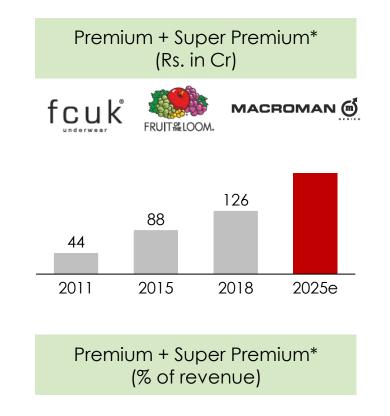
1. Scaling high margin revenue stream

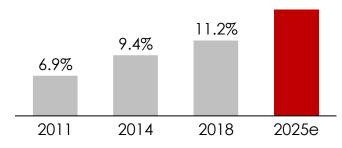


- Vision to occupy the white space in the category and consumer mindspace where the aspirational Indian consumer can show off his style quotient and discerning taste
- Catering to the brand sensitive Indian youth, aspiring towards super-premium product categories
- Making luxury accessible to the Indian consumers
- Given its super-premium positioning, distribution largely through its retail MBO's (very selectively present across premium retail locations) along with an aggressive ecommerce strategy
- Company is targeting 6,000-8,000 doors in the next 3-5 years
- Fruit of the Loom is positioned within the large, fast growing mass-premium category, providing significant room to create scaled-up brands, comparable to the value segment



- Aim is to make premium innerwear based on comfort accessible to the consumer and become the by word for the category
- Given its premium positioning, follows an aggressive distribution led strategy; extensive presence across 3,280 retail touchpoints (MBO's) along with a strong online focus
- Company targets expansion into 30,000+ doors in the next 3-5 years





2. Reinforcing high growth segments – Athleisure





"The most recent popular expression in design is "athleisure," one of those made-up terms that are so incredibly strange as to be flawlessly illustrative. That is, fashioners are fixated on garments that fit a to some degree general class of being suitable for either athletic or recreation interests"



Range for Men, Women and Kids

Bumchums range of T-shirts, Bermudas, Tracks and Muscle Tees is designed for those who hate seriousness High Growth Potential in Active / Thermal Wear Health and lifestyle focused Active wear segment industry has grown by ~13% CAGR since 2011 Athleisure - Anything from active leisure wear to workout clothes

Winterwear - From lounge wear and full sleeve t-shirt to classic stylish hoodie

2. Reinforcing high growth segments – Womenswear





Pioneering Premium Leggings, Lingerie and Outerwear brand with a huge range of wardrobe essentials ho seek ease with a fashionable edge

Softline aims to make 'comfortable' the new fashion statement. 'Softline' has always pushed the envelope in terms of innovation, variety and comfort

Brands mantra 'Effortless You', communicates exactly to reach out to the primary consumer base, i.e. young women, fulfilling their need for comfortable yet stylish Lingerie, Leggings and Casual wear

Variety of leggings, crafted from unique 4D cotton stretch fabric for added comfort

Available in 250+ colours for all sizes

Outerwear consist of Western Kurti pants, Palazzo pants and Knitted pants. Crafted from high quality cotton, blended with elastane that allows free movement for daily wear

Plans to scout for opportunities in Women Wear to develop brand capabilities, manufacturing ability or distributional reach

3. Reinforcing high growth segments – Thermal wear





THERMOCOT

Your ideal companion during winter months. Now, you can stay warm and stylish in winters

Thermocot fabric is knitted on hi-tech machines with a perfect blend of Cotton and Polyester to give a perfect and warm fit even in the lowest temperatures TORRIDO Premium Thermals

Exquisite range of thermal wear

Available in a variety of exciting colours, trendy styles and all sizes, it is ideal for every member of the family

So stylish yet thin that you can step out in your Torrido for morning jogs or even wear it under the shirt for a business meeting

Plan to cross Rs. 200 crores of Thermal wear revenue in next 2 years

4/5. Focus on Exports and new markets





6. Excellence is all about Simplifying and Optimising





Better control on prices

with well-defined margins for distributors and retailers

Better inventory management with mapping of primary and secondary sales

Improving inventory turnover with support to

distributors and direct interaction with retailers

Increase sales through increasing presence and availability at retail counters of all the SKUs

7. Prudent investing to drive business forward



MODERN RETAIL TRADE

Currently have 150+ stores

Strategy:

- Increase Brand Footprints across all brands creating special product line more relevant for Modern Trade
- Improve on time order serviceability to avoid revenue loss
- Create a robust, tech driven warehouse infrastructure
- Become a secondary sales driven company, investing on Brand staff

Future Plan:

 To have presence through 300 counters in the next 2 years



EXCLUSIVE BRAND OUTLETS

Currently have 11 stores

Strategy:

- Create small to mid sized Franchise Store Model with best-in-class SOPs
- Build and nurture, competent Franchisee Management Organisation Capabilities
- > Establish Franchise model within Top 50 Cities
- Invest in Key enablers like Store design, Branding, IT, CRM, SCM, CS, Marketing & Training / Development

Future Plan:

- > Adding 7-10 stores in next 1 quarter
- > To roll out 150 more EBOs in the next 2 years



ONLINE PORTALS

Present on all e-commerce sites

Strategy:

- E-commerce Industry is expected to grow double by 2022 (\$50 Billion)
- Develop a robust tech-based warehouse infrastructure to support Pure Play Market Place business Model
- Develop packs /Combos based on requirements

Future Plan:

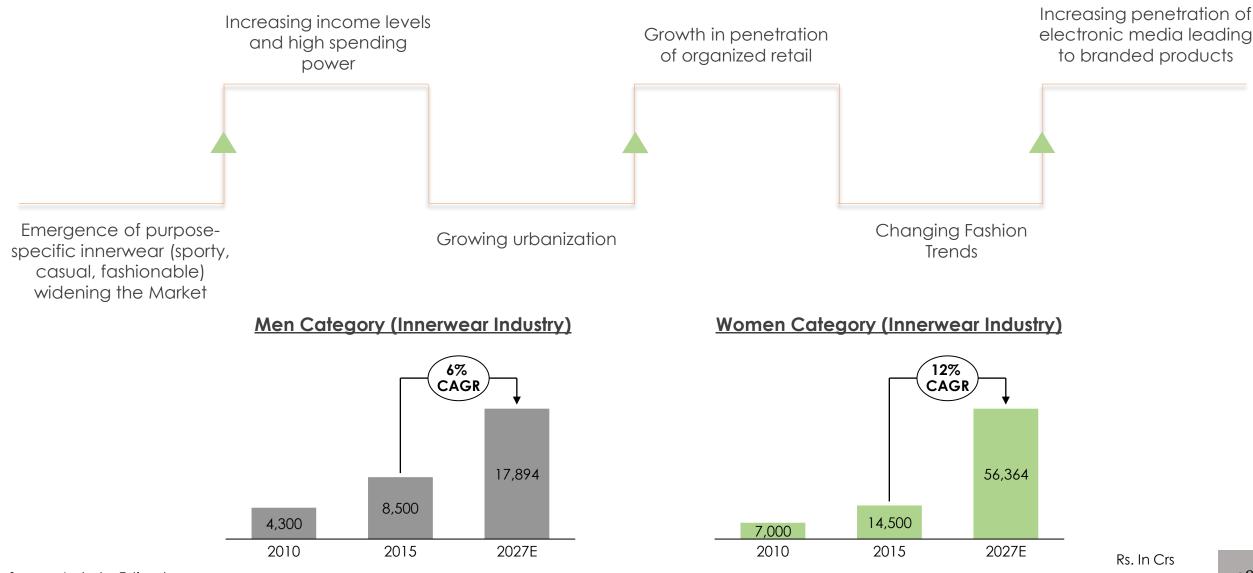
> Enhance brand visibility through increasing online presence



Different modern retail formats and e-commerce platform offer significant opportunities to propel growth

Substantial opportunity to drive growth





Source: Industry Estimates





Providing Safe Drinking Water

More than 400 water filters and coolers installed at public places

> Donating Blankets to the needy

Supporting the Meritorious Students

Rewarding the meritorious students, especially the underprivileged children in the society







Promoting overall development of the Girl Child

UDDACAN | SHALINI KOLKATA CHAPTER SHALINI



Event Coverage Commemorating the International Women's Day on March 8, more than 220 Shalinis, took out a raily from our Duckback House office to AC Market. The energy and zeal of the young brigade was exemplary as they, strode forth brandishing feisty banners and placards that deftly conveyed the most poignant of messages and brought home the critical issues of gender equality, women empowerment and equal opportunities. Decked up in pink, a quintessential toolour that celebrates womanhood, the girls took to the roads in a carpe diem fashion.

Our long time partner Rupa and Co. Ltd. provided the pink tees and white caps making the event a delight for everyone. Support from Kolkata Police who ensured a safe and secured road for the girls, was extremely heartening.

This year marked the beginning of a long journey and we have miles to go











Promoting Girl Child Education







Contribution towards Annamitra

Providing Food to the needy children

Donation to the Tribal Society

Upliftment of all from the Tribal society







Providing Food Ration



<image>

Providing Food during CoVID







Providing education and vocational training to the underprivileged students

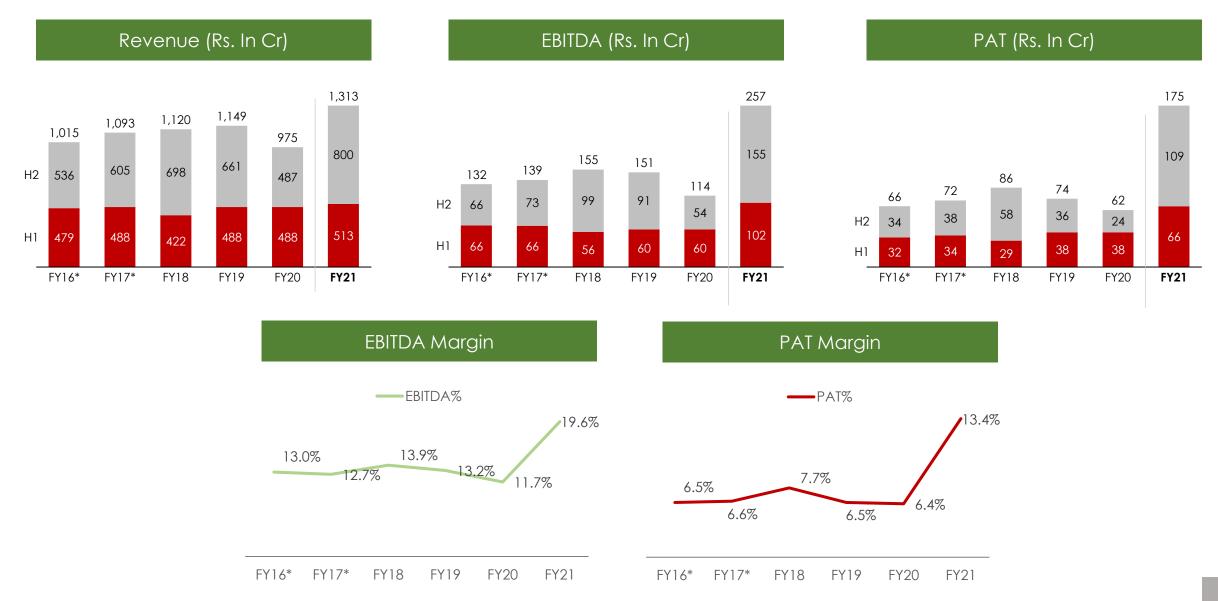
HISTORICAL FINANCIALS

-4

D_G

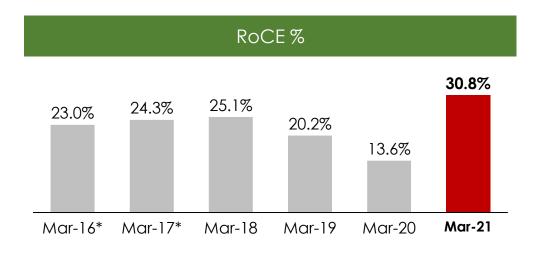
Historical Financials - Consolidated

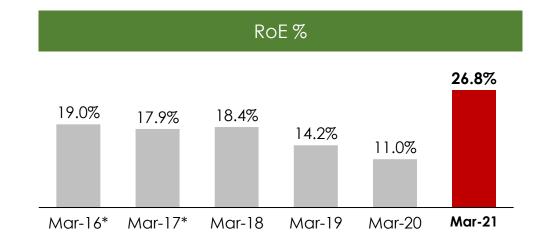


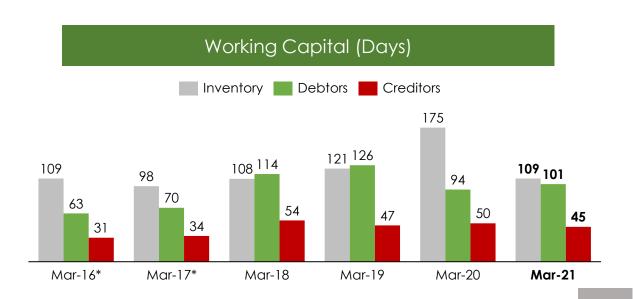


Historical Financials - Consolidated

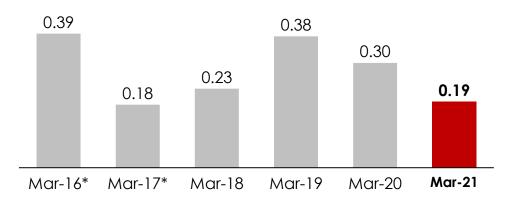






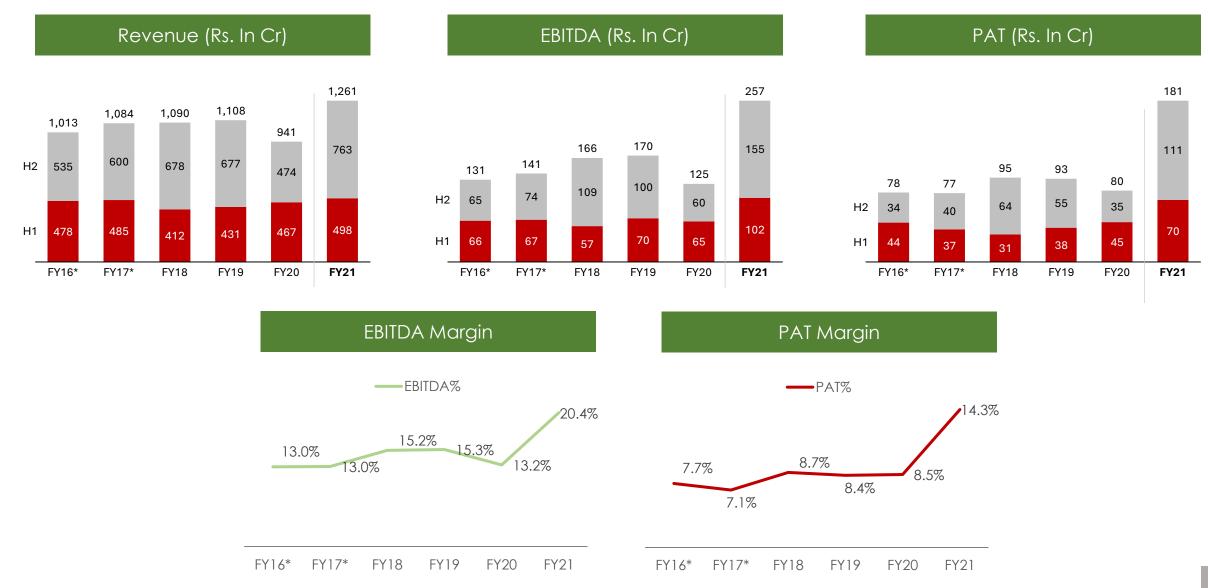


Debt to Equity



Historical Financials - Standalone

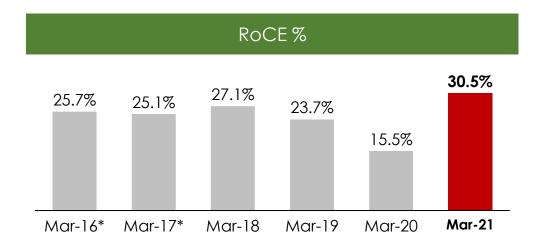


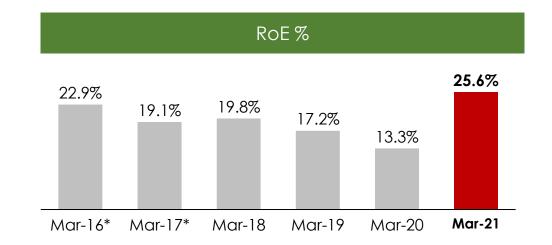


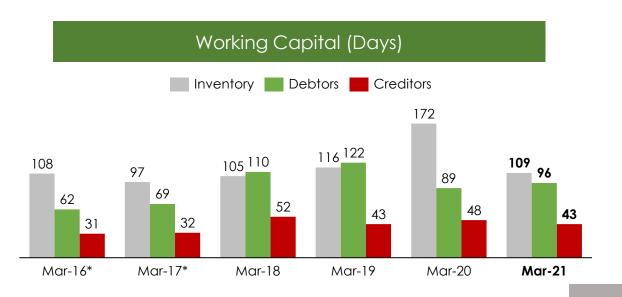
* Financials for FY16 and FY17 are Pre-IND AS

Historical Financials - Standalone

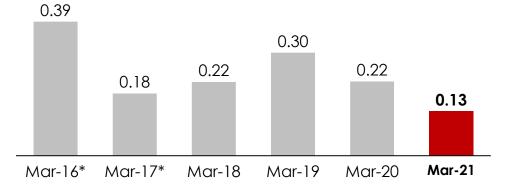






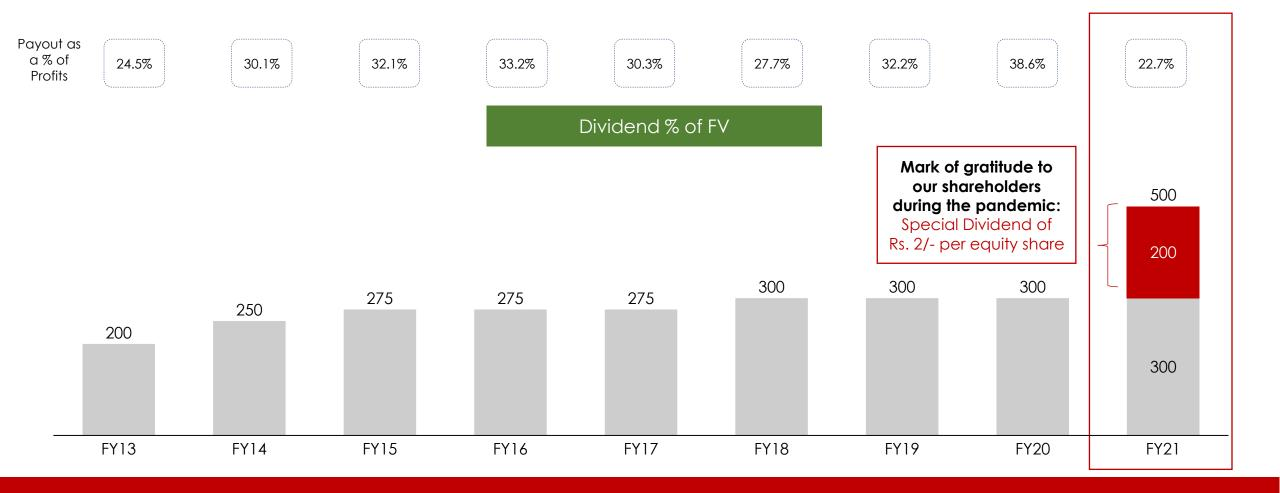


Debt to Equity



Sharing profits consistently





Consistently sharing over 20% - 30% of the profits as Dividend to shareholders



THANK YOU

Company:



Mr. Sumit Khowala sumit.khowala@rupa.co.in

Investor Relations Advisors :



Mr. Deven Dhruva +91 9833373300 deven.dhruva@linkintime.co.in

femm®ra

Softline

Mr. Sagar Shroff +91 9820519303 sagar.shroff@linkintime.co.in





EURO