

February 07, 2024

National Stock Exchange of India Ltd.

Exchange Plaza, Plot no. C/1, G Block, Bandra-Kurla Complex, Bandra (E)

Mumbai - 400051

Symbol: GMRP&UI

BSE Limited, Phiroze Jeejeebhoy Towers, Dalal Street, Mumbai 400001

Scrip: 543490

Dear Sir/Madam,

Sub: Investor Presentation

Ref: Disclosure under Securities and Exchange Board of India (Listing

Obligations and Disclosure Requirements) Regulations, 2015

Pursuant to the Regulation 30 of SEBI (Listing Obligations and Disclosure Requirements), Regulations, 2015, please find enclosed herewith the Investor Presentation on the unaudited financial results for the quarter and nine months ended December 31, 2023.

The presentation is also being uploaded on the Company's website www.gmrpui.com

Request you to please take the same on record.

Thanking you,

for GMR Power and Urban Infra Limited

Vimal Prakash Company Secretary & Compliance Officer

Encl: As above







DISCLAIMER

All statements, graphics, data, tables, charts, logos, names, figures and all other information ("Contents") contained in this document ("Material") is prepared by GMR Power and Urban Infra Limited ("Company") solely for the purpose of this Material and not otherwise. This Material is prepared as on the date mentioned herein which is solely intended for reporting the developments of the Company to the investors of equity shares in the Company as on such date, the Contents of which are subject to change without any prior notice. The Material is based upon information that we consider reliable, but we do not represent that it is accurate or complete.

Neither the Company, its subsidiaries and associate companies ("GMR Group"), nor any director, member, manager, officer, advisor, auditor and other persons ("Representatives") of the Company or the GMR Group provide any representation or warranties as to the correctness, accuracy or completeness of the Contents and this Material. It is not the intention of the Company to provide a complete or comprehensive analysis or prospects of the financial or other information within the Contents and no reliance should be placed on the fairness on the same as this Material has not been independently verified by any person.

NONE OF THE COMPANY, THE GMR GROUP AND THE REPRESENTATIVES OF THE COMPANY AND THE GMR GROUP ACCEPT ANY LIABILITY WHATSOEVER FROM ANY LOSS OR DAMAGE HOWSOEVER ARISING FROM ANY CONTENTS OR OTHERWISE ARISING OUT OF OR IN CONNECTION WITH THIS MATERIAL.

This Material is published and available on the Company's website www.gmrpui.com which is subject to the laws of India, and is solely for information purposes only and should not be reproduced, retransmitted, republished, quoted or distributed to any other person whether in whole or in part or for any other purpose or otherwise.

Any reproduction, retransmission, republishing or distribution of this Material or the Contents thereof in certain jurisdictions may be restricted by law and persons who come into possession of this Material should observe such laws and restrictions if any.

This Material and any discussions which follows may contain 'forward looking statements' relating to the Company and the GMR Group and may include

statements relating to future results of operation, financial condition, business prospects, plans and objectives, are based on the current beliefs, assumptions, expectations, estimates, and projections of the directors and management of the Company about the business, industry and markets in which the Company and the GMR Group operates and such statements are not guarantees of future performance, and are subject to known and unknown risks, uncertainties, and other factors, some of which are beyond the Company's or the GMR Group's control and difficult to predict, that could cause actual results, performance or achievements to differ materially from those in the forward looking statements. Such statements are not, and should not be construed, as a representation as to future performance or achievements of the Company or the GMR Group. In particular, such statements should not be regarded as a projection of future performance of the Company or the GMR Group. It should be noted that the actual performance or achievements of the Company and the GMR Group may vary significantly from such statements. All forward-looking statements are not predictions and may be subject to change without notice.

This Material is not and does not constitute any offer or invitation or recommendation or advise to purchase, acquire or subscribe to shares and other securities of the Company or the GMR Group and not part of this Material shall neither form the basis of or part of any contract, commitment or investment decision nor shall be relied upon as a basis for entering into any contract, commitment or investment decision in relation thereto. Prospective investors in the Company or the GMR Group should make its own investment decisions and seek professional advice including from legal, tax or investment advisors before making an investment decision in shares or other securities of the Company or the GMR Group. Remember, investments are subject to risks including the risk of loss of the initial principal amount invested; past performance is not indicative of future results.

REGULATORY AUTHORITIES IN THE UNITES STATES OF AMERICA, INDIA, OR OTHER JURISDICTIONS, INCLUDING THE SECURITIES AND EXCHANGE COMMISSION AND THE SECURITIES AND EXCHANGE BOARD OF INDIA ("SEBI"), HAVE NEITHER APPROVED OR DISAPPROVED THIS MATERIAL OR DETERMINED IF THIS MATERIAL IS TRUTHFUL OR COMPLETE. ANY REPRESENTATION TO THE CONTRARY MAY CONSTITUTE A CRIMINAL OFFENSE.

Table of Contents



Particulars	Pg. No.
Overview	3 – 4
Key Business Highlights	5 – 6
Financial Performance	7 – 10
- Energy Business	11 – 15
- Transportation and Urban Infrastructure Business	16 – 21
Strategy and Way Forward	22 – 25
ESG Practices	26 – 27
Annexures	30 – 36

Snapshot of Businesses



Energy



- > 2 Coal Plants > Operational 1,650 MW
 - *Under-development* 350 MW
- ➤ Gas Plants → 1,156 MW
- → Hydro →
 180 MW operational
 & 1,425 MW under
 development



- >Solar → 26 MW
- > 2 Wind Plants → 3.4 MW
- ➤ Smart Electricity
 Distribution →
 Advanced Metering
 Infrastructure
 Project*

Highways & EPC



- **>2 Annuity Projects** → 133 kms
- >2 Toll Projects → 216 kms
- ➤ Railways →
 Construction of
 ~417 kms stretch of
 DFC in UP for DFCCIL
 part of Eastern
 Corridor

Urban Infra



Special Economic Zone (SEZ)

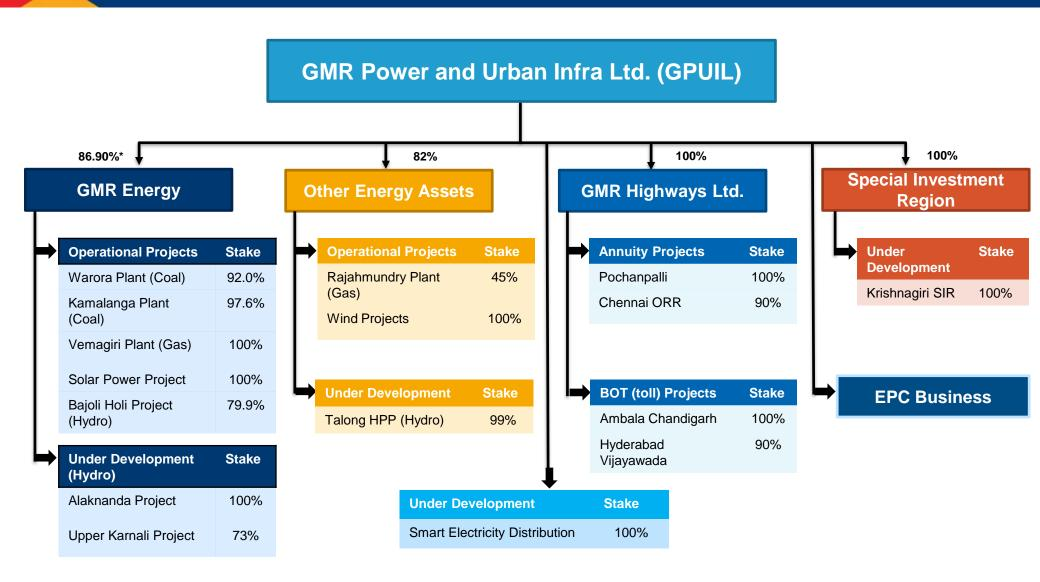
>~906 acres in Tamil
Nadu →

Land at strategic
locations, integrated
industrial
development

^{*} More details in subsequent slide #6

Corporate Structure





Note: Ownership includes both direct & indirect holding * Post acquisition of shares of GMR Energy - Corporate Announcement dated November 21, 2023 - Details

Key Business Highlights



Consolidating key Energy Assets to usher in Growth #

- ❖ GPUIL has acquired 1,051.15 mn equity shares of GMR Energy Limited (GEL), a subsidiary of GPUIL (representing 29.14% of the equity share capital of GEL), from Power and Energy International (Mauritius) Limited, a subsidiary of Tenaga Nasional Berhad, for a negotiated consideration of USD 28.50 mn
 - Current acquisition consolidates the existing stake of GPUIL in GEL from about 57.76%, held by itself and its subsidiaries to about 86.90%
 - ✓ With this complete buy-out of Tenaga stake, the Shareholders Agreement with Tenaga stands terminated thereby enabling full consolidation of revenues and earnings of GEL with GPUIL, which was earlier done on an equity method or Joint Venture Accounting

Operational Performance

- Achieved PLF of 86% and 85% in Warora and Kamalanga respectively against an All India Average PLF of ~68%
- Average Traffic in Hyderabad Vijaywada and Ambala Chandigarh increased by 5.9% and 7.4% YoY respectively

New Growth Opportunities \$

- GPUIL has embarked on growth options wherein focus is on creating value in the Adjacent Business areas accordingly, working in implementing Advanced Metering Infrastructure (AMI) Project
 - Project involves installation, integration and maintenance of 75.69 lakh prepaid smart meters spanned across 22 districts of Uttar Pradesh for a duration of 10 years having a total contract value (inclusive of GST) of ~ INR 7,593 Crs

[#] Corporate Announcement dated November 21, 2023 - Details

^{\$} Details in subsequent slide

Key Business Highlights



Energy 2.0 Strategy - Capturing New Growth Opportunities in Adjacent Business areas

- GMR Smart Electricity Distribution Private Limited (GSEDPL), a wholly-owned subsidiary^{\$} of GPUIL, had received Letter of Award (LOA) from two UP Discoms¹, to implement Advanced Metering Infrastructure (AMI) Project ^{\$\$}
 - ✓ GSEDPL will install, integrate and maintain 75.69 lakh prepaid smart meters spanned across 22 districts of Uttar Pradesh (UP) for a duration of 10 years with a total contract value (inclusive of GST) {TCV} of ~ INR 7,593 Crs
 - ✓ Project implementation details:

Details	LOA from PuVVNL	LOA from DVNNL
Smart meters to install, integrate and maintain	50.17 lakh smart meters	25.52 lakh smart meters
Areas covered	Purvanchal (Varanasi, Azamgarh zone and Prayagraj, Mirzapur zone) area of UP	Dakshinanchal (Agra, and Aligarh zone) area of UP
TCV	 Varanasi & Azamgarh Zone is ~ INR 2736.65 Crs Prayagraj & Mirzapur Zone is ~ INR 2386.72 Crs 	Agra & Aligarh Zone is ~ INR 2469.71 Crs
Expected Implementation tenure	27 months from the date of execution of the contract and an operating period of 93 months	27 months from the date of execution of the contract and an operating period of 93 months



- AMI Project shall include Supply, Installation, Integration, Commissioning and Operation & Maintenance of smart meters on DBFOOT² basis backed by state-of-the-art technology and software solutions for end-to-end automated system management
- ✓ Project will be executed under RDSS³ and is expected to reduce the AT&C losses in the designated area and improve operational and collection efficiency of UP Discoms

^{\$}Corporate Announcement dated September 12, 2023; \$\$ Corporate Announcements dated July 13, 2023, September 03, 2023 & September 13, 2023

¹ Purvanchal Vidyut Vitran Nigam Limited (PuVVNL) and Dakshinanchal Vidyut Vitran Nigam Limited (DVNNL); ² Design, Build, Finance, Own, Operate and Transfer;

³ Revamped Distribution Sector Scheme



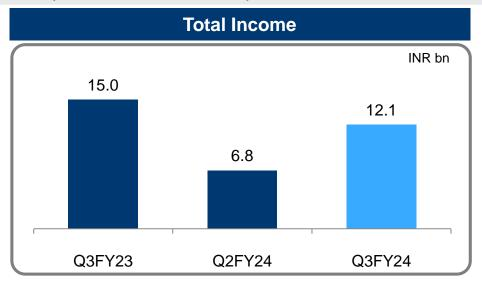
Performance Highlights

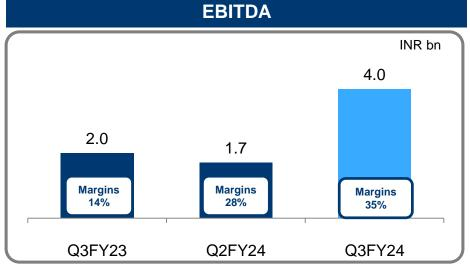
GPUIL Performance Highlights – Q3FY24



Consolidated Financials¹

- Total Income
 - ▲78% QoQ; ▼19% YoY to INR 12.1 bn
 - QoQ mainly driven by consolidation of GEL entities and increase in electrical energy revenues (i.e. GETL);
 - ✓ YoY fall mainly driven by decrease in International Coal trading revenue & decrease in EPC revenue as DFCC project is nearing completion
- EBITDA
 - ▲1.3x QoQ; ▲98% YoY to INR 4.0 bn with EBITDA margins at 35% (margins up by 21% YoY)
 - ✓ Increase in EBITDA driven by consolidation of GEL entities
- ♦ Net Profit After Tax² Profit of INR 432 mn vs INR 1.2 bn loss in Q2FY24 and INR 3.5 bn profit in Q3FY23. Alongwith operational improvement, increase in profits is also due to an Exceptional Gain of Rs 2.2 bn in Q3FY24



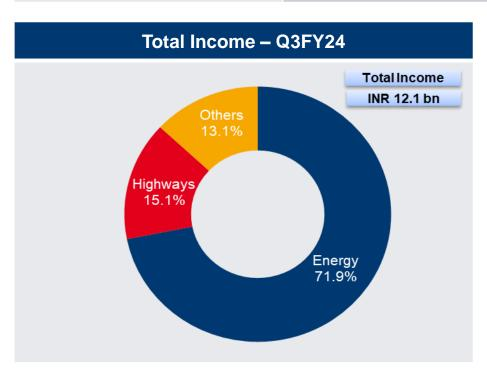


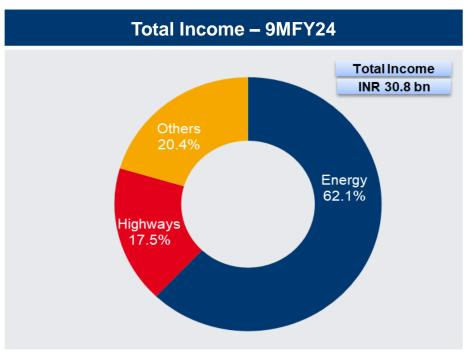
Note: ¹ GMR Energy Ltd is fully consolidated post acquisition of shares of GEL by GPUIL; earlier was accounted in the Consol statements of GPUIL using equity method of accounting ² From continuing operations

GPUIL Operational Performance Highlights



Operational Performance	Q3FY24	9MFY24
	✓ Warora: 86% vs 89% YoY	✓ Warora: 84% vs 79% YoY
Energy - PLF	✓ Kamalanga: 85% vs 75% YoY	✓ Kamalanga: 81% vs 73% YoY
	✓ Bajoli Holi: 15% vs 18% YoY	✓ Bajoli Holi: 42% vs 44% YoY
Highways - Average Daily	✓ Hyderabad - Vijaywada: ▲5.9% YoY	✓ Hyderabad - Vijaywada: ▲4.9% YoY
Traffic growth	✓ Ambala - Chandigarh: ▲7.4% YoY	✓ Ambala - Chandigarh: ▲1.4% YoY

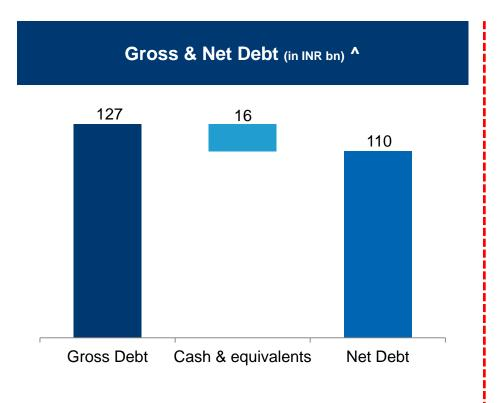


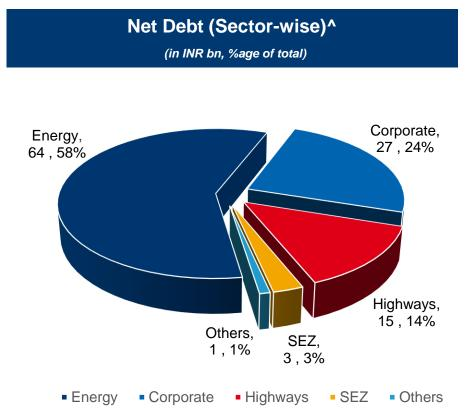


Note: Energy segment include GEL which is fully consolidated post acquisition of shares of GEL from Tenaga

GPUIL Consolidated Debt







Note: ^ As on December 31, 2023

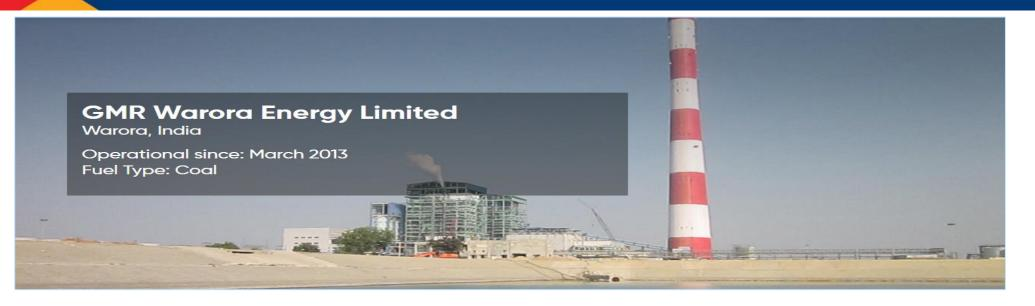
- 1. FCCB not considered in debt;
- 2. Energy segment debt includes debt in GEL which is fully consolidated post acquisition of shares of GEL from Tenaga



Energy Business

Key Developments in Q3FY24 – Energy Business





Warora Power Project

- ◆ Total Income Q3FY24: ▲16% YoY to INR 5.3 bn Primarily due to realization of improved average tariff in Q3FY24 compared with the corresponding period
 - ✓ PLF at 86% vs. 75% in Q2FY24 and 89% in Q3FY23
- EBITDA A17% YoY to INR 1.7 bn
 - ✓ EBITDA margins at 32%
- ◆ PAT ▲51% YoY to INR 810 mn
- Cash profit of INR 1.1 bn vs. INR 252 mn in Q2FY24 and INR 806 mn in Q3FY23

Key Developments in Q3FY24 – Energy Business





Kamalanga Power Project

- Total Income Q3FY24: ▼9% YoY to INR 7.5 bn
 - ✓ Decline mainly due to lesser variable tariff (decrease in alternate coal costs); impact also mitigated by higher PLF level YoY in Q3FY24
 - PLF at 85% vs. 76% in Q2FY24 and 75% in Q3FY23
- EBITDA 16% YoY to INR 2.8 bn
 - YoY increase driven by reduction in coal purchase cost
 - ✓ EBITDA margins at 39% (up 10% YoY)
- ◆ PAT ▲1x YoY to INR 803 mn from INR 394 mn in Q3FY23
- Cash profit of INR 1.61 bn vs. INR 1.20 bn in Q2FY24 and INR 1.22 bn in Q3FY23





Bajoli Holi Hydro Power Project

- Total Income Q3FY24: ▲69% YoY to INR 486 mn
 - ✓ PLF at 15% vs. 84% in Q2FY24 and 18% in Q3FY23 (witnessed lower generation in Q3FY24 considering seasonal factors)
- ◆ EBITDA ▲18% YoY to INR 174 mn
 - ✓ EBITDA margins at 36%
- Cash loss of INR 813 mn vs. cash profit of INR 822 mn in Q2FY24 and cash loss INR 792 mn in Q3FY23

Key Energy Assets - Operational & Financial Highlights YoY



(figures in INR mn)

Particulars	Warora		Kamalanga		So	lar	Bajoli	Holi
	Q3FY23	Q3FY24	Q3FY23	Q3FY24	Q3FY23	Q3FY24	Q3FY23	Q3FY24
Total Income	4,580	5,318	8,278	7,512	150	130	288	486
EBITDA	1,450	1,690	2,384	2,762	130	110	148	174
Interest	644	614	1,168	1,150	20	10	940	988
PAT	536	810	394	803	30	20	(652)	(1,010)
PLF %	89%	86%	75%	85%	16%	13%	18%	15%
	9MFY23	9MFY24	9MFY23	9MFY24	9MFY23	9MFY24	9MFY23	9MFY24
Total Income	12,098	13,948	23,754	22,206	440	390	2,692	3,773
EBITDA	3,723	3,940	7,869	7,980	400	350	1,992	2,778
Interest	2,318	1,820	3,505	3,501	70	50	2,716	2,708
PAT	1,436	1,321	1,922	2,063	70	90	(929)	(519)
PLF %	79%	84%	72%	81%	15%	13%	44%	42%





Key Developments in Q3FY24 – Highway Business



Hyderabad Vijayawada Project

- Average Daily Traffic Q3FY24: ▲4.5% QoQ and ▲5.9% YoY
- Sole Arbitrator has released report on the claim quantification under Change-in-Law and quantified gross claim of INR 16.72 bn till FY 2020 and established principles for future period claim computation. Report submitted by Sole Arbitrator was taken on record
- The matter pertaining to the "occurrence of change in law events" is reserved for judgement before the Division Bench of Delhi High Court



Ambala Chandigarh Project

- Average Daily Traffic Q3FY24: ▲9.7% QoQ and ▲7.4% YoY
- Received extension in concession period of 429 days along with claim of INR 87 mn on account of Farmer's Strike Force Majeure event occurred during October 12, 2020 to December 14, 2021
- Division Bench of Delhi High Court vide its order dated September 20, 2023 has upheld the order passed by Single Judge and dismissed the challenge filed by NHAI and State Govt. of Haryana. Court's order is challenged by NHAI in the Supreme Court



Key Developments in Q3FY24 – Highway Business



Chennai ORR Project

- Received arbitration award of INR 5.1 bn
- Received INR 550 mn from GOTN towards full & final settlement of all the pending litigations & disputes as on date



Pochanpalli Project (GPEL)

- Delhi High Court (HC) upheld the Company's interpretation on the frequency of Major Maintenance
- Order is under challenge by NHAI in the Division Bench of Delhi HC. Arguments are under progress



Highway Business Assets Performance YoY



(figures in INR mn)

Particulars	Hyderabad	-Vijaywada	Ambala - C	handigarh	GP	EL	Chennai ORR		
	Q3FY23	Q3FY24	Q3FY23	Q3FY24	Q3FY23	Q3FY24	Q3FY23	Q3FY24	
Total Income	1,125	1,222	186	219	203	283	194	189	
EBITDA	551	562	131	123	149	157	135	114	
Interest	714	736	126	81	130	149	187	181	
PAT	(390)	(367)	56	106	13	0	410	447	
Avg. Daily Traffic ('000)	24.3	25.8	37.1	39.8	-	-	-	-	
	9MFY23	9MFY24	9MFY23	9MFY24	9MFY23	9MFY24	9MFY23	9MFY24	
Total Income	3,340	3,623	532	603	649	749	775	616	
EBITDA	1,624	1,598	367	404	482	465	586	381	
Interest	2,065	2,180	399	278	317	329	564	541	
PAT	(1,118)	(1,152)	(277)	(36)	128	104	474	352	
Avg. Daily Traffic ('000)	24.4	25.5	38.0	38.5	-	-	-	-	

Urban Infrastructure – Potential to Unlock Value





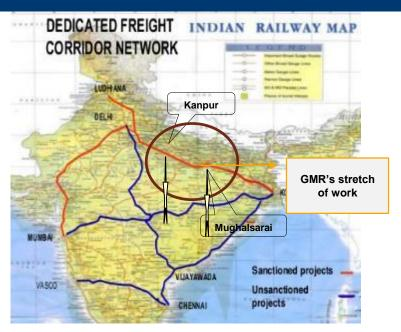
Krishnagiri Special Investment Region: ~906 Acres

- ❖ ~360 acres under discussion for sale to an agency of Tamil Nadu Govt.
- Next phase of development being planned for ~55 acres
- Industrial cluster catering to electronics, automobile, logistics, engineering and aerospace sectors
- In discussion with various other parties for sale of lands


EPC in Dedicated Freight Corridor Projects



DFCC's Project Network



- Dedicated Freight Corridor is INR 820 bn project undertaken by DFCCIL (a wholly owned public sector undertaking of Ministry of Railways)
- Corridor under construction Eastern (Ludhiana to Kolkata) & Western (Dadri to Mumbai)



GMR's Scope and Highlights

GMR along with JV partner has been awarded contract to construct a part of the DFC Eastern Corridor of ~450 km

GMR's Scope	Contract Package
Mughalsarai to New Karchana	201
New Karchana to New Bhaupur	202

Project is funded by World Bank

Status Update

Construction Progress: Physical progress of ~97.89% for package 201 and ~98.59% for package 202 is completed as of December 31, 2023; Project is expected to be completed by June'24





Maximizing value of existing assets & Building a Top Tier tech enabled Clean Energy business



3 pillars of our strategy going forward

Enhance Value of existing businesses

- Aim for higher utilization of existing assets & efficiency improvement measures
- Tie-up open capacities through innovative PPA models including RTC
- Operationalize gas assets



Create Value in Adjacent Areas

- Technology oriented
 Asset Light opportunities
- Scale power trading business
- Selectively foray into customer facing businesses
- Differentiated service offerings using newage technology solutions

Nurture & Develop opportunities in Green Ecosystem

- Continued focus on hydro
- Clean energy solution for Commercial & Industrial segment
- Opportunities in distributed segments like electric mobility & storage solutions
- Energy efficiency as a service
- Forge technology & strategic partnerships and access green financing

To Operationalise the Strategy We Envision to Follow 5 Overarching Principles



Principles



High focus on innovative, assetlight, platform-based and technologyoriented business models



Deploy efficient capital structure and access green financing



Enter strategic partnerships with global reputed majors and institutes of excellence



Invest in emerging start-ups in cleantech ecosystem where there are potential synergies



Build on our group's strengths and leverage infrastructure assets and businesses of the group as a launch pad for new offerings

Clearly Defined Strategies to Capitalize on the Attractive Industry Prospects



Highways

- Expedite receipt / settlement of pending operational and litigation claims
- Monetize the existing assets

Krishnagiri SIR

- Conclude current monetization efforts:
 - √ ~360 acres under sale to agency of Tamil Nadu Govt. in FY24
 - Next phase of development being planned for ~55 acres
- Target Industrial players in electronics, automobile, logistics, and engineering sectors
- In discussion with various other parties for sale of lands

EPC

- Continue growing the order book
- Participation in Railway EPC/PPP relating to track laying





ESG Practices

ESG – Remain focussed on our sustainabilty journey



Environment \

- GKEL. GWEL and Baioli Holi are ISO 14001 certified Environmental Management System
- GKEL and GWEL have ISO 50001 in place
- Both GKEL and GWEL Completed Green House Gas emission verification audit as per ISO 14064 international standard for Carbon emission disclosure.
- GWEL Completed "Zero waste to landfill" 3rd party verification for the period FY 2022-23. Achieved diversion rate of 99.996%.
- GWEL has implemented Water Efficiency Management System (ISO) 46001).
- GWEL Received 1st prize in "33rd National Energy Conservation Award 2023" from Hon'ble President of India (Category >100 MW).
- GWEL Bagged National award for excellence in water management in within the fence category from CII & CII Triveni Water Institute.
- GWEL initiated monthly health check up campaign "Kaushalika" for associate employees having age more than 50 years.
- To promote Bio Diversity plantation drive taken at GKEL. 192 Saplings planted by GKEL within the fence and 3500 saplings in the community.
- Odisha Disaster preparedness, pollution and Chemical disaster prevention day celebrated with awareness program for Employees and Community by GKEL.
- To promote the culture of 5S and facilitate cross functional learning across various functions, "5S Synergy" an exhibition of 5S working models with the theme of "Waste to wealth" and "5S & safety go hand in hand" was organized in GWEL.

Note: 1. GKEL is GMR Kamalanga Energy Ltd, 2. GWEL is GMR Warora Energy Ltd.

Social 神神神

CSR Spend (Q3FY24) - INR 6.88 mn Total beneficiaries - Over 30,000

- CSR activities implemented in areas of Education, Health and Livelihoods
- GKEL-GMRVF received Odisha Idea Excellence Award
- 13500 Diwali Gift Hampers were made with products from different GMRVF locations (Honey from Kamalanga; Walnuts from Holi-Bajoli and Chocolates from Delhi) for distribution to Group employees
- Implemented Daan Utsav activities including wish tree, JoG mela, various donation drives etc. across all locations with involvement of senior leadership. GKEL employees and other stakeholders contributed Rs. 17 lakhs towards Daan Utsav activities
- Food and water pockets were distributed to 500 cyclone affected people at Chennai and 120 families were supported with dry ration and blankets

Learning and Development

- ✓ 23 business/corporate trainings conducted in Q3FY24 apart from plant specific trainings
- ✓ 6392 work hours of training provided covering 494 unique permanent employees in the Q3FY24 out of which 439 are male and 24 are female employees

Governance (A)



- Strict governance principles through guided values of the organization and all the secretarial compliances in place
- ❖ Internal audits, MAG audits keep processes very transparent
- Regular Board meetings conducted to keep Board updated on all aspects
- Periodic training of employees on the CoC guidelines
- * Risk management framework and governance process, including SOPs around risk assessment and mitigation





Thank You

For further information, please visit

Website: www.gmrpui.com or

Contact: GPUIL-IR@gmrgroup.in





Annexures

Annexures



Particulars	No.		
Profitability Statement (Consolidated)			
Financial Performance			
Energy Sector (Consolidated)	В		
❖ Warora (Standalone)	С		
Kamalanga (Standalone)	D		
❖ Bajoli Holi (Standalone)	Е		
Highways Sector (Consolidated)	F		

Note Some totals may not match due to rounding-off differences

Annexure A : GPUIL (Consolidated)



INI	D	100	-
IN	м		
-			-

	Q3FY23	Q2FY24	Q3FY24	9MFY23	9MFY24
	,	,			
Revenue	14,430	6,275	11,028	40,924	28,545
Other Income	561	511	1,064	1,971	2,238
Total Income	14,991	6,786	12,092	42,894	30,783
Less: Revenue Share	477	505	529	1,419	1,568
Net Income	14,514	6,281	11,563	41,475	29,215
Total Expenditure	12,479	4,547	7,537	35,905	20,886
EBITDA	2,035	1,735	4,026	5,570	8,329
EBITDA margin	14%	28%	35%	13%	29%
Interest & Finance Charges	2,893	2,720	4,047	10,236	9,560
Depreciation	353	401	1,001	1,282	1,787
PBT before exceptional items	(1,211)	(1,386)	(1,022)	(5,948)	(3,017)
Exceptional Income/(Expense)	5,244	496	2,207	14,381	1,229
PBT	4,033	(890)	1,185	8,432	(1,788)
Тах	(1)	200	16	933	243
Profit after Tax (PAT)	4,034	(1,090)	1,168	7,499	(2,031)
Add: Share in Profit / (Loss) of JVs / Associates	(541)	(143)	(737)	8,869	(786)
PAT from Continuing Operations	3,493	(1,233)	432	16,369	(2,817)
Add: Profit / (Loss) from Discontinued Operations	(101)	0	(0)	(267)	(162)
Add: Other Comprehensive Income (OCI)	513	6	507	1,541	493
Total Comprehensive Income	3,905	(1,227)	939	17,642	(2,486)
Less: Minority Interest (MI)	(182)	(181)	12	(364)	(302)
Total Comprehensive Income (Post MI)	4,087	(1,046)	927	18,008	(2,184)

Note: GMR Energy Ltd is fully consolidated post acquisition of shares of GEL by GPUIL

Annexure B : Energy Business (Consolidated)



- 1	NI	D	m	7
- 1	IM	\mathbf{n}		н

	Q3FY23	Q2FY24	Q3FY24	9MFY23	9MFY24
Revenue	10,331	2,787	7,976	25,040	18,037
Other Income	26	82	715	128	1,070
Total Income	10,357	2,869	8,691	25,168	19,108
Operating Expenditure	10,278	2,839	6,132	25,653	16,100
EBITDA	79	30	2,559	(485)	3,008
EBITDA margin	1%	1%	32%	-	17%
Interest & Fin Charges	247	371	1,426	2,323	2,181
Depreciation	7	14	604	22	632
Exceptional Income/(Expense)	(434)	30	1,231	8,703	206
РВТ	(609)	(325)	1,759	5,873	400
Taxes	(9)	182	12	893	209
Profit after Tax (PAT)	(600)	(508)	1,748	4,980	192
Add: Share in Profit / (Loss) of JVs / Associates	(541)	(137)	(737)	8,867	(787)
PAT (After share in JVs/Associates)	(1,141)	(645)	1,011	13,847	(596)

Annexure C : Warora (Standalone) Power Plant



					INR mn
Particulars	Q3FY23	Q2FY24	Q3FY24	9MFY23	9MFY24
Revenue	4,313	3,910	5,223	11,572	13,282
Other Income	267	139	95	526	666
Total Income	4,580	4,049	5,318	12,098	13,948
Fuel - Consumption	2,694	2,724	3,060	7,037	8,506
Other Expenses	437	468	568	1,338	1,502
EBITDA	1,450	857	1,690	3,723	3,940
EBITDA margin	34%	22%	32%	31%	30%
Interest & Finance Charges	644	604	614	2,318	1,820
Depreciation	270	269	266	826	799
Exceptional Income/(Expense)	-	-	-	857	-
PBT	536	(16)	810	1,436	1,321
Taxes	-	-	-	-	-
PAT	536	(16)	810	1,436	1,321

Annexure D : Kamalanga (Standalone) Power Plant



					INR mn
Particulars	Q3FY23	Q2FY24	Q3FY24	9MFY23	9MFY24
Revenue	8,090	6,561	7,115	22,758	20,745
Other Income	188	310	397	996	1,461
Total Income	8,278	6,871	7,512	23,754	22,206
Fuel - Consumption	4,696	3,464	3,630	12,722	10,720
Other Expenses	1,198	1,031	1,120	3,163	3,506
EBITDA	2,384	2,377	2,762	7,869	7,980
EBITDA margin	29%	36%	39%	35%	38%
Interest & Finance Charges	1,168	1,176	1,150	3,505	3,501
Depreciation	823	808	809	2,442	2,416
Exceptional Income/(Expense)	-	-	-	-	-
PBT	394	393	803	1,922	2,063
Taxes	-	-	-	-	-
PAT	394	393	803	1,922	2,063

Annexure E : Bajoli Holi (Standalone) Power Plant



	INR mn					
Particulars	Q3FY23	Q2FY24	Q3FY24	9MFY23	9MFY24	
Revenue	282	1,913	482	2,652	3,748	
Other Income	6	15	3	39	25	
Total Income	288	1,929	486	2,692	3,773	
Other Expenses	140	315	311	700	996	
EBITDA	148	1,614	174	1,992	2,778	
EBITDA margin	52%	84%	36%	75%	74%	
Interest & Finance Charges	940	792	988	2,716	2,708	
Depreciation	173	197	197	518	588	
Exceptional Income/(Expense)	-	-	-	-	-	
PBT	(965)	626	(1,010)	(1,242)	(519)	
Taxes	(313)	-	-	(313)	-	
PAT	(652)	626	(1,010)	(929)	(519)	

Annexure F : Highway Business (Consolidated)



					INR mn
	Q3FY23	Q2FY24	Q3FY24	9MFY23	9MFY24
Revenue	1,604	1,716	1,785	4,790	5,224
Other Income	24	35	37	298	160
Total Income	1,629	1,750	1,822	5,088	5,383
Less: Revenue Share	477	505	529	1,419	1,568
Net Income	1,152	1,246	1,293	3,669	3,816
Operating Expenses	237	441	453	809	1,191
EBITDA	915	805	841	2,860	2,625
EBITDA margin	79%	65%	65%	78%	69%
Interest & Finance Charges	1,170	1,135	1,247	3,278	3,567
Depreciation	267	312	324	1,021	932
Exceptional Income/(Expense)	-	-	958	-	958
РВТ	(522)	(642)	228	(1,439)	(915)
Taxes	1	15	4	22	26
Profit after Tax (PAT)	(524)	(657)	224	(1,461)	(941)