

Ref: SSFL/Stock Exchange/2021-22/45

Date: August 15, 2021

To BSE Limited, Department of Corporate Services P. J. Towers, 25th Floor, Dalal Street, Mumbai – 400001 To National Stock Exchange of India Limited, Listing Department Exchange Plaza, C-1, Block G Bandra Kurla Complex, Bandra (E) Mumbai – 400051

Scrip Code: 542759 Dear Sir/Madam, Symbol: SPANDANA

Sub: Investors' Presentation - Quarter ended June 30, 2021

Pursuant to the provisions of Regulation 30 of the Securities and Exchange Board of India (Listing Obligations and Disclosure Requirements) Regulations, 2015, we have enclosed herewith the Investors' Presentation on the financial and operational performance of the Company for quarter ended June 30, 2021.

This presentation will also be available on the website of the Company at <u>www.spandanaindia.com</u>.

Kindly take the above on record.

Thank you.

Yours sincerely, For Spandana Sphoorty Financial Limited

Ramesh Periasamy Company Secretary and Compliance Officer

Encl. as above

Spandana Sphoorty Financial Limited CIN - L65929TG2003PLC040648 Plot No.31 & 32, Ramky Selenium Towers, Tower A, Ground Floor, Financial Dist, Nanakramguda, Hyderabad - 500 032 Ph : +9140 48126666, Fax : 040-44386640 contact@spandanaindia.com





Investor Presentation

August 2021 Q1 FY22

18 Years

Safe Harbor

This presentation and the accompanying slides (the "Presentation"), which have been prepared by **Spandana Sphoorty Financial Limited** (the "Company"), have been prepared solely for information purposes and do not constitute any offer, recommendation or invitation to purchase or subscribe for any securities, and shall not form the basis or be relied on in connection with any contract or binding commitment what so ever. No offering of securities of the Company will be made except by means of a statutory offering document containing detailed information about the Company.

This Presentation has been prepared by the Company based on information and data which the Company considers reliable, but the Company makes no representation or warranty, express or implied, whatsoever, and no reliance shall be placed on, the truth, accuracy, completeness, fairness and reasonableness of the contents of this Presentation. This Presentation may not be all inclusive and may not contain all of the information that you may consider material. Any liability in respect of the contents of, or any omission from, this Presentation is expressly excluded.

Certain matters discussed in this Presentation may contain statements regarding the Company's market opportunity and business prospects that are individually and collectively forward-looking statements. Such forward-looking statements are not guarantees of future performance and are subject to known and unknown risks, uncertainties and assumptions that are difficult to predict. These risks and uncertainties include, but are not limited to, the performance of the Indian economy and of the economies of various international markets, the performance of the industry in India and world-wide, competition, the company's ability to successfully implement its strategy, the Company's future levels of growth and expansion, technological implementation, changes and advancements, changes in revenue, income or cash flows, the Company's market preferences and its exposure to market risks, as well as other risks. The Company's actual results, levels of activity, performance or achievements could differ materially and adversely from results expressed in or implied by this Presentation. The Company assumes no obligation to update any forward-looking information contained in this Presentation. Any forward-looking statements and projections made by third parties included in this Presentation are not adopted by the Company and the Company is not responsible for such third-party statements and projections.

1 Business Update

2 Key Operating Metrics	3	Key Financial Metrics
-------------------------	---	-----------------------

4 Borrowing Profile	5 Overview of Criss Financial (Subsidiary) & Abhiram (Associate Co.)
---------------------	--

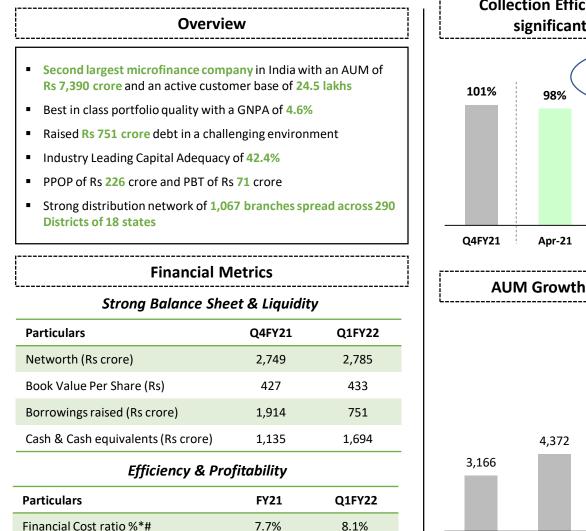
6	Strong Management Team & Risk Management Processes		7	Annexure
---	---	--	---	----------

Executive Summary

Cost-to-Income Ratio %

Normalised ROA%#

Normalised ROE %#



21.9%

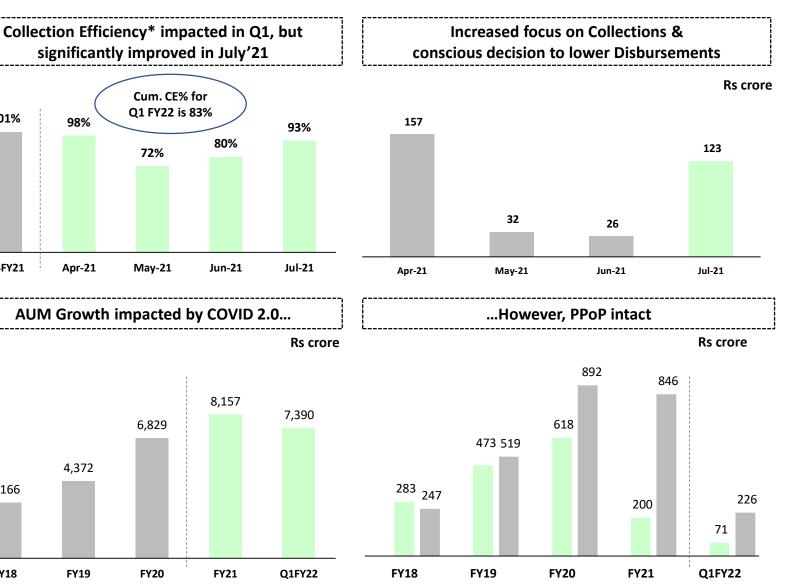
7.8%

20.9%

22.5%

8.6%

24.2%



PBT PPOP

* Collection Efficiency includes arrears & excludes prepayments

* Excluding Provision related to Covid-19 and others

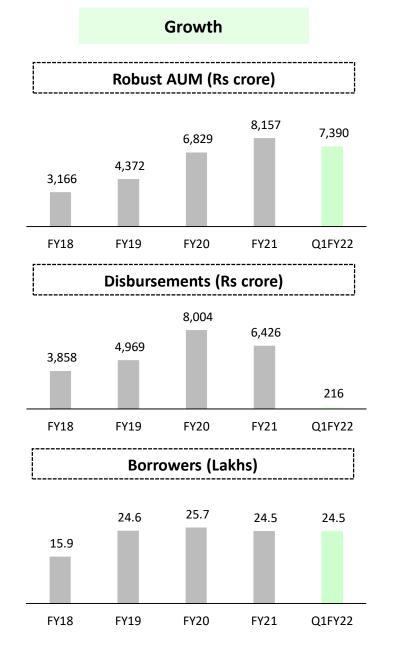
FY18

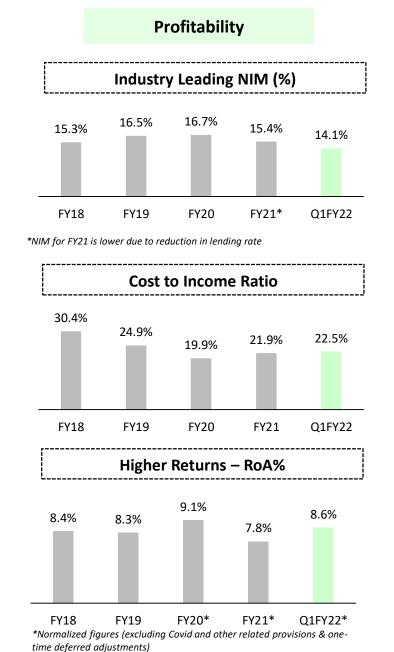
*# Financial cost ratio : Interest Cost/Average AUM

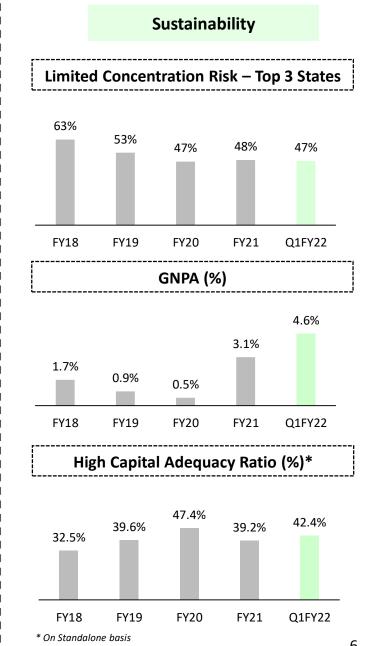
Q1 FY22 – Performance Highlights

Sustained Growth	 Assets under management grew by 6% YoY and de-grew by 9% QoQ to Rs 7,390 crore Field Staff spent significant time and effort on collections and addressing borrowers concerns Cautious approach followed on loan disbursements –Rs. 216 crore in Q1 FY22
	 Sustained Industry leading NIM of 14.1% for Q1 FY22
Robust Asset Quality & Prudent Provisioning	 Collection Efficiency of 83% for Q1 FY22 due to localised restrictions, however improved to 93% in July'21 As a precautionary measure, Rs. 151 Crore accelerated provision has been made on 765 Cr portfolio affected by Covid 2.0 Early recognition of risk over the last six quarters resulted in company carrying on Rs. 577 crore of provision which accounts for 7.8% of the total AUM Collected 8.4 Cr from written off portfolio during the quarter PAR 1-30 stood at 14.7%, 31-60 at 3.6% and 61-90 at 1.1% as on June 30th, 2021 Sustained best in class portfolio quality with GNPA of 4.6% and NNPA of 2.3%
Strong Liquidity Position	 CRISIL awarded A (stable) rating in July 21 Rs. 751 crore debt raised in Q1 FY22 Raised 337.5 Cr in a single MLD transaction which is highest ever in Micro Finance Industry; signifying confidence of retail investors Strong funding access with cash surplus of Rs. 1,694 crore as on 30th Jun 2021 and strong pipeline

Spandana has always shown consistent growth, profitability and sustainability...







...with its 'all-weather' team having successfully navigated multiple cycles \cdots



AP Crisis: 2010 Measures Taken Increase in Cumulative Collections from Old AP Book each year \checkmark Kept on-ground presence in AP by keeping branches open and engaging with 976 1,015 1,018 1,022 1,033 1,040 1,046 1,048 customers 939 896 Outcome 565 \checkmark Only MFI to collect ~44% of old AP portfolio while other MFIs were <25% ✓ Only one of two MFIs to survive AP crisis, and emerge stronger with 6x AUM and 16x PBT growth ✓ Resulted in highly diversified footprint, with 90% rural focus FY11 FY12 FY13 FY14 FY15 FY16 FY17 FY18 FY19 **Demonetization: 2016** PAR 0+ Industry Comparison **Measures Taken** \checkmark Constant engagement with clients and reassurance of continued services by conducting village level mass meetings and awareness camps 27% 25% 25% \checkmark Sr. Mgmt. travelled across the breadth and depth of the country and Kept the team 15% 11% motivated through training and timely guidance 12% 11% 10% 1% Outcome 2% 0% ✓ Achieved 97% collection efficiency. Significant reduction in PAR (less than half the industry average). Sep - 16 Nov-16 Dec - 16 Jan - 17 Mar - 17 Jun - 17 Sep - 17

Kerala Floods & Orissa Cyclone: 2018 & 2019

Collections recovered significantly within 2-3 months in both cases



 \checkmark Assisted borrowers through various relief activities and providing emergency loans to revive their income generating activities

Outcome

 \checkmark Created borrower ties with the company, which resulted in collection efficiency normalizing in less than two months, ahead of other MFIs



7

FY20 FY21

11%

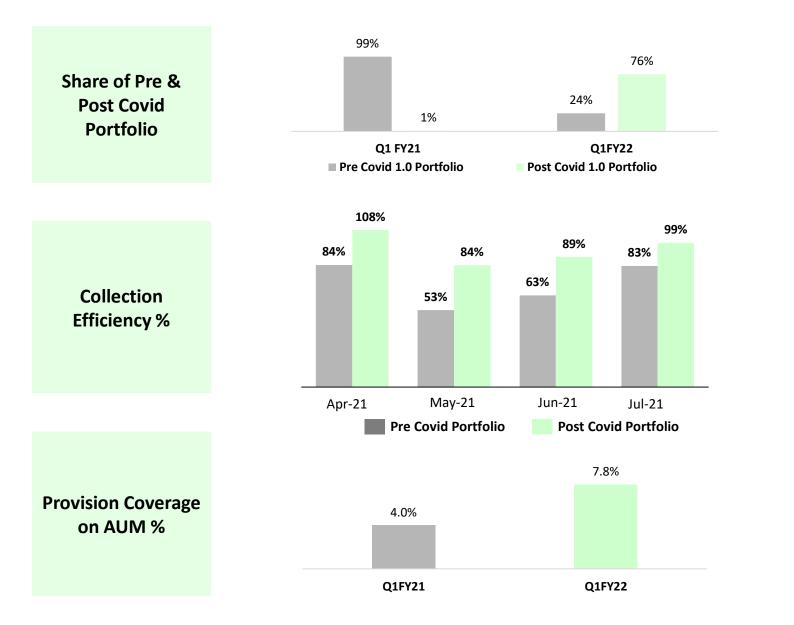
4%

6%

...with Covid19 being another demonstration of this same ability

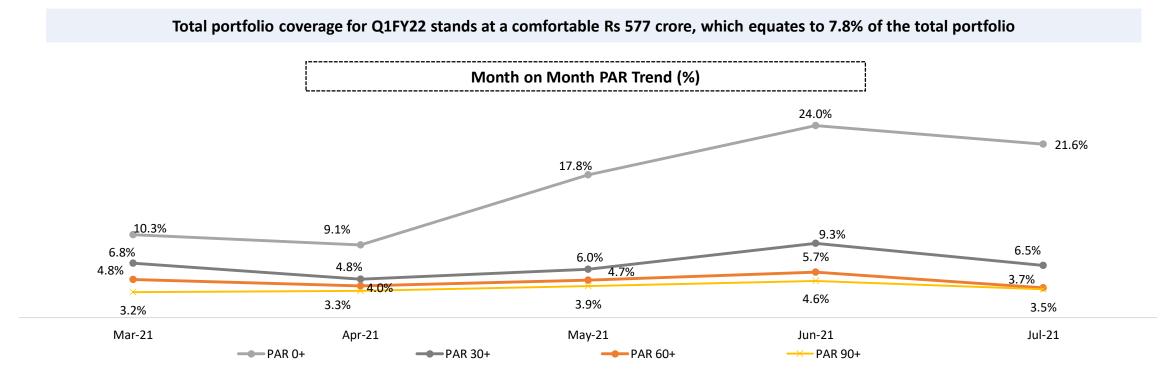
First MFI to resume operations	 First MFI to resume business post-lockdown, opening branches across 18 states in April 2020 – significant advantage in collections effort Quickly moved branches from 'red' to nearby 'green' zones to enable immediate start of operations – another demonstration of our agility 						
Agile team management approach	 Put in place healthcare measures and special allowances to incentivize staff, and protect their well-being – led to highly motivated field team To ensure effective communication and to move towards a flatter hierarchy, a supervisory layer between cluster manager and AVP was removed – continuous focus on efficiency While the entire industry has been laying off staff, Spandana has actually increased hiring, especially at senior levels – investing for growth 						
'Client-first' engagement philosophy	 Center meetings were suspended to ensure social distancing and borrower comfort - borrowers were instead met at their door-steps Constantly engaged in dialogue with the borrowers about their well being, and did not press for repayments where economic activity was compromised – ensured strong borrower-connect, that helped collections effort as lockdown eased up Where possible, encouraged borrowers to pay their regular installments so that they don't have to pay accrued interest levied on delayed payments 						
Increased use of Technology							
Experience of handling past crises	Extremely diversified footprint \P						

Management has continued to demonstrate agility in implementing learnings from Covid'19...



- Taking cues from COVID 1.0 and using lessons from FY21 lockdown, COVID 2.0 has been managed well, which resulted in faster recovery
- All Branches were up and running throughout lockdown period and by maintaining bench strength in Branches, increased absenteeism in May has been managed and none of the Branches were closed
- Focused on running down the Pre-Covid portfolio.
 Considerable time and effort spent on collections vs. disbursements which led to normalization in collection efficiency
- No repayment holiday or restructuring offered to any customers
- Adequate provisioning carried on the book, current provisioning on the books is ~7.8% of total AUM

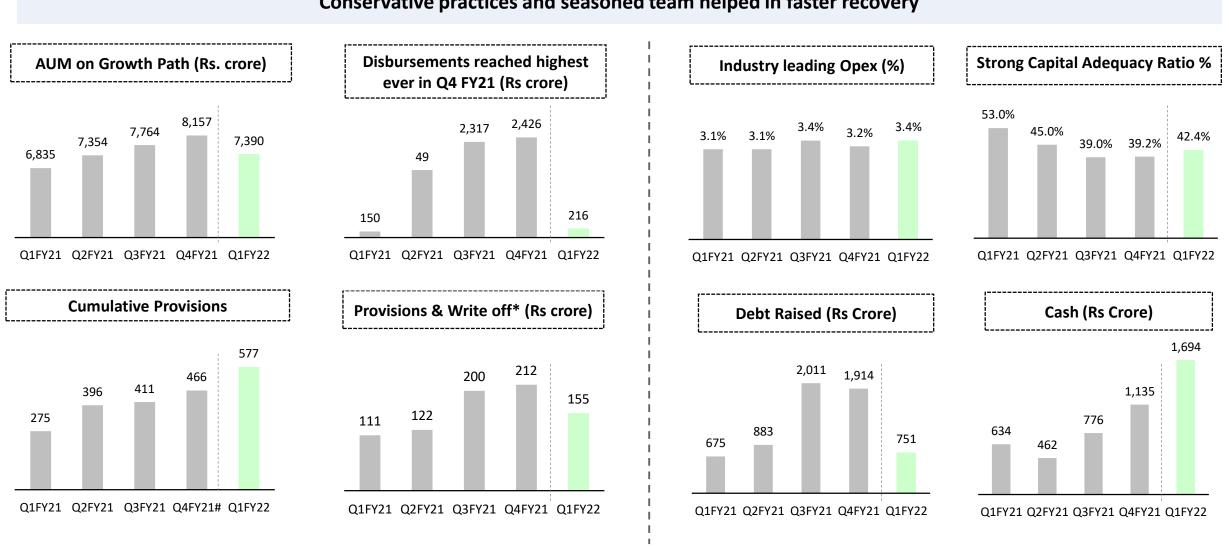
No repayment holiday provided to borrowers, however, provisions were accelerated to provide adequate buffer



Balance Sheet Particulars (Rs crore)	Q1 FY22
Standard Provisions	37.2
COVID & Other Provisions	539.5
Total Provisions towards Loan Assets	576.7
Plus: Provision towards Excess Interest (RBI pricing)	53.9
Total Provisions on Balance Sheet	630.6

P&L Particulars (Rs crore)	Q1 FY22
Incremental Provisions for FY22	154.1
Write-offs during the year	0.8
Cumulative Provisions & Write-offs (as per profit & Loss Account)	154.9

Business Trajectory in Q1 FY22



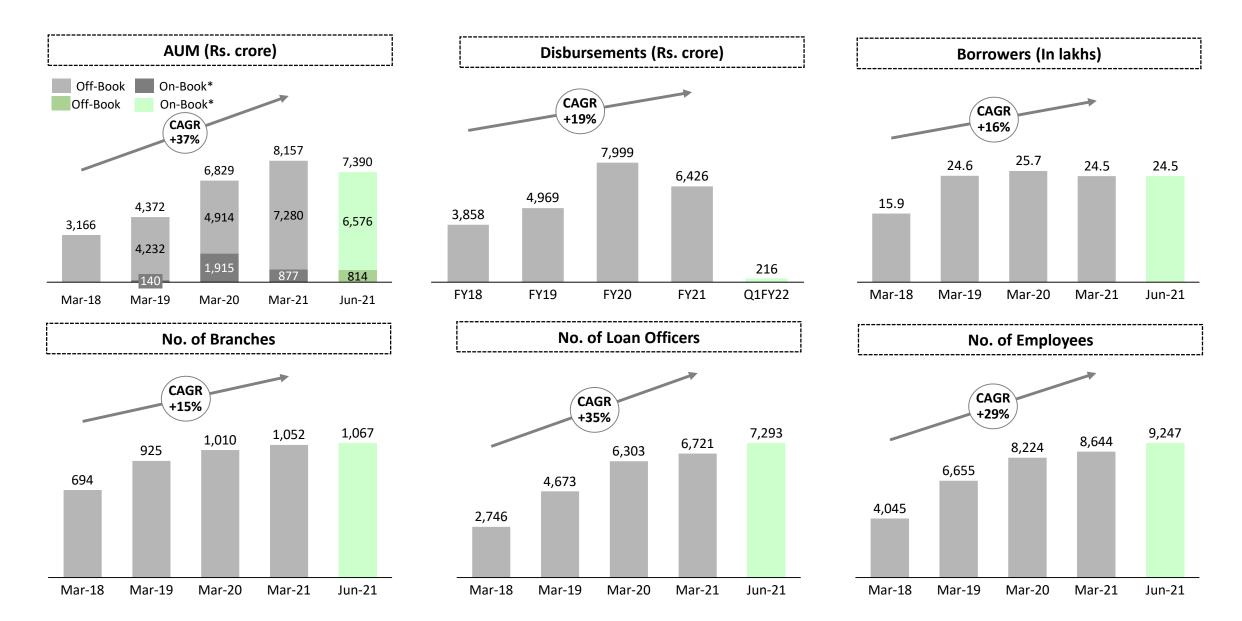
Conservative practices and seasoned team helped in faster recovery

*Write-off of portfolio outstanding for loans with no instalment collected since 1st September 2020 *# includes provision towards excess interest repayable to borrowers*

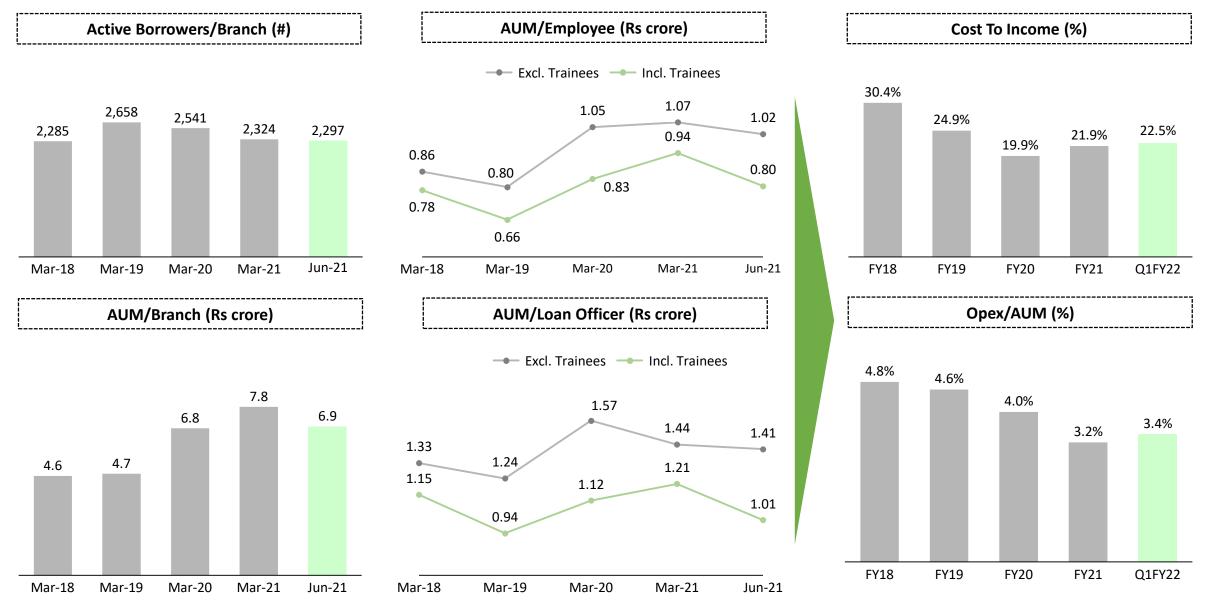
	1	Business U	Jpdate	
2	Key Operating Metrics		3	Key Financial Metrics
4	Borrowing Profile		5	Overview of Criss Financial (Subsidiary) & Abhiram (Associate Co.)

6	Strong Management Team & Risk Management Processes		7	Annexure
---	---	--	---	----------

Operational Summary



Rising Employee Productivity has led to Opex Efficiency

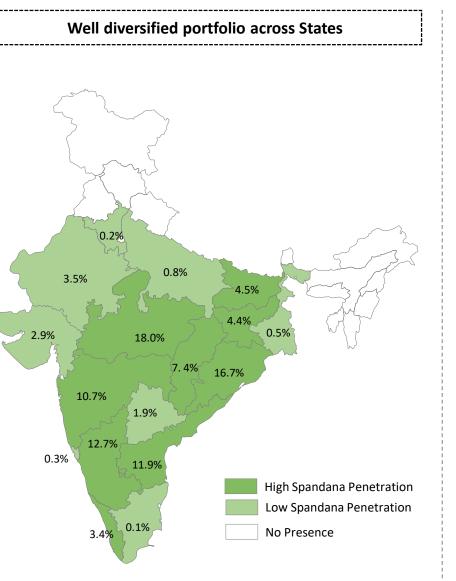


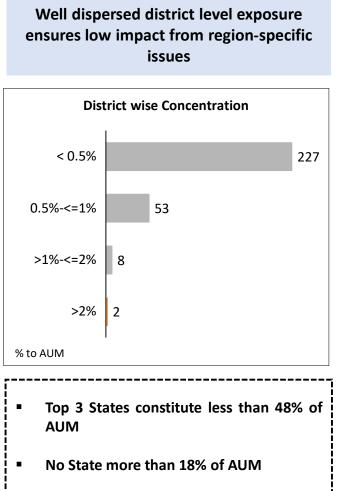
Industry-Leading Geographic Diversification at State, District and Branch Levels

State-wise Concentration			
Top States	AUM Concentration*		
Madhya Pradesh	18.0%		
Orissa	16.7%		
Karnataka	12.7%		
Andhra Pradesh	11.9%		
Maharashtra	10.7%		
Chhattisgarh	7.4%		
Other States	22.6%		

Top States By Branch Network

Top States	Number of Branches
Madhya Pradesh	157
Orissa	155
Karnataka	131
Maharashtra	122
Andhra Pradesh	132
Chhattisgarh	73



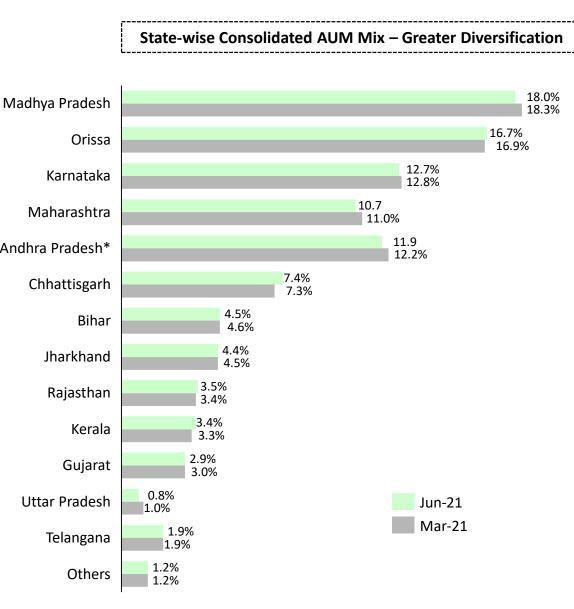


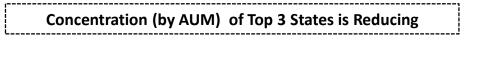
No District more than 2.3% of AUM

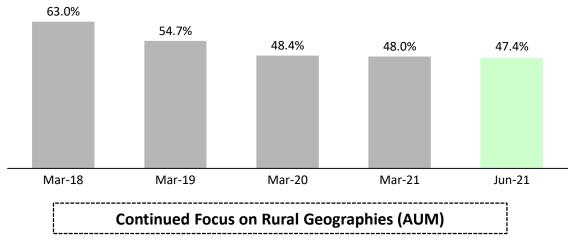
No Branch has more than 0.25% of AUM

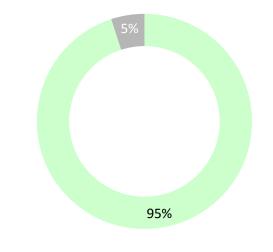
Maps not to scale. All data, information, and maps are provided "as is" without warranty or any representation of accuracy, timeliness or completeness * Includes total AUM on consolidated basis

Continued Focus on Further Increasing Diversification, Without Compromising Rural Focus











* Andhra Pradesh has significant non MFI portfolio

Agile Risk Management Helped Avoid Over-Leveraged Areas

Strong History of Pre-Emptively Managing Exposure to Risky Geographies Paused UP in 2016 as borrowers were over-leveraged, and chose not to expand in near-by TN due to high MFI penetration

0.8% of AUM	0.1% of AUM	No Presence	0.5% of AUM	
Uttar Pradesh – stopped disbursals when peers were entering aggressively	Tamil Nadu – chose not to expand, despite strong presence of peers	Assam – chose not to enter, given rapid expansion by peers	West Bengal – pulled back, despite large volumes disbursed by peers	
 In 2016, Spandana pre-emptively identified over-leveraged districts and credit bureau rejection trends, and chose to reduce its exposure in UP, at a time when peers were increasing their market presence Reduced its exposure from Rs 20 crore to just Rs 6 crore by Mar'17 UP was one of the badly affected states for MFIs during demonetization Company's GNPA was less than half of the industry 	 Despite linguistic similarities and contiguous geography, Spandana never expanded its footprint in TN, due to high number of MFIs present in the state and high borrower leverage This was against industry trends, where most MFI's had large businesses here Spandana has only secured portfolio – loan against properties in this state, and has therefore avoided any asset quality challenges here 	 Assam was one of the focus geography for many MFIs However, Spandana was conscious of too many MFIs entering the state, and the resultant high per-borrower loan amounts As a result, Company went against industry trends and chose not to enter the state Assam micro finance portfolios of other lenders now at significant risk 	 WB was the fastest growing state for many MFIs Spandana tested the market, but quickly understood that borrowers were highly over-leveraged Spandana hence pulled back significantly, and reducing the portfolio from a peak of 3% of AUM to the current 0.5% of AUM Today the state has demonstrated poor asset quality for the rest of the industry 	


Current Footprint Reflects Same Experience and Agility

chose not to enter Assam, due to high MFI concentration

Slowly expanded into WB, but pulled back due to high borrower leverage levels;

Successful Transition to Monthly Repayment

- Company started transition to monthly repayment in late-2019, in response to customer demand, driven by a lower time commitment from their side
- Industry has evolved, where more frequent borrower meetings were once required to maintain discipline no longer needed, as borrowers have become more experienced with MFIs and credit bureaus
- Today, ~89% of our AUM is on the monthly repayment, and it is consistently demonstrating superior collection efficiency
- This will also have a positive long-term impact on our operating cost ratios & portfolio quality



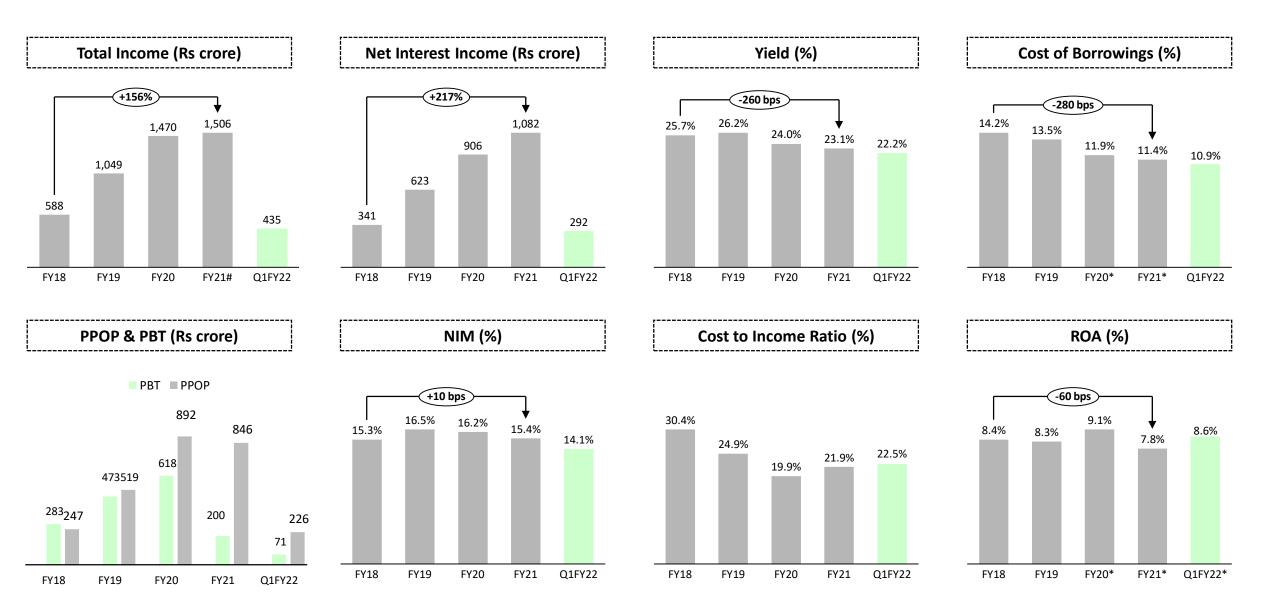
1	Business Update
---	-----------------

2 Key Operating Metrics	3 Key Financial Metrics
-------------------------	-------------------------

Abhiram (Associate Co.)	4	Borrowing Profile		5	Overview of Criss Financial (Subsidiary) & Abhiram (Associate Co.)
-------------------------	---	-------------------	--	---	---

6	Strong Management Team & Risk Management Processes	7	Annexure
	Ividiagement Processes		

Financial Performance



Total Income is lower due to less DA upfront income during FY21

*Normalized figures (excluding Covid related provisions & one-time deferred adjustments)

Consolidated Profit & Loss Statement

Particulars (Rs. crore)	FY21	FY20	Q1 FY22	Q1 FY21	Q4 FY21
Revenue from Operations					
Interest income	1,362.7	1,169.2	396.7	309.8	403.0
Net gain on fair value changes	76.1	218.5	28.7	15.5	37.2
Other Income	43.9	47.6	8.7	0.7	33.7
Total income from operations	1482.6	1,435.3	434.1	326.0	473.9
Non-operational Income	23.0	34.2	0.7	1.0	6.4
Total income	1,505.6	1,469.5	434.9	327.0	480.3
Growth %	2.5%		24.3%		-17.3%
Expenses					
Finance cost	423.2	356.3	143.4	85.0	138.1
Net loss on financial assets and liabilities designated at fair value through profit or loss	2.7	-	0.1	-	2.7
Impairment on financial instruments and other provisions	63.5	155.7	4.26	22.2	59.0
Employee benefit expense	171.5	170.7	46.9	41.6	44.1
Depreciation and amortization expense	7.6	8.8	2.6	1.5	2.5
Other expenses	55.0	41.6	15.9	9.0	14.1
Total Expenses	723.5	733.1	213.1	159.3	260.5
Profit before Tax	782.1	736.4	221.8	159.3	219.8
Tax expense	55.0	153.8	16.3	19.4	17.9
Normalized Profits	727.1	582.5	205.5	148.3	201.9
Growth %	24.8%		38.5%		-81.0%
Provision and write-off related to Covid-19 and others	581.6	117.9	150.68	89.3	152.6
Exceptional Deferred Tax Adjustment	-	112.8			-
Net Profit (as reported)	145.5	351.8	54.8	59.0	49.27

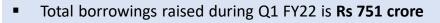
Consolidated Balance Sheet

ASSETS (Rs. crore)	Jun 30, 2021	Mar 31, 2021	Jun 30, 2020
Financial Assets			
Cash and cash equivalents	1,693.9	1,135.2	762.3
Bank Balances other than cash and cash equivalents	237.0	245.8	210.4
Trade Receivables	0.0	12.1	9.0
Loan Portfolio	6101.4	6,933.0	4,775.1
Investments	2.4	2.3	2.3
Other financial assets	68.0	75.7	289.4
Total Financial Assets	8,102.8	8,404.2	6,048.5
Non-Financial Assets			
Current tax assets (net)	15.3	15.3	15.3
Deferred tax assets (net)	142.8	104.7	31.8
Property, Plant and Equipment	19.1	19.9	15.1
Intangible assets	0.6	0.8	1.2
Goodwill	17.4	17.4	17.4
Other non-financial assets	18.1	14.7	8.1
Total Non-Financial Assets	213.3	172.8	88.9
Total Assets	8,316.1	8,576.9	6,137.4

LIABILITIES & EQUITY (Rs. crore)	Jun 30, 2021	Mar 31, 2021	Jun 30, 2020
Financial Liabilities			
Debt Securities	2,243.5	2,034.7	778.6
Borrowings (Other than Debt Securities)	2,935.8	3,318.4	2,334.6
Subordinated Liabilities	20.2	20.2	20.2
Other Financial liabilities	162.8	269.7	172.6
Total Financial Liabilities	5,362.4	5,642.9	3,305.9
Non-Financial Liabilities			
Current Tax Liabilities (net)	173.3	146.3	111.5
Provisions	1.8	1.7	2.3
Other Non-Financial liabilities	33.6	34.9	20.9
Total Non-Financial Liabilities	208.7	182.9	134.7
Equity			
Equity Share Capital	64.3	64.3	64.3
Other Equity	2,678.7	2,684.8	2,631.1
Equity attributable to shareholders of the company	2,743.0	2,749.1	2,695.4
Non-Controlling Interest	2.1	2.0	1.3
Total Equity	2,745.1	2,751.1	2,696.7
Total Liabilities and Equity	8,316.1	8,576.9	6,137.4

	1 B	usiness U	pdate	
	Key Operating Metrics		3	Key Financial Metrics
4	Borrowing Profile		5	Overview of Criss Financial (Subsidiary) & Abhiram (Associate Co.)
6	Strong Management Team & Risk Management Processes		7	Annexure

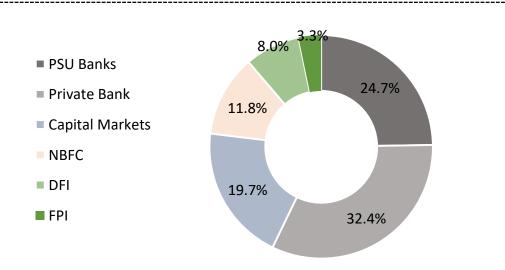
Diversified Borrowing Profile

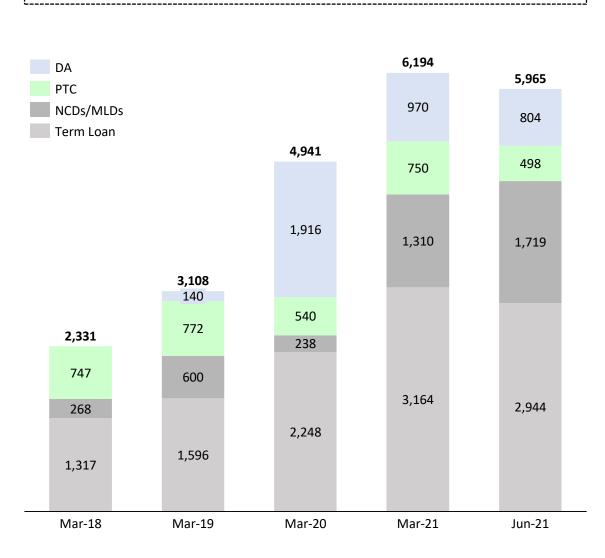


- No moratorium availed from lenders
- Further diversified the borrowing profile by tapping into retail debt market through wealth management channels and money market instruments such as NCDs and MLDs

Diversified Funding Mix (As on Jun-21)

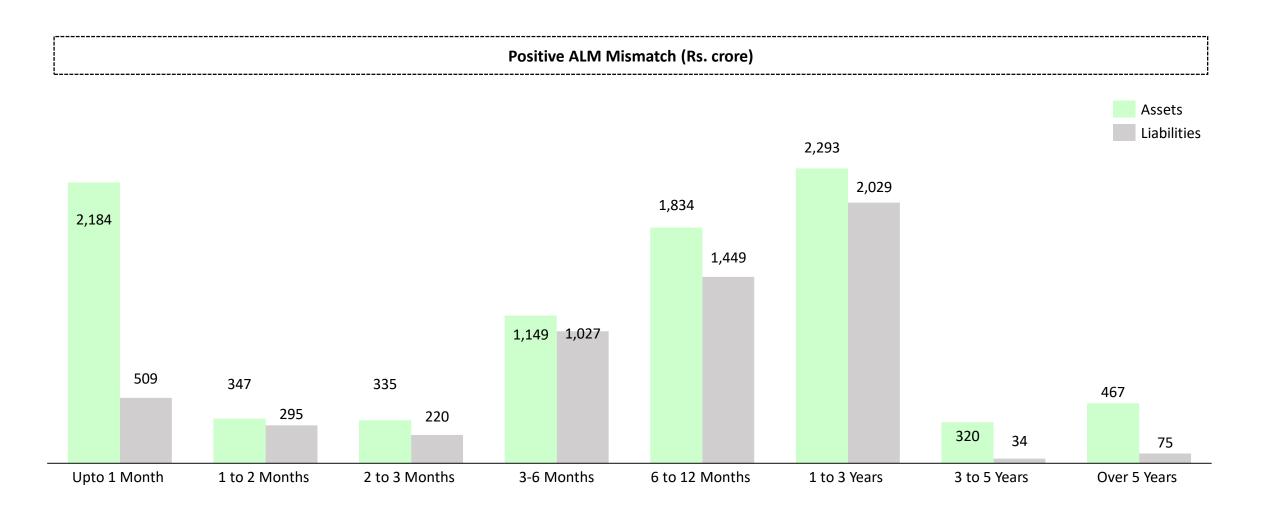
Comfortable liquidity position with strong sanction pipeline





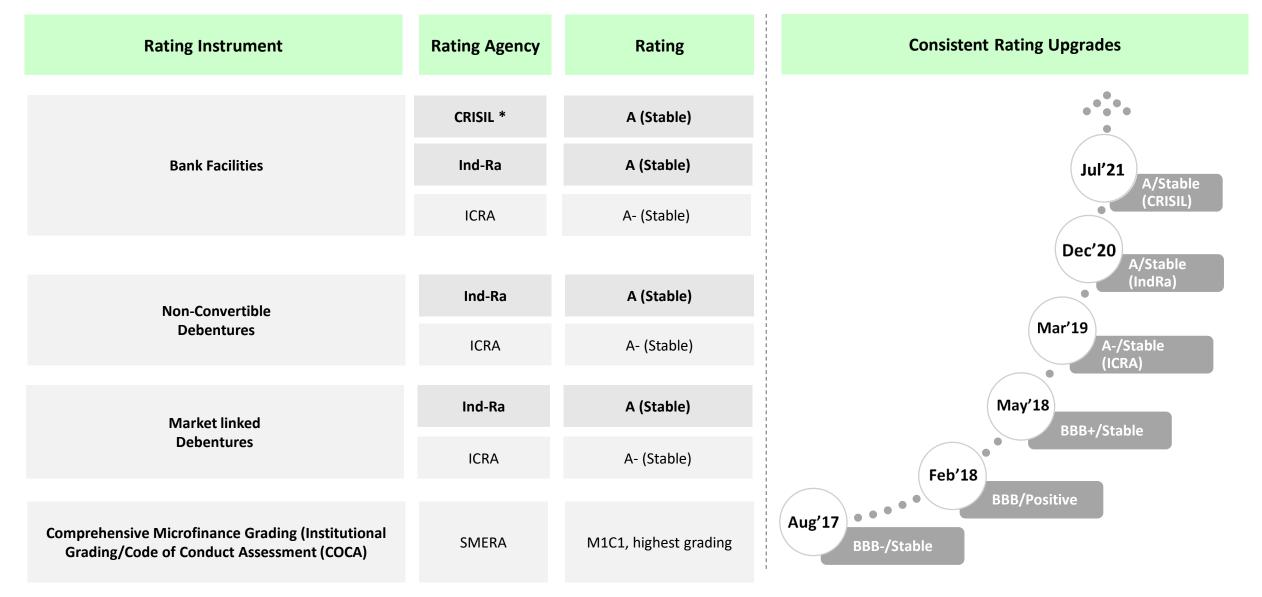
Borrowings (Rs crore)

Comfortable Liquidity Position Driven by Strong Track Record



Positive ALM mismatch across all the buckets, where its assets mature faster than liabilities

Strong Credit Rating – Upgraded to 'A' rating, despite impact of Covid



1	Business Update
---	-----------------

2 Key Operating Metrics	3	Key Financial Metrics
-------------------------	---	-----------------------

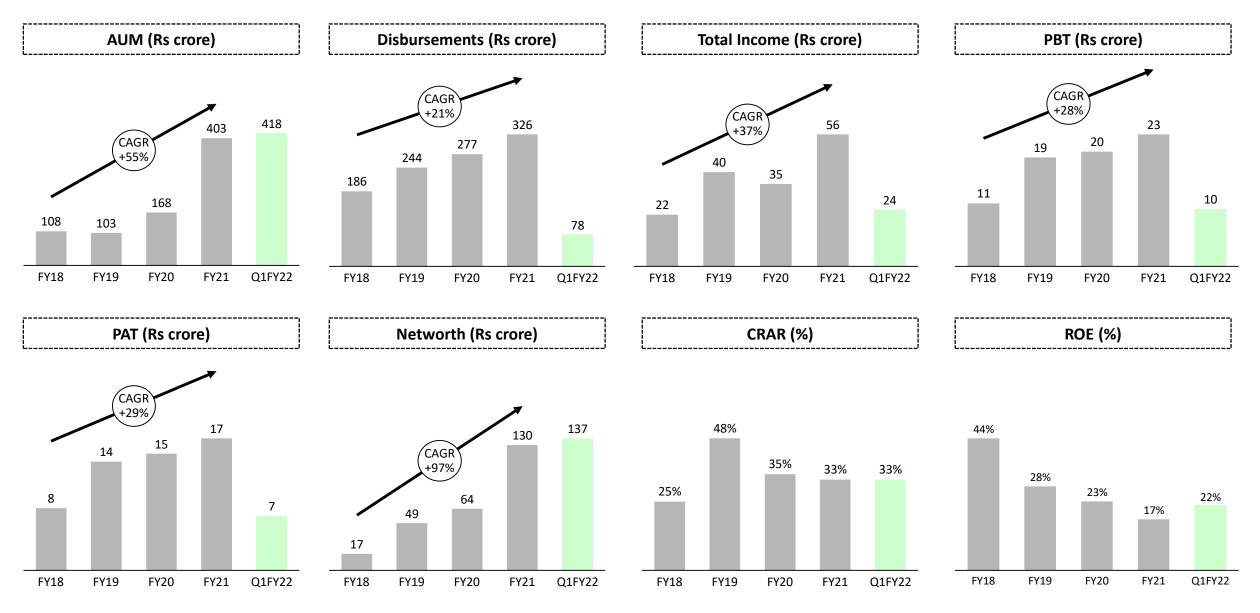
4 Borrowing Profile	5 Overview of Criss Financial (Subsidiary) & Abhiram (Associate Co.)
---------------------	---

6 Strong Management Team & Risk Management Processes	7	Annexure
---	---	----------

Overview of Criss Financial

About CFL	 Criss Financial Limited (CFL) is an NBFC, which is a 98.5% subsidiary of Spandana Sphoorty Financial Limited It was set up to operate in states / asset classes that SSFL itself could not, given its status as an NBFC-MFI CFL offers Loans against Gold, Loans against property, Business Loans and Personal Loans; CFL operates in Andhra Pradesh and Telangana states targeting households with Annual household income of >Rs.150,000, offering both secured and unsecured loans It operates through 81 Branches covering 20 Districts, 2,147 villages, 70,735 borrowers and 529 employees
Performance Snapshot	 AUM of CFL grew by 57% CAGR in the last four years to Rs 418 crore CFL has collection efficiency of 104.2% for Q1FY22 and best in class portfolio quality with GNPA of 1.9% With diversified mix of products, operating cost ratio is lowest at 3.0% CFL has a healthy 7.1% ROA, 22% ROE and 33% Capital adequacy

Criss Financial – Robust Financial Performance



Criss Financial – Q1 FY22 Profit & Loss Statement

Particulars (Rs. crore)	FY21	FY20	Q1 FY22	Q1 FY21	Q4 FY21
Revenue from Operations					
Interest income	51.4	30.5	23.8	10.5	16.3
Net gain on fair value changes	0.9	-	0.1	-	0.9
Others	2.1	1.9	0.3	0.0	1.2
Total income from operations	54.3	32.4	24.2	10.5	18.3
Other Income	2.1	2.3	0.2	0.3	0.9
Total income	56.4	34.7	24.4	10.8	19.2
Expenses					
Finance cost	20.9	8.9	8.9	3.9	6.9
Impairment on financial instruments and other provisions	5.3	0.7	2.6	0.0	-0.3
Employee benefit expense	5.2	3.8	2.3	1.1	1.9
Depreciation and amortization expense	0.1	0.1	0.2	0.1	0.0
Other expenses	1.5	1.0	0.8	0.1	-0.3
Total Expenses	32.9	14.5	14.8	5.2	8.2
Profit before Tax	23.5	20.2	9.6	5.7	11.3
Tax expense	6.1	5.2	2.4	1.4	2.7
Profit After Tax	17.4	15.0	7.3	4.3	8.6

Criss Financial – Balance Sheet

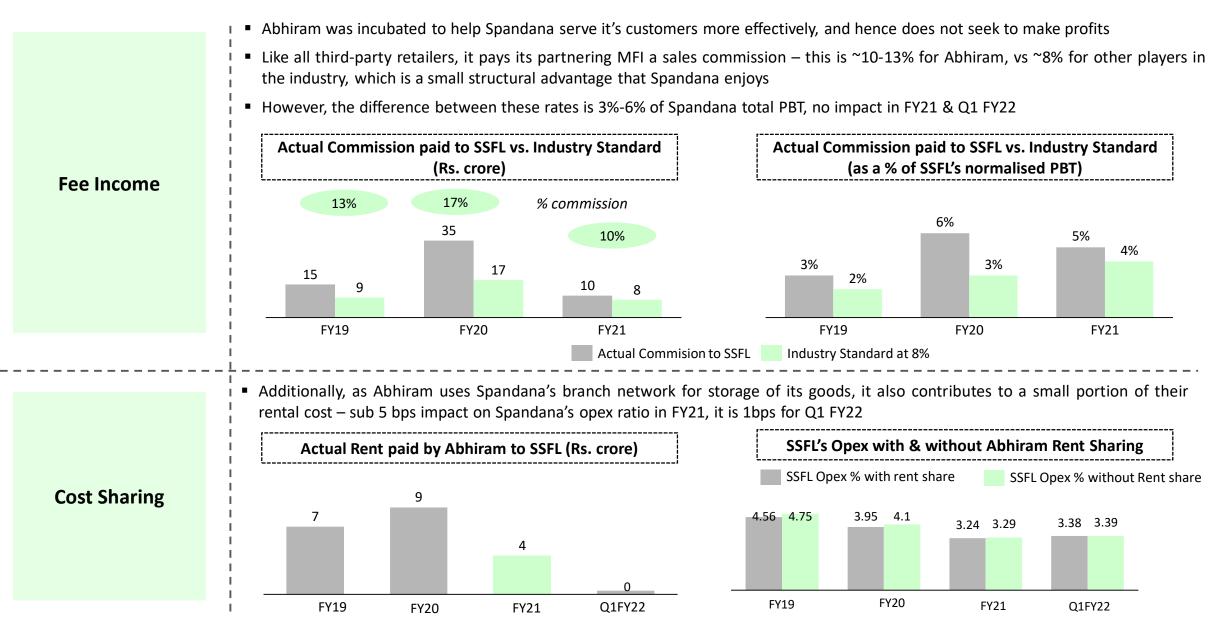
ASSETS (Rs. crore)	Jun 30, 2021	Mar 31, 2021
Financial Assets		
Cash and cash equivalents	3.1	4.4
Bank Balances	0.0	0.5
Loan Portfolio	410.5	392.4
Other financial assets	1.3	1.4
Total Financial Assets	414.8	398.7
Non-Financial Assets		
Current tax assets (net)	0.4	0.4
Deferred tax assets (net)	0.5	0.2
Property, Plant and Equipment	0.7	0.2
Intangible assets	0.0	-
Other non-financial assets	1.7	2.0
Total Non-Financial Assets	3.3	2.8
Total Assets	418.2	401.5

LIABILITIES & EQUITY (Rs. crore)	Jun 30, 2021	Mar 31, 2021
Financial Liabilities		
Borrowings	264.6	249.9
Subordinated Liabilities	-	-
Other Financial liabilities	7.2	13.5
Total Financial Liabilities	271.9	263.4
Non-Financial Liabilities		
Current Tax Liabilities (net)	8.5	5.7
Provisions	0.1	0.1
Other Non-Financial liabilities	0.4	0.4
Total Non-Financial Liabilities	9.0	6.2
Equity		
Equity Share Capital	7.7	7.7
Other Equity	129.7	124.3
Total Equity	137.3	132.0
Total Liabilities and Equity	418.2	401.5

Overview of Abhiram Marketing

Abhiram Marketing is a consumer goods retail company, incubated by Spandana's promoter **Overview** It purchases various consumer durables goods such as rice cookers, lamps, mobile phones, white goods, etc from OEMs, for sale to customers in harder-to-reach geographies that are not reached by traditional retailers. • All MFIs cross-sell consumer goods to their clients, as it provides them with access to products that significantly improve their lives - this is keeping with the industry's mission Besides offering loans to borrowers to buy these products, they also facilitate the supply of products via a third-party retailer, as such retailers do not have direct distribution available in the rural areas that MFIs operate it MFI's sale staff and branch spaces are used for this activity – such retailers hence pay MFIs a sales commission for this While there are various third-party retailers that do this with other MFIs, Spandana has chosen to do this through Abhiram, which **Standard Business** provides better service / integration to our customers, at very competitive commission rates - this is an enduring structural benefit Model in MFI for Spandana and its customers Industry • Till March 2020, the sale of the consumer goods, and the loans taken by our customers against these, used to sit in Abhiram's balance sheet However, from FY21 onwards, these loans now sit on Spandana's own balance sheet, and only the sale of the goods remains in Abhiram's P&L

Insignificant Impact on Spandana's Opex due to Abhiram's Cost Sharing



Abhiram Marketing – Profit & Loss and Balance Sheet

- Abhiram is a relatively small entity, which enables Spandana to serve its borrowers more effectively, by providing them with access to consumer durables and similar products
- It does not have a substantial P&L or balance sheet of its own, and has a very limited impact on Spandana's own financials

ł

Abhiram's PAT in the last three years: FY19 – Rs 1.4 crore, FY20 – Rs 6 Lakh, FY21 – Rs 1.1 crore

Abhiram – Profit & Los	Abhiram – Profit & Loss Statement (Provisional)			Abhiram – Balance S			Sheet (Provisional)		
Dortioulors (De orore)	Q1 FY22	FY21	A	Assets			Equity and Liabilities		
Particulars (Rs crore)	QIFTZZ	FTZI	Particulars (Rs crore)	Jun,30 2021	Mar,31 2021	Particulars (Rs crore)	Jun,30 2021	Mar,31 2021	
Total Revenue	9.4	105.8	Non- Current Assets			Equity			
			Other Non-Current Assets	0.4	0.4	Shareholders Equity	1.8	1.8	
Cost of Goods Sold	8.1	69.5	Total Non- Current Assets	0.4	0.4	Reserves and Surplus	4.4	4.5	
						Networth	6.2	6.3	
Gross Profit	1.3	36.3	Current Assets						
						Current Liabilities			
Gross Margin (%)	14%	34%	Trade Receivables	7.2	20.6	Borrowings	14.2	18.0	
BITDA	0.1	1.5	Inventory	11.8	8.8	Trade Payables	0.7	0.3	
BIDA	0.1	1.5	Other Current Assets	0.2	5.7	Other Liabilities	2.3	11.9	
EBITDA Margin (%)	2%	1%	Cash & Bank Balance	3.8	0.9				
			Total Current Assets	23.0	36.1	Total Current Liabilities	17.3	30.2	
Profit After Tax	0.1	1.1	Total Assets	23.4	36.5	Total Liabilities	23.4	36.5	

	Business Update
--	-----------------

2 Key Operating Metrics	3 Key Financial Metrics
-------------------------	-------------------------

4	Borrowing Profile		5	Overview of Criss Financial (Subsidiary) & Abhiram (Associate Co.)
		al		

6

Strong Top Management Team with Cross-Cycle Experience



PADMAJA REDDY

Managing Director

Padmaja is the Promoter and Managing Director. She has an overall experience of 24 years in the 'social development' and 'microfinance' industry. She founded 'Spandana' in 1998 and promoted the Company in 2003. Under her able leadership, the company has witnessed immense growth and scaled new heights. She holds a master's degree in Business Administration and has pursued trainings on Microfinance from Naropa University, Durham University Business School and Harvard Business School.



SATISH KOTTAKOTA Chief Financial Officer

Satish has been associated with 'SSFL' since June 2020. He has 24+ years of experience in the BFSI and Healthcare sector. He has previously worked with organizations like ICICI Bank, HSBC, Apollo Health Sheet and CallHealth. He holds a bachelor's degree from Andhra University, and master's degree from INSEAD. He is also a Chartered Accountant.



ABDUL FEROZ KHAN Chief Strategy Officer

Feroz has been associated with SSFL since 2008 in various roles of Finance, IT, Operations etc., He played a vital role in CDR exit and IPO. He leads Spandana's digital transformation. Prior to Spandana, he was associated with Aditya Birla Sun life Insurance. He holds MBA from ICFAI

AMIT RANJAN BISWAL Chief Business Officer

Amit had previously worked with 'SSFL' between 2010-17 and re-joined in May 2020. He has 15+ years of expertise in leading field operations across diverse geographies. In his most recent role, he was CEO of Swarna Pragati Housing Microfinance. In the past, he has also worked with organizations such as Navdhan Capital, Adhikar Microfinance, and Bharat Financial Inclusion. He has done his MBA from Asian School of Business.



SHARMILA KUNGUMA Chief Risk Officer

Sharmila has been associated with 'SSFL' since December 2020. She has 17 years of experience across various banks and NBFCs such as Jana SFB, Kinara Capital, HSBC, Citibank and Bharti Airtel. She holds a bachelor's degree from Bangalore University and an MBA from Symbiosis. She is also member of Institute of Internal Auditors India.

NAVEEN RAO ALURI SVP & Business Head – West

Naveen has been associated with 'SSFL' since June 2010 in the sales and collections vertical. He holds a bachelor's degree from Dnyanopasak College and a masters degree from Sambalpur University.

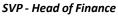


GOKULA NANDA MOHANTY

SVP & Business Head - East

Gokula has been associated with 'SSFL' in various sales and collection roles since May 2013. He holds a bachelor's degree from Dnyanopasak College and masters from Geetam University.

MADHUSUDHAN KESIRAJU





Madhusudhan re-joined 'SSFL' in September 2019. He had previously worked with the company in 2014-15. He has ~25 years of experience across organizations like Grameen Financial Services, K12 Techno Service, and CAPWDI. He is a Chartered Accountant and holds an MBA from Institute of Marketing & Management.



AMIT RAJ

SVP & Business Head - Central

Amit has been associated with 'SSFL' since June 2020. Previously, he was Zonal Manager of L&T Financial Services, responsible for the zone's micro-finance (Arohan & Bharat Financial) and leading life insurance companies. He holds a bachelor's degree in science from St Zavier's College and master's degree from APJ Abdul Kalam Technical University.



RAMESH PERIYASAMY

Company Secretary & Compliance Officer

Ramesh Periasamy is Company Secretary and Compliance Officer. He is qualified Company Secretary and graduate in Law from Bangalore University. He has 15+ years of experience in corporate laws, legal, listing, M&A and regulatory compliance. Before joining SSFL, he worked with Embassy Office Parks REIT, Manappuram Finance Limited, Kalyan Jewellers and NeST Technologies as Company Secretary, Legal and Compliance Officer. He also practiced law in trail courts and Madras High Court

Experienced Second Layer of Management

OMKAR NAMDEV

VP & Business Head of Chhattisgarh

ANKIT KUMAR TYAGI

VP & Business Head of Madhya

Omkar has been associated with 'SSFL' since last 16 years in the sales and collections vertical.. He holds a bachelor's degree from Dr Hari Singh Gaur University



GOBIND PRASAD MOHANTY

VP & Business Head of Jharkhand & West Bengal

Gobind has been associated with 'SSFL' since last 10 years in various sales and collection roles. He holds a bachelor's degree from Dnyanopasak College and masters from Sambalpur University.

VP & Business Head of Bihar and UP

Ravi has been associated with 'SSFL' since

October 2020. He has spent ~11 years in Sales

and Business development across L&T

Finance, Bharti Airtel, EKO India Financial

Services, and Tata AIG. He holds a bachelor's

degree from Sikkim Manipal University and

Diploma from Apeejay School of



BASAVARAJA PARAMESHWARAPPA VP & Business Head of North Karnataka

Basavaraj has been associated with 'SSFL' since last 10 years in the sales and collections vertical. He holds a bachelor's degree from Dnyanopasak College and masters from Sambalpur University.

Vikram has been associated with 'SSFL' since July

2020. He has 15 years of experience in Sales and

Business Development across Vodafone India,

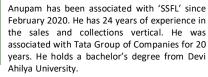
Reliance Communication and Nestle India. He

holds a bachelor's degree from Bhupendra

Narayan Mandal University and masters from FMS




ANUPAM JAIN VP & Business Head of Madhya Pradesh



SUNIL KUMAR RANA VP & Business head of Odisha



Sunil has been associated with 'SSFL' since January 2021. He holds a bachelor's degree from Utkal university and masters from Perivar university. He has an overall experience of 15 years and has previously worked with organizations like L&T Financial Services. Indusind Bank Ltd. Yes Bank.



HDFC Bank Ltd, and Kotak Mahindra Bank Ltd. SAURABH NAGPAL

SVP & Business Head of Maharashtra

Saurabh Nagpal has been associated with 'SSFL' since April 2021. He holds a Bachelor's degree from Barkhatullah University and has done his MBA from CV Raman college, Raipur. He has an overall experience of 23 years in the field of Sales and Business development & has previously worked with organizations such as Vodafone and Samsung.

ANUP MC

Pradesh



VP & Business Head of South Karnataka

Anup has been associated with 'SSFL' since February 2021. He has an overall experience of 24 years and was previously associated with organizations such as Gilly's Bengaluru-Dubai, Reliance Communications Ltd, Vodafone South Ltd, and Zip Telecom Ltd.

AMARNATH RAJU



Amarnath has been associated with 'SSFL' since January 2021. He holds a bachelor's degree and masters degree from Osmania University . He has an overall experience of 17 years in Sales and Business development and was associated with organizations such as Airtel Payments Bank ltd, Reliance Communication and Water health India.

Ankit re-joined 'SSFL' in December 2020. He had

earlier worked with the company form 2010-13.

He has 10 years of experience across ICICI

Prudential Life Insurance, Vodafone Idea,

Grameen Financial Services, K12 Techno Service

and CAPWDI. He holds a masters degree from

Symbiosis Institute of International Business.

BISWANATH SWAIN VP & Business Head Rajasthan

RAVI KUMAR RANJAN

Management.

Biswanath Swain has been associated with 'SSFL' since April 2021. He has done his MBA from Pondicherry University. He has an overall experience of 17 years in the financial services & has previously worked with organizations such as Disha India Micro credit and Sambandh Finserve private Limited

ADITYA KUMAR GV

VP – Investor Relations

Aditva re-ioined 'SSFL' in October 2020. His prior stint in the Company was from 2017-19. He has 8 years of experience and was previously associated with organizations such as Noon.com (Dubai) heading Treasury & Insurance, Cue Learn, and Sanmar Group. He is a Chartered Accountant and Company Secretary.



JITEN BHOJANI VP & Business Head of Gujarat

VP & Business Head of Odisha

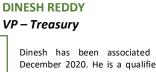
VIKRAM KUMAR

- IRM.

Jiten Bhojani has been associated with 'SSFL' since March 2021. He has done his BE(instruments) from Gujarat University & MBA (Marketing) from RD Gardi institute Rajkot .. He has an overall experience of 20 years in the field of Sales ,Marketing, Operations and Projects & has previously worked with organizations such as Godrej & Boyce, Idea cellular & Vodafone Idea Ltd

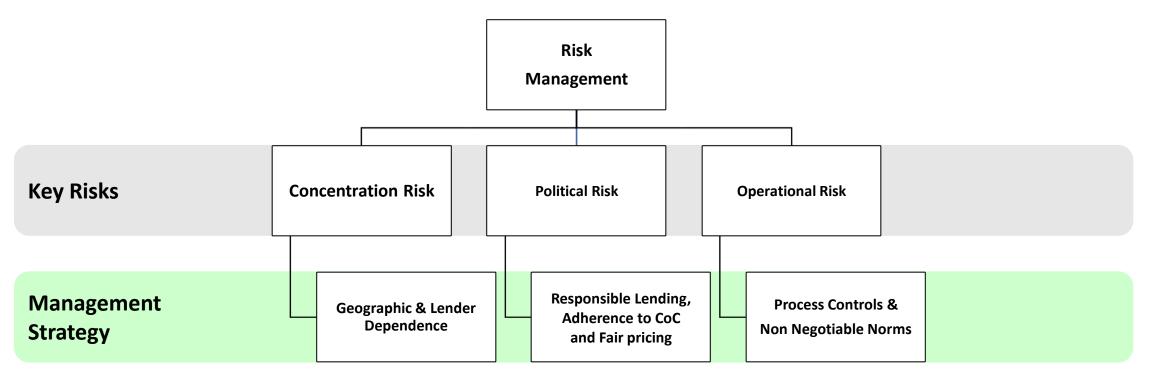
DINESH REDDY





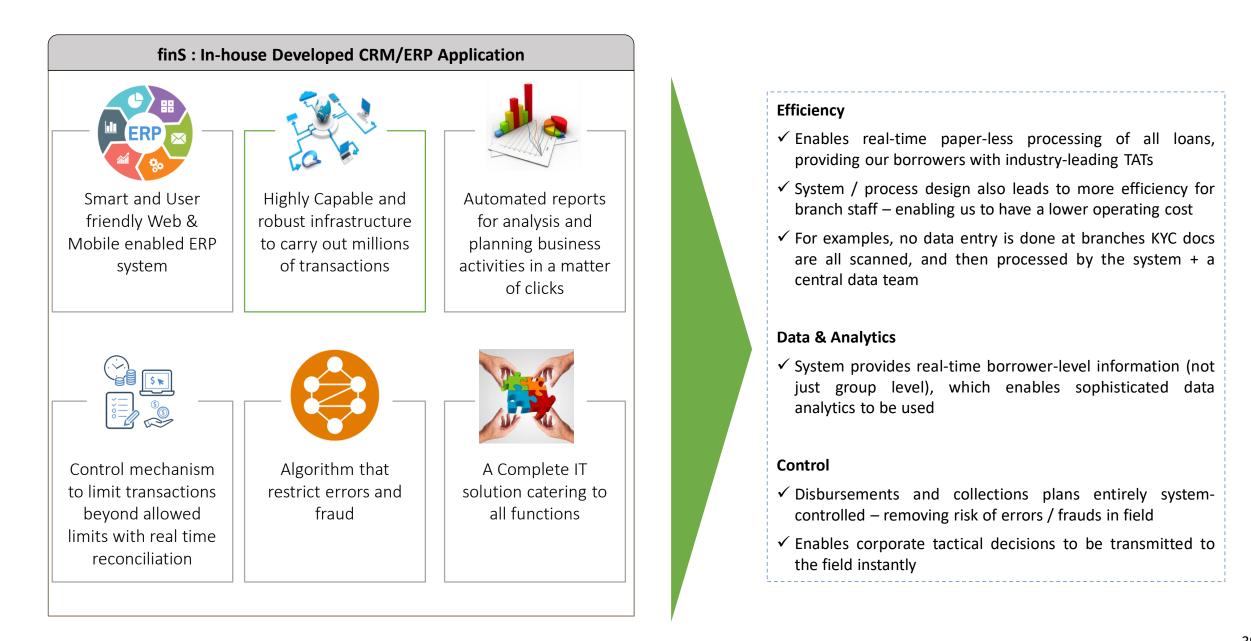
Dinesh has been associated with 'SSFL' since December 2020. He is a gualified ACCA (UK), with Masters in International Accounting, MBA (Finance). He joins Spandana with 11+ years of across in managing accounting functions, consulting

Strong Risk Management DNA



	-	Portfolio caps based on net worth	 Continue to remain rural focused 	-	Product and process design	
		and on overall Outstanding at State,	 Robust Customer grievance redressal 	-	Real-time Portfolio Scrub	
		District and Branch level	 Avoidance of over-indebtedness and 	-	Cap on loans disbursed	
Key Focus	-	Disbursement Cap at State, District	multiple borrowing	-	Borrowers cap per loan officer	
Areas		and Branch level	 Establishing appropriate collection 	-	Strict employee transfer policy	
	-	Borrowing Dependence caps	practices	-	Zero cash balance permitted at	
					branches at end of every day	

Technology Leveraged for Superior Efficiency and Control



1	Business Update
---	-----------------

2 Key Operating Metrics	3	Key Financial Metrics
-------------------------	---	-----------------------

4 Borrowing Profile	5 Over	view of Criss Financial (Subsidiary) & Abhiram (Associate Co.)
---------------------	--------	--

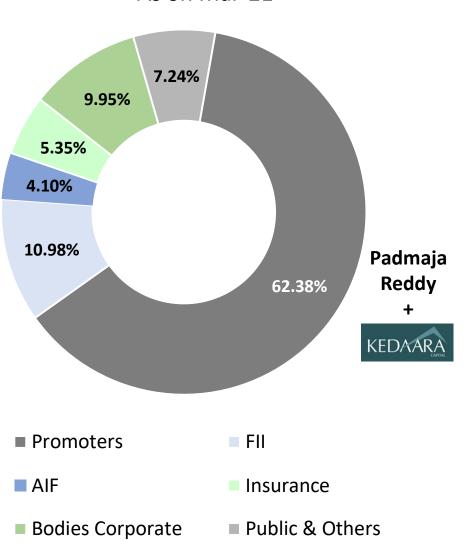
6 Strong Management Team & Risk Management Processes	7 Annexure	
---	------------	--

Products

	Product Name	Purpose	Interest Rate (%)	Tenor	Ticket Size (Rs.)
	Core Product: 96.3% of	AUM			
95.09	% Abhilasha / Chethana	 These unique loan products are designed especially for low- income households who aspire to improve their financial well- being The primary objective of this loan is to empower women in setting up and expanding income generating activities, smoothen household cash flows and acquire productive assets 	21.37%	12 to 36 Months	25,000 to 80,000
1.3%	Interim Loans	 Loans given only to existing borrowers to meet their interim and emergency requirements 	21.37%	12 to 24 Months	10,000 to 20,000
	Other Products: 3.7% o	fAUM			
-	Loan Against Property (LAP)	 Offered to clients who own business, are self- employed or salaried. These are given against the mortgage of residential/houses/ Commercial shops (excluding any open plots on agriculture land) 	18% to 24%	3 to 7 Years	3,00,000 to 2,00,00,000
	Business Loans / Personal Loans	 Offered to Clients to expand their existing income generating activities 	22% to 26%	12 to 36 Months	50,000 to 2,00,000
	Gold - Keertana Loans	 Offered in the states of Andhra Pradesh and Telangana for Agriculture, Business and short-term liquidity needs 	16% to 27%	1 to 12 Months	1,000 to 10,00,000
	Consumer Loans	Offered to finance the purchase of consumer products	21.37%	6 to 24 Months	1,000 to 16,000

Shareholding Pattern

As on Mar-21



Non-Promoter Investor Details	% Holding
Valiant Mauritius Partners*	9.54%
ICICI Prudential Life Insurance	4.75%
JM Financial India Trust	3.07%
Bajaj Allianz Life Insurance	1.25%
Edelweiss Alternative Investment	1.25%
Goldman Sachs India	1.18%
Helion Venture Partners*	1.96%

Experienced Board of Directors



Deepak Calian Vaidya | Chairman & Independent Director A fellow of ICA in England and Wales since 1979. Served as a BoD of Capricon Securities, Arc Advisory Services, Apollo Gleneagles Hospital, Bombay Oxygen Investments, UTI Capital, etc.



Ramachandra Kasargod Kamath | Nominee Director

He is a former Chairman & MD of PNB for 5 years. He was an ED at Bank of India for over 2 years and the Chairman & MD at Allahabad Bank for over 1 year. He has also held the post of Chairman of the Indian Banks Association for 2 years. He also serves as a BoD of Aavas Financiers and Centrum Capital.



Ms. G Padmaja Reddy | Managing Director

She is a post-graduated in management; worked in an NGO and later in 1998, started 'Spandana'. She pursued various trainings on Microfinance – all CGAP modules on Microfinance, a course on Microfinance at Naropa University, Credit and Micro Enterprise Development Training from Durham University, U.K Market Research for Micro Finance at Uganda etc.



Jagadish Capoor | Independent Director

He has previously worked as the deputy governor of the RBI for more than four years. He also serves as a BoD of HDFC Securities, LIC Housing Finance, LIC Pension Fund , LIC HFL Trustee Company Private etc



Bharat Dhirajlal Shah | Independent Director

He is the Chairman of HDFC Securities. He is the co-founder of HDFC Bank, and he joined the bank in 1994 as an Executive Director on its board. He has held several lead roles at the bank for 12 years. He serves on the board of various companies including 3M India, Exide Industries etc.



Abanti Mitra | Independent Director

She has previously worked as an executive with Astra Marine Pvt. Ltd. for one year, a management executive at Micro-Credit Ratings International Ltd. for two years, and a manager with ICICI Bank for three years. She also serves as a BoD of Development Equities Pvt. Ltd. and Positron Consulting Services Pvt. Ltd.



Sunish Sharma | Nominee Director, Kedaara Capital

He is the Managing Partner and co-founder of Kedaara Capital. Previously, he was a MD at General Atlantic, where he worked for 8 years. He worked at McKinsey & Co. for over six years. He has extensive private equity investment experience. He has an MBA from IIM-Calcutta and is a qualified cost accountant from ICWAI.



Kartikeya Dhruv Kaji | Nominee Director, Kedaara Capital

He serves as a Director at Kedaara Capital. He has previously worked with Perella Weinberg Partners and Merrill Lynch in New York, and with Temasek Holdings Advisors India.



Amit Sobti | Nominee Director, Kedaara Capital

He is currently a Director with the Private Capital division at Ontario Teachers' Pension Plan (Asia) in Hong Kong and has over 20 years of experience in private equity and investment banking including over two years with Unitas Capital, nine years with Warburg Pincus LLC, and two years with Rhone Group LLC.

Niche Business Model



Business Model

- Group size of 6 to 10 women
- Loans given under Joint Liability Group (JLG) model
- Monthly & Fortnightly centre meetings
- Leverage the existing customer network (borrowers and branches) to cross sell financial & non-financial products
- No Regional , Zonal & state offices (only branches & corporate office)



Processes

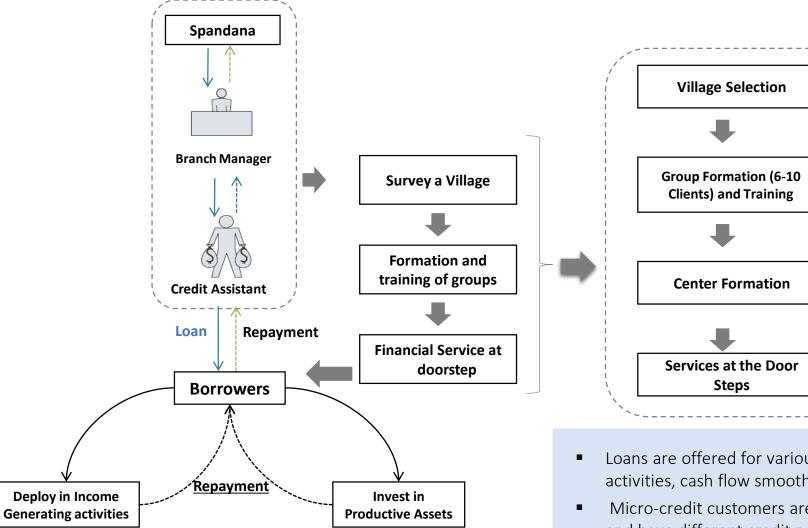
- Standardized systems and a front-end interface that gives real time information on demand and collections
- Checks and controls built on the system have been automated with minimal human intervention
- Timely disbursement of loan to all in the group at one-go
- Disbursement norms are also calibrated based on branch categories
- Mandatory credit bureau check prior to loan disbursement



HR policies

- Strict employee transfer policy with adherence to operational risk control
- Performance driven culture through incentive structure for field staff
- Seasoned Credit Assistants ("CAs") can be trained to assume the role of Branch Managers ("BMs") while seasoned BMs can be trained to assume the role of Cluster Managers
- Grooming internal employees and building talent pool for future growth

Efficient Business Process



- Loans are offered for various purposes Agri/ Agri-allied activities, cash flow smoothening etc
- Micro-credit customers are engaged in variety of livelihoods and have different credit needs for which these funds are utilised

'Spandana' – A People Focused Organization: CSR Initiatives

'Spandana' is undertaking various CSR initiatives to promote better livelihood and quality of life for economically weaker section of people living in its areas of business presence. A brief overview of the major CSR activities has been given below:

Providing Free Tailoring Training to Household Women and Girls. Currently 1500 women are part of vocational training. Women from these batches are earning 5000-6000 per month currently





Distribution of 'solar lights & cycles' in 11 states (AP, Bihar, Gujarat,

Karnataka, Maharashtra & Others) to improve living standards & productivity





Relief activities for flood victims in Odisha, Bihar



विविध गतिविधियां



खाब सामग्री वितरण करते मुख्य आविषि तथा णाइनेस कंपनी के कर्मचारी e जावष्टण छौड़ादानो, संस : स्थानीय मटर बौक स्थित स्पंदना स्पूर्ति णाईनेस लिमिटेड की स्थानीव शाखा में रविवार की शिविर लगा कर बाढ़ राहत सामग्री का वितरण किया गया। शिविर का उद्माटन मुख्य अविषि छौड़ादानो धानाव्वस मनोज कुमार सिंह ने किया। कम्पनी के सह्व्यमी उपाल्यका किरफ मौतम तथा शाखा प्रबंधक शिववंद्र पाठक की उपस्थित में प्रखंड क्षेत्र के बाढ़ प्रभावित 115 ग्राहक परिवारों के बीच राहत सामग्री का वितरण किया गया। राहत सामग्री के रुप में प्रत्येक ग्राहक परिवार की 25 किलो चावल, पांच किलो अस्टर दाल तथा पांच किली चिउडा दिया गया। मौके पर कम्पनी के अधिकारितों ने उपस्थित ग्राहक वारे में बताया तथा समय पर किश्त भरने की सलाह दी। आपदा के समय किस तरह आग व्यक्तिगत व विलीच जीवन में सामजस्थ बनाए रखा जाए, इस पर ग्राहकों के साथ वितरुत वर्चा की गई। अधिकारियों ने बतावा कि कम्पनी बाढ़ उत्तेसी आपदा में आधे तेली प्राप्त को कि जा भर कर साम Promoting Kitchen Gardening by distributing free samples of seed mix -Coriander, Tomato, Spinach & Bhindi seeds in Hyderabad zone





Awards & Accolades

Dun & Bradstreet – Leading BFSI & FinTech companies **NewsX - Excellence in Entrepreneurship** AIWMI - India's top 100 Women in Finance The Economic Times Next Fortune 500 List Inclusion in MSCI Small Cap Index **Company of the year in Financial Services Chief Strategy Officers Summit by Morpheus CII Entrepreneur Awards** Herald Global and BARC Asia **CMO** Asia, Singapore APS Research & Media, National ICON Awards, New Delhi

International Achievers Conference, Thailand

The Golden Star Awards, Delhi

Dun & Bradstreet placed Spandana in India's leading BFSI & FinTech companies 2021

NewsX placed Mrs Padmaja Reddy in India's A-List for Excellence in Entrepreneurship

AIWMI placed Mrs Padmaja Reddy in India's top 100 Women in Finance 2020

The Economic Times recognizes Mrs Padmaja Reddy as one of the Promising Entrepreneurs of India

Spandana is placed in next Fortune 500 list published by Fortune India

Morgan Stanley Capital International has placed Spandana in their India Domestic Small Cap Index

Dare to Dream Awards presented By Zee Business in association with SAP- 2019

Strategy Leader of the year - 2019

Best Entrepreneur Award - 2019

Most Admired Leader of Asia 2018

Women Leadership Award for Excellence in Banking & Finance, 2018

The Most Trusted Micro Financial Company of the Year 2018

Outstanding Achievement Award for Excellence in Banking & Finance

The Best Micro Finance Company of the Year

Glossary

Sr. No.	Particulars	Formula
1	Networth	Shareholders Fund + Other Equity excluding Non controlling interest
2	Capital Adequacy	Tier I ratio + Tier II ratio
3	Leverage	Closing On Balance sheet Borrowings / Closing Net worth
4	Marginal Cost of Borrowing	(Borrowings availed during the period * interest rate + processing fees and other charges) / Borrowings availed during the period
5	Cost to Income Ratio	(Employee benefit expenses + Depreciation and amortization expense + Other Expenses) / (Total Income - Finance Cost)
6	Assets Under Management (AUM)	Loan Portfolio including portfolio assigned and excluding Old AP Portfolio
7	RoA (%)	Profit After Tax / Quarterly Average AUM (Annualised)
8	RoE (%)	Profit After Tax / Quarterly Average Net worth (Annualised)
9	Yield (%)	(Interest income on the loan portfolio + interest income on derecognised loan portfolio passed on to assignees + retained interest income on derecognised loan portfolio) / Quarterly Average AUM (Annualised)
10	Cost of Borrowings (%)	(Finance Cost - Interest on Lease Liability) / Quarterly Average Borrowings (Annualised)
11	Net Interest Income (NII)	(Interest income on the loan portfolio + retained interest income on derecognised loan portfolio) - (Finance Cost - Interest on Lease Liability)
12	NIM (%)	NII / Quarterly Average AUM (Annualised)
13	Opex to AUM Ratio	(Employee benefit expenses + Depreciation and amortization expense + Other Expenses) / Quarterly Average AUM (Annualised)

Contact Information

Company :

Spandana Sphoorty Financial Limited CIN: L65929TG2003PLC040648

Mr. Aditya Kumar VP – Investor Relations E: aditya.kumar@spandanaindia.com

www.spandanaindia.com

Investor Relations Advisor :

Strategic Growth Advisors Pvt. Ltd. CIN: U74140MH2010PTC204285

Mr. Abhishek Shah / Ms. Krunali Shah E: abhishek.shah@sgapl.net / krunali.shah@sgapl.net T: +91 99306 51660 / +91 98209 87564

www.sgapl.net

THANK YOU



