(Formerly known as Mitsu Chem Pvt. Ltd.)

329, Gala Complex, Din Dayal Upadhyay Road, Mulund (W), Mumbai - 400 080, Maharashtra, INDIA.

T: + 91 22 25920055 F: + 91 22 25920077 E: mcpl@mitsuchem.com W: www.mitsuchem.com

CIN: L25111MH1988PLC048925



Date: May 22, 2023

**BSE** Limited Phiroze Jeejeebhoy Towers, Dalal Street Mumbai- 400001

Script Code: 540078

#### **Sub: Revised Investor Presentation for Q4 FY 2022-23** Ref: Our letter dated May 16, 2023 intimating Investor Presentation for Q4 FY 2022-23

Dear Sir/Madam,

In continuation to our earlier submission on the said subject matter, please find enclosed herewith the revised Investor Presentation for Q4 FY 2022-23 of the Company, pursuant to Regulation 30 read with Part A of Schedule III of the SEBI (Listing Obligations and Disclosure Requirements) Regulations, 2015.

On page number 39, 40 & 41 of the presentation document, Graphical representation and EBITA margin was corrected from "9.07%" to "9.11%".

No other changes are made in the submitted document.

Kindly take the same on record.

Thanking you.

Yours truly,

#### FOR MITSU CHEM PLAST LIMITED

Ankita Bhanushali **Company Secretary** Encl: as above





# MITSU CHEM PLAST LIMITED

Q4 FY23 INVESTOR PRESENTATION

DRIVING INNOVATION & GROWTH, SUSTAINABLY



# **Company Overview**

#### **About Mitsu**



# One of the most innovative plastic molded products manufacturer in India with focus on Sustainability



CUSTOMISED INNOVATION.
INFINITE POSSIBILITIES.

- Established in 1990 Mitsu Chem Plast Limited (Mitsu, The Company) is one of the leading manufacturer of world-class plastic Blow Molded and Injection Molded products with customer success at it's core.
- Since inception, Mitsu have grown extensively in size and ideology which has allowed The Company to deliver it's clients with superior
  quality solutions & Mitsu is known for it's high quality products with customization as per clients requirements
- Today The Company is having more than 500 plus SKU's is today catering to more than 30 plus Fortune (India) 500 customers in India
- Mitsu chem is having strong R&D team which has developed many Sustainable, Unique and Import Substitute products and helped in Make in India initiative
- The Company got listed on the SME platform of BSE Ltd. in September, 2016 and migrated to the Main Board of BSE Ltd. in May, 2020

# **Key Facts & Figures**





FY23

Revenue: ₹ 309.33 Cr

EBITDA: ₹ 26.60 Cr

PAT: ₹ 11.80 Cr



Installed Capacity of 24,000 + MTPA



500+ clients, out of which more than 30 are Fortune (India) 500 customers



500+ SKU's



3 Manufacturing Facilities



46 Blow Molding Machines



18 Injection Molding Machines



300+ Employment Generation

# **Mitsu's Journey**

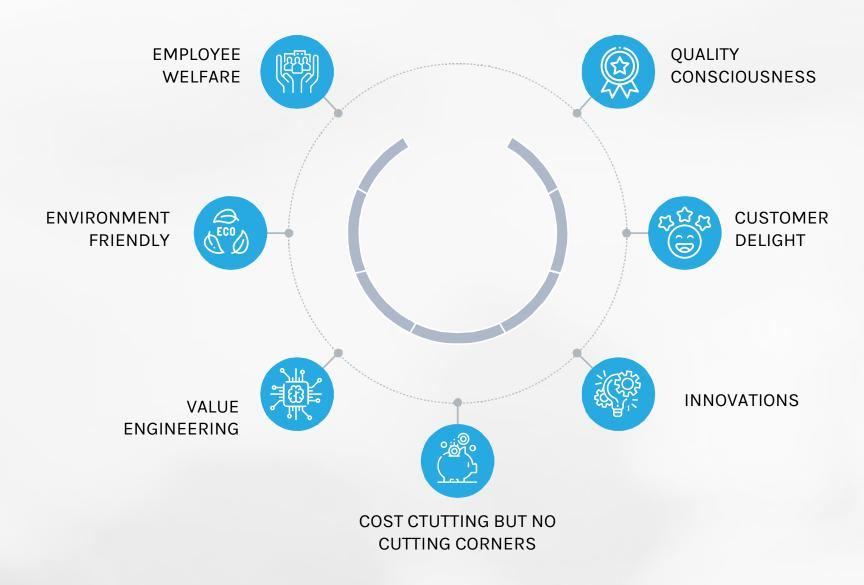


	Unit II started		Received the certificate of conformity for Spine Board (plastic blow molded) identified by 'CE' Achieved turnover of 100 crore		Acquisition of plant and machinery, commercial & technical knowhow and 'SR' trademark & copyrights of Shree Rubber plast Company Private Limited		Prince Multi Plast Pvt Ltd. Acquired Plant & Machinery, Molds and Other ancillary equipment		Received registration of designs for Side Railing for hospital bed.  Incorporation of subsidiary of the Company, Mitsu Foundation	
1990		2008		2016		2018		2020		2022
	2006		2015		2017		2019		2021	
Unit I started		NOCIL (Reliance) Acquired Business, plant & machinery		IPO & Listing on BSE SME Platform		Started Expansion of Unit III at Khalapur		Migrated to Main Board of BSE from BSE SME. Received Registration of designs for Head & Foot Bow for Hospital Bed with Cardiopulmonary Resuscitation Board		Increased installed capacity of Unit III from 10,872 MTPA to 13,179 MTPA.  Achieved turnover of ₹ 250 crore  Filed DRHP for Further, Public Offering

### **Core Values**



The way of life at Mitsu, is inspired and guided by its seven Core Values, values that have been inculcated in every member, and today forms a performance mapping standard within the company at all levels of operations.



# **Core Strengths**



**OUT OF THE BOX THINKING** 

**CONTINUOUS INNOVATION** 

IN HOUSE R&D **DEPARTMENT** 

STRONG AT DESIGN & PROTOTYPING

**STRONG CLIENT RELATIONSHIPS** 













**VALUE CREATION BY REVERSE ENGINEERING** 



CONSULTATIVE **APPROACH** 

**CONCEPTUALIZATION** TO FINAL PRODUCT

**QUALITY FIRST** 

**CAPABILITY TO** HANDLE PP, PE, HDPE, NYLON & **ABS FOR DIVERSE PRODUCT RANGE** 

# **Molding Capabilities**

**BLOW MOLDING** 

HDPE, PP, Filled PP

Pharma, Chemical,

Food, Flavor &

Fragrances, Automotive, Agrochemicals



#### **INJECTION MOLDING**

HDPE, PP, Filled PP Pharma, Chemical,

Food, Agrochemicals

#### **CUSTOM MOLDING**

PE, PP, Filled PP
Pharma, Automotive,
Hospital Bed Parts,
Auto Filters

# More Than 30 Clients Of Fortune (India) 500 Serviced By Us



























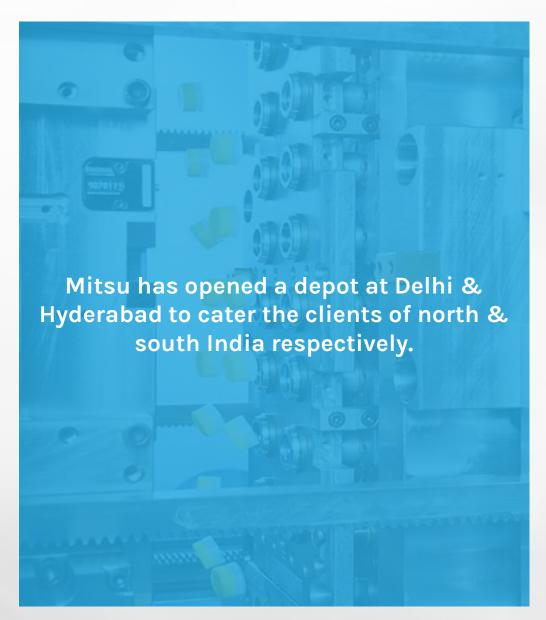


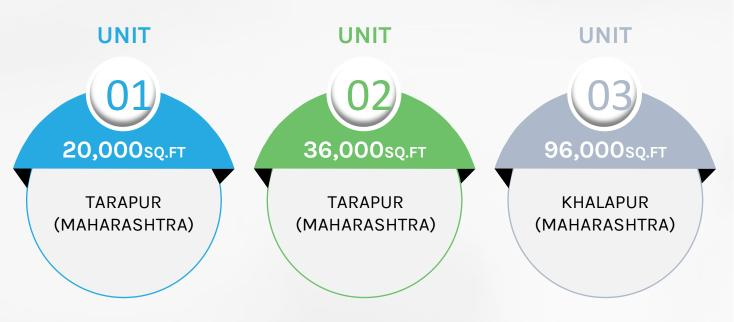




# **Strategically Located Manufacturing Facilities**







### **State Of The Art Infrastructure**









46 Blow Molding Machines

18 Injection Molding
Machines

Installed Capacity of

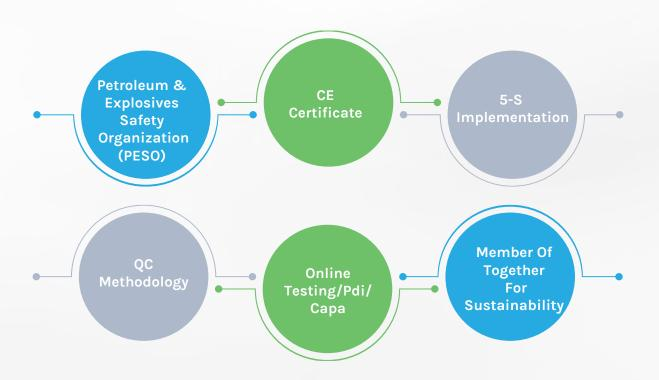
24,000 + Metric

Tonnes per annum



### **Well Certified Plant**





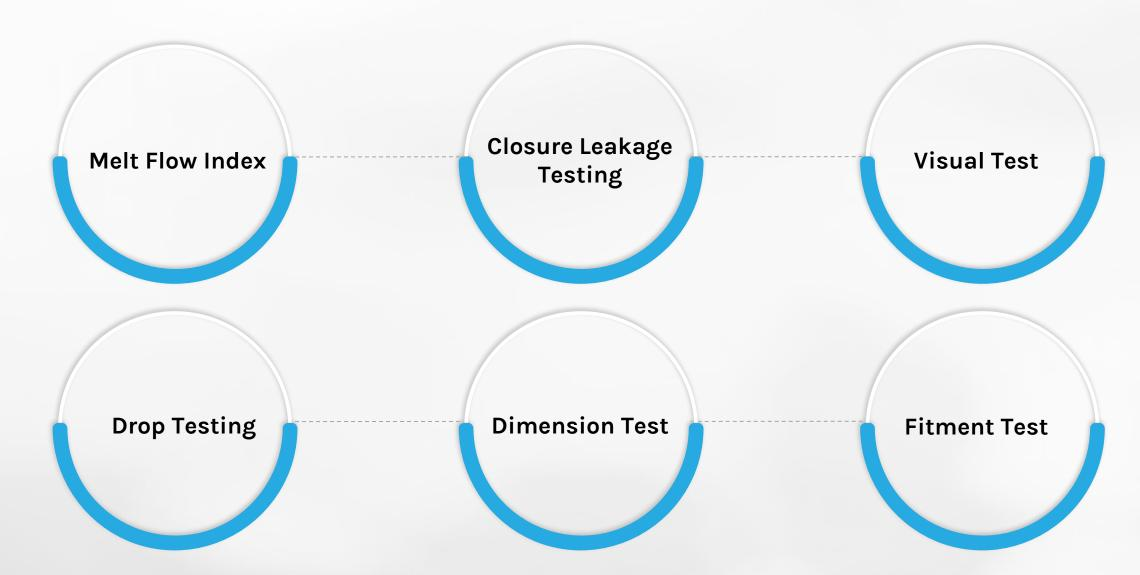


#### **INTERGRATED MANAGEMENT SYSTEM**



# ALL PLANTS ARE WELL EQUIPPED WITH ALL TYPES OF TESTING EQUIPMENT'S





13

### **Environmental, Social And Governance**





Embedding ESG and sustainability principles throughout the operation process, and the business systems at large, is central to Mitsu's endeavors, aimed at being admirable stewards of clients'. The Company is driven by the desire to act responsibly and bring a positive change in its surroundings.

A changing economic landscape, powered by technology, has brought significant transformations around the world. It emphasized that some form of intersection between society, companies, investors, and Governments is crucial to perpetuating economic stability and success



**ENERGY CONSERVATION:** 

We are committed to make a material impact on the environment and the society by reducing the business' carbon footprints. In this direction, Mitsu undertook preventive steps to identify and address areas, supporting the Company's vision. Following are some of the initiatives that the Company undertook to fulfil its organizational goals and ESG commitments.





#### **ENERGY CONSERVATION INITIATIVE @ Mitsu**

- Installation of energy efficient equipment and technological equipment to save energy
- Addition of controller in machine, to switch-off automatically during idle load, which saves power consumption
- ❖ Installed Harmonic Filter for reducing power factor & conversion
- Replaced all Metal Halide lights, Sodium Vapour Lights, PLC power lights with LED lights and motion sensor lights
- Used transparent Polycarbonate sheets for roofing at workplace for natural light penetration and increase in day lights for plants



## **POST- CONSUMER RESIN**



The Company recognizes the need to transform and adapt to changes around it for a better and sustainable tomorrow. With increased focus to go green, companies are striving to choose sustainable means, offering environment-friendly products to their consumers as much as they can.

In this direction, Mitsu endeavors to reduce its overall contribution to waste generation.

The Company uses Post-Consumer Resin, a plastic that has already been recycled and is re-purposed for making it ready-to-use again.

The Company also has a reduce and reuse mechanism that helps in reusing the raw materials lost during the operations. For instance, during the Molding process, tons of pinch-off/inhouse rejection is generated which gets reused through grinding.





#### RAIN WATER HARVESTING:

Rain water harvesting is a step towards environmental conservation, wherein rain water is collected from surfaces of buildings, stored, and reused later for various needs. As the demand for processed water supply have increased massively with the rise in population, rainwater harvesting serves as a major source of acquiring fresh water.

Moreover, it requires lower costs and is environmentally sustainable. Even the cost for installation and maintenance of a rain water harvesting system is highly economical, given its various benefits.

We engage in promoting environmental conservation by undertaking such sustainable measures. The collected rainwater thereon, is used to meet





#### RAIN WATER HARVESTING:

Mitsu's secondary purposes/activities at the workplace. It can also be used for portable and non-portable purposes, for fulfilling commercial as well as industrial needs.

Besides, it contributes towards mitigating the prevailing water crises, alleviating non-point source pollutant loads and even helps in controlling the adverse effects of climate change impact. Thus, playing a crucial role in water management.

#### Advantages:

- Contributes in conserving/maintaining levels of underground water
- Cost of recharging subsurface aquifer is lower than surface reservoirs





# **Management Team**

### **Eminent Board of Directors**





MR. JAGDISH DEDHIA
Chairman & Whole Time
Director



MR. SANJAY DEDHIA
Joint Managing Director



MR. MANISH DEDHIA

Joint Managing Director

& Chief Financial Officer



MR. DILIP GOSAR
Non-Executive
Independent Director



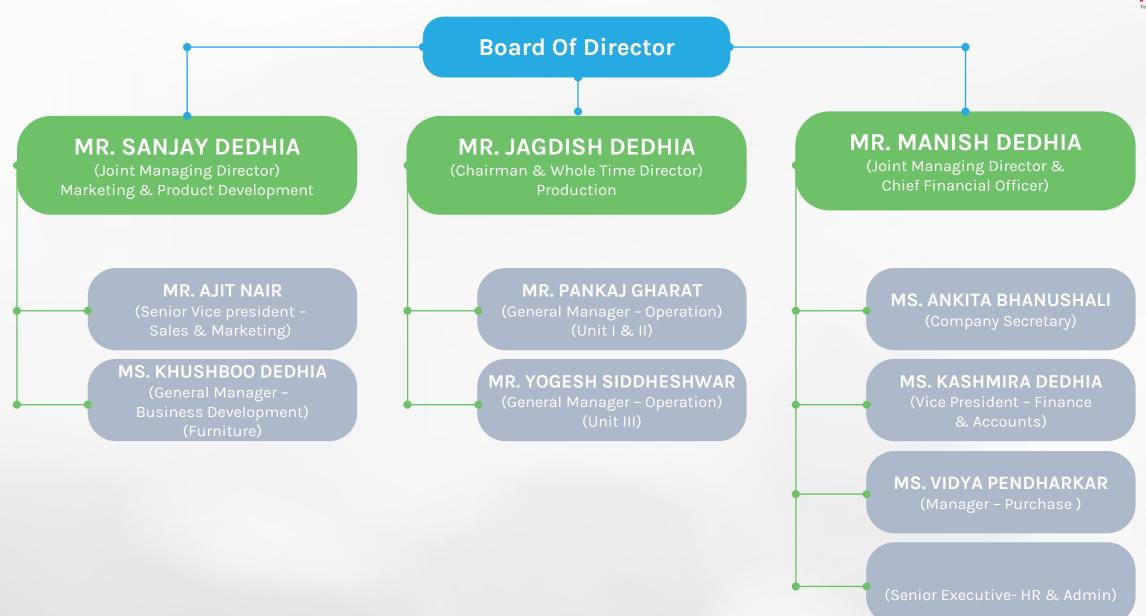
MS. NEHA HUDDAR
Non-Executive
Independent Director



MR. HASMUKH DEDHIA
Non-Executive
Independent Director

# **Management Supported By Well Experienced Professional Team**







# **Business Overview**

## **Emerging as a Promising Player in Plastic Molding Industry**





**Blow Molded Products** 



**Hospital Furniture Parts** 



Injection Molded Products



Other Products

#### MITSU CHEM PLAST LTD.

posses strong capabilities in Injection Molding, Blow Molding and Custom Molding through product innovation and value engineering, the company has set new benchmarks in offering quality products and highest customer satisfaction, which has made the 'Mitsu' Brand, a name to be reckoned with.

# One Of The Widest Range Of Best In Quality Packaging Products







Widest range of Industrial Containers in this industry, from 100 ML to 250 LTRS.

## **Pail Containers**



#### Features:

- High-quality durable containers
- 100% recyclable
- Superior & unique design
- Excellent finish
- Stackable & nestable
- Leak-proof sealing
- Tight-fitting lid
- Corrosion-free, rust-free & no contamination
- Easy to handle

Our pail containers are available with plastic or metal handle. We provide color option as per customer requirement.

#### **Application Area:**

- Inks, Grease, Paints & Distempers
- Detergents & Chemicals
- Food & Food Products
- Edible oils & Lube Oils



## **Industries That We Cater To**





Pharmaceuticals



Agrochemicals



Cosmetics



Flavor & Fragrances



**FMCG** 



Lub Oil



Food



Specialty Chemicals



Pesticides



Veterinary Chemicals



Chemicals



Edible Oil

# Pioneer's In Hospital Bed & Ancillary Furniture







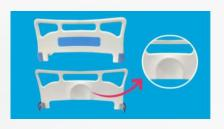


Over Bed Table Top



Bed Side Locker Parts

#### Patented Solution For CPR Emergencies







Innovative concept of inbuilt CPR profile on the backside of the bow for CPR emergencies







Rescue & Safety Equipment

# **Hospital Furniture Parts**





MICHI-M1 HEAD/FOOT BOW



MINI-M2 HEAD/FOOT BOW



MISAN-M3 HEAD/FOOT BOW



MIYON-M4 HEAD/FOOT BOW



MIGO-M5 HEAD/FOOT BOW



MIKU-M6 HEAD/FOOT BOW



MIJU-M7 HEAD/FOOT BOW



MIROKU-MSR1 SIDE RAILINGS



MIHICHI-MSR3 SIDE RAILINGS



MINANA-MSR2 HEAD SIDE RAILINGS



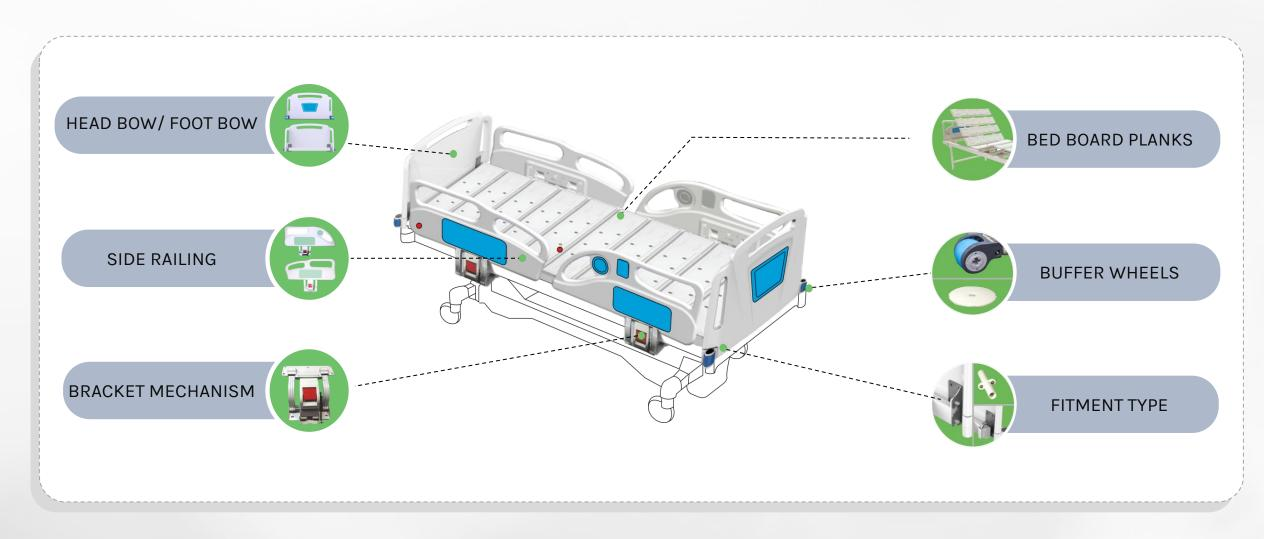
MINANA-MSR2 LEG SIDE RAILINGS



MIJUSAN-MSR4 SUDE RAILINGS

# **Hospital Bed Parts**



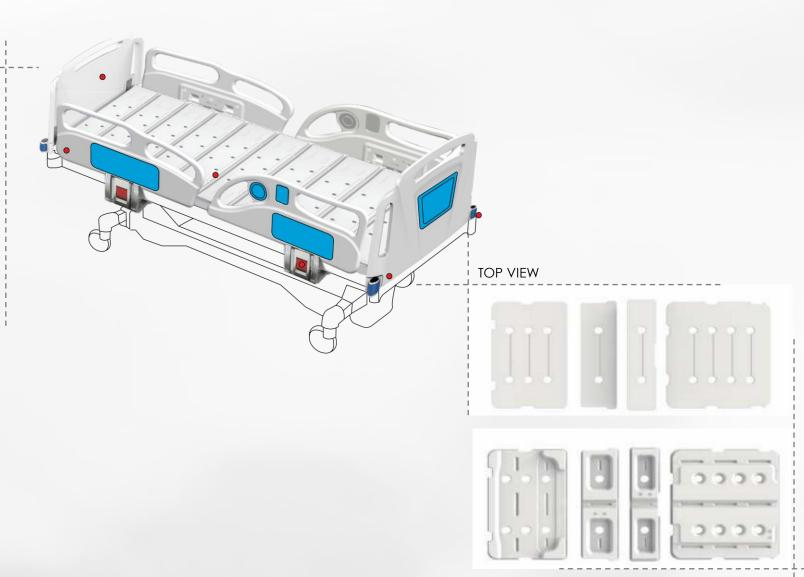


#### **Mattress Platform**



#### Features:

- 4 section mattress platform for hospital beds
- X-ray compatible
- Easy to assemble
- Easy to clean / wash
- Lightweight but very sturdy
- Made out of ultra-high density poly ethylene
- Modular system enables time saving during bed manufacturing
- Suitable for bed size 2270\*942mm



### **Customized Furniture Solution Provider**



Impressive aesthetics, robust design and durability has helped growth in this niche Business sections



Plastic Chair Parts



Plastic Baby Car Seat Shell



Plastic Corner Support Cap



**Bus Seat** 



Plastic Stadium Seat



Front Cap

## **Custom Molded Automotive Components & Fuel Tank Assemblies**



Impressive aesthetics, robust design and durability has helped growth in this niche **Business sections** 











# **Injection Molding Offerings**



Significant Capabilities In Injection Molding Ranging From 60 Tones To 450 Tones









CAPS

Pregnancy Test Kit

Handle & Lugs

Blue Spoon









HIV Test Casette

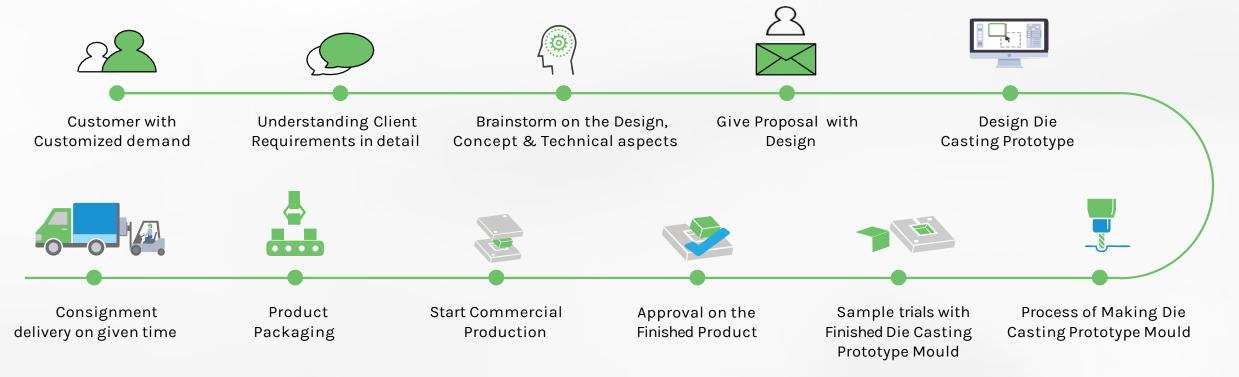
Bungs

Saridon

Inhaler

#### **Customized Infrastructure Furniture A Solution Provider**



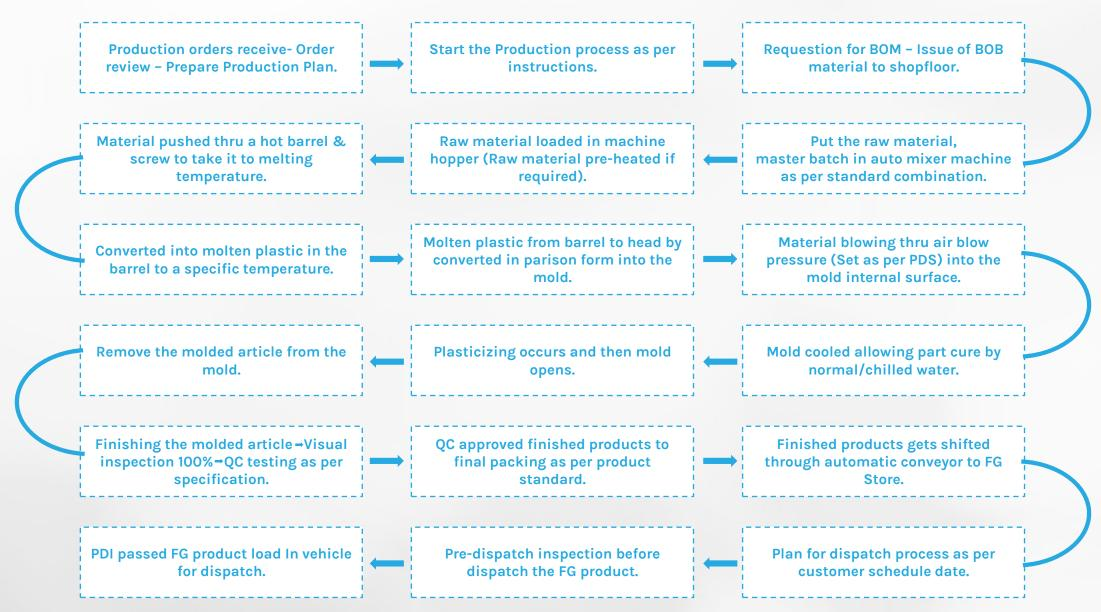


We provide custom molding solutions to our customers to specifically cater to the customer's requirements and to have an edge over competitors and as per the market trends.

We Make Sure That Your Customised Product
Designs Remain Confidential & Protected From
other Competitors

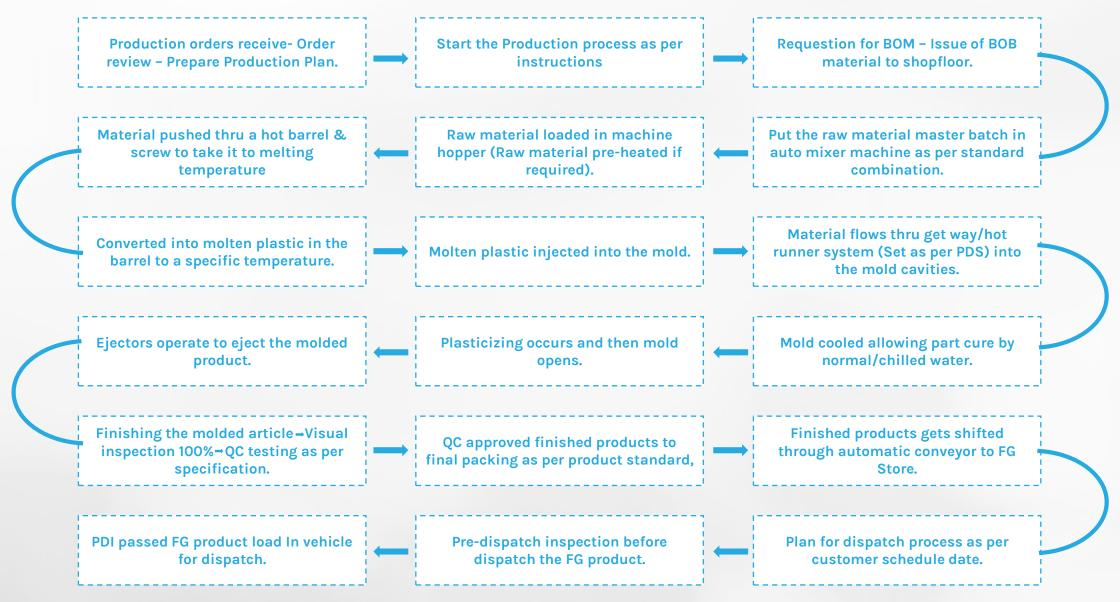
#### **Blow Molding Production Process**





#### **Injection Molding Production Process**





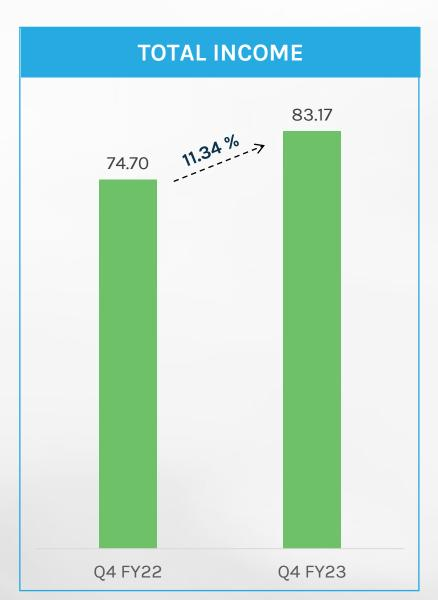


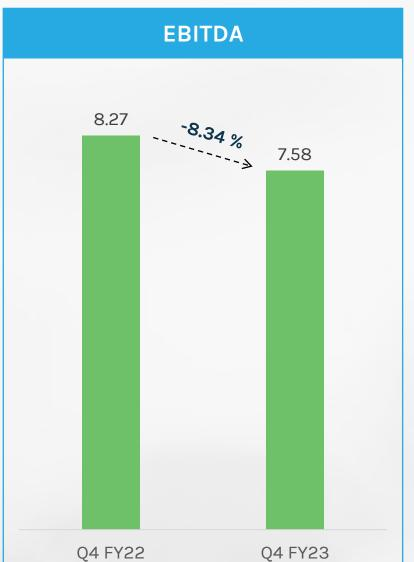
# **Financial Overview**

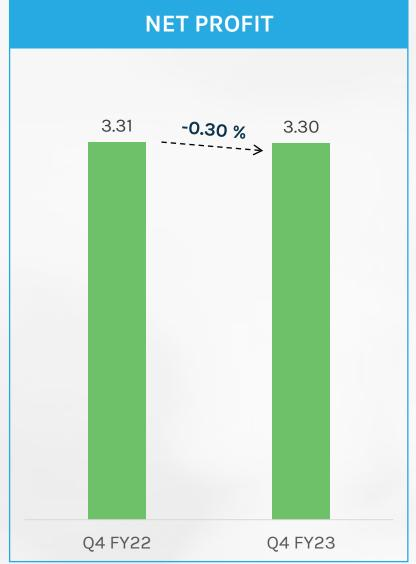
### **Quarterly Performance Highlights YoY**



All Figures In ₹ Cr





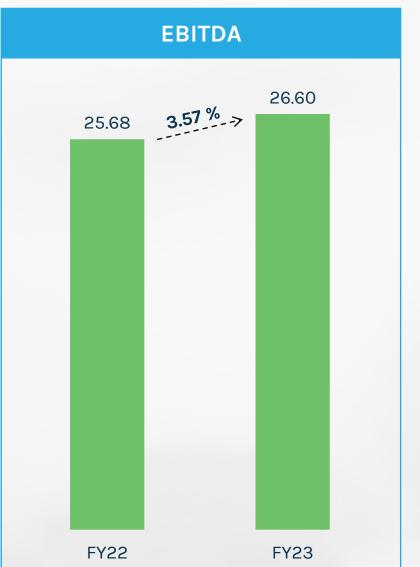


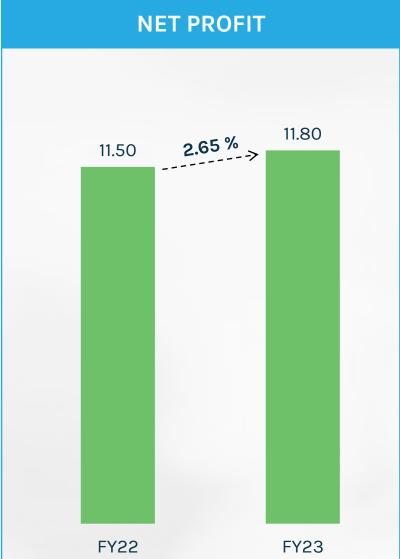
### **FY23 Performance Highlights YoY**



All Figures In ₹ Cr







# **Last Five Quarter Performance**



In ₹ Cr

					•••
Particular	Q4 FY23	Q3 FY23	Q2 FY23	Q1 FY23	Q4 FY22
Revenues	83.20	71.64	69.58	84.56	74.61
Other Income	-0.03	0.01	0.25	0.13	0.09
Total Income	83.17	71.65	69.83	84.69	74.70
Expenses	75.63	66.39	65.22	75.15	66.33
EBITDA	7.58	5.25	4.36	9.40	8.27
EBITDA Margin	9.11%	7.33%	6.27%	11.12%	11.09%
nterest	2.02	1.73	1.47	1.63	1.56
Depreciation	1.39	1.39	1.26	1.23	1.22
Profit Before Tax	4.13	2.14	1.88	6.68	5.58
Net Profit	3.30	1.81	1.54	5.16	3.31
EPS In ₹	2.73	1.50	1.27	4.27	2.74

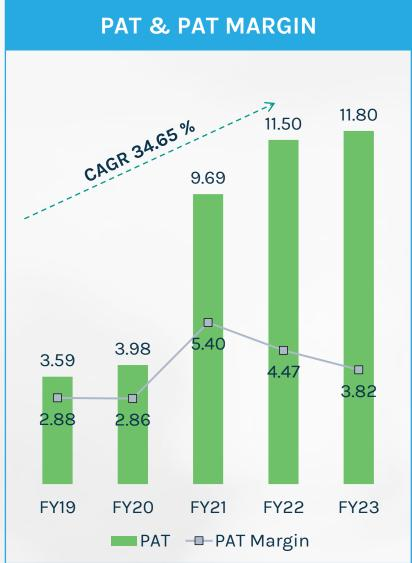
### **Key Financials**



In ₹ Cr







### **Profit & Loss Statement**



ı	n	₹	Cr

					In ₹ Cr
Particular	FY19	FY20	FY21	FY22	FY23
Revenues	124.76	138.55	178.33	257.72	308.97
Other Income	0.26	0.32	1.11	1.15	0.36
Total Income	125.02	138.87	179.45	258.87	309.33
Raw Material costs	79.01	76.42	104.15	164.12	204.29
Employee costs	8.65	10.68	14.24	17.27	19.94
Other expenses	26.55	35.60	36.85	50.65	58.15
Total Expenditure	114.21	122.69	155.24	232.04	282.30
EBITDA	10.54	15.86	23.09	25.68	26.60
Finance Costs	4.03	6.35	5.99	5.60	6.83
Depreciation	2.45	4.01	4.42	4.82	5.28
PBT	4.32	5.82	13.81	16.41	14.83
Tax	0.73	1.84	4.11	4.91	3.03
Reported Net Profit	3.59	3.98	9.69	11.50	11.80

#### **Balance Sheet**



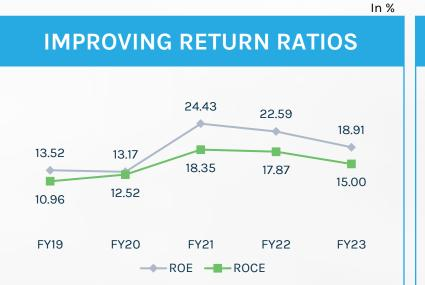
Equities & Liabilities	FY19	FY20	FY21	FY22	FY23
Equity	4.02	12.07	12.07	12.07	12.07
Reserves	22.53	18.10	27.58	38.85	50.35
Net Worth	26.55	30.18	39.65	50.92	62.42
Non-current Liabilities					
Long-term borrowing	27.54	28.45	31.96	28.55	37.64
Deferred tax Liabilities	2.76	3.83	4.61	5.54	5.32
Other long terms Liabilities	1.83	0.87	0.35	0.60	1.63
Long-term provision	80.0	0.17	0.01	0.00	
Total Non Current Liabilities	32.21	33.33	36.93	34.69	44.59
Current Liabilities					
Short-term borrowings	22.09	35.22	32.06	38.60	39.45
Trade payables	9.55	5.51	10.53	14.19	23.56
Other Current Financial Liabilites	0.00	0.08	0.13	0.21	0.40
Other current liabilities	5.92	1.03	3.05	3.11	4.32
Short-term provision	2.17	1.98	2.00	2.07	2.28
Current Tax Liabilities (Net)	0.19	0.25	0.22	0.30	0.00
Total Current Liabilities	39.92	44.07	47.99	58.48	70.01
Total Liabilities	98.68	107.57	124.57	144.09	177.02

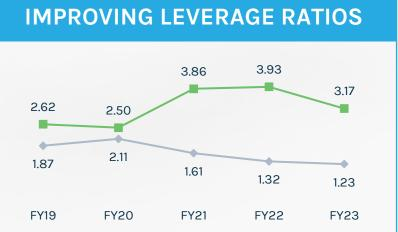
					In ₹ Cr
Assets	FY19	FY20	FY21	FY22	FY23
Non Current Assets					
Fixed assets	56.76	59.68	61.00	62.51	81.99
Non-current investments	0.36	0.88	0.76	0.32	0.00
Other Non-Current Financial Assets	0.00	1.00	1.73	2.00	1.65
Other non-current assets	1.84	2.16	3.04	0.72	4.82
Total Non Current Assets	58.96	63.73	66.53	65.55	88.46
Current Assets					
Inventories	10.66	12.47	22.53	29.30	32.07
Trade receivables	23.33	28.54	29.15	41.45	47.22
Cash & Bank Balance	1.98	0.12	0.74	2.14	0.11
Other Current Financial Assets	0.20	1.15	2.50	2.90	3.64
Current Tax Assets (Net)	0.00	0.00	0.00	0.00	0.07
Other current assets	3.54	1.56	3.12	2.75	5.45
Total Current Assets	39.72	43.84	58.04	78.54	88.56
Total Assets	98.68	107.57	124.57	144.09	177.02

#### **Key Ratios**



In ₹





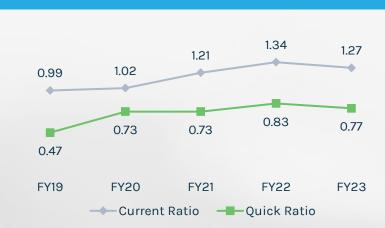
In Times

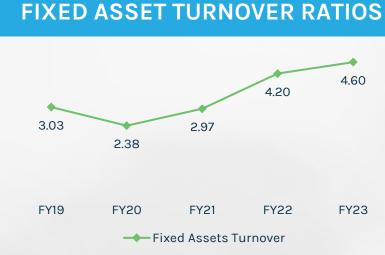
In Times



#### **CURRENT ASSET RATIOS**

In Times





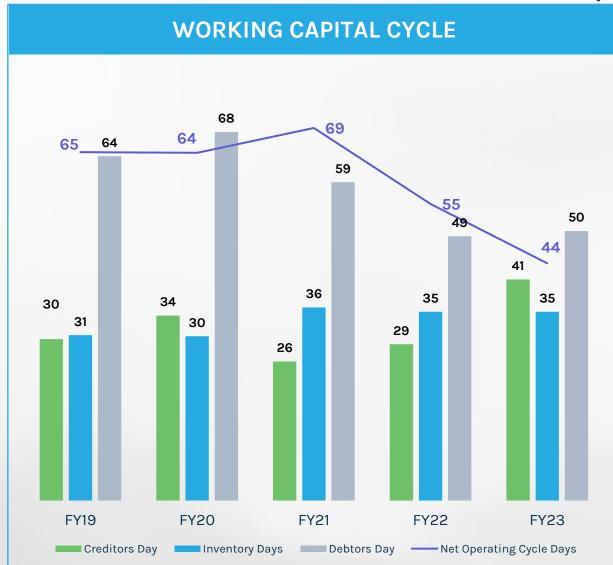
1.21

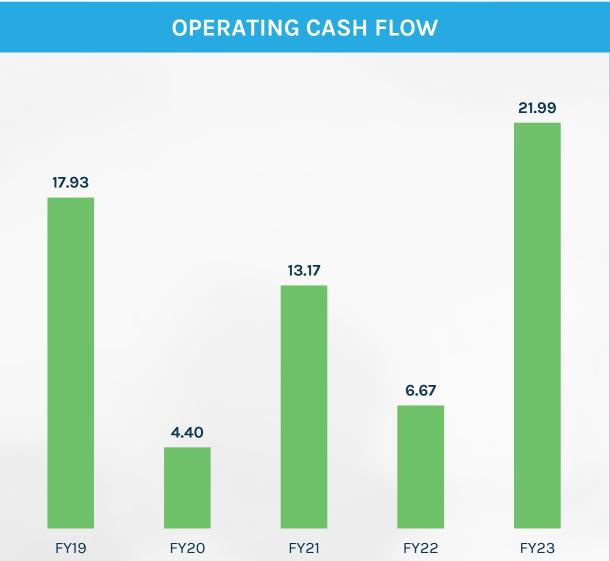
# **Operating Matrix**



In Days





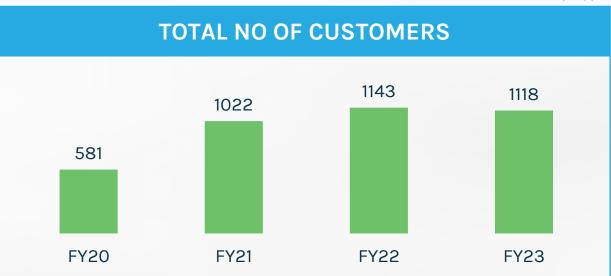


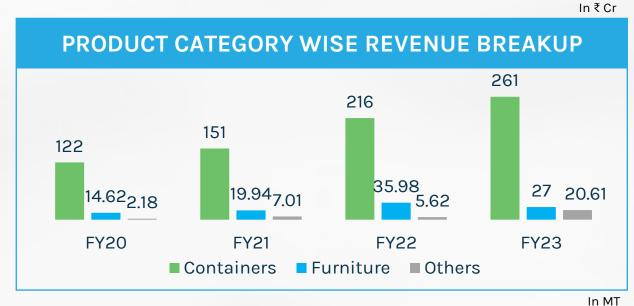
#### **Revenue & Production Matrix**



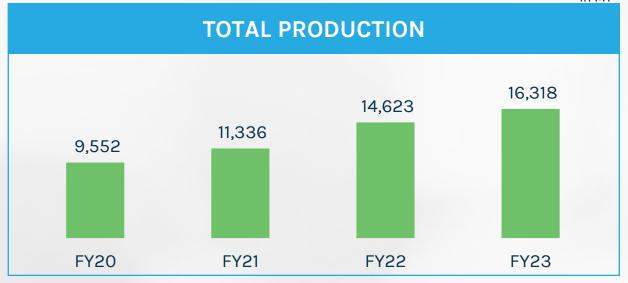
47

In Number











**Appendix** 

#### **Stock Data**



BSE: 540078   ISIN: INE317V01016	As on 12-05-2023		
Share Price (₹)	188.10		
Market Capitalization (₹ Cr)	227.09		
No. of Shares Outstanding (Cr)	1.20		
Face Value (₹)	10.00		
52 week High-Low (INR)	324.00/ 136.45		

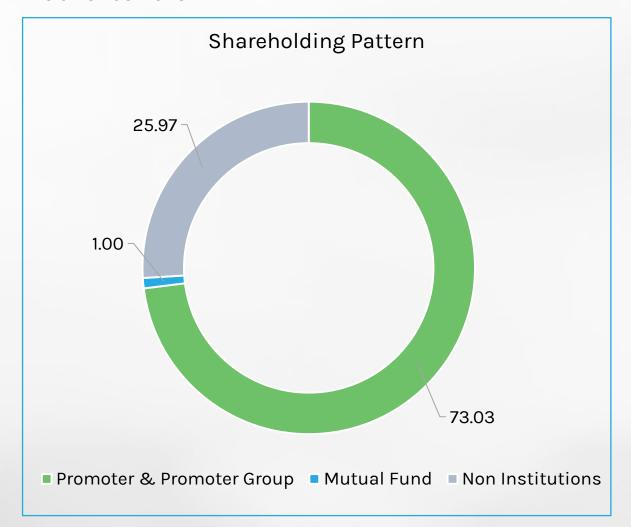
Corporate Actions						
Dividend (₹)	Ex Date	Bonus	Date			
0.50	19 Sep 2017	2:1	28 Jan 2020			
0.50	23 Aug 2018					
0.50	19 Sep 2019					
0.20	01 Sep 2020					
0.20	08 Sep 2021					
0.20	12 Sep 2022					



# **Shareholding Data**



As on 31-03-2023



Marquee Shareholders				
Name of Shareholder	Holding Shares			
Jaya Chandrakant Gogri	4,76,200			
Chandrakant V Gogri	1,98,000			
Mutual Fund	1,21,076			

Source - BSE

#### **Awards & Accolades**





India SME 100 2015 Axis Bank



Best SME of the year 2016 for innovation and invention SME Chamber of India



Excellence in Healthcare SME (Hospital Equipment)
ET Polymers 2018



India 100 SME 2019
Axis Bank jointly with India
SME Forum



Excellence in Healthcare (SME)
ET Polymers 2020



& Healthcare Equipment (SME)
ET Polymers 2022



Excellence in Plastic Industry 2022 AIPMA-AMTEC



# **THANK YOU**

Ms. Ankita Bhanushali MITSU CHEM PLAST LIMITED

329, Gala Complex, 3rd floor Din Dayal Upadhyay Marg, Mulund (W), Mumbai - 400 080.

Phone: +91-22-25920055

Website: www.mitsuchem.com E-mail: investor@mitsuchem.com Mr. Vastupal Shah Kirin Advisors Private Limited

713-B, Lodha Supremus II, Wagle Estate, Thane (W) – 400 604.

Phone: +91 22 4100 2455

**Website:** www.kirinadvisors.com **E-mail:** vastupal@kirinadvisors.com