

NITIN

NITIN SPINNERS LTD.



REF: NSL/SG/2022-23

February 03, 2023

BSE Ltd. PhirozeJeejeebhoy Towers **Dalal Street** Mumbai – 400 001

National Stock Exchange of India Limited Exchange Plaza, BandraKurla Complex Bandra (E), Mumbai – 400 051.

Company Code - 532698

Company ID - NITINSPIN

Sub. : Investors' Presentation on the Financial Results for the Quarter and Nine month ended 31st December, 2022 in pursuant to Regulation 30 of the SEBI (Listing **Obligation and Disclosure Requirements) Regulations, 2015**

Dear Sir/ Madam,

Pursuant to the provisions of Regulation 30 of the SEBI (Listing Obligation and Disclosure Requirements) Regulations 2015, please find attached copy of Investors' Presentation on the Financial Results for Quarter and Nine Month ended 31st December, 2022. The same is also available on the website of the Company www.nitinspinners.com.

This is for your information & records please.

Yours faithfully, For-Nitin Spinners Ltd.

(Sudhir Garg) **Company Secretary & GM (Legal)** M.No. ACS 9684

Encl. as above

CIN. : L17111RJ1992PLC006987 Regd. Office & Plant : 16-17 Km. Stone, Chittor Road, Hamirgarh, Bhilwara (Raj.) 311 025 Tel.: 286110 to113, Fax: 91-1482-286114 & 117 E-mail : nsl@nitinspinners.com, Website : www.nitinspinners.com














Investor Presentation Q3 & 9MFY23



This presentation and the accompanying slides (the "Presentation"), which have been prepared by **Nitin Spinners Limited** (the "Company"), have been prepared solely for information purposes and do not constitute any offer, recommendation or invitation to purchase or subscribe for any securities, and shall not form the basis or be relied on in connection with any contract or binding commitment what so ever. No offering of securities of the Company will be made except by means of a statutory offering document containing detailed information about the Company.

This Presentation has been prepared by the Company based on information and data which the Company considers reliable, but the Company makes no representation or warranty, express or implied, whatsoever, and no reliance shall be placed on, the truth, accuracy, completeness, fairness and reasonableness of the contents of this Presentation. This Presentation may not be all inclusive and may not contain all of the information that you may consider material. Any liability in respect of the contents of, or any omission from, this Presentation is expressly excluded.

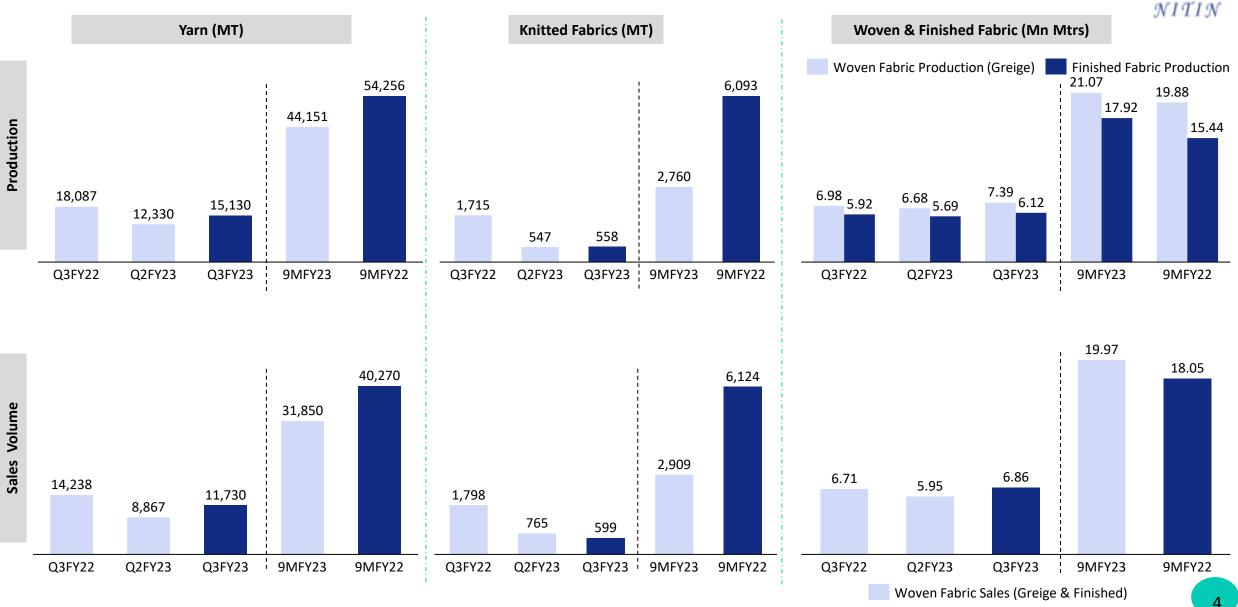
Certain matters discussed in this Presentation may contain statements regarding the Company's market opportunity and business prospects that are individually and collectively forward-looking statements. Such forward-looking statements are not guarantees of future performance and are subject to known and unknown risks, uncertainties and assumptions that are difficult to predict. These risks and uncertainties include, but are not limited to, the performance of the Indian economy and of the economies of various international markets, the performance of the industry in India and world-wide, competition, the company's ability to successfully implement its strategy, the Company's future levels of growth and expansion, technological implementation, changes and advancements, changes in revenue, income or cash flows, the Company's market preferences and its exposure to market risks, as well as other risks. The Company's actual results, levels of activity, performance or achievements could differ materially and adversely from results expressed in or implied by this Presentation. The Company assumes no obligation to update any forward-looking information contained in this Presentation. Any forward-looking statements and projections made by third parties included in this Presentation are not adopted by the Company and the Company is not responsible for such third-party statements and projections.



Q3 & 9MFY23 Financial Performance



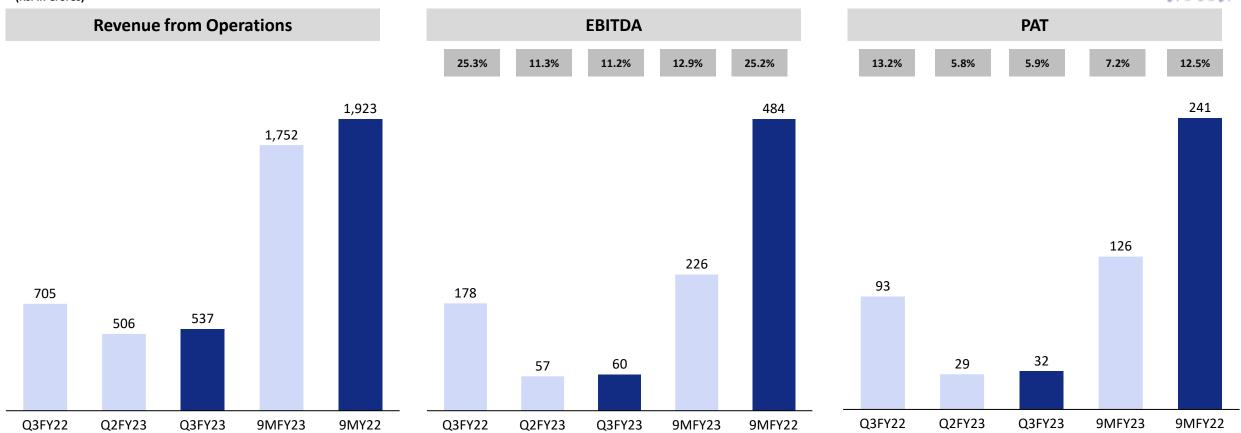
Production and Sales Volumes



Financial Highlights

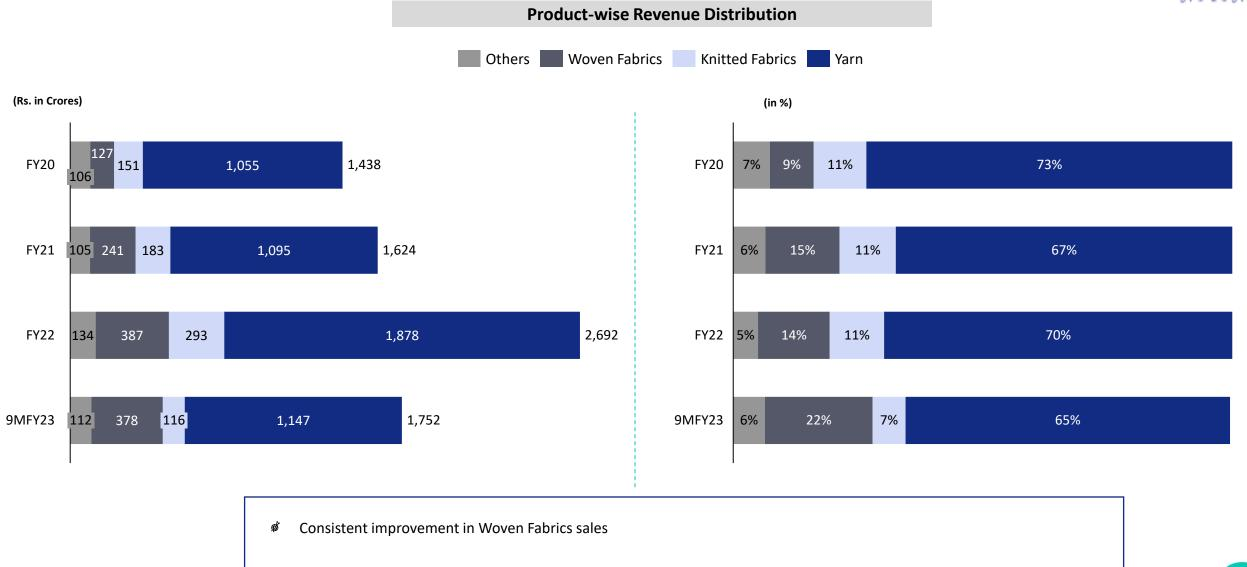


(Rs. in Crores)

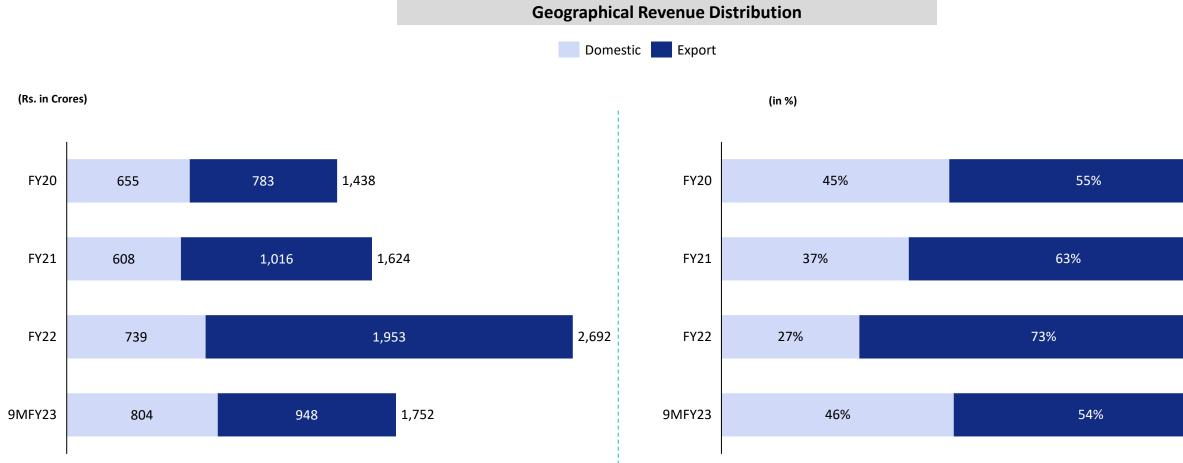


Revenue Break-Up







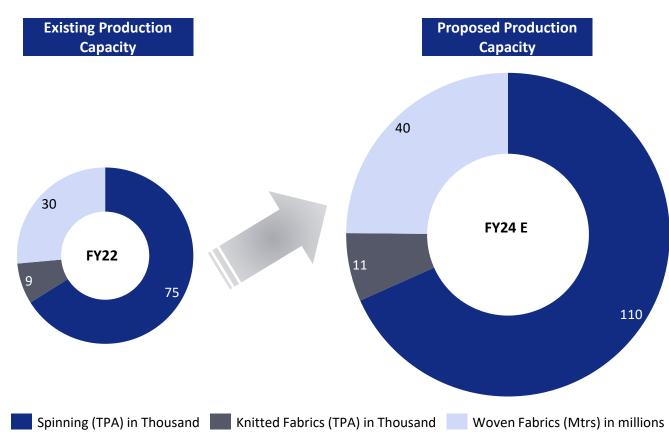




Particulars (Rs. Crores)	Q3FY23	Q3FY22	YoY	Q2FY23	QoQ	9M FY23	9M FY22	YoY
Total Revenue	537.20	704.94	-24%	505.88	6%	1751.91	1923.25	-9%
Cost Materials Consumed	354.95	402.83		343.72		1237.96	1096.06	
Change in Inventories	4.23	-21.43		3.13		-66.50	-74.67	
Total Overheads	359.18	381.40		346.85		1171.46	1021.39	
Gross Margin	178.02	323.54	-45%	159.03	12%	580.45	901.86	-36%
Gross Margin (%)	33.14%	45.90%		31.44%		33.13%	46.89%	
Employee Expenses	34.13	34.83		29.28		98.25	100.28	
Other Expenses	83.76	110.60		72.73		256.10	317.41	
EBITDA	60.13	178.11	-66%	57.02	5%	226.10	484.17	-53%
EBITDA Margin (%)	11.19%	25.27%		11.27%		12.91%	25.17%	
Depreciation	21.83	21.85		21.90		65.51	65.89	
Other Income	0.29	0.44		0.84		1.94	1.32	
EBIT	38.59	156.70	-75%	35.96	7%	162.53	419.60	-61%
EBIT Margin (%)	7.18%	22.23%		7.11%		9.28%	22.89%	
Finance Cost	7.41	13.47		8.53		27.40	41.32	
Profit Before Tax & Exceptional items	31.18	143.23	-78%	27.43	14%	135.13	378.28	-64%
Exceptional items	0.00	0.00		0.00		0.00	-4.54	
Profit Before Tax	31.18	143.23	-78%	27.43	14%	135.13	373.74	-64%
Profit Before Tax%	5.80%	20.32%		5.42%		7.71%	19.43%	
Тах	-0.40	49.97		-1.68		8.86	133.07	
Profit After Tax	31.58	93.26	-66%	29.11	8%	126.27	240.67	-48%
PAT Margin (%)	5.88%	13.23%		5.75%		7.21%	12.51%	
EPS (As per Profit after Tax)	5.62	16.59		5.18		22.46	42.81	
Cash EPS	9.50	20.47		9.07		34.11	54.53	

Pursuing Sustainable Growth

Capacity expansion at a total project cost of ~Rs. 955 crores



Addition of 1.55 lac equivalent spindles thereby increasing total number of equivalent spindlage from ~3.32 lac to ~4.87 lac (Spindles & Rotors) along with additional capacities of knitting and weaving

ΝΙΤΙΝ

On The Path of Growth Capacity expansion across all the segments – Spinning, Knitting, weaving and Finishing

ø

- Strengthen company's market position and widen the product portfolio
- Increase our presence in cotton blended Yarns and fabrics
- Capture the benefit of growing market opportunity in international as well as domestic markets
- Eligible for Interest Subsidy and other benefits under
 - Rajasthan Investment Promotion Scheme (RIPS)
- Benefit of competitive cost advantage and economies of scale
- Expansion plans are progressing as per schedule

Way Forward



TOPLINE GROWTH

Strive to maintain topline growth momentum by optimizing capacity utilisation

VALUE ADDED PRODUCTS

•

Ð

•

Look forward to enhance valueadded products in our portfolio and continue to yield higher profitability

GEOGRAPHICAL EXPANSION

Continue to innovative and explore newer markets across the geographies

DE-BOTTLENECKING FACILITIES

nnn=====

Focus on debottlenecking our existing manufacturing facilities to increase the production base

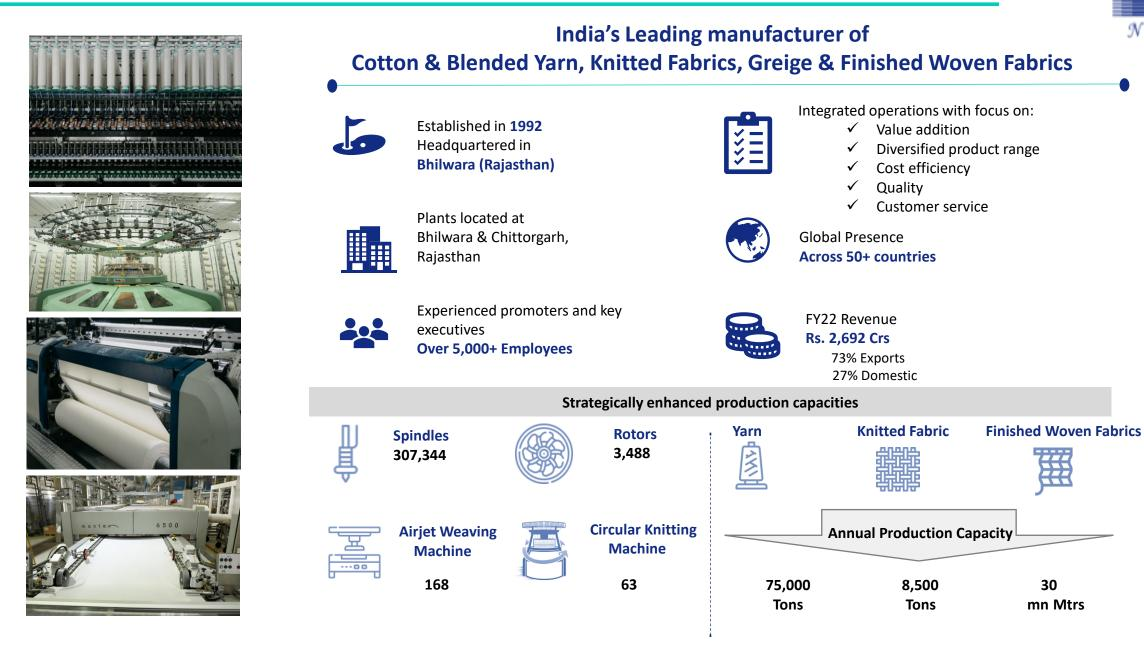


COMPANY OVERVIEW



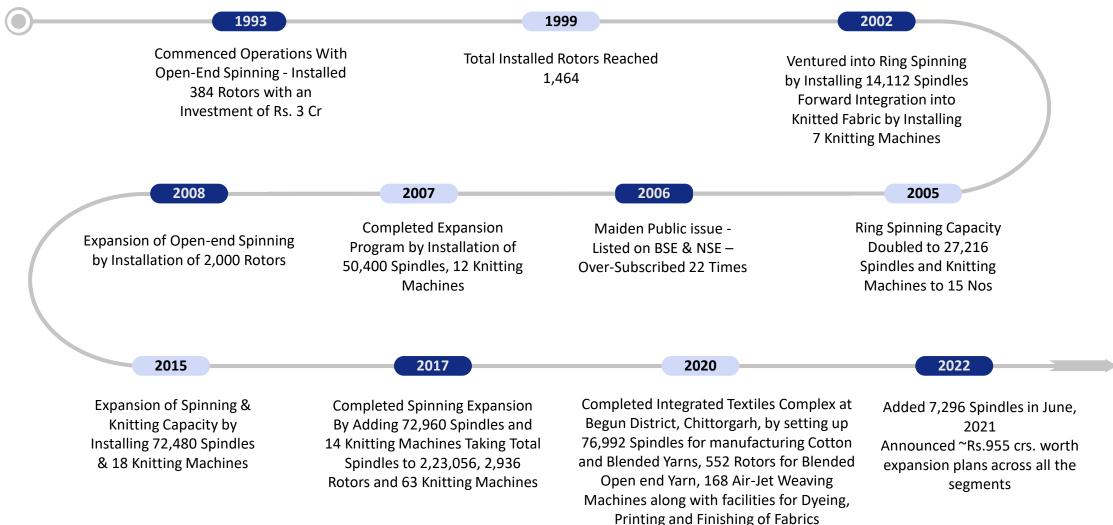
Company Overview





Two Decades And Counting...

NITIN





		J			
Yarn	Knitted Fabric	Finished Woven Fabrics			
Recognized worldwide as the industry leader for spun yarns, we have enhanced the spinning process at every stage of yarn manufacturing process by investing in cutting-edge technology and innovation.	Complete range of Dyed and Printed Fabrics made out of 100% Cotton and Blends for Fashion, Apparel and Workwear industry in different Finishes and Stretchwear				
	Offerings				
 100% cotton and blended Ring spun combed and carded yarns Open end yarns Compact yarns Slub yarns Core spun yarns Multifold yarns Yarns made from Supima Giza, Organic, BCI cotton etc Yarns made from Recycled fibres Count range 6 to 100s 	 Single Jersey Open width with Elastene 3 t fleece Interlock Rib etc 	 100% Cotton, Cotton Spandex Fabrics. Poly/Cotton, Poly/Cotton Spandex Fabrics. RFD, Bleached, Dyed, Print and Yarn Dyed Fabrics with Various Special Finishes like, Teflon, Wrinkle Free Water Repellant, Nano Care, Soil Release, Anti Bacteria Finish, Aero Finish, Bio Polish etc. Various Weaves -Twills, Gabardines, Broken Twill Ripstop, Canvas, Mattie's, Ducks, Plain Tussor, Dobby, Cord ,Ottoman, etc. Health & Eco – Friendly Fabrics made from BCI/Organic Cotton 			
	End-User Applications				
Voven Apparel Knitted Apparel Furnishing Fabrics Denims Terry Towel Medical Fabrics Bed Linen	Inner Wear Comfort Wear Sports Wear	Fashion and Image Wear Hotel Apparel Hotel Apparel			

Fully equipped to add customer value

ø

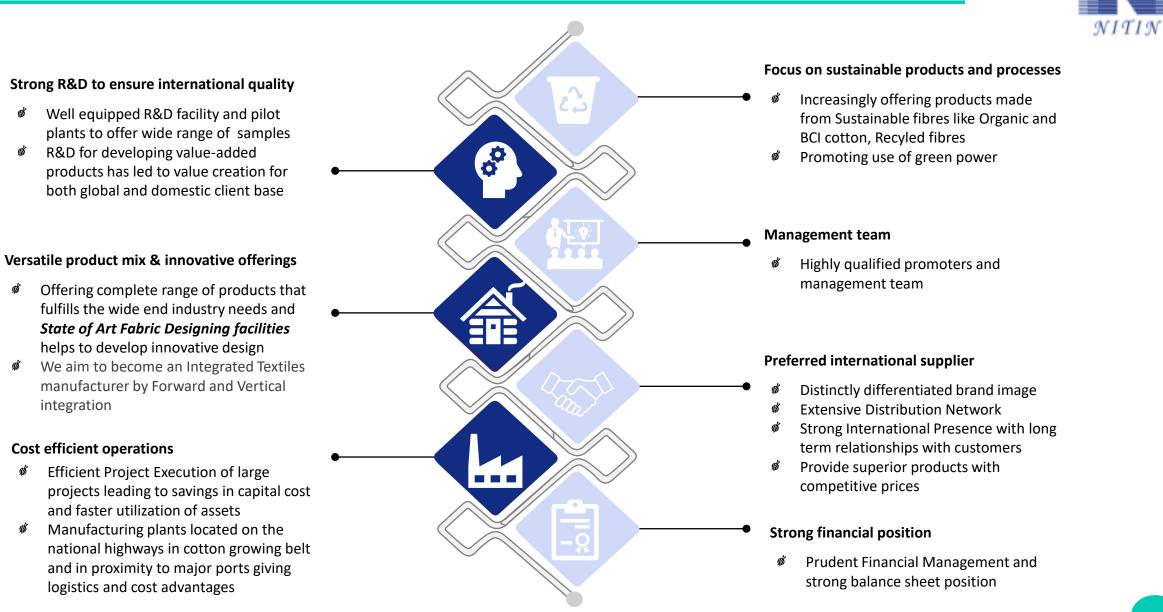
ø

ø

ø

ø

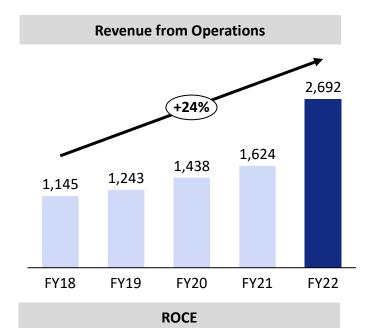
ø

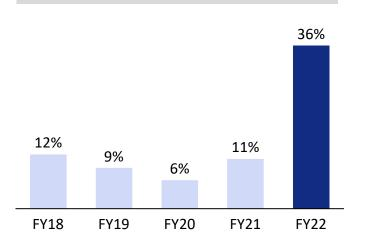


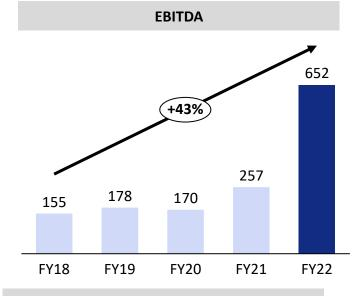
Historical Financial Highlights

NITIN

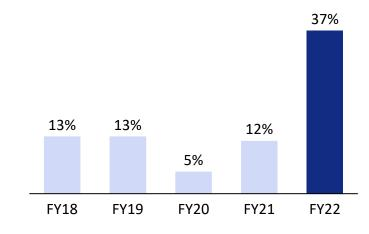
(Rs. in Crores)

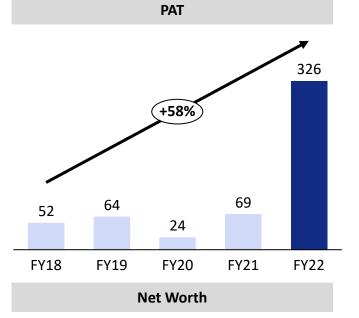


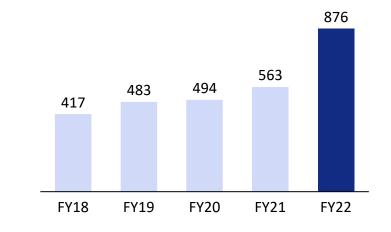




ROE







Accreditations




- The company is having all quality certification as per International Standards
- The company has also been certified by OEKOTex, Global Organic Textile Standard (GOTS) which prescribes standards for the processing of fibres from certified organic agriculture
- The Company is certified with GRS, for use of recycled fibers
- The company has also been authorized to use the SUPIMA trademark, Cotton USA, which also certifies that Company is purchasing, consuming or using yarn or fabric made from America Pima cotton that is grown in the United State of America



CSR & Sustainability Initiatives





- Construction of
 Women hospital in
 Bhilwara
- Installation of Solar
 Rooftop system in
 Hostel Building

Promoting education of differently-abled children, construction of rooms in school Construction of toilets as a part of Swachh Bharat Abhiyan

- Contribution towardsCOVID relief
- Rural development activity by construction of roads drainage system

Contribution to Confederation of Textiles industries (CTI) for cotton development and research

- Installation of energyefficient equipment
- Zero liquid discharge system through reutilization of wastewater
- Installation of Solar power plants









Awards and Recognitions



UJ			
		L .	

Gold Trophy for the highest export performance in Cotton Yarn -Counts 51s & above under Category I for the year 2020-21, 2019-20 and silver plaque for the year 2018-19



Silver Trophy for the second highest export performance in Cotton Yarn - Counts 50s & below under Category III for the year 2019-20 and bronze trophy under category II for the year 2015-16



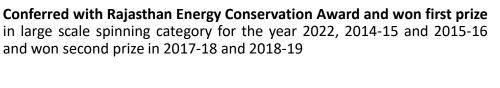
Gold Trophy for the highest export performance in Grey fabrics- under Category II for the year 2020-21



Silver Trophy for Second Highest Exports in the category of Grey Fabrics for the years 2006-07, 2007-08 and 2017-18 and Bronze Trophy for the years 2010-11, 2014-15 and 2015-16.









State Award for "Excellence in Exports" for the years 2007-08, 2010-11, 2013-14 and 2016-17 by the Government of Rajasthan

Other Recognitions





