

BIGBLOC CONSTRUCTION LIMITED

CIN NO.: L45200GJ2015PLC083577

908, 9th Floor, Rajhans Montessa, Dumas Road, Magdalla, Surat-395 007. (Ph.): +91-2463262, 2463263

E-mail: info@nxtbloc.in Visit us: www.nxtbloc.in



Date: 07/05/2024

To,
BSE Limited,
Phiroze Jeejeebhoy Towers,
Dalal Street, Fort,
Mumbai - 400001

Script Code: 540061 ISIN:INE412U01025

Dear Sir/Madam,

To,
National Stock Exchange of India Limited,
Exchange Plaza, C-1, BLOCK G,
Bandra-Kurla Complex, Bandra (E),
Mumbai - 400051
Symbol: BIGBLOC

ISIN: INE412U01025

SUB: Investor Presentation pursuant to Regulation 30 of SEBI (Listing Obligations and Disclosure Requirements) Regulations, 2015

In accordance with Regulation 30 of the SEBI (Listing Obligation and Disclosure Requirements) Regulations, 2015, we are enclosing herewith the Investor Presentation on fourth quarter & year ended financial results as on March 31, 2024 and other business matters.

The above information will also be made available on the website of the Company www.nxtbloc.in.

Kindly take the same on your records.

Thanking you.

Yours Faithfully, **For BIGBLOC CONSTRUCTION LIMITED,**



ALPESH SOMJIBHAI MAKWANA (Company Secretary and Compliance Officer) ACS-46284

Encl: Investor Presentation



At a Glance

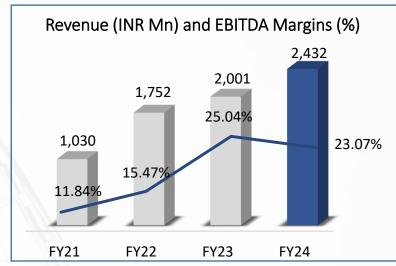


One of the Largest **AAC Blocks** Early entrant in India 4 State-of-the-art Marquee Clientele of **Supply Chain across** Manufacturer in India for manufacturing manufacturing 100+ Realtors with 10,75,000 9 Cities in 4 States **AAC Blocks** facilities CBM p.a. **Only Company** Products sold under 2,000+ under AAC industry to 500+ 1,500+ reputed brand generate Carbon **Projects Executed Team Strength Projects Pipeline NXTBLOC** Credits 3 Year Revenue 3 Year EBITDA **Return on Equity** Return on Capital Net Debt To Equity **CAGR** CAGR **Employed** 28.27% 1.3x 33% 66% 21.38%

Company Overview



- BigBloc Construction Limited is one of the largest manufacturer of AAC (Aerated Autoclave Concrete) block in India and related products manufacturing company, with a total capacity of 10,75,000 m³ p.a. capacity.
- AAC blocks are a superior quality building material which provide unparalleled blend of strength, light weight, thermal insulation, sound proof, unsurpassed fire resistance and highly proficient building capability. AAC is a natural and non-toxic construction material, saves energy, and are eco-friendly.
- These AAC Blocks of the company are marketed in the Brand name of NXTBLOC, which is a green Product for Construction Industry.
- BigBloc aims to become an unparalleled name in the industry; manufacturing quality building materials that focus on sustainability. It also hopes to aid the construction and infrastructure industry in adopting green and sustainable practices for a better future.
- BigBloc has four state-of-the-art manufacturing units located at Vapi and Ahmedabad, Gujarat, and Palghar, Maharashtra, making it the one of the largest AAC manufacturer in India. However, with the ongoing capacity expansion plans, the company will catapult to become the largest AAC manufacturer in India by FY25.





Indigenous Brands

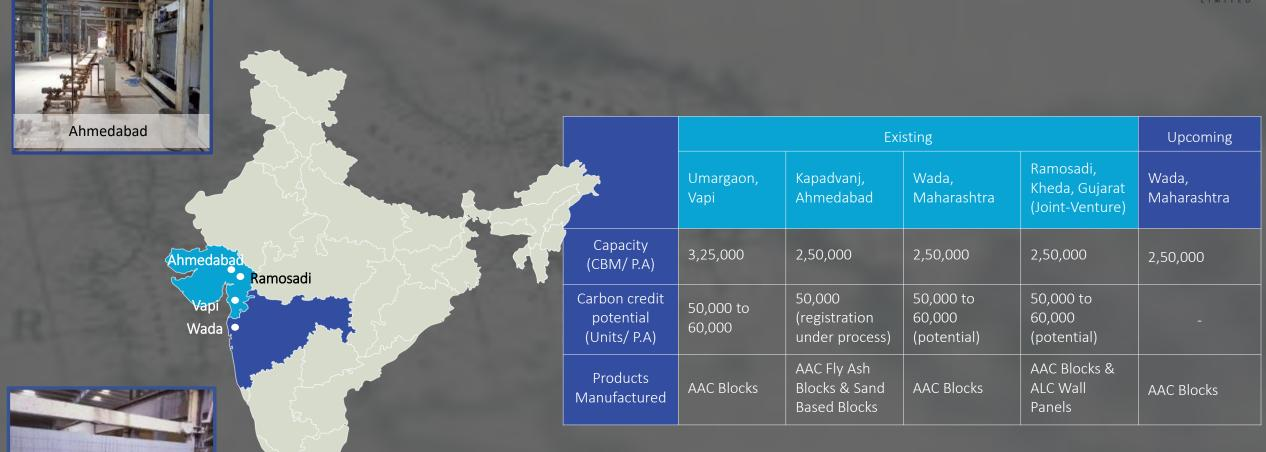




Manufacturing Prowess

Vapi





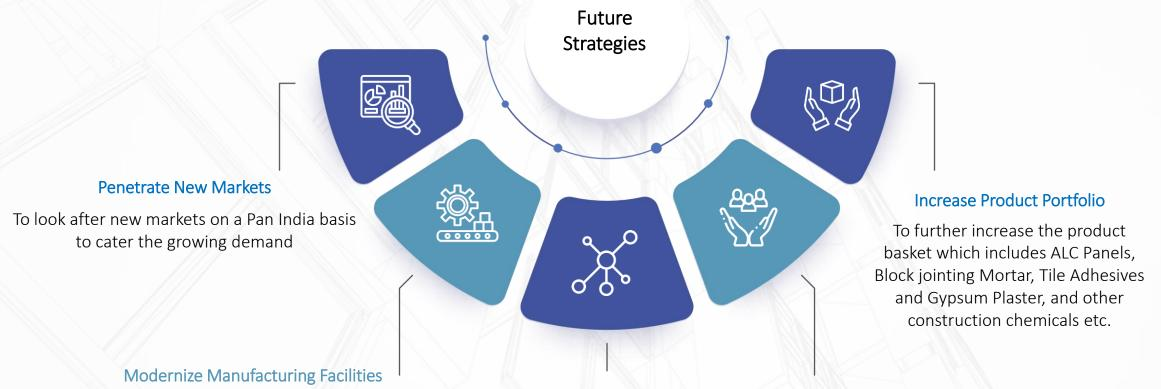
Marquee Clientele across Residential, Commercial & Hospitality





Future Growth Strategies





- Overhaul manufacturing facilities at Ahmedabad and Umargaon Plant
- Strategic tie-up with SCG International brings in the required technological expertise at our new plant in Gujarat

Expanding networks

To organize dealer meets for generating better product awareness and expanding our dealer network

Expand Customer Base

Enhance customer base in Western India, where Bigbloc leverages significant customer Relationships



Consolidated Financial Highlights



Q4-FY24 Financial Performance

Revenue from Operations INR 680 Mn	EBITDA INR 126 Mn	EBITDA Margin 18.53%
PAT	PAT Margin	Diluted EPS
INR 86 Mn	12.65%	INR 1.22

FY24 Financial Performance

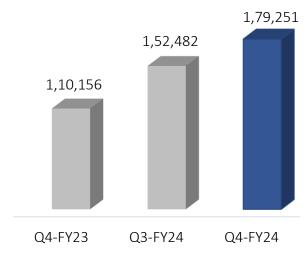
Revenue from Operations INR 2,432 Mn	EBITDA INR 561 Mn	EBITDA Margin 23.07%
PAT	PAT Margin	Diluted EPS
INR 307 Mn	12.62%	INR 4.36

Key Operational Highlights and Management Commentary

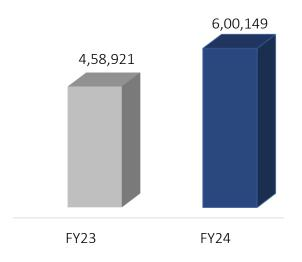


- In FY24, The company completed solar installation of 450 KW at Umargaon plant and has initiated to install a rooftop solar power project of 625 KW at the Wada plant
- The Wada plant has also received the Eligibility Certificate for Subsidy and has applied for registration of carbon credits at VEERA
- Wada plant has initiated capacity expansion from 2,50,000 CBM to 5,00,000 CBM of AAC blocks; post expansion it will be the largest capacity plant in India
- Siam Cement Bigbloc Construction Technologies Private Limited having its plant located at Kapadvanj, a Greenfield Project for AAC Blocks and ALC Panels with a capacity of 2,50,000 CBM, has started production with effect from 30th March, 2024

Quarterly Sales Volumes (CBM)



Yearly Sales Volumes (CBM)



Quarterly Consolidated Income Statement



Particulars (INR in Mn)	Q4-FY24	Q3-FY24	Q-o-Q	Q4-FY23	Y-o-Y
Revenue from Operations	680	615	11%	465	46%
Operating Expenses	554	453	22%	359	54%
EBITDA	126	162	(22)%	106	19%
EBITDA Margins (%)	18.53%	26.34%	(781) Bps	22.80%	(427) Bps
Depreciation	27	27	0%	16	69%
Finance Cost	24	21	14%	13	85%
Other Income	38	0	NA	7	NA
PBT	113	114	(1)%	84	35%
Taxes	27	28	(4)%	28	(4)%
PAT	86	86	0%	56	54%
PAT Margins (%)	12.65%	13.98%	(133) Bps	12.04%	61 Bps
Earnings Per Share (EPS)	1.22	1.22	0%	0.79	54%

FY24 Consolidated Income Statement



Particulars (INR in Mn)	FY24	FY23	Y-o-Y
Revenue from Operations	2,432	2,001	22%
Operating Expenses	1,871	1,500	25%
EBITDA	561	501	12%
EBITDA Margins (%)	23.07%	25.04%	(197) Bps
Depreciation	103	61	69%
Finance Cost	88	42	NA
Other Income	41	8	NA
PBT	411	406	1%
Taxes	104	105	(1)%
PAT	307	301	2%
PAT Margins (%)	12.62%	15.04%	(242) Bps
Earnings Per Share (EPS)	4.36	4.28	2%

Historical Consolidated Income Statement



Particulars (INR in Mn)	FY21	FY22	FY23	FY24
Revenue from Operations	1,030	1,752	2,001	2,432
Operating Expenses	908	1,481	1,500	1,871
EBITDA	122	271	501	561
EBITDA Margins (%)	11.84%	15.47%	25.04%	23.07%
Depreciation	52	59	61	103
Finance Cost	44	37	42	88
Other Income	1	6	8	41
PBT	27	181	406	411
Taxes	2	20	105	104
PAT	25	161	301	307
PAT Margins (%)	2.43%	9.19%	15.04%	12.62%
Earnings Per Share (EPS)	0.35	2.27	4.28	4.36

Historical Consolidated Balance Sheet



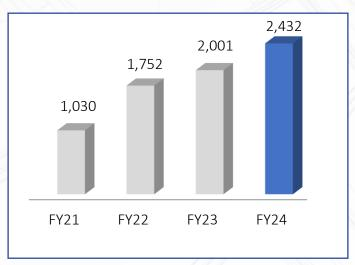
13

Particulars (INR Mn)	FY22	FY23	FY24	Particulars (INR Mn)	FY22	FY23	ĺ
EQUITY AND LIABILITIES				ASSETS			
a) Equity Share Capital	142	142	142	Non-Current Assets			
b) Other Equity	328	612	899	a) Property, Plant and Equipment	647	806	
c) Non-Controlling Interest	-	17	45	b) Capital WIP	-	410	
Shareholders Fund	470	771	1,086	c) Goodwill	54	54	
				d) Other Intangible Assets	0	2	
Non-Current Liabilities				e) Investments	4	4	
a) Long-term Borrowings	301	645	1,007	f) Other Financial Assets	5	10	
b) Deferred tax liabilities (net)	27	31	38	g) Other Non-current Assets	1	21	
c) Other long term liabilities	1	7	10	Total non-current assets	711	1,307	
Total Non-current Liabilities	329	683	1,055			,	
				Current Assets			
Current Liabilities				a)Inventories	63	110	
a) Short-term Borrowings	125	228	418	b) Trade Receivables	263	311	
b) Trade payables	162	179	238	c) Cash & Bank Balances	3	17	
c) Other financial liabilities	1	1	2				
d) Other current liabilities	32	31	42	d) Loans	15	99	
e) Current tax liabilities	21	98	95	e) Other Current Assets	85	147	
Total Current Liabilities	341	537	795	Total Current Assets	429	684	
Total Equity and Liabilities	1,140	1,991	2,936	Total Assets	1,140	1,991	2

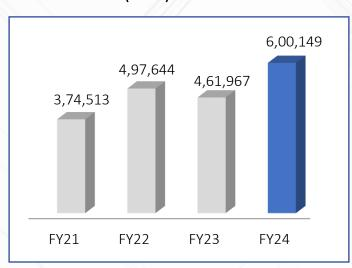
Historical Consolidated Financial Performance



Revenue (INR Mn)



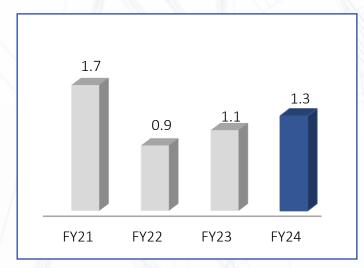
Sales Volumes (CBM)



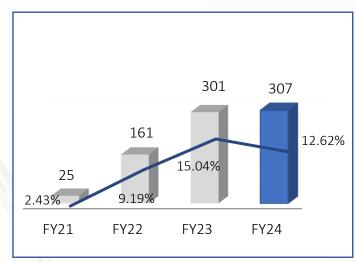
EBITDA (INR Mn) & EBITDA Margins (%)



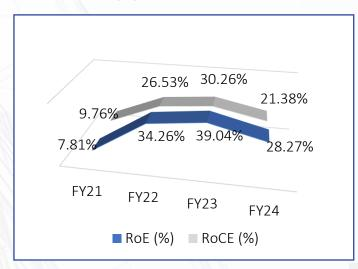
Net Debt to Equity (x)



PAT (INR Mn) & PAT Margins (%)

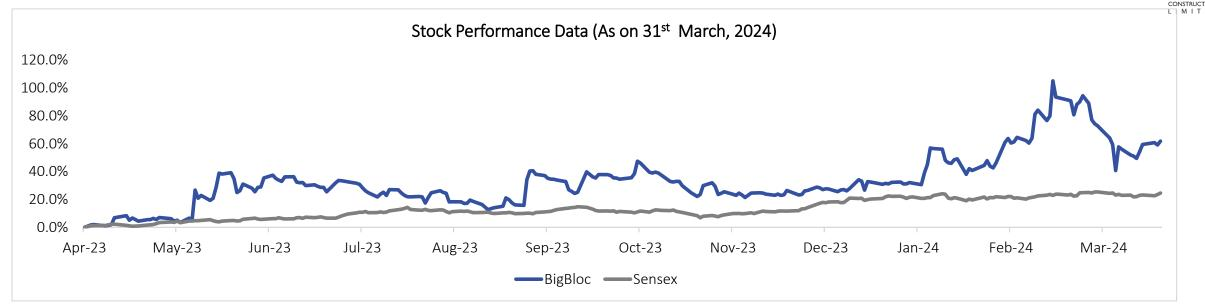


RoE & RoCE (%)

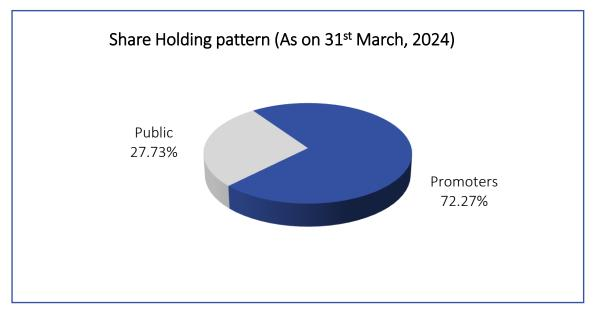


Capital Market Information





Price Data (As on 31st March, 2024)	
Face Value	2.0
CMP	200.6
52 Week H/L	265.9 / 122.9
Market Cap (INR Mn)	14,196.5
No. of Share outstanding (Mn)	70.8
Avg. Trading Volume ('000)	242.9
Avg. Net Turnover (INR Mn)	48.8



Disclaimer



BigBloc Construction Limited

No representation or warranty, express or implied, is made as to, and no reliance should be placed on, the fairness, accuracy, completeness or correctness of the information or opinions contained in this presentation. Such information and opinions are in all events not current after the date of this presentation. Certain statements made in this presentation may not be based on historical information or facts and may be "forward looking statements" based on the currently held beliefs and assumptions of the management of BigBloc Construction Limited ("BigBloc"), which are expressed in good faith and in their opinion reasonable, including those relating to the Company's general business plans and strategy, its future financial condition and growth prospects and future developments in its industry and its competitive and regulatory environment.

Forward-looking statements involve known and unknown risks, uncertainties and other factors, which may cause the actual results, financial condition, performance or achievements of the Company or industry results to differ materially from the results, financial condition, performance or achievements expressed or implied by such forward-looking statements, including future changes or developments in the Company's business, its competitive environment and political, economic, legal and social conditions. Further, past performance is not necessarily indicative of future results. Given these risks, uncertainties and other factors, viewers of this presentation are cautioned not to place undue reliance on these forward-looking statements. The Company disclaims any obligation to update these forward-looking statements to reflect future events or developments.

This presentation is for general information purposes only, without regard to any specific objectives, financial situations or informational needs of any particular person. This presentation does not constitute an offer or invitation to purchase or subscribe for any securities in any jurisdiction, including the United States. No part of it should form the basis of or be relied upon in connection with any investment decision or any contract or commitment to purchase or subscribe for any securities. None of our securities may be offered or sold in the United States, without registration under the U.S. Securities Act of 1933, as amended, or pursuant to an exemption from registration there from.

This presentation is confidential and may not be copied or disseminated, in whole or in part, and in any manner.

Valorem Advisors Disclaimer:

Valorem Advisors is an Independent Investor Relations Management Service company. This Presentation has been prepared by Valorem Advisors based on information and data which the Company considers reliable, but Valorem Advisors and the Company makes no representation or warranty, express or implied, whatsoever, and no reliance shall be placed on, the truth, accuracy, completeness, fairness and reasonableness of the contents of this Presentation. This Presentation may not be all inclusive and may not contain all of the information that you may consider material. Any liability in respect of the contents of, or any omission from, this Presentation is expressly excluded.

Valorem Advisors also hereby certifies that the directors or employees of Valorem Advisors do not own any stock in personal or company capacity of the Company under review.



For further details please contact our Investor Relations Representatives:

VALOREM ADVISORS Mr. Anuj Sonpal

Tel: +91-22-49039500

Email: bigbloc@valoremadvisors.com

