



STEELCAST LIMITED

REGD. OFFICE RUVAPARI ROAD & WORKS BHAVNAGAR, GU

BHAVNAGAR, GUJARAT INDIA 364 005

PHONE FAX E-MAIL WEBSITE CIN (91) (278) 251 9062 (91) (278) 251 9831 info@steelcast.net www.steelcast.net L27310GJ1972PLC002033

AC/2079 23.05.2023

The Secretary, BSE Limited, Phiroze Jeejeebhoy Towers, Dalal Street, MUMBAI - 400 001

Scrip Code: 513517

National Stock Exchange of India Limited, Exchange Plaza, 5th Floor, Plot No.C/1, G Block, Bandra-Kurla Complex, Bandra (E), Mumbai - 400 051

Scrip Symbol: STEELCAS

Dear Sir/Madam,

Subject: Submission of Investor Presentation under Regulation 30 of the SEBI (Listing obligations and Disclosure Requirements) Regulations, 2015.

In accordance with Regulation 30 read with Schedule III of SEBI (Listing Obligations and Disclosure Requirements) Regulations, 2015, please find the Investor Presentation for the Quarter and year ended 31st March, 2023 (Q4 & FY23) as an attachment. This is for the general information of the investors and public at large. This Investor Presentation may also be accessed on the website of the company at www.steelcast.net

We request you to take the same on record and disseminate on your respective websites.

Thanking you,

For STEELCAST LIMITED,

(Umesh V Bhatt)
COMPANY SECRETARY

L:\AC\2079\COMPLIANCES\SECRETARIAL\NSE and BSE Announcements\Presentation\2023.05.24\Covering Letter.docx



Safe Harbor



This presentation has been prepared by and is the sole responsibility of **Steelcast Limited (the "Company")**. By accessing this presentation, you are agreeing to be bound by the trailing restrictions.

This presentation does not constitute or form part of any offer or invitation or inducement to sell or issue, or any solicitation of any offer or recommendation to purchase or subscribe for, any securities of the Company, nor shall it or any part of it or the fact of its distribution form the basis of, or be relied on in connection with, any contract or commitment thereof. In particular, this presentation is not intended to be a prospectus or offer document under the applicable laws of any jurisdiction, including India. No representation or warranty, express or implied, is made as to, and no reliance should be placed on, the fairness, accuracy, completeness or correctness of the information or opinions contained in this presentation. Such information and opinions are in all events not current after the date of this presentation. There is no obligation to update, modify or amend this communication or to otherwise notify the recipient if the information, opinion, projection, forecast or estimate set forth herein, changes or subsequently becomes inaccurate.

Certain statements contained in this presentation that are not statements of historical fact constitute "forward-looking statements." You can generally identify forward-looking statements by terminology such as "aim", "anticipate", "believe", "continue", "could", "estimate", "expect", "intend", "may", "objective", "goal", "plan", "potential", "project", "pursue", "shall", "should", "will", "would", or other words or phrases of similar import. These forward-looking statements involve known and unknown risks, uncertainties, assumptions and other factors that may cause the Company's actual results, performance or achievements to be materially different from any future results, performance or achievements expressed or implied by such forward-looking statements or other projections. Important factors that could cause actual results, performance or achievements to differ materially include, among others: (a) our ability to successfully implement our strategy, (b) our growth and expansion plans, (c) changes in regulatory norms applicable to the Company, (d) technological changes, (e) investment income, (f) cash flow projections, and (g) other risks.

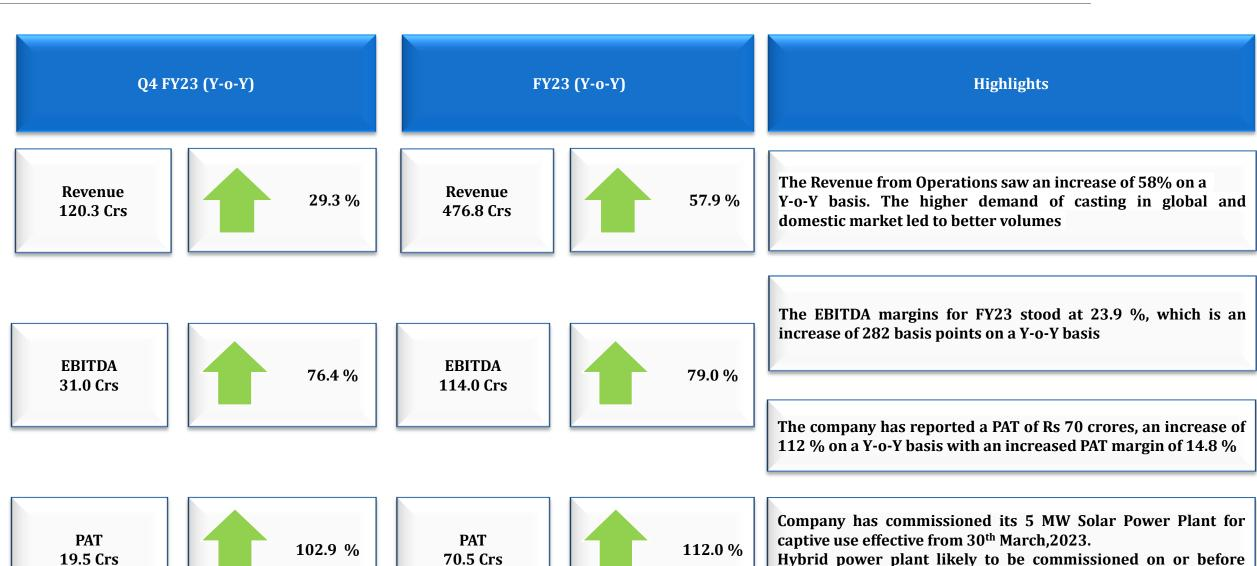
This presentation is for general information purposes only, without regard to any specific objectives, financial situations or informational needs of any particular person. The Company may alter, modify or otherwise change in any manner the content of this presentation, without obligation to notify any person of such change or changes.



Q4 & FY23
Financial
Performance

Q4 & FY23 Performance Highlights





30th June, 2023.

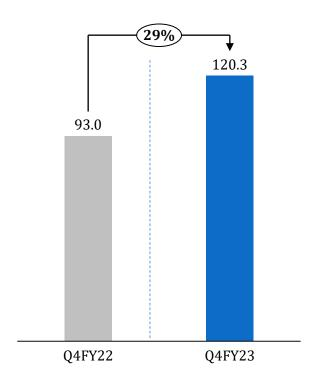
Q4FY23 Consolidated Key Highlights

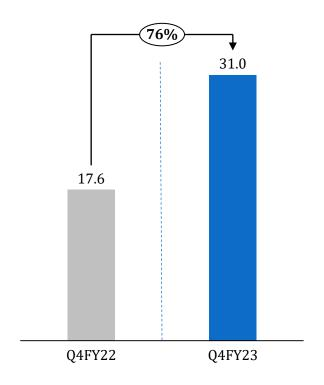


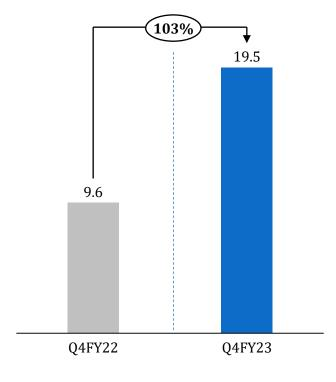
Revenue (Rs. in Crs)

EBIDTA (Rs. in Crs)

PAT (Rs. in Crs)

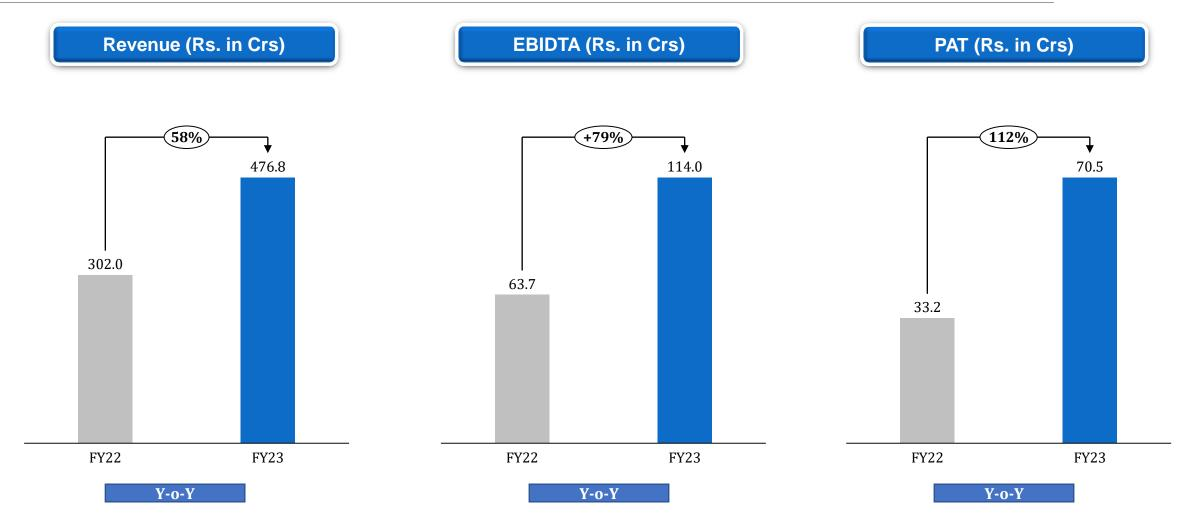






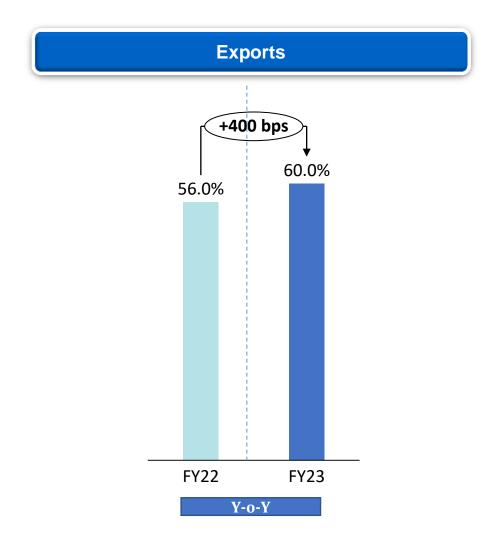
FY23 Consolidated Key Highlights

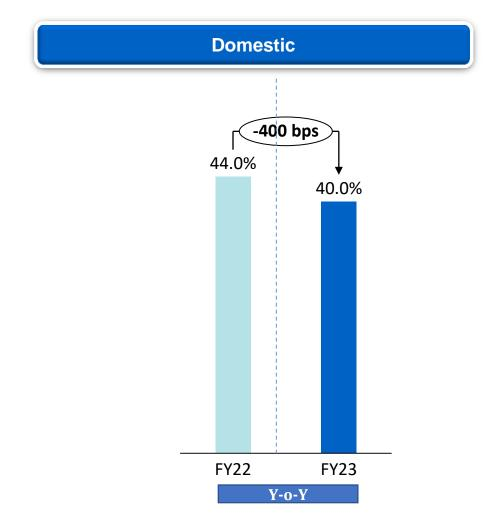




Geographical Revenue growth (Y-o-Y)



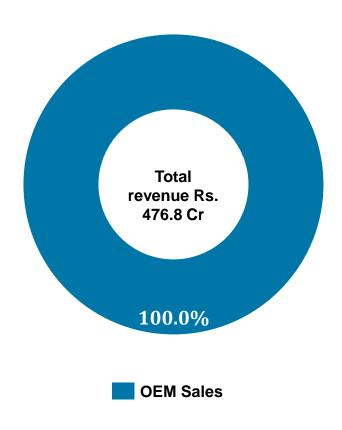




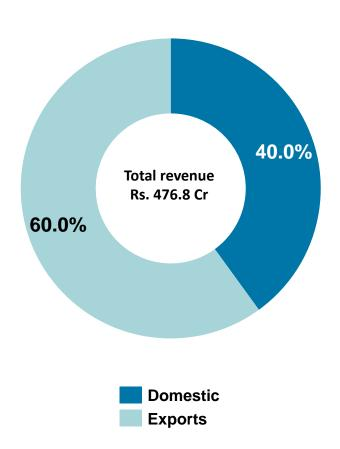
Revenue Breakup (FY23)



Segment-wise Revenue (%)



Geography-wise Revenue (%)



Quarterly Profit & Loss Statement



Particulars (Rs.Crs)	Q4 FY23	Q4 FY22	Y-o-Y	Q3FY23	Q-o-Q	FY23	FY22	Y-o-Y
Revenue from Operations	120.3	93.0	29.0%	119.7	0.5%	476.8	302.0	57.9%
Cost of Materials consumed	29.4	26.8		33.9		121.4	95.0	
Changes in Inventories of finished goods & work in progress	0.5	-2.7		-1.9		11.9	-26.9	
Manufacturing Expense	12.1	11.5		10.9		45.3	34.4	
Power, Fuel & Water Charges	15.9	15.0		16.8		65.2	49.5	
Consumption of Stores & Spares	18.4	14.1		15.2		64.9	48.5	
Total Raw Material	76.2	64.7		74.9		308.6	200.5	
Value Addition	44.1	28.3	55.9%	44.8	-1.6%	168.2	101.6	65.6%
Employee Expenses	9.9	7.6		9.4		37.0	28.4	
Other Expenses	3.2	3.1		4.8		17.2	9.5	
EBITDA	31.0	17.6	76.4%	30.7	1.0%	114.0	63.7	79.0%
EBITDA %	25.7%	18.9%		25.6%		23.9%	21.1%	
Depreciation and Amortisation Expense	4.4	4.3		4.4		18.1	17.7	
Finance Costs	0.4	0.4		0.5		2.4	1.6	
Other Income	0.1	0.1		0.1		1.1	0.3	
PBT	26.2	13.0	101.6%	25.8	1.8%	94.5	44.7	111.3%
PBT Margin	21.8%	14.0%		21.5%		19.8%	14.8%	
Exceptional items	0.0	0.0		0.0		0.0	0.0	
Tax Expenses	6.7	3.4		6.5		24.0	11.5	
PAT	19.5	9.6	102.9%	19.3	1.4%	70.5	33.3	112.0%
PAT %	16.2%	10.4%		16.1%		14.8%	11.0%	
EPS (₹)	9.6	4.8		9.5		34.8	16.4	

Profit & Loss Statement



Particulars (Rs.Crs)	FY23	FY22	FY21	FY20	FY19
Revenue from Operations	476.8	302.0	157.7	200.6	317.9
Cost of Materials consumed	121.4	95.0	36.3	46.3	73.7
Changes in Inventories of finished goods & work in progress	11.9	-26.9	-2.3	0.4	14.3
Total Raw Material	133.2	68.0	34.0	46.7	88.0
Value Addition	343.6	234.0	123.7	153.9	229.9
Employee Expenses	37.0	28.4	19.9	22.8	25.8
Other Expenses	192.6	142.0	72.4	93.8	145.4
EBITDA	114.0	63.7	31.4	37.3	58.7
EBITDA %	23.9%	21.1%	19.9%	18.6%	18.5%
Other Income	1.1	0.3	1.5	0.5	1.4
Depreciation	18.1	17.7	13.8	16.0	15.7
EBIT	96.9	46.3	19.1	21.8	44.4
Finance Cost	2.4	1.6	3.6	4.7	9.4
Profit Before Tax	94.5	44.7	15.5	17.1	35.0
Tax	24.0	11.5	3.6	9.1	10.1
Profit After Tax	70.5	33.3	11.9	8.0	24.9
PAT Margin (%)	14.8%	11.0%	7.5%	4.0%	7.8%
EPS (As per Profit after Tax)	34.8	16.4	5.9	3.9	12.3

Balance Sheet – Assets (1/2)



Assets (Rs.Crs)	Mar-23	Mar-22	Mar-21	Mar-20	Mar-19
Non - Current Assets					
Property, plant and equipment	141.5	108.7	97.1	105.1	114.5
Capital work-in-progress	0.1	5.0	0.8	0.0	0.4
Intangible Assets	0.4	0.7	1.1	1.7	2.3
Financial Assets					
(i) Investments	4.5	0.1	0.1	0.1	0.1
(ii) Loans	0.5	0.0	0.0	0.1	0.2
(iii) Other Financial Assets	0.0	0.0	0.0	0.0	0.0
Non-Current Tax Assets	0.0	0.0	0.0	1.9	1.2
Other Non - Current Assets	10.2	11.0	10.4	10.1	4.7
Total Non - Current Assets	157.3	125.5	109.6	119.0	123.4
Current Assets					
Inventories	50.9	61.6	25.6	23.0	24.0
Financial Assets					
Investments	5.0	0.0	0.0	0.0	0.0
(i) Trade Receivables	77.5	75.2	51.4	28.3	56.6
(ii) Cash and cash equivalents	0.3	0.1	0.1	0.3	3.6
(iii) Bank balances other than (ii) above	3.2	2.0	1.4	1.4	2.8
(iv) Loans	1.5	0.4	0.1	15.1	0.1
(v) Other Financial Assets	0.0	0.0	0.0	0.2	0.1
Other Current Assets	9.4	11.5	4.1	9.9	11.6
Income Tax Assets (Net)	-				
Total Current Assets	147.7	150.6	82.7	78.3	98.8
Total Assets	305.0	276.0	192.3	197.3	222.2

Balance Sheet – Liabilities (1/2)



Liabilities (Rs.Crs)	Mar-23	Mar-22	Mar-21	Mar-20	Mar-19
Equity					
Equity Share Capital	10.1	10.1	10.1	10.1	10.1
Other Equity	205.1	146.4	118.7	107.8	104.8
Total Equity	215.2	156.6	128.8	117.9	115.0
Liabilities					
Non-Current Liabilities					
Financial Liabilities					
(1) Borrowings	0.0	0.0	8.8	12.5	27.6
Provisions	1.3	1.1	1.3	1.1	1.0
Deferred Tax Liabilities, (net)	6.9	6.7	8.4	10.2	4.2
Other Non Current Liabilities	0.0	0.0	2.0	4.6	4.5
Total Non - Current Liabilities	8.2	7.8	20.5	28.3	37.2
Current Liabilities					
Financial Liabilities					
(i) Borrowings	23.6	62.8	14.3	17.2	24.5
(ii) Trade Payables					
Total outstanding dues of creditors other than micro enterprises & small enterprises	41.1	35.7	14.0	10.4	16.2
(iii) Other Financial Liabilities	14.4	10.7	7.9	19.8	21.8
Provisions	1.1	1.1	0.9	0.9	0.7
Other Current Liabilities	1.3	1.4	5.8	2.6	6.8
Total Current Liabilities	81.6	111.7	43.0	51.1	70.0
Total Equity and Liabilities	305.0	276.0	192.3	197.3	222.2

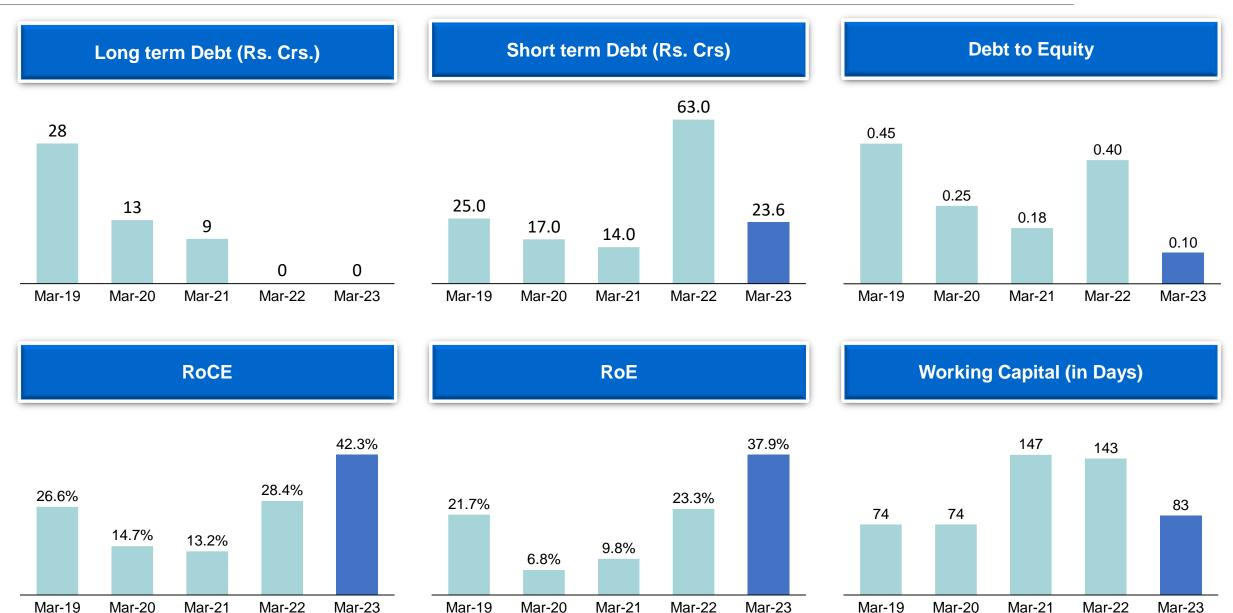
Cash Flow Statement



Cash Flow Statement (Rs. Crs)	FY23	FY22	FY21	FY20	FY19
Profit before Tax	94.5	44.7	15.6	17.0	19.0
Adjustment for Non-Operating Items	-19.4	18.7	16.2	20.4	22.1
Operating Profit before Working Capital Changes	114.0	63.4	31.8	37.4	41.1
Changes in Working Capital	17.4	-50.6	0.9	6.7	-26.5
Cash Generated from Operations	131.3	12.9	32.8	44.1	14.6
Less: Direct Taxes paid	-23.7	13.0	3.5	9.7	1.5
Net Cash from Operating Activities	107.7	-0.1	29.3	34.4	13.2
Cash Flow from Investing Activities	-54.2	-32.7	-3.5	-5.8	-12.9
Cash Flow from Financing Activities	-53.3	32.8	-13.8	-24.6	-21.6
Net increase/ (decrease) in Cash & Cash equivalent	0.1	0.1	12.0	4.0	-21.3
Cash and Cash equivalents at the beginning of the year	0.1	0.1	-16.9	-20.9	-48.6
Effect of exchange rate changes on Cash & Cash Equivalent	0.0	0.0	0.0	0.0	0.0
Cash and cash equivalents at the end of the year	0.3	0.1	-4.9	-16.9	-70.0

Balance Sheet Ratios







Company Overview

Diversified Business Model catering to Varied OEMs in **Different Industries**



Existing Segments*







Mining



Mineral Processing Industry



Electro Locomotive



Steel Plants



Cement



Construction

16

Diversified Business Model catering to Varied OEMs in Different Industries Continued (Future Growth Drivers)



Foray into New Segments*



Railways



Ground Engaging Tools (GETs)



Defence

17

Presence across the Globe





"Two-Star Export House Status holder"

Expected to increase the presence in 15+ countries in the next 1 to 2 years

Experienced Board of Directors





Mr. Chetan M. Tamboli, Managing Director & CEO

- Aged 63 years, a third-generation entrepreneur, is a commerce graduate armed with an MBA Finance from USA
- Serving as a CEO since 2003 with total experience of more than 32 years. Looks after strategy, policy making and overall management
- Served as the Chairman Board of Governors, Government Engineering College, Bhavnagar, Gujarat since 2014

Mr. Rushil C Tamboli (Whole Time Director)

- Aged 33 years, is an Engineering graduate with Industrial Engineering (I.E.)
- Heading various departments and contributed to improve fuel efficiency of heat treatment operations, developing new parts, achieving improvement in Man hours per ton

Mr. Hemant D Dholakia (Independent Non- Executive Director)

- Aged 58 years, he has completed his master's degree in Marketing and Finance from University of Scranton, USA and has experience in manufacturing industries more than 38 Years. He is the Managing Director at Goran Pharma Pvt. Ltd.
- Director at Hansrx Pvt. Ltd. & Partner at Parag Perfumes, Sihor, Bhavnagar, Gujarat

Mrs. Vidhi S Merchant (Non-Executive Non-Independent Director)

- Aged 31 years, is a Master of Arts & Master of Education (Psychology)
- Heading Human Resource department of the Company
- She is having experience as career counselor in India and overseas and is involved in various Corporate Social Responsibility (CSR) activities

Mr. Apurva R Shah (Independent Non- Executive Director)

- Aged 53 years, he has received his undergraduate degree from London School of Economics and Political Sciences and has an experience of more than 15 years.
- He is an Independent Director at GRP Limited, Acrysil Limited, Florican Chemicals and Resins Private Limited

Mrs. Aarushi M Ganatra (Independent Non-Executive Director)

- Aged 64 years, is a graduate in Commerce
- She also heads a consultancy firm to advise in business, finance & investments
- Has worked for over 3 decades at various levels in the field of Statutory audits, internal audits and human resource training.

Mr. T Kumar (Permanent Invitee)

- Aged 82 years, is a B. Tech graduate (IIT, Kharagpur) armed with M.E. (Foundry) (IISc, Bangaluru). He is a permanent Invitee to the Board and its committee meetings since September 2018 with total experience of about 50 years in the Company.
- He also served as CFO

Experienced Board of Directors Continued...



Mr. Harsh R Gandhi (Independent Non-Executive Director)

- Aged 45 years, is a Bachelor of Science in Management and Owner President Management from Harvard Business School
- Joint Managing Director, GRP Limited, Mumbai manufacturing sustainable materials, focused on using end of life tyre & plastic waste to make raw materials for automotive, electrical, transportation.

Mr. Subhash R Sharma (Executive Director)

entrepreneur.

Mr. Rajiv D Gandhi (Independent Non-Executive Director)

location animal vaccine and health products manufacturing company.

 Aged 56 years, he is a Master of Commerce and a member of the Institute of Cost Accountants of India (ICAI), formerly known as ICWAI..

Aged 60 years, is a Commerce Graduate from Bombay University and first generation

· He is CEO and Managing Director of Hester Biosciences Ltd., Asia's largest single

 Has been with STEELCAST since 2016 and looking after all the support services besides discharging duties as CFO. He is presently pursuing Company Secretaryship course

Mr. Ashutosh H Shukla (Executive Director)

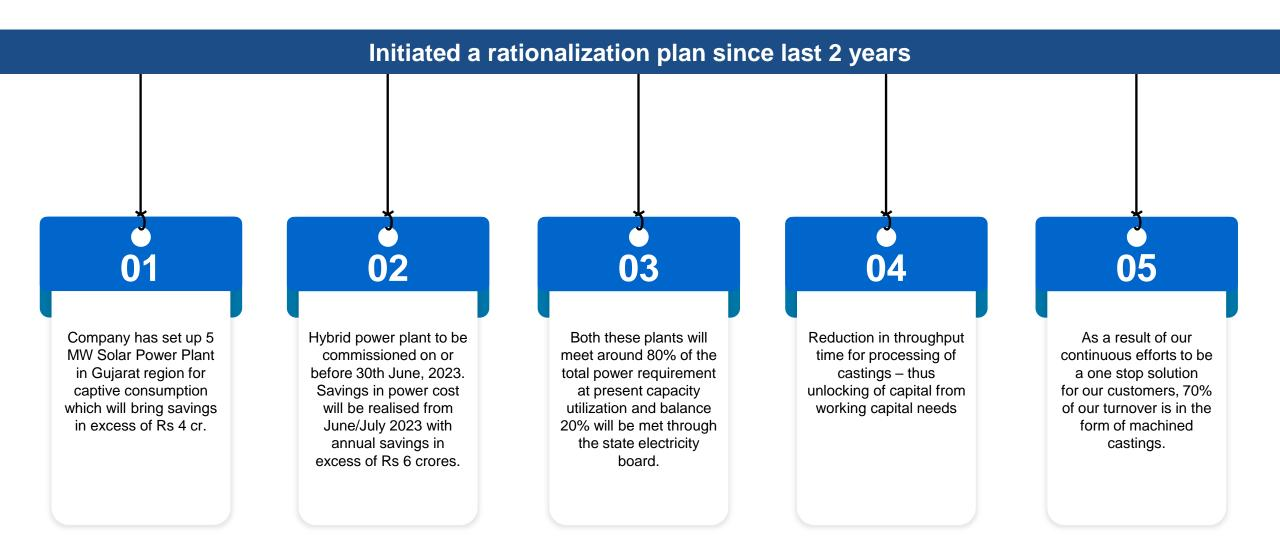
- Aged 60 years, is a is Mechanical Engineer from M S University and Post Graduate Diploma in Business Administration.
- Has been with STEELCAST since 1997 and presently looking after complete operations of all the Plants apart from looking after HR.




Future Strategy

Rationalization Measures







THANK YOU

Company:



CIN: L27310GJ1972PLC002033

Name: Mr. Subhash Sharma, CFO

Email ID: ss@steelcast.net

Investor Relations Advisors:



Mr. Ronak Jain +91 9820950544 ronak.jain@linkintime.co.in Mr. Rajesh Agrawal +91 9967491495 rajesh.agrawal@linkintime.co.in