Hindusten Media Ventures Limited

Ref: HMVL/CS/08/2021

BSE Limited

Phiroze Jeejeebhoy Towers,

Dalal Street,

MUMBAI - 400 001

Scrip Code: 533217

Dear Sirs.

C-164, Sector-63, Neida Dist. Gautam Budh Nagar UP - 201301 Ph.: 0120 - 4765650 E-mail | corporatedept@hindustantimes.com CIN | L21090BR1918PLC000013

0 4 AUG 2021

The National Stock Exchange of India Limited

Exchange Plaza, C/1, Block G.

Bandra Kurla Complex, Bandra (E)

MUMBAI - 400 051

Trading Symbol: HMVL

Sub: <u>Presentation on the Un-audited Financial Results of the Company for the quarter ended on</u> 30th June, 2021

Please find enclosed a presentation on the Un-audited Financial Results of Hindustan Media Ventures Limited for the quarter ended on 30th June, 2021.

This is for your information and records.

Thanking you,

Yours faithfully,

For Hindustan Media Ventures Limited

(Authorized Signatories)

Encl.: As above

Fax: 0612-2226120

-ax:0612-222612

HT MEDIA GROUP Q1 FY 2021-22 Consolidated Financial Results





Cautionary Statements

Certain statements in this presentation may be forward-looking statements.

Such forward looking statements are subject to risks and uncertainties like regulatory changes, local political and economic developments, technological risks and many other factors that could cause our actual results to differ materially from those contained in the relevant forward-looking statements.

HT Media Group will not, in any way, be responsible for any action taken based on such statements and undertakes no obligation to publicly update these forward-looking statements to reflect subsequent events or circumstances.

This is a quarterly webcast presentation, combining information for the public listed companies "HT Media Limited" and its subsidiary "Hindustan Media Ventures Limited". Key objective of this presentation is to facilitate a unified platform for quarterly performance discussion pertaining to both the companies. It is neither intended to be an exhaustive review nor to provide any trading, financial, legal advice or outlook.



Chairperson's Message

"Economic activity gathered momentum in the third and fourth quarters of 2020-21, but the second wave of Covid-19 and the surge of infections it brought with it affected the beginning of the new fiscal year. All Indian states imposed lockdowns and restricted movement and activities to combat the surge, the economy took a hit, and advertisers turned cautious.

Our learnings from 2020 and the first wave stood us in good stead in this challenging environment, and our operations remained resilient even as we recovered smartly from the lows of the second wave. Advertising revenue in our Print and Radio businesses was better compared to the same quarter last year. Our Shine Business also showed good growth, led by Shine learning. Circulation revenue too continue to improve - sequentially as well as over last year.

With infections ebbing, consumer sentiment improving, and business activities almost at pre-pandemic levels, we expect pent-up demand to drive consumer and advertiser spending in the near term, followed by sustained demand as the economy looks up. Our constant focus and endeavor is to offer our audience reliable and engaging news and information, and high-quality entertainment."

Mrs. Shobhana Bhartia
Chairperson and Editorial Director
HT Media Ltd & Hindustan Media Ventures Ltd



Table of Contents

PARTICULARS	SLIDE NO.
Consolidated Performance Q1 FY 2021-22	5
Business Unit Performance Q1 FY 2021-22	7
Print	8
Print – English	10
Print – Hindi (HMVL)	12
Digital	14
Radio	16
Annexures	20



CONSOLIDATED PERFORMANCE Q1 FY 2021-22

Consolidated Financial Summary

CONSOLIDATED PERFORMANCE

CONSOLIDATED FI	LINI OINIVIA	INCL			KLI IIIOIILIOII
Particulars (Rs Cr)	Q1'21	Q1'22	Change	YoY	Consolidated
Total Revenue	239	281	43	18%	OperatingYoY – grown
EBITDA	-24	-43	-20	-84%	businesse
EBITDA margin (%)	-10%	-15%			Softer Rev because of impact
PAT ¹	-52	-76	-24	-45%	There has be
PAT margin (%)	-22%	-27%			consumptior versus last ye better opera
Net Cash ²	1,011	1,108	97	10%	

KEY HIGHLIGHTS

- d Revenue
 - g Revenue up by 46% wth across all es
 - evenue versus Q4, of Covid-19 Wave 2
- een increase in paper on & newsprint rate ear. Despite that, ating performance



¹PAT is after share of profit/(loss) from Associate/JV

²Balance at the end of the period

BUSINESS UNIT PERFORMANCE Q1 FY 2021-22

PRINT - ENGLISH

PRINT - HINDI

DIGITAL

Print

FINANCIAL PERFORMANCE

Particulars (Rs Cr)	Q1'21	Q1'22	Change	YoY
Ad Revenue	85	132	47	55%
Circulation Revenue ¹	41	50	9	23%
Operating Revenue	144	203	59	41%
Operating EBITDA	(61)	(54)	7	11%
Op EBITDA margin (%)	-42%	-27%		

¹Circulation revenue excludes impact of copy booking cost

KEY DRIVERS

- + Growth in Ad Revenue in both Commercial and Government segments
- + Circulation revenue improved sequentially and YoY
- Op EBITDA impacted by high newsprint prices and increased consumption with accelerated momentum in circulation
- Decline in Ad revenue versus Q4'21 pursuant to fresh restrictions after Covid-19 wave 2

PRINT - ENGLISH

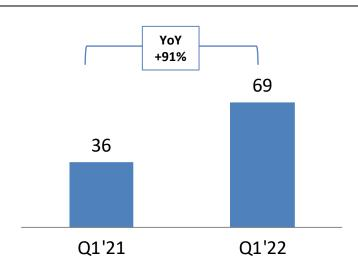
PRINT - HINDI

DIGITAL

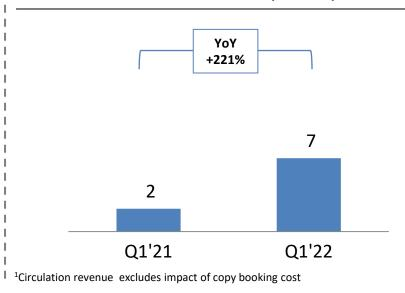
Print – English : Hindustan Times



AD REVENUE (RS CR)



CIRCULATION REVENUE¹ (RS CR)



REVENUE DRIVERS

- + Growth in Ad revenue from both national and local advertisers
- + Sharp increase in Ad volumes
- + Growth in most categories high growth in categories such as Classifieds, Real Estate, E-commerce and Durables; Government continued to perform better in a tough environment
- + Circulation revenue growth led by improvement in both realizations and copies in circulation



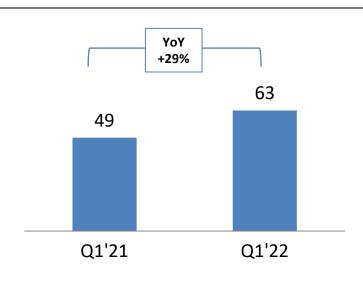
PRINT - ENGLISH

PRINT – HINDI

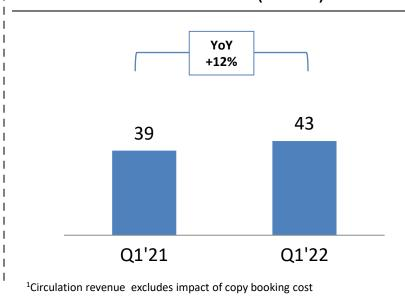
DIGITAL

Print – Hindi हिन्दुस्तान

AD REVENUE (RS CR)



CIRCULATION REVENUE (RS CR)¹



REVENUE DRIVERS

- Increase in Ad revenue across most categories higher growth in FMCG, Health & Fitness and Automobiles
- + Growth in Circulation revenue on YOY and sequential basis



PRINT - ENGLISH

PRINT - HINDI

DIGITAL

Digital

FINANCIAL PERFORMANCE

Particulars (Rs Cr)	Q1'21	Q1'22 ¹	Change	YoY
Operating Revenue	14	29	15	102%
Operating EBITDA	-3	0	3	104%
Op EBITDA Margin (%)	-23%	0%		

¹Q1'22 includes Mosaic Media acquisition

PERFORMANCE DRIVERS

- + Operating revenue in Q1'22 doubled on YoY basis, led by growth in Shine Learning, Digital Entertainment and Mosaic Media
- + EBITDA break even in Q1'22; Significant Improvement versus previous performance both on YOY and Sequential basis



PRINT - ENGLISH

PRINT - HINDI

DIGITAL

Radio







FINANCIAL PERFORMANCE

Particulars (Rs Cr)	Q1'21	Q1'22	Change	YoY
Operating Revenue	8	12	4	44%
Operating EBITDA	-25	-16	8	34%
Op EBITDA Margin (%)	-295%	-134%		

PERFORMANCE DRIVERS

- + Lower Operating losses on the back of improvement in Ad revenue and restructured cost base
- Higher impact of Covid-19 on Radio sector due to exposure to MSME and retail clients



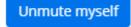


Q&A

1. To ask a question, Click on "Raise Hand"



2. On your turn, click on "Unmute Myself"



3. Ask your question

HT Media Group

Hindustan Times House, 2nd Floor, 18-20, Kasturba Gandhi Marg New Delhi – 110001, India

Anna Abraham Amit Madaan Sankalp Raghuvanshi





Ravi Gothwal



htmedia@churchgatepartners.com



ANNEXURES



Consolidated P&L - HT Media Ltd

Particulars (Rs Cr)	Q1'21	Q1'22	YoY (%)	Q4'21	Seq (%)
Operating Revenue	167	244	46%	349	-30%
Other Income	72	38	-48%	49	-23%
Total Revenue	239	281	18%	398	-29%
Raw Materials & change in inventory	49	74	53%	81	-8%
Employee Cost	93	93	1%	69	36%
Other expenses	121	157	30%	179	-12%
EBITDA	-24	-43	-84%	70	-162%
Margin (%)	-10%	-15%		18%	
PAT ¹	-52	-76		19	
Margin (%)	-22%	-27%		5%	

¹PAT is after share of profit/(loss) from Associate/JV



Consolidated P&L - Hindustan Media Ventures Ltd

Particulars (Rs Cr)	Q1'21	Q1'22	YoY (%)	Q4'21	Seq (%)
Operating Revenue	90	109	21%	162	-33%
Other Income	49	21	-58%	13	56%
Total Revenue	139	130	-7%	175	-26%
Raw Materials & change in inventory	34	46	35%	52	-12%
Employee Cost	37	38	4%	26	47%
Other expenses	46	58	26%	58	0%
EBITDA	22	-12	-155%	39	-132%
Margin (%)	16%	-10%		22%	
PAT ¹	10	-24		21	
Margin (%)	7%	-18%		12%	

¹PAT is after share of profit/(loss) from Associate/JV

