

AARTI INDUSTRIES LIMITED

Ref. No: AIL/B-39/2020/040 February 13, 2020

To, Listing/Compliance Department **BSE LTD.** Phiroze Jeejeebhoy Towers, Dalal Street, Mumbai – 400 001.

BSE CODE -524208

Dear Sir/Madam,

To,

Listing/Compliance Department National Stock Exchange of India Limited

"Exchange Plaza", Plot No. C/1, G Block Bandra-Kurla Complex, Bandra (E), Mumbai – 400 051. **NSE CODE:AARTIIND**

Ref: Regulation 30(6) of the SEBI (LODR) Regulations, 2015

Please find enclosed herewith the Q3 & 9M FY20 Results Presentation of the Company for your records.

Kindly take the same on record.

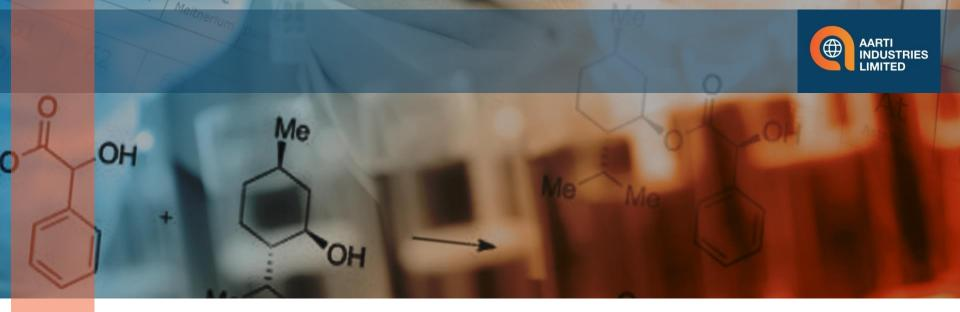
Thanking You,

Yours faithfully, FOR AARTI INDUSTRIES LIMITED



ICSI M. NO. A15526 Encl.: As above.

www.aarti-industries.com | CIN: L24110GJ1984PLC007301 Admin. Office : 71, Udyog Kshetra, 2nd Floor, Mulund Goregaon Link Road, Mulund (W), Mumbai - 400080, INDIA. T : 022-67976666, F : 022-2565 3234 | E : info@aarti-industries.com Regd. Office : Plot No. 801, 801/23, Illrd Phase, GIDC Vapi-396195, Dist- Valsad. INDIA. T : 0260-2400366.



AARTI INDUSTRIES LIMITED

Q3 & 9M FY20 Results Presentation

December 2019



AARTI INDUSTRIES LIMITED may, from time to time, make written and oral forward looking statements, in addition to statements contained in the company's filings with BSE Limited [BSE] and National Stock Exchange of India Limited [NSE], and our reports to shareholders. The company does not undertake to update any forward-looking statements that may be made from time to time by or on behalf of the AARTI INDUSTRIES LIMITED.

All information contained in this presentation has been prepared solely by AARTI INDUSTRIES LIMITED. AARTI INDUSTRIES LIMITED does not accept any liability whatsoever for any loss, howsoever, arising from any use or reliance on this presentation or its contents or otherwise arising in connection therewith.

Agenda



1 At a glance

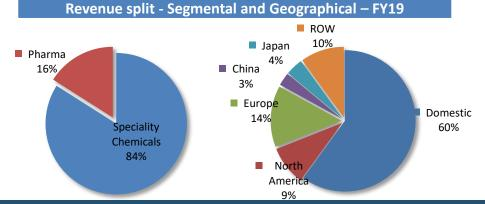
2 | Quarterly performance

3

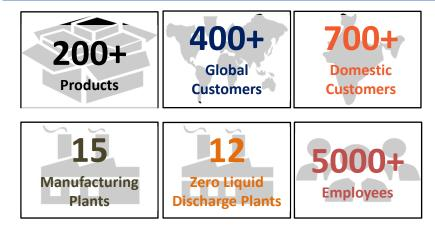
Company Overview

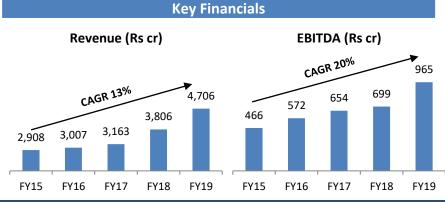
Overview

- A leading Speciality Chemicals company in Benzene based derivatives with integrated operations and high level of cost optimization
- Established by first generation technocrats in 1984
- Pharma operations spanning APIs, intermediates and Xanthene derivatives
- Strong R&D capabilities 3 R&D facilities; dedicated pool of over 170 engineers & scientists; IPRs for developing customized products.
- 11 plants located in western India with proximity to ports
 - 11 for Speciality chemicals; 4 for Pharma (2 USFDA and 2 WHO/GMP)
 - 2 upcoming project sites at Dahej SEZ and 4th R&D center at Navi Mumbai



Key Metrics







Key Strengths

• Global Player in Benzene based Derivatives with Integrated Operations

- Strong/Leadership position in key products and processes
- Integrated operations across product chain of Benzene and Toluene
- Ability to effectively use co-products and generate value-added products

• Well Diversified Across Multiple Dimensions

- Diversification provides significant de-risking
- o Multi-product, multi-customer, multi-geographies & multi- end-user industry

Pharma – Significant growth with diversification across products and geographies

- o Pharma segment has seen significant growth over last 5 years
- India's API market (both domestic and exports) is expected to witness strong growth

Strong Return Profile despite Significant Capex

- o Expanded capacities and diversified into new products while maintaining return profile
- New capacities are still ramping up providing operating leverage

Strong Focus on R&D and Process Innovation

- Focus on downstream products through processes like high value chlorination, hydrogenation, ammonolysis
- Plan to set up a 4th R&D plant focused on Speciality chemicals

Thrust on Sustainability

• Significant capex done in SH&E and power, which provide long term benefits

Well placed to benefit from Industry Tailwinds

- o Significant opportunity for exports arising from environmental related shutdowns in China
- Structural drivers in places for a robust domestic demand growth



Agenda



1 At a glance **Quarterly performance** 2

Chairman's Message



Commenting on the performance for Q3 FY20, Mr. Rajendra Gogri – Chairman & MD at Aarti Industries Ltd. said,



"We are pleased to report another steady performance in Q3, which is well-aligned with the value transition of the business and our longer-term growth plans. Q3 revenues and operating profit, adjusted for the demerged HPC business, were both marginally higher on y-o-y basis. Contribution to the Chemicals business from downstream products, a key focus area as we scale our presence in non-commoditized segments, remained high at 75%.

We continue to have positive visibility of long-term demand for our products, as a result we have continued to drive capital expenditure as per plan – spending Rs. 830 crore in the first nine months and expect to close the year within the guided range of Rs. 1,000-1,200 crore. All our key projects including the expansion of chlorination capacity, investments underlying various long-term contracts, etc. are on track to be commissioned as per scheduled timelines.

In the Pharma business, there has been consistent improvement in performance, resulting into margin expansions as envisaged by us. Here, I would like to highlight that our Pharma margins are expanding as we derive a higher contribution from supplies to regulated markets and improve the product mix to more valueaddition. Also, Pharma capacity expansions are continuing which will drive deeper penetration in some key therapies such as antihypertensive, cardiovascular, oncology, corticosteriods, etc. We also have a strong pipeline of approvals and visibility to maintain our growth momentum.

We also remain confident that our diversified exposure to chemistries, products, clients and geographies as well as low-cost, regulatory compliant production provides the platform for long-term, partner of choice relationships and market share gains in global supply chains and substitute imports in domestic manufacturing ecosystems."



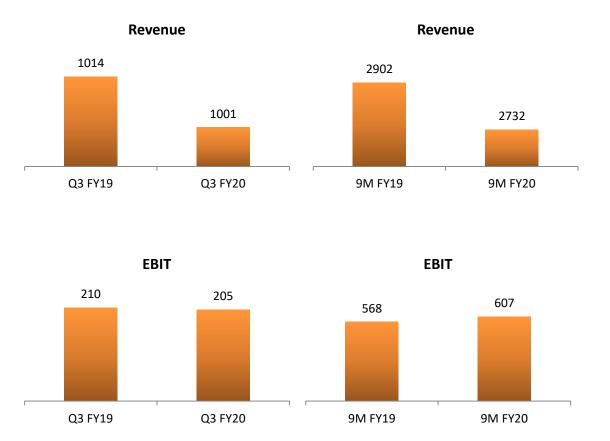
Q3 & 9M FY20 P&L (Standalone)

Particulars			Y-o-Y				Y-o-Y
(Rs. Crore)	Q3 FY20	Q3 FY19	Growth	Q2 FY20	9M FY20	9M FY19	Growth
			(%)				(%)
Gross Income from Operations	1,176.7	1,268.2	-7.2%	1019.0	3,281.9	3,646.2	-10.0%
Exports	485.8	504.3	-3.7%	448.1	1,388.5	1,371.7	1.2%
% of Total Income	41.3%	39.8%	-	44.0%	42.3%	37.6%	-
EBITDA	242.7	246.9	-1.7%	238.5	718.2	676.9	6.1%
EBITDA Margin (%)	20.6%	19.5%	115 bps	23.4%	21.9%	18.6%	330 bps
EBIT	198.9	206.3	-3.6%	196.0	591.7	559.7	5.7%
EBIT Margin (%)	16.9%	16.3%	60 bps	19.2%	18.0%	15.3%	265 bps
РАТ	136.8	132.7	3.1%	142.2	416.4	344.9	20.7%
PAT Margin (%)	11.6%	10.5%	115 bps	14.0%	12.7%	9.5%	320 bps
EPS (Rs.)	7.85	16.32	-	16.32	23.9	42.42	-

- Substantial margin improvement on account of expanding contribution of higher value products
 - Better operating leverage from increasing capacity utilization

Figures for the quarter and nine months ended 31st December 2018 are prior to considering the impact of the scheme of arrangement for demerger of Home and Personal Care undertaking of the Company into Aarti Surfactants Ltd and also the merger of manufacturing undertaking of Nascent Chemicals Industries Ltd into the company. To that extent the figures are not comparable. The said scheme of arrangement was approved by NCLT, Ahmedabad vide its order dated 10th June 2019 and thus it became effective from appointed date 1st April 2018.

Q3 & 9M FY20 – Speciality Chemicals (Standalone)



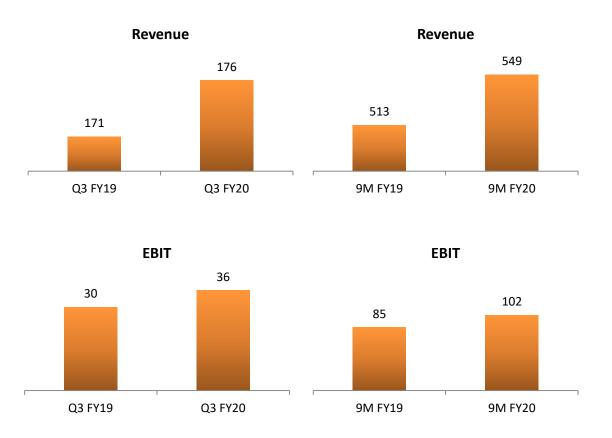
 Higher margins on account of increasing share of value added and high margin products

AARTI INDUSTRIES

LIMITED

 Revenue share of products in Chlorination and Nitration chemistries reduced to 25% in 9M FY20 from 30% in FY19

Q3 & 9M FY20 – Pharma (Standalone)



Pharma business revenue higher by 3% YoY in Q3 and higher by 7% in 9M FY20

AARTI

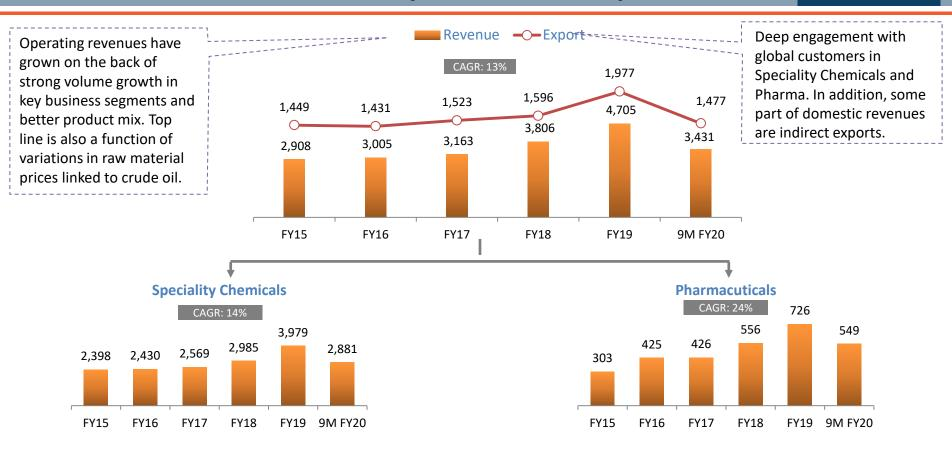
INDUSTRIES

IMITED

- EBIT margins have seen significant expansion based on higher contribution from regulated markets and valueadded products
- Focusing on off-patented generics in regulated markets
- Expanding business volumes across markets and operating leverage – expected to sustain growth momentum

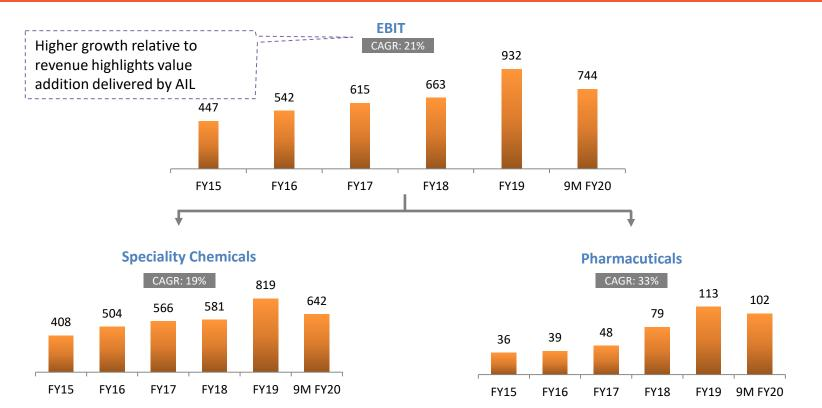


Revenue Performance (Consolidated)



Note: For FY15-19 annual numbers have been mentioned; FY20 figures pertain to only the first nine months and are not comparable

EBIT Performance (Consolidated)



Note: For FY15-19 annual numbers have been mentioned; FY20 figures pertain to only the first nine monts and are not comparable

AARTI

INDUSTRIES

IMITED

Contact Us



For further information please log on to www.aarti-industries.com or contact:

Mr. Chetan Gandhi / Mr. Raj Sarraf

Aarti Industries Limited

Tel: +91 22 6797 6666

Email: info@aarti-industries.com

Shiv Muttoo / Shruti Joshi

CDR India

Tel: +91 98335 57572 / +91 75065 67349

Email: shiv@cdr-india.com / <a href="mailto:shiv@cdr-i



