

CEAT LTD, RPG House 463 Dr. Annie Besant Road, Worli, Mumbai 400030, India +91 22 24930621 CIN: L25100MH1958PLC011041 www.ceat.com

November 12, 2018

BSE Limited, Corporate Service Department, 1st Floor, P.J. Towers, Dalal Street, Mumbai 400 001 **The National Stock Exchange of India Limited,** Exchange Plaza, 3rd Floor, Plot No. C/1, "G" Block, Bandra Kurla Complex, Bandra East, Mumbai 400 051

Security Code: 500878

Symbol: CEATLTD

Sub: Investor conference participation - Disclosure under Reg 30

Dear Sir/Madam,

Pursuant to Regulation 30 of the SEBI (Listing Obligations and Disclosure Requirements) Regulations, 2015 read with Part A of Schedule III and the Policy on Determination of Materiality of Events of the Company, please find below the details of the investors conferences which will be participated by the Company along with the presentation to be made during the said conferences:

Date	Particulars	Location	
November 13, 2018	Conference arranged by Macquarie	BKC, Mumbai	
November 14, 2018	Conference arranged by CLSA	The Oberoi, Gurgaon	

Kindly take the same on record and acknowledge receipt.

Thanking you,

Sincerely, For **CEAT Limited**

Vallari Gupte Company Secretary & Compliance Officer

Encl. A/a





An **RPG** Group Company





CEAT Disclaimer



This presentation may include statements which may constitute forward-looking statements. All statements that address expectations or projections about the future, including, but not limited to, statements about the strategy for growth, business development, market position, expenditures, and financial results, are forward looking statements. Forward looking statements are based on certain assumptions and expectations of future events. The Company cannot guarantee that these assumptions and expectations are accurate or will be realized. The actual results, performance or achievements, could thus differ materially from those projected in any such forward-looking statements.

The information contained in these materials has not been independently verified. None of the Company, its Directors, Promoter or affiliates, nor any of its or their respective employees, advisers or representatives or any other person accepts any responsibility or liability whatsoever, whether arising in tort, contract or otherwise, for any errors, omissions or inaccuracies in such information or opinions or for any loss, cost or damage suffered or incurred howsoever arising, directly or indirectly, from any use of this document or its contents or otherwise in connection with this document, and makes no representation or warranty, express or implied, for the contents of this document including its accuracy, fairness, completeness or verification or for any other statement made or purported to be made by any of them, or on behalf of them, and nothing in this document or at this presentation shall be relied upon as a promise or representation in this respect, whether as to the past or the future. The information and opinions contained in this presentation are current, and if not stated otherwise, as of the date of this presentation. The Company undertake no obligation to update or revise any information or the opinions expressed in this presentation are subject to change without notice.

This presentation does not constitute or form part of any offer or invitation or inducement to sell or issue, or any solicitation of any offer to purchase or subscribe for, any securities of CEAT Limited (the "Company"), nor shall it or any part of it or the fact of its distribution form the basis of, or be relied on in connection with, any contract or commitment therefore. Any person/ party intending to provide finance / invest in the shares/businesses of the Company shall do so after seeking their own professional advice and after carrying out their own due diligence procedure to ensure that they are making an informed decision. This presentation is strictly confidential and may not be copied or disseminated, in whole or in part, and in any manner or for any purpose. No person is authorized to give any information or to make any representation not contained in or inconsistent with this presentation and if given or made, such information or representation must not be relied upon as having been authorized by any person. Failure to comply with this restriction may constitute a violation of the applicable securities laws. The distribution of this document in certain jurisdictions may be restricted by law and persons into whose possession this presentation comes should inform themselves about and observe any such restrictions. By participating in this presentation or by accepting any copy of the slides presented, you agree to be bound by the foregoing limitations.



Section 1: RPG Group Overview	5-6
Section 2: Business Overview	8-17

CEAT Table of Contents

19-26







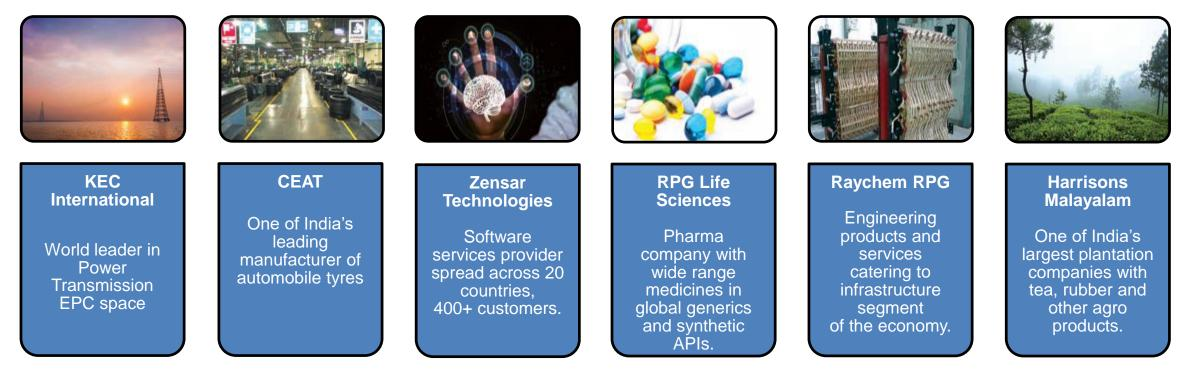
Section 1: RPG Group Overview



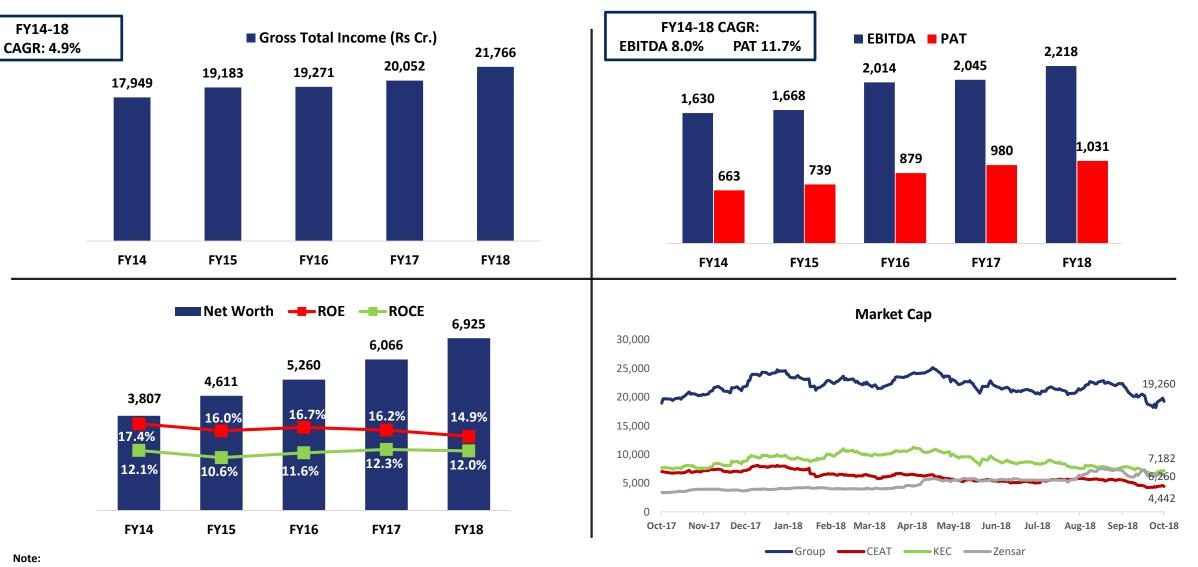
CEAT RPG Group: Powered by Passion, Driven by Ethics

UNLEASH**TALENT** TOUCH**LIVES** OUT**PERFORM** AND©

RPG Enterprises was founded in 1979. The group currently operates in various industries - Infrastructure, Technology, Life Sciences, Plantations and Tyre Manufacturing. The group has a history of business dating back to 1820 AD in banking, textiles, jute and tea. The Group grew in size and strength with several acquisitions in the 1980s and 1990s. CEAT became a part of the RPG Group in 1982, which is now one of India's fastest growing conglomerates with 20000+ employees, presence in 100+ countries and annual gross revenues of ~\$3 Bn.



CEAT RPG Group: Key Financials



- 1) ROCE is calculated by taking EBIT*(1-ETR) divided by Capital Employed
- 2) ROE is calculated by taking PAT divided by Net-worth
- 3) Market Cap updated till 18th July 2018







Section 2: Business Overview

CEVL **Board of Directors**





Harsh Vardhan Goenka Chairman, Non Executive Director



Pierre E. Cohade Non Executive Non Independent Director



Punita Lal Non Executive Independent Director



Anant Vardhan Goenka Managing Director



Arnab Banerjee Whole -Time Director



Mahesh S. Gupta Non Executive Independent Director



S. Doreswamy Non Executive Independent Director



Atul C. Choksey Non Executive Independent Director



Paras K. Chowdhary Non Executive **Independent Director**



Vinay Bansal Non Executive Independent Director

8



Hari L. Mundra Non Executive Non Independent Director



Ranjit Pandit Non Executive Independent Director



Haigreve Khaitan

Non Executive

Independent Director



CEAT Leadership Team



Anant Goenka



Managing Director

Kumar Subbiah



Chief Financial Officer

Arnab Banerjee



Executive Director - Operations Milind Apte



Senior Vice President - Human Resources

Tom Thomas



Executive Director - Projects & Chief Mentor Technology

Dilip Modak



Senior Vice President - Manufacturing

Chandrashekhar Ajgaonkar



Senior Vice President - Quality Based Management Peter Becker



Senior Vice President - R&D and Technology





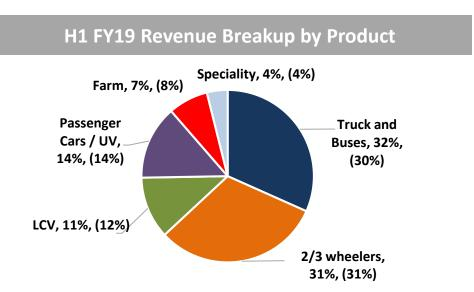
India's leading tyre company with over **50** yrs of presence

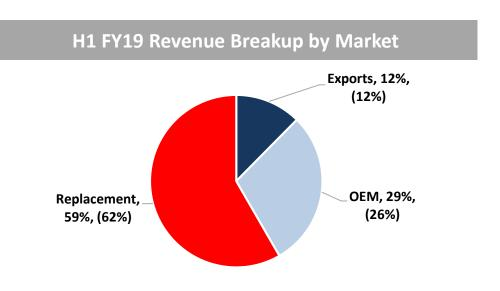
Distribution Network : **4,500+** dealers, **500+** exclusive CEAT franchisees

6 Manufacturing facilities - Bhandup, Nasik, Halol, Nagpur, Ambernath & Sri Lanka

100+ countries where products are sold with strong brand recall

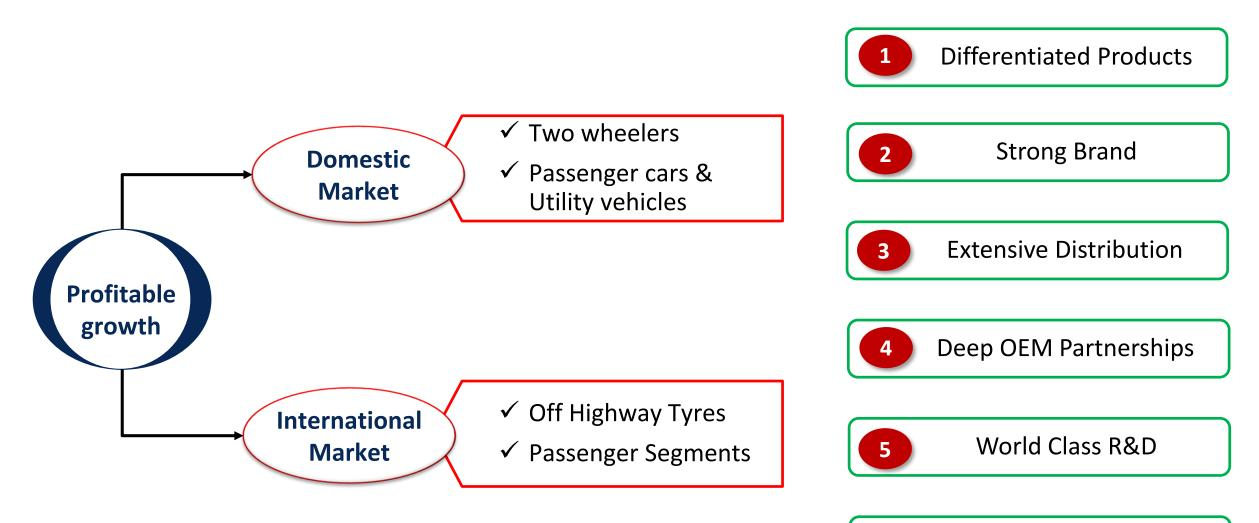
#No 1 player in Sri Lanka in terms of market share














CEAT Differentiated Products



New Entries and Supplier to OEM's



Key developments

- Focus on OEM, recent entries in new models – Ashok Leyland Dost, Mahindra E Alpha, Bajaj New Platina, Honda Cliq, Ashok Leyland Stag and Partner, Tork T6X, Hero Motocorp Achiever 150, Renault Kwid, Himalayan ABS (Royal Enfield), The Ace Deluxe – Cleveland Cycleworks
- Recent entries into OEM's existing models – Bajaj Pulsar 150, Honda (Livo, Shine and Dream Yuga), Bajaj Pulsar 160, Tata Motors TBR, AL Partner LCV, Escort Tractors, Wagon R, Zylo, Daimler Truck Radials, Suzuki Gixxer, RE Classic, Yamaha FZ, Volvo etc.
- Platforms like Fuelsmart, Gripp, Mileage X3, SecuraDrive etc.





CEAT became the official tyre partner of Torino FC, an elite Serie A football club based in Italy



CEAT's SecuraDrive platform targeting Superior Control at Higher Speed



CEAT 3 Extensive Distribution



Shoppe

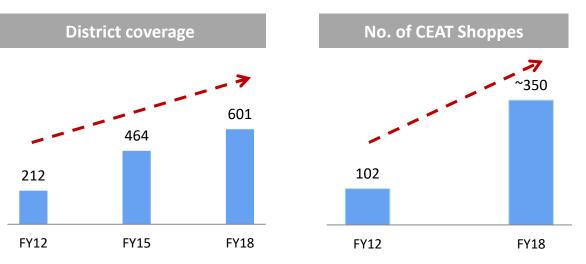


Shop in Shop (SIS)



Distribution Network

- 4,500+ dealers
- 500+ CEAT Franchisees (Shoppes + Hubs)
- 280+ two-wheeler distributors
- Developed Multi Brand Outlet / Shop in Shop model over last 2 years.
 Over 400 outlets so far
- Launched CEAT Bike Shoppes in Bangalore and Kolkata



Multi Brand Outlet (MBO)



<section-header>













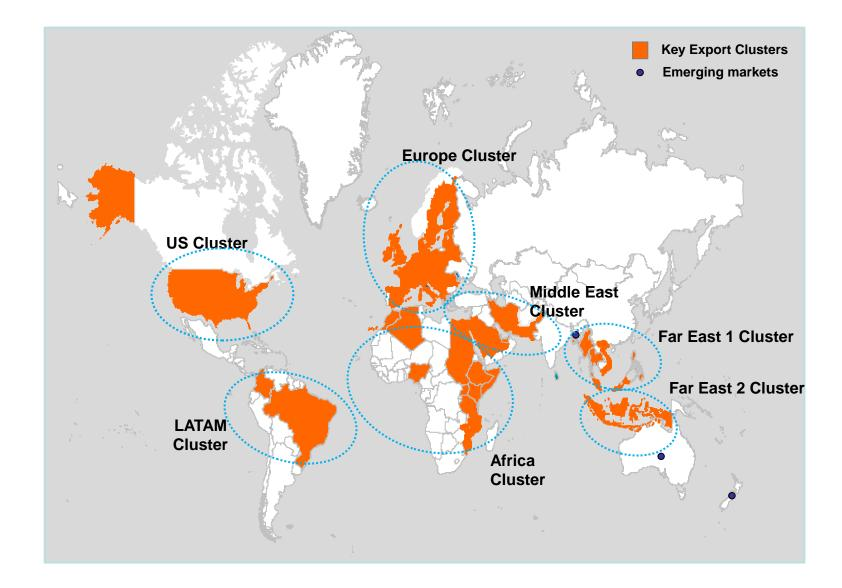
- State of the art R&D facility at Halol plant
- R&D focussed on development of breakthrough products, alternate materials, green tyres & smart tyres
- Partnerships with global institutes and technology partners

Breakthrough Products

- "Puncture Safe" tyres for Two Wheelers India's 1st Self Sealing tyre
- "FuelSmarrt Tyres" for Passenger Cars Reduced rolling resistance, less fuel consumption and more savings
- "Milaze Tyres" for SUV segment— Higher mileage up to 1,00,000 kilometers

CEAT Expanding Global Reach





- Exports to 90+ Countries in 7 clusters
- Sri Lanka: Manufacturing facility and Leadership position in the market and with 50+% market share

 Focused product and distribution strategy for select clusters and countries





Section 3: Operational & Financial Overview





Manufacturing Excellence





CEAT's Nagpur plant awarded the British Safety Council's 'Sword of Honor'



Ace Deluxe Cleveland Cycleworks

Q2 FY19 v/s Q1 FY19 (Q-o-Q)

Net revenue from operations increased by 2.8% at INR

1,755 Crs from INR 1,706 Crs

- Gross margins remained flattish at 39.3%
- EBITDA stood at INR 165 Crs compared to INR 181 Crs; margins at 9.4% from 10.6%
- PAT stood at INR 63 Crs compared to INR 71 Crs
- Debt / equity at 0.34x compared to 0.28x

Q2 FY19 v/s Q2 FY18 (Y-o-Y)

Net revenue from operations increased by 15.2% at INR

1,755 Crs from INR 1,523 Crs

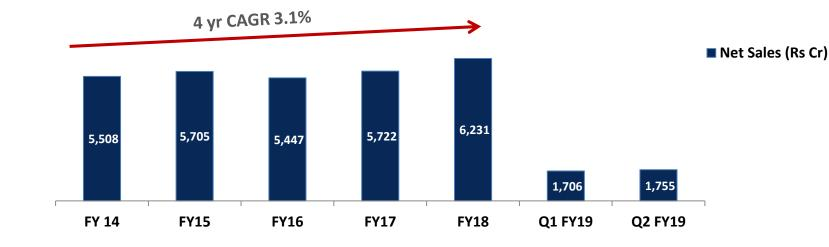
- Gross margins contracted marginally to 39.3% from 39.4%
- EBITDA stood at INR 165 Crs compared to INR 181 Crs;

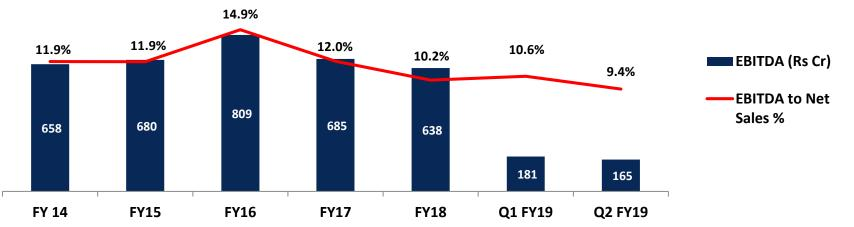
margins at 9.4% from 11.9%

- PAT stood at INR 63 Crs compared to INR 73 Crs
- Debt / equity at 0.34x compared to 0.41x

CEAT Consolidated: Financial Trends







Note

Margin trends

FY16 onwards the figures are per IND AS; Other financial figures are as per IGAAP as published in previous periods

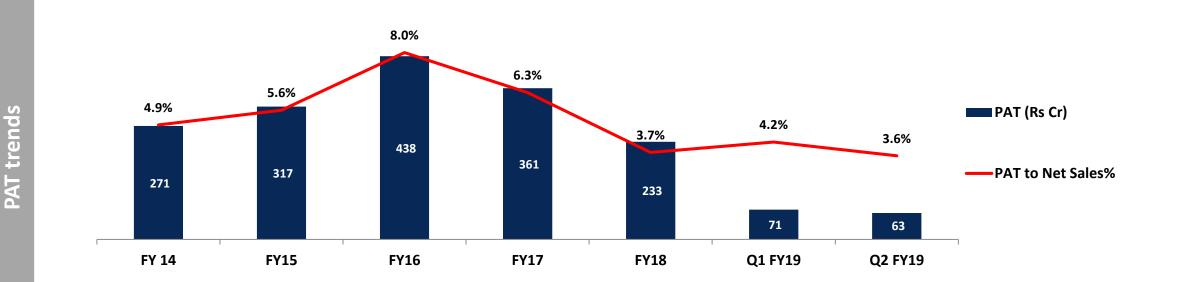
FY16 onwards the Company's investment in Sri Lanka JV is accounted using Equity method under IND AS which was earlier consolidated using proportionate consolidation method FY16 onwards the EBITDA includes profit from Sri Lanka JV

FPITDA de se rest include Nere exercite a incerna

EBITDA does not include Non- operating income



CEAT Consolidated: Financial Trends



RPG

CEAT Consolidated: Q2 FY19 Financials

Parameter	Q2 FY18	Q1 FY19	Q2 FY19	QoQ	ΥοΥ
Net Revenue from operations	1,523	1,706	1,755	3%	15%
Raw Material	923	1,035	1,065	3%	15%
Gross margin	600	671	690	3%	15%
Gross margin %	39.4%	39.3%	39.3%	Flattish	-8 bps
Employee Cost	111	119	142	19%	28%
Other Expenses	314	377	389	3%	24%
EBITDA	181	181	165	-9%	-9%
EBITDA %	11.9%	10.6%	9.4%	-118 bps	-249 bps
Finance Cost	24	20	19	-9%	-22%
Depreciation	41	46	48	4%	17%
Operating PBT	117	114	99	-14%	-15%
Exceptional expense	8	2	2	-13%	-75%
Non-Operating income	6	4	3	-11%	-49%
PBT	115	116	100	-13%	-13%
ΡΑΤ	73	71	63	-12%	-14%

Notes

Figures are as per IND AS

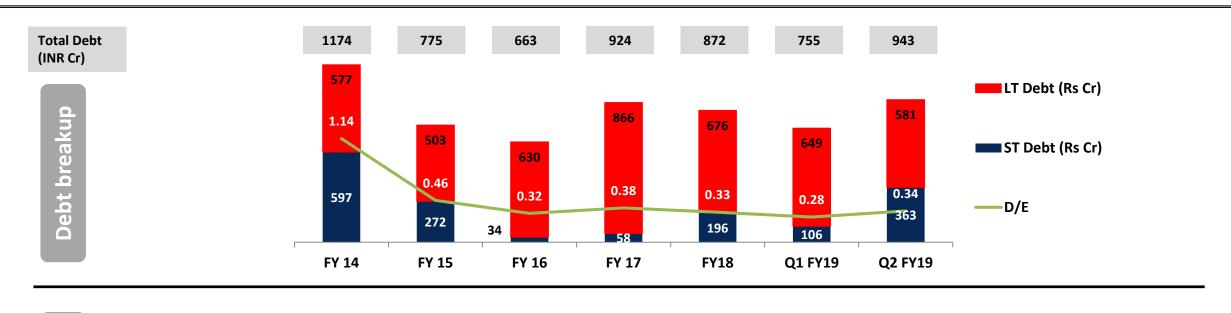
Company's investment in Sri Lanka JV is accounted using Equity method under IND AS which was earlier consolidated using proportionate consolidation method

EBITDA includes profit from Sri Lanka JV

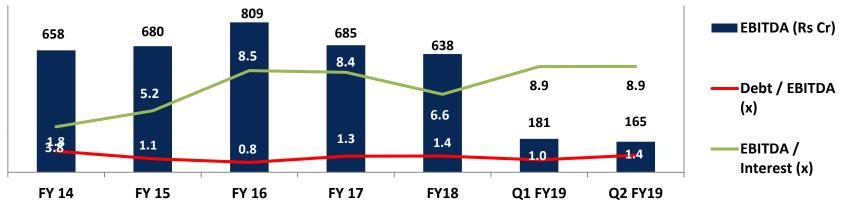
EBITDA does not include Non- operating income

I Construction (Incompared Construction) (In

CEAT Consolidated: Leverage / coverage Profile



Leverage ratios



Note

FY16 onwards the figures are per IND AS; Other financial figures are as per IGAAP as published in previous periods

Company's investment in Sri Lanka JV is accounted using Equity method under IND AS which was earlier consolidated using proportionate consolidation method

EBITDA includes profit from Sri Lanka JV; EBITDA does not include Non- operating income

For Debt / EBTIDA, quarterly EBITDA has been annualised

For debt break-up, we have reclassified Current Maturities of Long Term Debt under Long Term debt

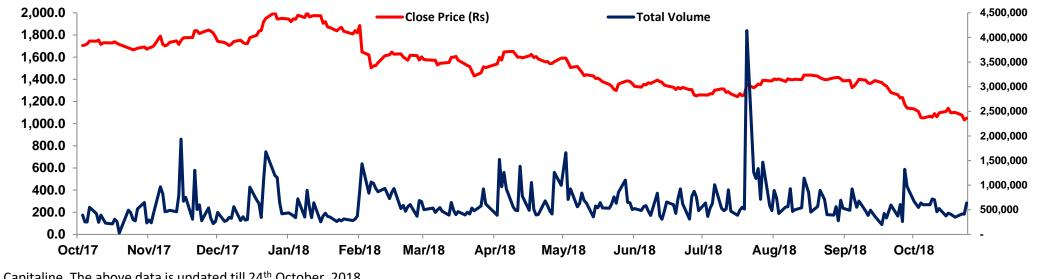


CEAT Standalone: Q2 FY19 Financials

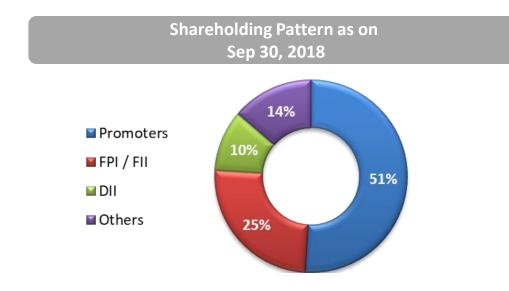
Parameter	Q2 FY18	Q1 FY19	Q2 FY19	QoQ	YoY
Net Revenue from operations	1,512	1,674	1,718	3%	14%
Raw Material	920	1,028	1,058	3%	15%
Gross margin	592	646	660	2%	12%
Gross margin %	39.2%	38.6%	38.4%	-15 bps	-72 bps
Employee	105	110	132	19%	25%
Other Expenses	306	362	372	3%	22%
EBITDA	182	174	157	-10%	-14%
EBITDA %	12.1%	10.4%	9.1%	-127 bps	-293 bps
Finance Cost	23	15	13	-16%	-45%
Depreciation	41	41	44	5%	7%
Operating PBT	118	118	100	-15%	-15%
Exceptional expense	1	2	2	-13%	256%
Non-Operating income	8	6	12	118%	46%
PBT	125	121	111	-8%	-12%
ΡΑΤ	83	78	75	-3%	-10%



CEVL Equity Shareholding & Price trends



Source : Capitaline. The above data is updated till 24th October, 2018



Market Information

- Market Price (October 25): INR 1,049/share
- Face Value : INR 10/share
- Market Cap (October 25): INR 4,244 Cr

##