Dev Information Technology Limited Reg. Office: 14, Aaryans Corporate Park, Near Shilaj Railway Crossing, Thaltej-Shilaj Road, Thaltej, Ahmedabad-380 059. (INDIA) Phone: +91-94298 99852 / 53

www.devitpl.com | info@devitpl.com

Offices:Gujarat | Maharashtra | Rajasthan | Canada CIN:L30000GJ1997PLC033479



#### Date: 24<sup>th</sup> November, 2022

То,	То,
The Manager-Listing Department,	The Secretary,
The National Stock Exchange of India	BSE Limited
Limited,	Phiroze Jejeebhoy Towers,
Exchange Plaza, Plot No. C/1, G-Block,	Dalal Street
Bandra Kurla complex,	Mumbai -400001
Bandra East,	
Mumbai-400 051	
	Trading Symbol: 543462
Trading Symbol: DEVIT	

#### Subject: Intimation for Investor Presentation :

#### <u>Ref.: Regulation 30 (Disclosure of event or information) of Securities and Exchange</u> Board of India (Listing Obligations and Disclosure Requirements) Regulations, 2015.

Dear Sir/Madam,

Pursuant to Regulation 30 of the SEBI (Listing Obligations and Disclosure Requirements) Regulations, 2015 and our letter dated 23<sup>rd</sup> November, 2022, kindly find enclosed revised investor presentation for larger Dissemination.

Kindly take the above information on your records.

Thanking you,

On behalf of Board of Directors DEV INFORMATION TECHNOLOGY LIMITED

Krisa Patel (Company Secretary and Compliance Officer) Place: Ahmedabad

Encl.: a/a



## DEV INFORMATIONTECHNOLOGY LTD.

## INVESTORS' PRESENTATION

WWW.DEVITPL.COM

#### **ABOUT US**

#### 66

Our journey over the years, is a story of consistently redefining and re-inventing ourselves according to ever changing global technology and solutions landscape.



# Technology Solutions Provider deliveringDigital Transformation leveraging Cloud,Automation and Data technologies



#### VISION MISSION & VALUES

#### 66

Our philosophy and values are the cornerstone of continued success over two decades of our existence and continue to fuel our vision and mission.

**99** 



#### VISION

Be a trusted, technology neutral and value-based end-to-end IT partner for organizations across the globe

#### MISSION

 $\rightarrow$ 

Listen to customer, explore technological alternatives, deliver befitting solution and ensure synergetic engagement with unwavering support

#### PHILOSOPHY

People First; Business Always

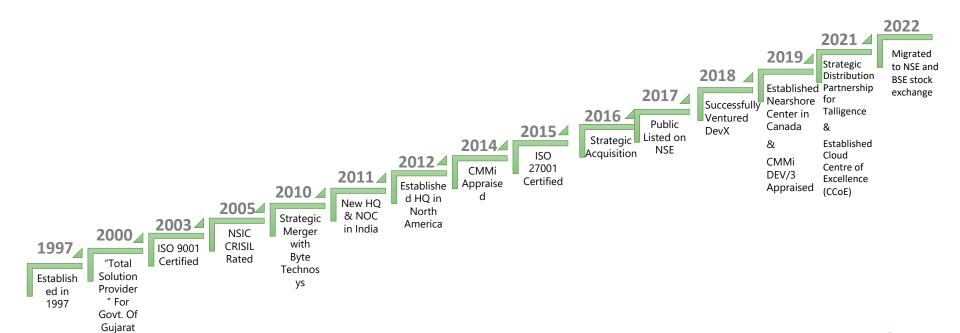
#### VALUES

Integrity Collaboration Innovation Respect

## **MILESTONES** IN OUR JOURNEY

Rome wasn't built in a day and neither were we







### **BOARD** OF DIRECTORS

Fostering a culture of innovation and growth



#### **PRANAV PANDYA**

Pranav is a first-generation entrepreneur with 30+ year's experience in the ICT domain. He holds a Bachelors Degree in Electronics & Microprocessor Engineering. He possess a natural ability to establish and develop long term relationships; be it with clients, vendors or other stakeholders within the organization. His tendency to go the extra mile in making relationships work towards win-win situation, has always acted as a bulwark for the organization. He has earned great recognition and accolades not just within e-Governance domain but also across other wellknown technology principals such as Microsoft, AWS, SAP, etc. He currently serves on the Board of GESIA as a *pro bono* Secretary and Director.



#### **JAIMIN SHAH**

Jaimin is a first-generation entrepreneur with 25+ year's experience in the Information Technology domain. He holds a Bachelors Degree in Computer Engineering. He is relentless in building and improving strategies towards achieving aggressive growth and evolving organization's business model towards becoming a next generation IT company. He has been awarded as an Outstanding IT Entrepreneur of the Year by AMA and "Digital Change Maker of Gujarat" by GESIA (a nodal ICT association in the State of Gujarat, India). He is associated with and holds key positions on several National and State level ICT industry bodies such as ASSOCHAM, NAASCOM, ICBC, IACC, Dewang Mehta Foundation Trust.



#### **VISHAL VASU**

Vishal has been an avid technology enthusiast and crusader for most of his career spanning 25+ years. As a CTO, he leads the organization's technology and innovation ecosystem, manages the organization's innovation portfolio and establishing new growth drivers. He provides technical direction across the organization in areas of managed services, architecture designs, software technology, and cybersecurity; supporting project development that fuels business growth. He also leads the Information Technology function at DEV IT, including its infrastructure, systems, processes, and security.



#### PRERAK SHAH

Prerak brings 23+ years of experience in delivering IT and business transformation solutions. He holds a Masters Degree in Computer Science and Certifications in ITIL and Project Management Professional (PMP). He relies on good governance and spearheads company's PMO, processes and community-oriented activities. He has been associated with the steering committee of PMI's Gujarat Chapter in which he holds the position of a VP. He also serves on the Board of LD College of Engineering's Alumni Association.

#### CREDENTIALS

#### 66

The credentials we have achieved are proof that we follow global best practices and guidelines while delivering our services with quality and adhering to highest security standards

99











#### **ALLIANCES**

#### 66

The alliances we have built are proof that the industry leaders trusts us to be efficient and effective in catering to the needs of our clients and their mission critical applications - 24/7.

99



Application Development Collaboration and Content Data Analytics Datacenter Messaging Cloud Productivity



Cloud Platform

Small and Midmarket Cloud Solutions



SONICWALL®

Consulting Partner



Adobe Certified Partner

sıfy'



## **CORE** SERVICES



## Application Development

#### **Cloud Applications Development**

Native Cloud Development Monolithic-to-Native Migration Monolithic-to-Hybrid Migration

#### **Mobility Solutions**

Native iOS and Android apps Hybrid Mobile apps Mobile Cloud apps

Web & Desktop Applications



**Cloud Advisory** 

#### **Cloud Management** AWS Azure

**Data Center Operations** Platforms – Windows, Linux Databases – Microsoft SQL, Oracle, MySQL and more Storage – Cloud, SAN, NAS

**Cyber Security** 

**End User Computing** 

IT – Facility Management Services

## **AUTOMATION, INTELLIGENCE & DIGITAL**



**Business Intelligence & Analytics** Microsoft BI Stack SAP Business Objects Suite

Artificial Intelligence Azure ML AWS ML



**Enterprise Resource Planning** Microsoft Dynamics AX Microsoft Dynamics 365 F & O

**Customer Relationship Management** Microsoft Dynamics CRM Microsoft Dynamics 365 CE

**Cloud DevOps** Azure DevOps AWS DevOps



**eCommerce Solutions** 

**Digital Marketing** 

**Document Digitization** 







## **GLOBAL** CLIENTELE

Serving wide array of clients across different industry sectors





## **DOMESTIC** CLIENTELE – PUBLIC SECTOR

Serving government departments and public sector undertakings





GOVERNMENT OF GUJARAT

Government of Rajasthan



GUIARAT INFORMATICS LIMITED





ULIABAT STATE WIDE AREA NETWORK

Sardar Sarovar Narmada Nigam Limited











Department of Science & Technology Government of Guiarat





तत्वमेव जयते

THE HIGH COURT

OF GUJARAT

Agriculture, Farmers Welfare & Co-operation Department Government of Gujarat





**Health and Family Welfare** Department Government of Gujarat











**Government of Haryana** 















## Key Products for Future Growth



## **OUR NEXT-GEN** PRODUCTS – FUTURE GROWTH DRIVER



A unique AI / ML powered business intelligence solution that converts your Tally<sup>®</sup> accounting data into meaningful business insights.

Extract and sync data from Tally® through Talligence connector

Easy and secure data transfer

Business insights instantly

C-Level executive dashboards

MIS reports for business functions

Talk to your data

Information Security Compliance



Byte*SIGNER* provides an easy, automated and secure way to digitally sign invoices, legal documents, tender documents, contracts, orders, vouchers and other PDF documents in bulk.

Automated Bulk PDF Signing
Multiple Signatures on Single Document
Auto Detect USB Token Certificates
USB token Signature and .PFX file
Password Protected Signed PDFs
Legally Compliant
Log Messages
Multi-lingual Support



### OUR PRODUCT

A unique AI / ML powered business intelligence solution that converts your Tally® accounting data into meaningful business insights.**99** 



Extract and sync data from Tally® through Talligence connector

Easy and secure data transfer

Business insights instantly

C-Level executive dashboards

MIS reports for business functions

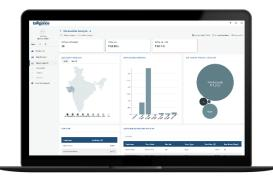
Talk to your data

Information Security Compliance

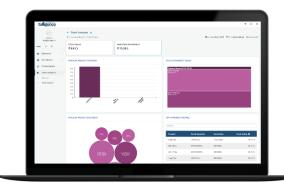






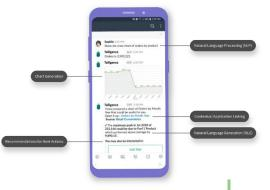












talligence

FO Dashboard o

OPERATING EXPENSE

₹4.59 L

TOTAL AR

16.78 L

7 63.88 L

and they black \$255. They is deal to black

849L

7 63.88 L

₹ 76.78 L





- Tally enjoys more than 80 percent market share in the MSME segment
- 4 million+ estimated user base
- Tally Ecosystem
  1500+ Tally's partner base
  25000+ Tally's associate partner base
  10000+ system integrator
  1.25L CA base
- Customer base across India, SAARC countries, Middle East, African countries, and more...

FEATURES/COMPANY	1	2	3	4	5	TALLIGENCE
LICENSE	PERPETUAL	PERPETUAL	SAAS	SAAS	SAAS	SAAS
BI	0	0	0	0	0	0
AI & ML	8	8	8	8	8	0
CHATBOT/NLP	0	8	8	8	0	0
DASHBOARDS	0	0	0	0	0	0
CEO DASHBOARD	0	8	0	8	8	0
CFO DASHBOARD	0	8	8	8	8	0
REPORTS	0	0	0	0	0	0
крі	0	0	0	0	0	0
ALERTS	0	8	0	0	8	0
WEB	0	0	0	8	0	0
MOBILE APP	۲	8	0	0	٢	0
ANALYTICS ON MOBILE	8	8	8	0	0	0
SECURITY	0	0	۲	0	۲	0
WHITE-LABEL SUPPORT	8	8	8	8	8	0





- 2 distributors appointed in Ahmedabad
- 13 partners appointed & 40+ partners in pipeline
- 6000+ total lead generated in FY-21/22
- INR 60 Lakhs+ revenue in FY-21/22



## **Financial Highlights**

### **STANDALONE**- FINANCIAL HIGHLIGHTS



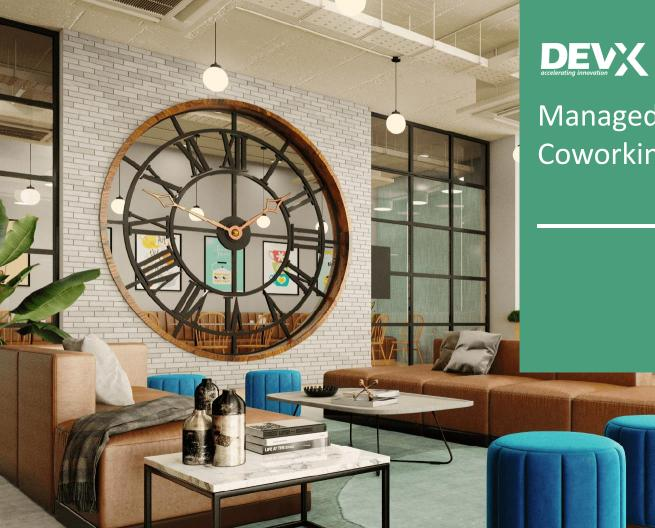
Particulars	FY 2019-20	FY 2020-21	FY 2021-22	H1FY2022-23
Revenue	66,13,27,218	84,32,53,233	99,02,79,969	53,15,68,706
Growth % YoY	-6.84%	27.51%	16.71%	39.20%
Profit Before Interest, Tax & Depreciation	5,18,86,527	4,51,24,227	6,42,91,206	4,58,74,606
% PBITD /Sales	7.85%	5.35%	6.49%	8.63%
Finance Costs	1,32,69,386	98,28,162	82,82,191	55,64,283
Profit Before Tax & Depreciation	3,86,17,141	3,52,96,065	5,60,09,015	4,03,10,324
% PBT/Sales (before extra ordinary)	5.84%	4.19%	5.66%	7.58%
Depreciation	2,03,23,576	2,07,96,620	1,81,02,015	58,77,599
Exceptional Income	1,57,87,873	-	-	-
Profit before Tax	3,40,81,438	1,44,99,445	3,79,07,000	3,44,32,725
% PBT/sales (after extra ordinary)	5.15%	1.72%	3.83%	6.48%
Тах	-1,93,757	46,53,892	1,91,28,000	52,30,748
Profit After Tax	3,42,75,195	98,45,553	1,87,79,000	2,90,15,805
PAT %	5.18%	1.17%	1.90%	5.46%

### **STANDALONE** - REVENUE SPLIT



Particulars	FY 2019-20	FY 2020-21	FY 2021-22	H1FY2022-23
Sales	66,13,27,218	84,32,53,211	99,02,79,969	53,15,68,706
EBITDA	5,18,86,527	4,51,24,227	6,46,63,555	4,58,74,606
EBITDA %	8%	5%	7%	8.6%
Employee strength	884	929	947	710

Service Revenue	50,77,67,038	54,64,28,081	83,83,71,022	36,55,11,430
Domestic Service	34,89,16,240	32,94,59,030	53,94,05,499	25,12,41,673
International Service	15,88,50,798	21,69,69,051	29,89,65,523	11,42,69,757
Total of Service	50,77,67,038	54,64,28,081	83,83,71,022	36,55,11,430
EBITDA (excluding prod resell business)	10%	8%	8%	12.2%
Product Resell Revenue	15,35,28,024	29,68,25,130	15,19,08,947	16,60,57,276





## Managed Office & Coworking Space





DevX is one of the fastest growing WaaS (Work Space as a Service) Solution Provider in the country.

We Specialize in Complete Built to Suit Managed Office Solutions for our clients with complete Privacy and Branding options

We at DevX, have created an innovative framework to assist businesses and boost the startup ecosystem in India. Our meticulously designed offerings aids corporates to simplify business problems of varying complexity thereby enabling the rapid growth of their organization.

- DevX Valuation as-on May 2022: Rs 135 Cr
- Dev IT Ltd shareholding: 44%
- DevX Across India Occupancy of 92% as on 31<sup>st</sup> March 2022.

## **DevX** Current and New Inventory across India

**Total Seats** 

Year

FY2019

FY2020

FY2021

FY2022

Seats

720

2000

2700

4120

Sq. ft

Ind	Ia					
Capacity & Utilisation						
its	Capacity Utilisation	Avg. billing Rate Per month				
0	86%	6743				

82%

83%

92%

Ahmedabad – 1	40,000	720
Ahmedabad - 2	33,600	480
Ahmedabad - 3	17,000	250
Ahmedabad - 4 (Science City)	13,000	170
Vadodara - 1	25,000	400
Vadodara - 2	20,000	300
Rajkot	23,000	300
Mumbai - 1	25,000	350
Hyderabad	40,000	700
Noida	47,000	700
Pune	22,780	420
Ahmedabad-5	47,000	650
Jaipur	30,900	500
Ahmedabad-6	12,500	175
Mumbai - 2	23,470	375
Raipur	71,000	1250
Chandigarh	17,000	306
Noida-2	88,104	1697
Vadodara - 3	90,000	1400
Indore	2,66,000	4200
Grand Total	9,52,354	15,343

Particular

6800

7527

7600



## Way Forward

### WAY FORWARD

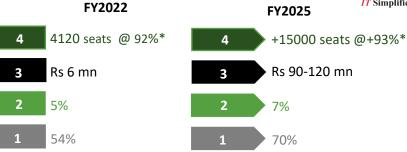
2





#### Infrastructure Management Services

Increase share from CAD - Microsoft Dynamics & Azure, Power Platform, AWS



1.Cloud Automation Data (CAD)

#### 2. Service Business

- 3. Talligence
- 4. DevX

#### 5 Organic / Inorganic growth opportunities Exploring organic / inorganic growth

6 DevEd

opportunities

Start Training & Skilling Initiative to overcome talent shortage

#### 7 Bytesigner

Roll out and scale up bytesigner – product for multi-document digital signature

\* Capacity Utilisation



## **Annexures**



### INDUSTRY ASSOCIATIONS

#### 66

99

We work hard to make a difference and to stay updated with what is happening in the industry, we have associated with associations and companies which fuels our innovation, business practices and people.









**Confederation of Indian Industry** 

## **AWARDS** & ACCOLADES



Few noteworthy mentions

- Channel World Premier 100 award 2013, 2014, 2015, 2017, 2018 & 2019
- SKOCH Achiever Order-of-Merit Award for being Top 100 Best SMEs in India – 2016, 2017, 2018 & 2019
- Solution Award for Business Excellence 2014, 2015, 2017, 2018 & 2019
- India SME Forum Top 100 SME's of INDIA 2017 & 2018
- Super 100 Award by SME Channels 2017 & 2018
- GESIA Best Work Place ICT or Electronics Industry, Best ICT Managed Service Provider, Best Software Company – 2016, 2017
- ITPV Best Managed IT Services Company 2015,
  Best Smart Technology Solution for Governance –
  2016 and Solution Implementation 2020

- GESIA ICT Awards The EXCELLENCIA for Excellence in the ICT Business 2015
- Silicon India 5 Most Promising IT Infrastructure Companies in India - 2014
- CRN Excellence Awards India's Best Managed Services Provider - 2012 & 2013 and Best Software Solution Provider – 2014, Enterprise Mobility – 2018, IOT - 2020
- Microsoft Partner Summit Public Sector Partner of the Year (West) – 2013 & 2014
- CIO Review 10 Most Promising IMS Companies in India - 2013
- Vibrant Gujarat Start-up & Summit 2018 Best SI Managed Services



## **DEV***life*

#### Premier of PEI, Canada



#### Shri CP Gurnani, MD Tech Mahindra



#### With Shri Narayan Murthy





With the Consul General of the US to Mumbai







### **DEV IT** CRICKET LEAGUE



## **KITE FESTIVALS** CELEBRATIONS





## **CHESS** COMPETITIONS







### **DIWALI** CELEBRATIONS



### **ANNUAL** COMPANY TRIP













## **CSR** ACTIVITIES





## **DEV IT –** Media Coverage

## TAKE A LOOK OUR MEDIA PRESENCE











## **GLOBAL** PRESENCE



#### North America Headquarters

**Dev Info-Tech North America Limited** 2425 Matheson Blvd E, 8th Floor, Mississauga, Ontario, CANADA



#### India Headquarters

**Dev Information Technology Ltd.** 14, Aaryans Corporate Park, Thaltej, Ahmedabad, Gujarat, INDIA





#### **Dev Information Technology Ltd**

Ms. Krisa Patel, Company Secretary Tel: +91-9879107870 | Email: <u>Krisa.patel@devitpl.com</u> Website: www.devitpl.com

#### **Kaptify Consulting**

Strategy & Investor Relations Advisory Tel. +91-845-288 6099 |Email: <u>contact@kaptify.in</u> www.kaptify.in