

ISO 9001 : 2008, 14001 : 2004 BSOHSAS 18001 : 2007 Certified Company

Ref No: PSPPROJECT/SE/87/18-19

Corporate Relations Department BSE Limited Floor 25, P.J. Towers, Dalal Street, Mumbai- 400 001 Scrip code: 540544 November 05, 2018

Listing Department
National Stock Exchange of India Limited
Exchange Plaza, Bandra Kurla Complex,
Bandra (East), Mumbai – 400 051
Scrip Symbol: PSPPROJECT

Dear Sir/Madam,

Subject: Investor Presentation for the quarter and half year ended Sept. 30, 2018

Pursuant to Regulation 30 of the SEBI (Listing Obligations and Disclosure Requirements) Regulations, 2015, please find enclosed herewith the Investor Presentation for the quarter and half year ended September 30, 2018.

Kindly take the same on your record.

Thanking You,

For PSP Projects Limited

Mittali Christachary Company Secretary QROJECX QROJEX

Encl.: As mentioned above





CW TOP CHALLENGERS



PSP PROJECTS IS

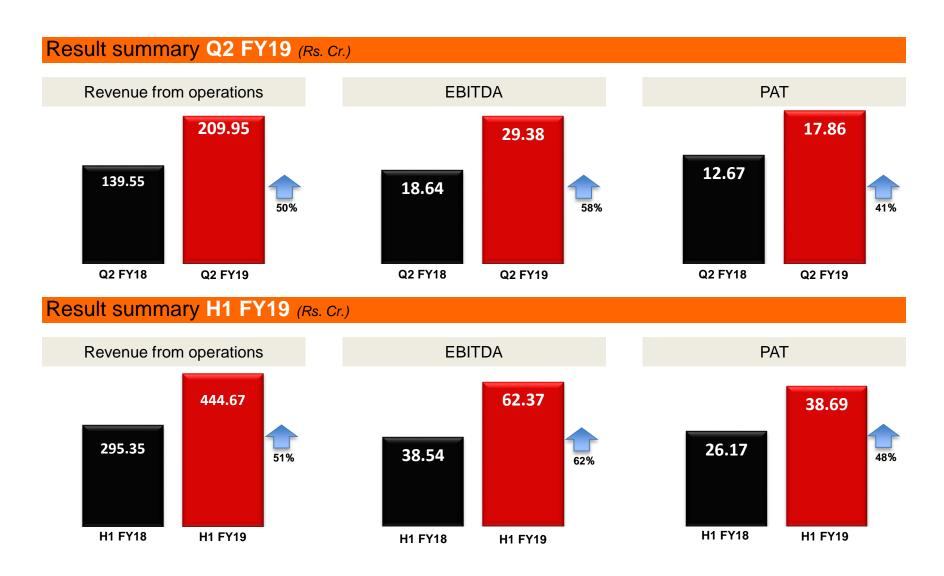
AWARDED AS ONE OF INDIA'S

"TOP CHALLENGERS"

AT 16TH CONSTRUCTION WORLD GLOBAL AWARDS 2018, NEW DELHI.



FINANCIAL SNAPSHOT





RIGHT COMPANY, RIGHT PLACE, RIGHT TIME.

Multidisciplinary construction company offering a diversified range of construction and allied services Design to construction to allied works to interior fit outs

Experience across industrial, institutional, government, government residential and residential projects

Multiple and concurrent project management capability

Unmatched track record of timely and quality delivery

Executing projects largely in Gujarat; gradually turning pan-India

Business commitment resulted in repeat business from a number of clients Execution experience in smart cities

3



PSP PROJECTS

10

Years in existence

110

Projects delivered

35

Projects under execution (as on 30th Sept 2018)

2,576

(Rs/cr) Order book as on 30th Sept 2018





CAPABILITIES

People ramp-up

15 in 2008 to more than 941 direct plus 8000+ contract employees Plants, machinery and vehicles

Invested **Rs 130** cr in assets for timely project delivery

Diverse capability

Multi-storied buildings,

high-rises, hospitals,

commercial buildings

industrial buildings,

educational

institutions,

IT investments

Implemented SAP and CANDY; enhanced informed decision-making

Capability

Multiple project location management

1

2

Customer types

Government and private clients

Accreditation

ISO 9001, ISO 14001 and ISO 45001 (quality, environment protection and worker safety)


Proven

Extensive experience and proven track record in delivering high-valued and timecritical projects with quality

6

•

8



Executing single-largest contract of Rs 1575# cr of Surat Diamond Bourse





SURAT DIAMOND – WIP (ACTUAL SITE IMAGES)





SURAT DIAMOND – WIP (ACTUAL SITE IMAGES)











PREFERRED CHOICE

Frugal cost structure; enhanced competitiveness Active promoter involvement; enhanced client assurance

Track record of timely projects completion with committed quality

Large and multiple project management capability Select choice of margin-enhancing projects

AVERAGE TICKET SIZE OF PROJECTS

 $\mathsf{Rs}\,32.67\,\mathsf{Cr}$

In 2018-19 (30.09.2018)


PROJECTS UNDER EXECUTION

35

(as on 30th Sept 2018)

Rs **8.54**Cr

In 2012-13





STRENGTHS

Execution record:

Diverse projects mix; completed projects across segments.

Robust orders:

Order book of Rs 2576 cr as on 30th Sept 2018 (to be addressed within 24 to 30 months)

Experience:

Promoter (Prahaladbhai Shivrambhai Patel) with 30+ years of sectoral experience; supported by experienced professionals

Financial strength:

A strong balance sheet helps in successful project completion

2

3

PSP received repeat business from

Torrent Pharma, Intas, Cadila Healthcare, Claris.

PILLARS OF SUCCESS

Quality

- Build to last
- Operating manuals are strictly followed
- Strict guidelines for materials used for construction

Plant and machinery

- Owns state-of-the-art machinery
- Captive equipment bank
- Imported machinery for external plaster, painting and formwork material among others

Execution planning

- Centralised project monitoring team
- Meticulous planning involving finance, manpower, plant and machineries helped in continued organisational success

Supply chain management

- Long-term association with suppliers and contractors for quality and assured supply
- Track record of on-time payment

Worker safety

- Ensures the standard operating procedures are maintained across sites
- Conducts general and job specific safety trainings, mock drills, tool box talks, safety awareness programmes, medical check-up and other programs in the interest of workers

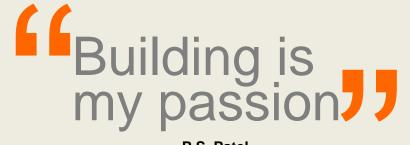
3

4

5



WIDENING HORIZONS



P.S. Patel, Chairman, Managing Director and CEO

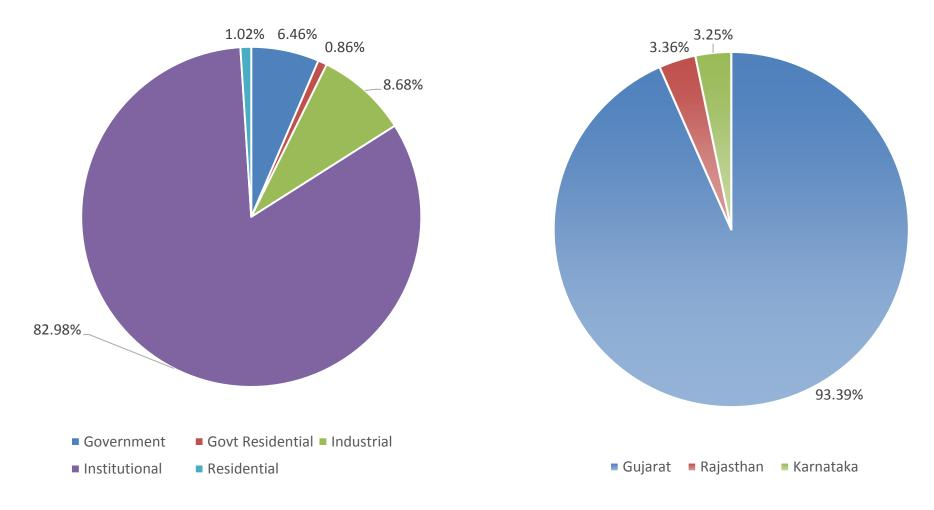
Focus on buildings construction (commercial, residential, industrial and institutional) Steady investment in people, equipment, technology and systems, strengthening business sustainability Strong qualification capabilities to participate in highvalue projects (worth Rs 400-500 crore) across India

Extending from Gujarat to other geographies; infrastructure in place Executing two projects each in Rajasthan and Karnataka; Recently Completed one in New Delhi Intending to increase non-Gujarat revenue to 30% of total business



WIDENING HORIZONS Contd...

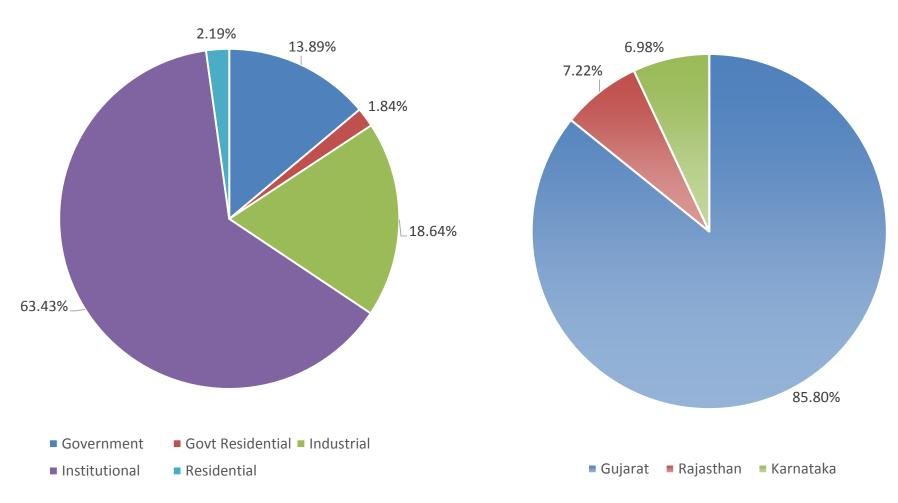
- STANDALONE WORK ON HAND RS. 2576 CR.





WIDENING HORIZONS Contd....

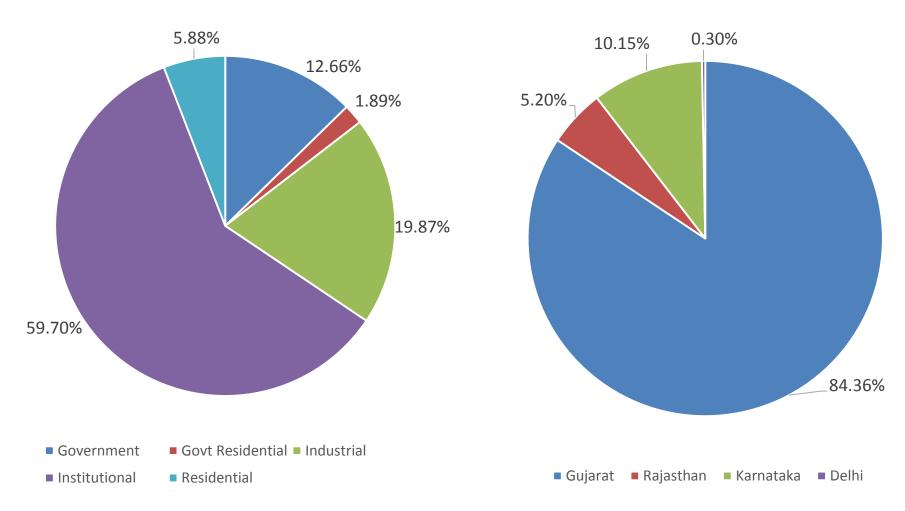
STANDALONE WORK ON HAND RS. 1199 CR. (EXCLUDING SURAT DIAMOND BOURSE PROJECT)





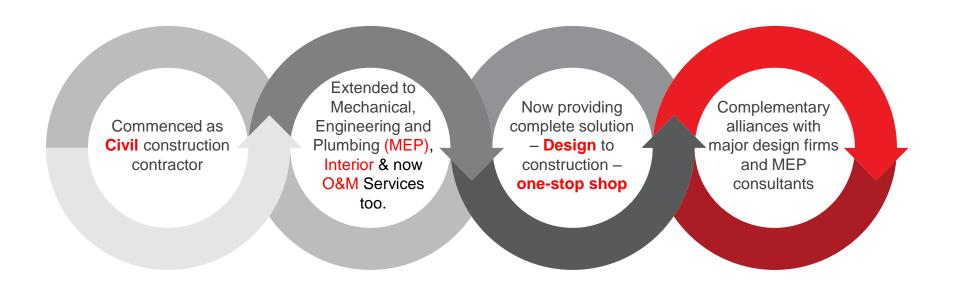
WIDENING HORIZONS Contd...-

REVENUE BREAK-UP FOR THE Q2FY 19 - RS. 209.95 CR





EXPANDING HORIZON: ONE-STOP BUILDINGS CONSTRUCTION SHOP





PROMINENT PROJECTS COMPLETED IN FY19





Brigade International Financial Centre at GIFT City, Gandhinagar





Renovation of Gujarat Vidhansabha, Gandhinagar





Sabarmati Riverfront
Development Co. Ltd. (SRFDCL)
Office Building, Ahmedabad



PROMINENT PROJECTS



Swarnim Sankul 1 & 2
Construction and interior work



Sabarmati River Front development



Hospital, Residential Building and Medical College for GCS Medical College, Hospital and Research Centre



Zydus Hospitals



Kaira District Co-operative Milk Producers' Union Limited (Amul Dairy)



Gujarat Housing Board, Naranpura, one of the Largest affordable housing project in Gujarat



PRIDE-ENHANCING CLIENTELE





















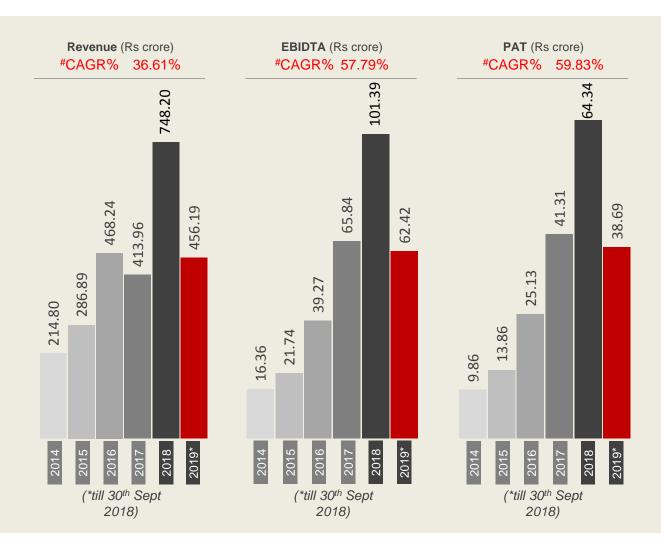


Emcure PHARMACEUTICALS LTD.

- Sabarmati Riverfront Development Corporation Limited,
- Cadila Healthcare Limited,
- Care Institute of Medical Sciences Limited (CIMS),
- Claris Injectables Limited,
- Emcure Pharmaceuticals Limited,
- Gelco Electronics Private Limited,
- GCS Medical College, Hospital and Research Centre (managed by the Gujarat Cancer Society),
- The Government of Gujarat (through the Executive Engineer, Capital Project Division),
- Inductotherm (India) Private Limited,
- Intas Pharmaceutical Limited,
- Kaira District Co-operative Milk Producers' Union Limited (Amul Dairy),
- KHS Machinery Private Limited,
- Nirma Limited,
- Torrent Pharmaceuticals Limited
- WTC Noida Development Company Private Limited
- SDB Diamond Bourse



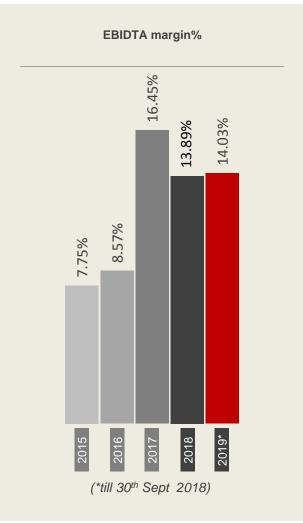
BUSINESS ROBUSTNESS IN NUMBERS

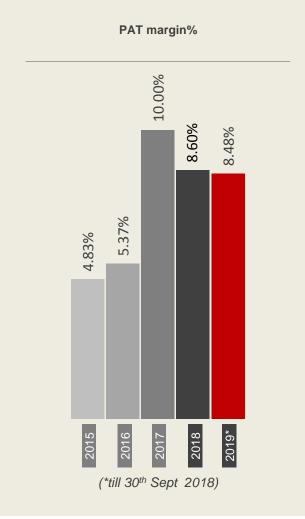




BUSINESS ROBUSTNESS IN NUMBERS

(STANDALONE)

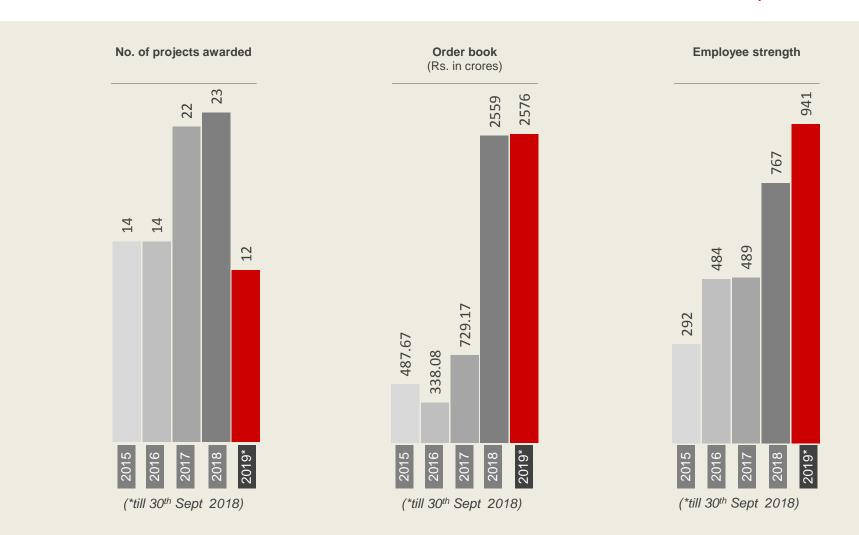






PERFORMANCE HIGHLIGHTS

(STANDALONE)





SEQUENTIAL QUARTERLY PERFORMANCE

Q2FY19 Standalone unaudited Profit & Loss Statement (Ind AS) (Rs. In Lakhs)

Particulars	Q2 FY19	Q1 FY19	Q2 FY18	Q-o-Q	Y-o-Y	H1FY19	H1FY18	Y-o-Y
Revenue from Operations	20,994.88	23,471.90	13,955.29	-11%	50%	44,466.78	29,535.36	51%
Cost of materials consumed including WIP	7,219.78	11,631.35	6,171.89			18,851.13	12,887.71	
Subcontracting Expenses	3,756.44	2,449.25	1,654.43			6,205.69	3,316.68	
Construction Expenses	5,713.22	4,821.28	3,228.01			10,534.50	7,342.75	
Employee benefits expense	1,077.80	999.48	673.19			2,077.28	1,272.11	
Other expenses	289.85	271.12	363.75			560.97	861.37	
Total Operating Expenses	18,057.09	20,172.48	12,091.27	-10%	49%	38,229.57	25,680.62	49%
EBITDA	2,937.79	3,299.42	1,864.02	-11%	58%	6,237.21	3,854.74	62%
EBITDA Margin (%)	13.99%	14.06%	13.36%			14.03%	13.05%	
Other Income	543.17	608.71	518.62			1,151.88	929.19	
Finance costs	227.19	145.63	201.06			372.82	337.44	
Depreciation	578.90	481.34	228.47			1,060.24	412.33	
Profit Before Tax	2,674.87	3,281.16	1,953.11	-18%	37%	5,956.03	4,034.16	48%
Tax Expense	918.98	1,172.71	686.85			2,091.69	1,411.83	
Other comprehensive income	29.94	(25.53)	0.21			4.41	(5.47)	
Profit After Tax	1,785.83	2,082.92	1,266.47	-14%	41%	3,868.75	2,616.86	48%
PAT Margin (%)	8.29%	8.65%	8.75%			8.48%	8.59%	
EPS (INR)	4.88	5.86	3.46			10.74	7.73	



ANNUAL FINANCIAL PERFORMANCE

H1FY19 Standalone Audited Balance Sheet (IND AS) (Rs. In Lakhs)

	As at	As at
Particulars	Sept 30,	March 31,
	2018	2018
ASSETS		
Non current Assets		
(a) Property, Plant and Equipment	9,875.59	7,630.60
(b) Capital Work-In-Progress	-	176.31
(c) Other Intangible Assets	77.32	72.22
(d) <u>Financial Assets</u>		
(i) Investments	773.42	767.63
(ii) Loans	2,067.67	1,853.64
(iii) Other Financial Assets	2,970.48	5,548.89
(e) Deferred Tax Asset (Net)	314.29	184.26
(f) Other Non Current Assets	338.40	963.45
Total non-current assets	16,417.17	17,197.00
Current assets		
(a) Inventories	5,370.86	3,354.79
(b) <u>Financial Assets</u>		
(i) Investments	-	1,511.78
(ii) Trade receivables	13,913.85	11,620.34
(iii) Cash and cash equivalents	7,764.60	6,145.90
(iv) Bank Balances other than (iii) above	13,240.62	16,178.12
(v) Loans	1,846.11	573.18
(vi) Other Financial Assets	4,666.40	1,619.25
(c) Other Current Assets	1,352.05	340.23
Total current assets	48,154.49	41,343.59
Total Assets	64,571.66	58,540.59

		01
	As at	As at
Particulars	Sept 30,	March 31,
	2018	2018
EQUITY AND LIABILITIES		
Equity		
(a) Equity Share capital	3,600.00	3,600.00
(b) Other Equity	28,385.33	26,666.42
Total Equity	31,985.33	30,266.42
LIABILITIES		
Non-Current liabilities		
(a) <u>Financial Liabilities</u>		
(i) Borrowings	79.33	168.49
Total non-current liabilities	79.33	168.49
Current liabilities		
(a) Financial Liabilities		
(i) Borrowings	2,266.39	1,780.06
(ii) Trade payables	12,735.74	12,128.93
(iii) Other Financial Liabilities	3,556.14	815.03
(b) Other current liabilities	13,411.93	12,660.29
(c) Provisions	35.40	52.98
(d) Current Tax Liabilities (Net)	501.40	668.39
Total current liabilities	32,507.00	28,105.68
Total Liabilities	32,586.33	28,274.17
Total Equity and Liabilities	64,571.66	58,540.59



EXPERIENCED MANAGEMENT



Prahaladbhai Shivrambhai Patel Chairman, Managing Director and CEO

Bachelor's degree in civil engineering

30+ years of construction experience

Featured in book 'Business Game Changer: Shoonya se Shikhar' by Prakash Biyani and Kamlesh Maheshwari, Received 'The Dena Bank Hercules Award' by Gujarat Innovation Society for innovation and quality in India's construction and infrastructure sector.



EXPERIENCED MANAGEMENT contd...



Mahesh Patel
Vice President –
Operations

Mahesh Patel is the Vice President - Operations of our Company. He holds a degree of diploma in civil engineering. He has been with the company since inception & has played a major role in company's success, He has 25 years of experience in project execution the construction industry.



Maulik Patel

Director – Procurement

Maulik Patel is the
Director - Procurement of
our Company. Along with
Mahesh Patel, Maulik
Patel is also associated
with company since
company's establishment
& has played a vital role in
company's success story.
He holds a Bachelor's
Degree in Commerce.



Hetal Patel
Chief Financial Officer

Hetal Patel is the Chief Financial Officer of our Company. She holds a Master's degree in commerce from Gujarat University. She is a member of the Institute of Chartered Accountant of India. She is also a certified internal auditor from the Institute of Internal Auditors, USA. She has 18 years of experience in accounts and finance.



R.B.Parmar General Manger – Tender

Ramjibhai Parmar is the General Manger - Tender of our Company. He holds a Diploma in Civil Engineering. He has 30 years experience in Contracts & Tendering of a Construction Industry.



Pratik Thakkar General Manager – Business Development

Pratik Thakkar is General Manager - Business Development of our company. He holds a Bachelor's Degree in Commerce and a Diploma in Marketing Management. He has 10 years' experience in Business Development in Construction Industry.



INFLECTION POINTS IN OUR JOURNEY

2008 Aug

Incorporation

2009 Apr

Acquired the business of BPC Projects

2009 Dec

Opportunity to construct Medical College & Hospital for Gujarat Cancer Society 2010

Commenced working on Narendra Modi's dream development project of Sabarmati riverfront

Jul

2011 Jan

Awarded order to construct 72 meter Zydus Hospital, Ahmedabad

2011 Dec

Awarded. Narendra Modi's pet project to construct office building for Chief Ministers and Cabinet Ministers at Sachivalaya (Swarnim Sankul 01

& 02)

2012 Apr

SAP implementation

2014 Apr

Started Design and construction of 45m high (28 towers) affordable housing

project for Gujarat government (Gujarat Housing Board) at Transportnode Naranpura 2014

Apr

Managing Director profiled in 'Business Game Changers -Shunya Se Shikhar'

2016 Apr

Awarded 'Excellent Contractor of the Year 2016' award by Gujarat Contractor Association **2016** Jul

Turnkey project for Gujarat Housing Board in Transportnode, Ahmedabad, awarded Affordable Housing Project of the Year Award by Realty Plus Excellence Awards (Gujarat) 2016 **2017** Jan

Participated in Vibrant Gujarat Global Trade Show 2017 **2017** May

Honoured by Quality Mark Awards 2017 (Building & Construction Category) by Quality Mark Trust **2017** May

Listed on NSE and BSE

2017 Jun

Our project 'The Signature by Hiranandani' at GIFT City, Gandhinagar, awarded Excellence in Delivery Award by Realty Plus Excellence Awards (Gujarat) 2017 **2017** Jul

Awarded Most Admired Multidisciplinary Construction Company of the Year (Gujarat) award by The Rising Leadership Awards 2017 **2017** Oct

Awarded Asia's biggest office building construction project for Surat Diamond Bourse (6.5 mn sq ft built-up area).

2018 Sept

Awarded as one of India's "Top Challengers" at 16th Construction World Global Awards 2018, New Delhi.



PROJECT CLASSIFICATION 1

Industrial projects

- Construction of industrial buildings for pharmaceutical plants, food processing units, engineering units as well as manufacturing and processing facilities.
- Rich experience in catering to pharmaceutical manufacturers
- Constructed industrial facilities for Torrent Pharmaceuticals, Nirma, Intas Pharmaceuticals, Cadila Healthcare, Claris Injectables, KHS Machinery and Inductotherm (India) among others

46

Number of industrial projects executed

PROJECT CLASSIFICATION 2

Institutional Projects

- Construction of buildings for hospitals and healthcare services, educational institutes, malls, hospitality services and corporate offices.
- Track record comprises Zydus Hospital, GCS Medical College, Hospital and Research Centre, Nirma Vidya Vihar and hostel building for PDPU, among others.

35

Number of institutional projects executed

PROJECT CLASSIFICATION 3

Government projects

- Focus only on challenging and prestigious government projects
- Executed marquee projects (Swarnim Sankul 01 and 02 at Gandhinagar, Sabarmati Riverfront Development project works in Ahmedabad, ICEM Building interiors in Ahmedabad)

20

Number of government projects executed

PROJECT CLASSIFICATION 4

Government residential projects

- Execution of prestigious government affordable residential projects
- Design-build of affordable high-rise residential buildings cum commercial units in Gujarat under the Mukhya Mantri GRUH Yojana for major Gujarat-based public sector customer.

2

Number of government residential projects executed



PROJECT CLASSIFICATION 5

Residential projects

- Construction of buildings for group housing and townships
- Construction of independent residences for select private customers.

7

Number of residential projects executed





CERTIFICATIONS







PRESENCE IN THE EMERGING SECTORS LIKE SMART CITIES

Awarded 7 out of 9 projects in India's first Smart City – Gift City in Gandhinagar

Complying with all the norms required for building construction on smart cities like green building norms among others

Received contract for constructing Asia's biggest office building in DREAM City, Surat

100

Proposed smart cities by the government of India





INDIA. LEAPING GIANT.

Sixth largest global Forex reserves US\$400 Per capita income Rs Exports grew 11.52% (\$ economy (nominal GDP bn (September 8, 2017) 103,219 (grew 9.7% over terms) in April-Sept 2017 US\$2.454 tn, 2017) 2015-16) (over previous corresponding period) US\$498 bn 33 million tertiary 66% of population in Urbanization from 35 cumulative FDI inflow education annual working age group agglomerations with (global largest) (2000-01 to June 2017) student enrolment 1mn-plus population in 2001 to 53 in 2011



INDIA: RAPIDLY INCREASING CONSTRUCTION NEEDS

- Growing Indian youth population (465 mn estimated, 2021)
- Growing middle-class population (300-350 mn estimated)
- 20 mn unit urban housing shortage* Focus on affordable housing by the Indian government focus on 'Housing for All'
- Make in India (driving industrial demand)
- Growing family nuclearisation (driving residential demand)
- Declining interest rates driving new projects
- Interest rate subvention for affordable housing projects



INDIA: RAPIDLY INCREASING CONSTRUCTION NEEDS

- Significant healthcare segment investments 3 million beds needed to achieve
 3 beds / 1,000 people target by 2025
- Commercial real estate supply in top Indian cities is expected to be at 40-50 mn sq. ft per year until 2020
- Government announced eight Investment Regions along the Delhi Mumbai Industrial Corridor (DMIC) project as National Investment and Manufacturing Zones (NIMZs)
- Government focus on building smart cities
- Rising retail space demand from international brands
- Dedicated clusters across proposed industrial corridors





OPPORTUNITIES

Simplified tax structure like GST

Single window clearance for projects

Better FDI norms

Make in India initiative attracting investments in manufacturing



WE END WITH A BIG PICTURE ONCE AGAIN...

Independent India took 60 years to become a USD1 tn economy India took just seven subsequent years for the next trillion

India likely to emerge as a US\$7 tn economy by 2030

Growing India will need focused construction companies

Companies that can building complex structures in the shortest time

Companies like PSP Projects

SAFE HARBOR STATEMENT

Statements in this 'Presentation' describing the Company's objectives, estimates, expectations or predictions may be "forward looking statements" within the meaning of applicable securities laws and regulations. Actual results could differ materially from those expressed or implied. Important factors that could make difference to the Company's operations include global and Indian demand supply conditions, finished goods prices, feedstock availability and prices, cyclical demand and pricing in the Company's principal markets, changes in Government regulations, tax regimes, economic developments within India and the countries within which the Company conducts business and other factors such as litigation and labour negotiations. The Company assumes no responsibility to publicly amend, modify or revise any forward looking statement, on the basis of any subsequent development, information or events, or otherwise.



"PSP House", Opp. Celesta Courtyard, Opp. Lane of Vikramnagar Colony, Iscon-Ambli Road, Ahmedabad - 380058

P - +91 79 2693 6200/6300/6400

E – hetal@pspprojects.com | **W** – www.pspprojects.com

